
Be Safe !

Follow School Bus

Safety Rules

Prepared by: Pupil Transportation Unit Manitoba Education and Training



WHAT IS SCHOOL BUS SAFETY?

Not reaching under the bus!
Being careful in the DANGER ZONES!
Getting to the bus stop
Crossing roads
Getting on and off the bus
Behaving on the bus







You are taking your friend's birthday card to school. It's a windy day and the card blows out of your hand and underneath the school bus. You know you shouldn't reach for it, but you really want to save your card!

What should you do?




NEVER REACH FOR ANYTHING UNDER THE SCHOOL BUS !!



DANGER ZONES

SCHOOL BUS DANGER ZONES





THE SCHOOL BUS STOP





The School Bus Stop:

- Be on time get to the bus stop as much as five minutes early.
- Don't crowd or push others who are waiting at the bus stop.
- Stay off the road.
- Look out for each other! Show respect. Bullying someone is unacceptable.







Crossing the Road to Get to the School Bus Stop:

- Don't cross the road until the school bus arrives.
- Watch for the bus driver's signal that it's safe to cross.
- Look left, right, and left again for traffic.
- When safe, walk straight across the road not on an angle. Walk quickly, but don't run.



Crossing the Road to Get to the School Bus Stop:



- Cross the road in front of the school bus and ahead of the extended crossing arm.
 - NEVER cross the road BEHIND the school bus !!



GETTING ON THE SCHOOL BUS






Getting on the School Bus:

- Line up single file with younger students at the front.
- Wait until the door is fully open, then board quickly and safely. Always use the handrail.
- Don't run onto the bus. Be careful getting on the bus if you are carrying anything.
- Go directly to your seat. Face forward.
- Place anything you are carrying on your lap or on the floor at your feet.



BEHAVING ON THE SCHOOL BUS





Behaving on the School Bus:

- Unless there is an emergency, never touch the emergency door!
- Don't eat or drink on the bus.
- Always listen to your bus driver's instructions.
- If you have a school bus captain, listen to his/her instructions too. They also help keep you safe.
- REMEMBER: THE SCHOOL BUS DRIVER IS THE BOSS OF THE BUS!



GETTING OFF THE SCHOOL BUS





Getting Off the School Bus:

- Stay in your seat until the bus has stopped.
- Always use the handrail when getting off the bus.
- Look to your right when getting off the bus.
- **Be extra careful in the DANGER ZONES.**
- Move quickly away from the bus to a safe location.



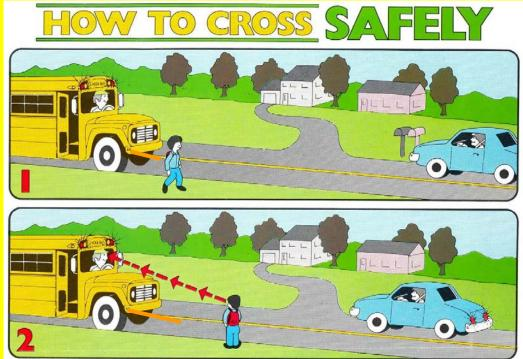
CROSSING THE ROAD AFTER GETTING OFF THE SCHOOL BUS





Crossing the Road After Getting Off the Bus:

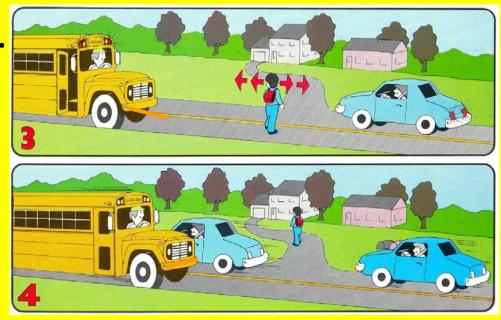
- Take three giant steps away from the bus.
- Walk along the edge of the road until you are ahead of the extended crossing arm on the bus.
- Stop and wait for the bus driver's signal that it's safe.





Crossing the Road After Getting Off the Bus:

- Proceed to the left front corner of the bus and stop.
- Look left, right, and left again before stepping out beyond the protection of the school bus.
- Walk quickly (don't run) until you are fully and safely off the road.






Think back . . .



Do you remember our talk about school bus DANGER ZONES? Where are the MOST DANGEROUS zones around the school bus?

THE FRONT OF THE SCHOOL BUS AND THE RIGHT REAR SIDE OF THE SCHOOL BUS ARE THE <u>MOST DANGEROUS</u> ZONES.





YOU HAVE LEARNED SOME VERY IMPORTANT SCHOOL BUS SAFETY RULES TODAY.

DO YOU HAVE ANY QUESTIONS?



THERE IS ONE MORE THING YOU SHOULD WATCH OUT FOR.

SOMETIMES GROWN-UPS ARE IN A HURRY OR ARE THINKING ABOUT SOMETHING ELSE . . .



... AND THEY FORGET TO STOP WHEN YOU ARE GETTING ON OR OFF THE SCHOOL BUS. THIS COULD ALSO HAPPEN WHEN YOU ARE CROSSING THE STREET IN FRONT OF THE BUS.

WATCH FOR CARS PASSING YOUR SCHOOL BUS!!



" EVERY TIME YOU ARE NEAR A SCHOOL BUS BE AWARE, BE CAREFUL, **BE SAFE !!** "

