# FRAME REPORT 2014/15 BUDGET



# FRAME REPORT 2014/15 BUDGET

Manitoba Education and Advanced Learning Schools' Finance Branch Robert Fletcher Building 511-1181 Portage Avenue Winnipeg, Manitoba, CANADA R3G 0T3 Tel.: 204-945-6910

October, 2014

Ce document existe également en français

This document is available on the Internet in both PDF and Excel formats at: <u>http://www.edu.gov.mb.ca/k12/finance/frame\_report/</u>



# TABLE OF CONTENTS

| PROVINCIAL CONTRIBUTION TO PUBLIC EDUCATION | i   |
|---|-----|
| FORWARD AND INTRODUCTION                    | ii  |
| EXPENSE DEFINITIONS                         | iii |
| GLOSSARY OF TERMS                           | iv  |
| EXPLANATORY NOTES                           | vi  |
|   |     |

#### HISTORICAL STATISTICS AND RECONCILIATION OF EXPENSES

| Public Schools in Manitoba Enrolment 1968-2013 (graph)                       | 1 |
|--|---|
| Operating Fund Expenses Current and Constant Dollars 1998/99-2014/15 (graph) |   |
| By Division - Reconciliation of Expenses                                     | 3 |
| Operating Fund Expense per Pupil 2013/14, 2014/15                            |   |
| Operating Fund Expense per Pupil 2014/15 (graph)                             |   |
|  |   |

#### PUPIL STATISTICS

| FRAME Student Statistics - September 30, 2014                                     | .6 |
|---|----|
| Enrolments - Headcount, FRAME and Eligible - actual and estimates at September 30 | .8 |
| FRAME Pupil/Teacher Ratios - September 30, 2014                                   | .9 |

#### **OPERATING FUND ANALYSIS**

| Total Expense by Function and Object                      | 10 |
|---|----|
| Expense by Object (graph)                                 | 11 |
| Total Expense by 2nd Level Object                         | 12 |
| Expense by Function (graph)                               | 14 |
| By Division - Analysis of Expense by Function             | 15 |
| By Division - Analysis of Expense by Program              |    |
| By Division - Analysis of Transportation Expenses         | 35 |
| By Division - Analysis of Operations and Maintenance      |    |
| Expenses for School Buildings                             | 37 |
| By Division - Analysis of Information Technology Expenses |    |
| Revenue by Source (graph)                                 | 40 |
| By Division - Summary of Operating Fund Revenue           | 41 |
| By Division - Analysis of Operating Fund Revenue          |    |
|   |    |
|   |    |

# 

#### ASSESSMENTS AND LEVIES

| By Division - Portioned Assessment - Other and Education Support Levy | 46 |
|---|----|
| By Division - Special Levy Mill Rates (graph)                         |    |
| By Division - Total Portioned Assessment, Special Levy and Mill Rates | 48 |
| By Division - Net Special Levy  | 49 |
| By Division - Assessment per Resident Pupil (graph)                   |    |
| By Division - Local Taxation and Assessment per Resident Pupil        |    |
|   |    |

#### APPENDIX

| By Division - Funding of Schools Program Detail       | 52 |
|---|----|
| By Division - Administration Expenses                 |    |
| By Division - Full Time Equivalent Personnel Employed |    |
| By Division - Direct Support to Pupils                |    |
| By Division - Statistical Summary                     |    |
|   |    |

#### **PROVINCIAL CONTRIBUTION TO PUBLIC EDUCATION**

The total cost of public education in Manitoba includes direct expenditures for the operation of schools (e. g. educator and administrator salaries, teaching supplies, pupil transportation, utilities, building maintenance) and capital expenditures for school building construction and major building repairs and renovations. Also included are provincial expenditures for pensions for retired teachers and the provincial education tax credit programs for homeowners, tenants and farmers which results in reduced property tax bills. The total provincial contribution to public education accounts for 75.9% of the total of these expenditures.

#### 2014/2015 (\$ millions)

|   | Total Expenditure on Public Education | Provincial<br>Contribution | Provincial<br>Contribution as % |
|---|---------------------------------------|----------------------------|---------------------------------|
| 1 FRAME Operating Fund                                    | \$2,163.4                             | \$1,379.3                  | 63.8%                           |
| 2 School division capital (net transfers to capital fund) | 22.9                                  | -                          | -                               |
| 3 Provincial Capital Grant Funding and Other              | 93.0                                  | 93.0                       | 100.0%                          |
| 4 Manitoba Education Property Tax Credit <sup>(1)</sup>   | n/a                                   | 148.2                      | 100.0%                          |
| 5 Farmland School Tax Rebate                              | n/a                                   | 36.0                       | 100.0%                          |
| 6 School Tax Assistance for Tenants and Homeowners (55+)  | n/a                                   | 0.7                        | 100.0%                          |
| 7 Teachers' Retirement Allowances Fund                    | 298.4                                 | 298.4                      | 100.0%                          |
| Adjusted Total  | \$2,577.7                             | \$1,955.6                  | 75.9%                           |

(1) The portion of the Education Property Tax Credit (EPTC) delivered through the income tax system. Total EPTC is \$346.5 million. See page 42 for more information.

Source:

1 FRAME 2014/2015 Budget page 3, page 42

2 FRAME 2014/2015 Budget, page 45

4 Manitoba 2014 Estimates of Expenditure for the fiscal year ending March 31, 2015

5 Manitoba 2014 Estimates of Expenditure for the fiscal year ending March 31, 2015

6 Manitoba 2014 Estimates of Expenditure for the fiscal year ending March 31, 2015

7 Department of Finance

<sup>3 2014/2015</sup> Funding Announcement January 2014

#### FORWARD

The Financial Reporting and Accounting in Manitoba Education system, more commonly known as FRAME, provides school divisions with a standardized method of accounting and financial reporting. This, in turn, provides province-wide data which can be used by school division management, Manitoba Education and Advanced Learning, or interested third parties.

The analysis contained in this report is based upon financial and statistical information submitted by school divisions. While verification procedures have resulted in some correcting adjustments to the data, the Schools' Finance Branch of Manitoba Education and Advanced Learning cannot guarantee complete accuracy.

#### INTRODUCTION

FRAME uses a multidimensional accounting coded structure, which allows Expenses to be reported by three main funds: Operating, Capital and Special Purpose. Within the Operating Fund, Expenses are further subdivided into 9 Functions, which cover everything from Regular Instruction to Operations and Maintenance. Inside individual functions, Expenses can be analysed by either Program or Object. Programs refer to the different sub-sets of programs offered within a function, for example the English Language section of Regular Instruction. Objects refer to those items that make up a program such as Salaries or Employee Benefits. This same structure is used in the design of the summaries included in this report.

Only the Operating Fund is presented in this Report, as school divisions are not required to submit budgets for the Capital and Special Purpose Funds.

For more information, refer to the definitions of expenses by function, the glossary of other terms used in this report and the additional explanatory notes that follow.

#### **EXPENSE DEFINITIONS**

**Operating Fund –** consists of the nine functions defined below:

**Function 100 - Regular Instruction** - Consists of costs related directly to the K - 12 classroom, e.g. teachers, educational assistants, textbooks, related supplies, services, and equipment such as desks, chairs, tables, audio visual equipment and computers. Also includes school based administration costs including principals, vice-principals, and support staff. Summer school costs are also included.

**Function 200 - Student Support Services** - Consists of costs specifically related to students who have exceptional learning needs, as well as counselling and guidance and resource costs for all students. Students with exceptional learning needs are students who have physical, cognitive, sensory or emotional/behavioural disabilities or are identified as gifted. Costs include special education and resource teachers, special needs educational assistants, counsellors, clinicians, and related and appropriate services (e.g. occupational therapists), supplies, textbooks, materials, equipment, and software. Special education coordinators or student services administrators and clerical staff are also included.

**Function 300 - Adult Learning Centres** - Consists of costs related to Adult Learning Centres (ALC) owned and operated by school divisions. ALC's offer adult centred programs in which adult education principles and practices are applied to curriculum and program delivery. Does not include costs associated with adults in the regular classroom. Also, does not include costs associated with ALC's that are governed by their own board of directors.

**Function 400 - Community Education and Services** - Consists of costs related to providing services (such as community use of facilities and gym rentals) and non-credit courses to community groups and individuals. Includes pre-kindergarten education.

**Function 500 - Divisional Administration** - Consists of costs related to the administration of the school division including the board of trustees and the superintendent's and secretary-treasurer's departments.

**Function 600 - Instructional and Other Support Services** - Consists of costs related to support services for students, teaching staff, and the educational process, such as libraries/media centres, professional development, and curriculum consulting and development.

**Function 700 - Transportation** - Consists of all costs, including supervisory and clerical personnel, related to the transportation of pupils. Does not include the purchase of school buses over \$20,000 per unit as they are recorded in the Capital Fund.

**Function 800 - Operations and Maintenance** - Consists of all costs, including supervisory and clerical personnel, related to the upkeep, maintenance, and minor repair of all school division buildings and grounds. Includes utilities, taxes, insurance, and supplies. Does not include capital costs.

**Function 900 - Fiscal** - Consists of short-term loan interest, bank charges, bad debt expenses and the Health and Education Levy.

Note: Capital costs are not included in Operating Fund functions. See definition of Capital Fund.

#### **GLOSSARY OF TERMS**

**Capital Fund -** consists of all transactions related to tangible capital assets, including debenture debt and amortization. The Capital Fund is no longer included in this Report as school divisions are no longer required to prepare Capital budgets.

**CPI** – consumer price index as determined by Statistics Canada. The CPI is a measure of the average percentage change over time in the cost of a fixed basket of goods and services purchased by Canadian consumers.

**Dual Track** – Refers to schools in which more than one language program (English, Français, French Immersion or Other Bilingual) is offered, and where none of the programs alone comprise 90% or more of the total Regular Instruction enrolment. Includes cost of Regular Instruction for all students in these schools.

**Education Support Levy (ESL)** – the provincial levy collected on other (mainly commercial) property for education funding purposes. The Education Support Levy, combined with funds from general revenues, comprises total provincial funding to public schools.

#### **Expense Classifications**

<u>Object</u> - (what was purchased) - a service or commodity obtained as the result of a specific expense (e.g. salaries, supplies).

<u>Function</u> - (why an object was purchased) - describes very broadly the services provided by school divisions. <u>Program</u> - each function is comprised of a number of programs which relate the principal operations to the broad functions.

**FTE** - full time equivalent means pupils are counted on the basis of time attending school (i.e. kindergarten students are counted as one half and adults are counted according to percentage of time attending).

**Information Technology Equipment** – Expenses, including rentals and leases, for computer hardware, operating system software and software bundled with the computer, and computer related peripherals such as printers, scanners, CD ROM writers/players, monitors, modems, routers, Local and Wide Area Network components. Also includes equipment that is part of a one or two-way multi-site video delivery system such as TV, VCR, microwave transmitter, satellite receiver, switching controls and video/audio equipment. Does not include purchase of IT equipment over \$ 5,000 per unit; network infrastructure over \$25,000; computer hardware, servers and peripherals over \$5,000 + computer software over \$10,000 as these are recorded in the Capital Fund.

**Information Technology Salaries** - salaries of all personnel who are responsible for the coordination, installation, and maintenance and repair of computers and computer systems and data, video and/or multi-media networks such as computer technicians, programmers and network administrators. Also includes personnel whose main function is to train other personnel (not students) in the use of computers and computer software.

**Information Technology Services** - services not provided by division personnel respecting the installation and maintenance of computers, computer systems, and data, video and/or multi-media networks, including contracts and maintenance agreements, as well as software licences, upgrades and annual charges not related to educational software. Also includes dedicated line charges and long distance charges related to the electronic transfer of data and educational programming (e.g. distance education), and Internet access charges.

#### K – 12 - kindergarten to grade 12

**Mill Rate** – the rate of taxation applied per \$1,000 of portioned assessment. For example, on a Residential 1 property assessed at \$100,000 with a mill rate of 20 mills, the amount of tax payable would be:

 $100,000 \div 1,000 \times 45\%$  (portioned assessment rate) x 20 mills = \$900.

#### N - 12 - nursery to grade 12

**Portioned Assessment** - the percentage of total assessed market value that is subject to taxation. The Province sets the portion percentages for different property classes through the Municipal Assessment Act

regulations. For example, a Residential 1 property has a portioned assessment for taxation purposes of 45% of its market value assessment.

**School Generated Funds** – moneys collected from all fund-raising activities of a school. The money is raised by the school, or under the auspices of the school, through extra curricular activities for the sole use of that school.

**Single Track** - Refers to schools in which 90% or more of Regular Instruction students are enrolled in one language program (English, Français, French Immersion or Other Bilingual). Other language programs may be offered, but students enrolled in those programs comprise, in total, less than 10% of the total enrolment. Includes cost of Regular Instruction for all students in these schools.

**Special Levy** – an amount of tax levied on a calendar year basis by school divisions on all assessed, taxable property, including farmland, within each school division's boundaries.

**Special Purpose Fund -** consists of School Generated funds and controlled charitable foundations. The Special Purpose Fund is not included in this Report as school divisions are not required to prepare a budget for this fund.

**Total KM (Log Book)** - <u>all</u> kilometres travelled by buses. The figures are taken from the Daily Inspection Logs for school buses and therefore include kilometres for regular transportation to and from school in the morning, at lunch time and after school, transportation to other schools, transportation to other facilities for school sponsored activities, and transportation for field trips, etc.

**Total KM (Routes)** - all kilometres travelled by buses on regular bus routes. Includes only kilometres related to transportation starting from the bus garage in the morning to the school and back to the bus garage after school (i.e. field trips, lunch hour transportation, etc. are not included).

**Loaded KM** - all kilometres travelled by buses on regular bus routes while loaded with students. Includes only kilometres related to transportation on regular routes (see description of regular bus routes above) starting from when the first student is picked up until the last student is dropped off.

#### **EXPLANATORY NOTES**

#### 1. Education Support Levy (ESL) mill rates for 2013 and 2014 are as Follows:

| Other (mainly Commercial) Property | 11.83 mills (2013) |
|------------------------------------|--------------------|
| Other (mainly Commercial) Property | 11.39 mills (2014) |

- 2. Estimated September 30, 2014 FRAME student statistics are used for 2014/15.
- 3. Analysis of Expense by Function (Pages 15-17) utilizes the following FRAME student statistics in the per pupil analysis:

| Regular Instruction                      | Accumulated enrolment for all programs in Regular Instruction |
|--|---|
| Student Support Services                 | Accumulated K-12 enrolment                                    |
| Divisional Administration                | Accumulated K-12 enrolment                                    |
| Instructional and Other Support Services | Accumulated K-12 enrolment                                    |
| Transportation of Pupils                 | Accumulated K-12 enrolment                                    |
| Operations and Maintenance               | Accumulated K-12 enrolment                                    |
| Fiscal                                   | Accumulated K-12 enrolment                                    |

4. Analysis of Expense by Program (Pages 18-34) Utilizes the following FRAME student statistics in the per pupil analysis:

| Regular Instruction:              |  |
|-----------------------------------|--|
| Administration                    | Accumulated enrolment for all programs in Regular Instruction                |
| Senior Years Technology Education | Enrolment in Senior Years Technology Education                               |
| Single Track Schools:             |  |
| English Language                  | Regular Instruction enrolment in English<br>Language Schools                 |
| Français                          | Regular Instruction enrolment in Français Schools                            |
| French Immersion                  | Regular Instruction enrolment in French<br>Immersion Schools                 |
| Dual Track Schools                | Regular Instruction enrolment in schools with more than one language program |

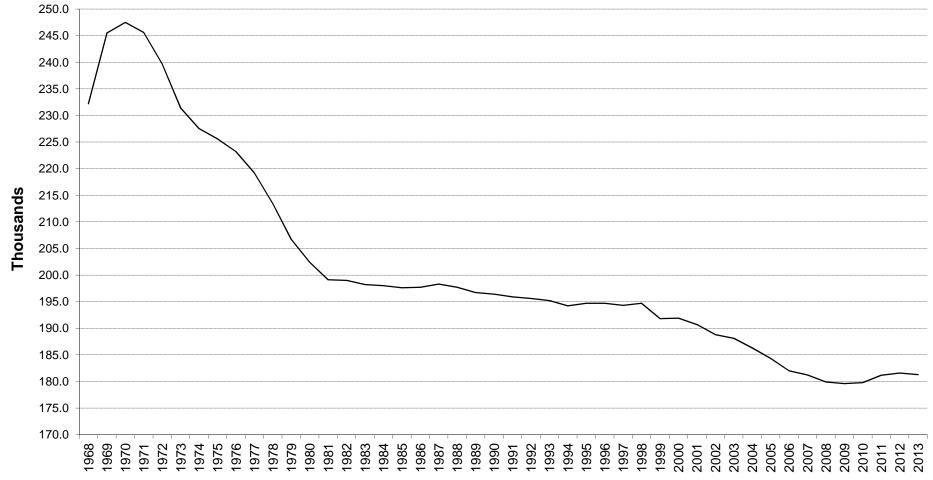
#### **Student Support Services:**

| Administration/Co-ordination                         |                            |
|--|----------------------------|
| Gifted Education                                     |                            |
| Clinical and Related Services                        | Accumulated K-12 enrolment |
| Regular Placement                                    |                            |
| Resource Services                                    |                            |
| Counselling and Guidance                             |                            |
| Divisional Administration:                           | <br>1                      |
| Board of Trustees                                    |                            |
| Instructional Management and Administration          |                            |
| Business and Administrative Services                 | Accumulated K-12 enrolment |
| Management Information Services                      |                            |
| Instructional and Other Support Services:            |                            |
| Curriculum Consulting and Development Administration |                            |
| Curriculum Consulting and Development                |                            |
| Library / Media Centre                               | Accumulated K-12 enrolment |
| Professional and Staff Development                   |                            |
| Other  |                            |

- 5. Operating fund Transfers to Other School Divisions, Organizations and Individuals have been deleted in Functions 100 to 700 in order to provide more accurate total and per pupil costs for the various programs. However, recharges in Function 700 have been included to correctly represent transportation costs by program.
- 6. The Senior Year's Technology Education enrolment for those divisions included in the Red River Technical Vocational Area (Border Land, DSFM, Garden Valley, Red River Valley and Western) includes the students from both the home division and the sending divisions.
- 7. Expenses and enrolment In Adult Learning Centres (Function 300) and Community Education and Services (Function 400) are excluded from all calculations of K-12 per pupil costs in this report.
- 8. N/A stands for "not available".
- 9. Percentages on pages 15 to 34 and pages 38 and 39 are based on "Expenses Net of Transfers" from page 3. Percentages may not add to 100% due to rounding.
- 10. DSFM stands for "division scolaire franco-manitobaine".

- 11. Effective with the 2008/09 budget, school divisions are no longer required to prepare a capital fund budget. The only capital transactions in the report are the net transfers to (from) capital fund on page 45.
- 12. Effective with the 2009/10 budget, a Full Time Equivalent Personnel Employed appendix page is provided to disclose school division personnel by salary objects as defined in the FRAME manual.
- 13. Also effective with the 2009/10 budget, an analytical appendix page, Direct Support to Pupils, is provided to better disclose program costs only, as a subset of total cost per pupil.
- 14. Effective with the 2010/11 budget, Special Placement students are no longer reported separately. They are now included in Regular Instruction Enrolment.
- 15. Effective with the 2014/15 Budget, the Full Time Equivalent Personnel Employed appendix page excludes personnel in Function 300 (Adult Learning Centres) and Function 400 (Community Education and Services) to better align staffing with K-12 education costs.
- 16. Effective July 1, 2014 Winnipeg Technical College (WTC) became Manitoba Institute of Trades and Technology (MITT). This new name is used in this report.

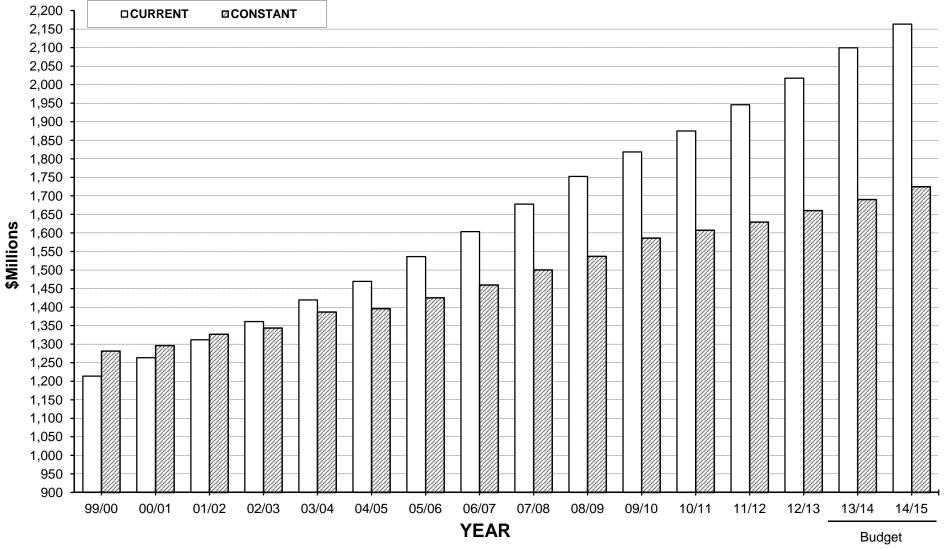
# MANITOBA PUBLIC SCHOOLS ENROLMENT <sup>(1)</sup> 1968 - 2013 <sup>(2)</sup>



(1) N - 12 headcount enrolment. Whiteshell excluded.

(2) 2014 estimate of headcount enrolment not available.

# OPERATING FUND EXPENSES 1999/00-2014/15<sup>(1)</sup> CURRENT AND CONSTANT<sup>(2)</sup> DOLLARS



(1) Whiteshell and Manitoba Institute of Trades and Technology (MITT) excluded .

(2) Deflated using the Manitoba CPI - all items (2002=100). 2013/14 and 2014/15 uses forecasted CPI.

#### RECONCILIATION OF EXPENSES OPERATING FUND 2014/2015 BUDGET

|                      |                         | LESS<br>OPERATING |                             | LESS<br>NON K-12 | TOTAL<br>EXPENSES    |
|----------------------|-------------------------|-------------------|-----------------------------|------------------|----------------------|
|                      | TOTAL                   | FUND              | EXPENSES NET                | EDUCATION        | FOR PER PUPIL        |
| DIVISION / DISTRICT  | EXPENSES <sup>(1)</sup> | TRANSFERS (2)     | OF TRANSFERS <sup>(3)</sup> | & SERVICES (4)   | COSTS <sup>(5)</sup> |
| BEAUTIFUL PLAINS     | 17,441,454              | (71,100)          | 17,370,354                  | (19,152)         | 17,351,202           |
| BORDER LAND          | 31,793,145              | (330,000)         | 31,463,145                  | (583,760)        | 30,879,385           |
| BRANDON              | 89,398,700              | (139,800)         | 89,258,900                  | (290,900)        | 88,968,000           |
| DSFM                 | 80,221,725              | (315,889)         | 79,905,836                  | (1,424,523)      | 78,481,313           |
| EVERGREEN            | 19,876,602              | (49,000)          | 19,827,602                  | (70,000)         | 19,757,602           |
| FLIN FLON            | 13,481,584              |                   | 13,481,584                  | (109,672)        | 13,371,912           |
| FORT LA BOSSE        | 17,308,806              | (146,150)         | 17,162,656                  | (255,520)        | 16,907,136           |
| FRONTIER             | 128,216,620             | (4,441,267)       | 123,775,353                 | (4,285,087)      | 119,490,266          |
| GARDEN VALLEY        | 43,747,720              | (298,000)         | 43,449,720                  | (76,900)         | 43,372,820           |
| HANOVER              | 76,784,400              | (1,054,800)       | 75,729,600                  | (156,200)        | 75,573,400           |
| INTERLAKE            | 34,826,000              | (342,296)         | 34,483,704                  | (245,000)        | 34,238,704           |
| KELSEY               | 19,421,049              | (17,500)          | 19,403,549                  | (698,355)        | 18,705,194           |
| LAKESHORE            | 16,329,980              | (36,100)          | 16,293,880                  | (508,000)        | 15,785,880           |
| LORD SELKIRK         | 54,564,177              | (234,000)         | 54,330,177                  | (735,890)        | 53,594,287           |
| LOUIS RIEL           | 160,190,478             | (1,185,069)       | 159,005,409                 | (1,032,175)      | 157,973,234          |
| MOUNTAIN VIEW        | 38,926,248              | (7,500)           | 38,918,748                  | (116,872)        | 38,801,876           |
| MYSTERY LAKE         | 39,101,597              | (10,300)          | 39,091,297                  | (45,416)         | 39,045,881           |
| PARK WEST            | 27,473,889              | (124,000)         | 27,349,889                  | (238,961)        | 27,110,928           |
| PEMBINA TRAILS       | 149,097,748             | (2,017,000)       | 147,080,748                 | (622,495)        | 146,458,253          |
| PINE CREEK           | 13,425,105              | (24,700)          | 13,400,405                  | (13,920)         | 13,386,485           |
| PORTAGE LA PRAIRIE   | 35,025,654              | (50,000)          | 34,975,654                  | (56,120)         | 34,919,534           |
| PRAIRIE ROSE         | 26,821,678              | (204,000)         | 26,617,678                  | (292,810)        | 26,324,868           |
| PRAIRIE SPIRIT       | 27,228,724              | (128,000)         | 27,100,724                  | (30,000)         | 27,070,724           |
| RED RIVER VALLEY     | 26,704,400              | (371,331)         | 26,333,069                  | (59,409)         | 26,273,660           |
| RIVER EAST TRANSCONA | 170,490,990             | (37,300)          | 170,453,690                 | (609,998)        | 169,843,692          |
| ROLLING RIVER        | 22,399,325              | (278,250)         | 22,121,075                  | (34,775)         | 22,086,300           |
| SEINE RIVER          | 45,264,000              | (561,550)         | 44,702,450                  | (187,239)        | 44,515,211           |
| SEVEN OAKS           | 123,468,155             | (1,202,500)       | 122,265,655                 | (2,523,360)      | 119,742,295          |
| SOUTHWEST HORIZON    | 20,965,072              | (107,000)         | 20,858,072                  | (170,200)        | 20,687,872           |
| ST. JAMES-ASSINIBOIA | 99,746,453              | (480,000)         | 99,266,453                  | (1,115,047)      | 98,151,406           |
| SUNRISE              | 60,063,654              | (680,000)         | 59,383,654                  | (1,247,811)      | 58,135,843           |
| SWAN VALLEY          | 20,363,424              | (1,300)           | 20,362,124                  | (208,256)        | 20,153,868           |
| TURTLE MOUNTAIN      | 12,469,845              | (26,000)          | 12,443,845                  | (231,930)        | 12,211,915           |
| TURTLE RIVER         | 10,954,447              | (189,924)         | 10,764,523                  | (9,956)          | 10,754,567           |
| WESTERN              | 17,707,218              | (149,700)         | 17,557,518                  | (437,426)        | 17,120,092           |
| WINNIPEG             | 372,129,000             | (2,415,100)       |                             | (9,888,200)      | 359,825,700          |
| PROVINCE             | 2,163,429,066           | (17,726,426)      | 2,145,702,640               | (28,631,335)     | 2,117,071,305        |
| WHITESHELL           | 3,374,968               | (11,500)          | 3,363,468                   | (109,716)        | 3,253,752            |
| MITT (formerly WTC)  | 23,595,952              | (1,083,650)       | 22,512,302                  | (11,164,229)     | 11,348,073           |

(1) Total operating expenses as reported on the Schedule of Revenues and Expenses in each school division's budget.

(2) Operating fund transfers are payments to other school divisions, organizations and individuals. These are removed to provide more accurate per pupil costs.

(3) As reported on pages 10 and 13 (on a provincial basis).

(4) Expenses for Adult Learning Centres and Community Education and Services (Functions 300 and 400).

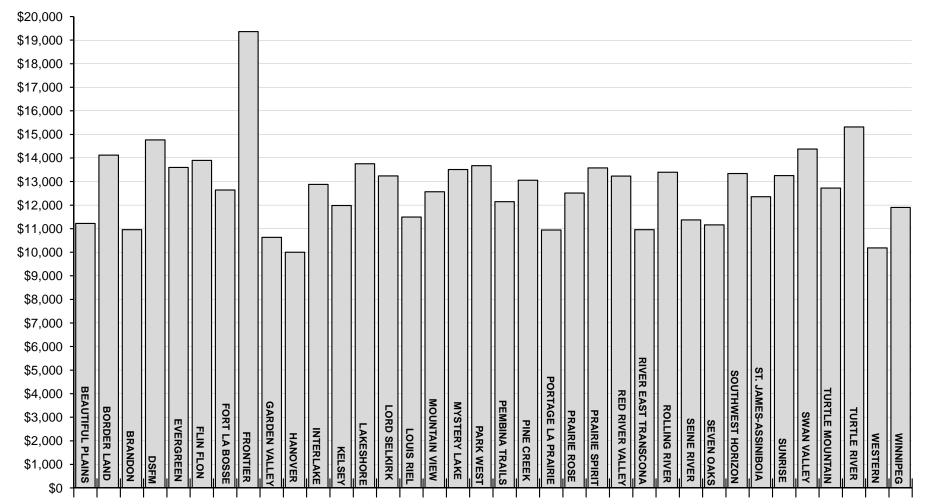
(5) As reported on page 4.

#### **OPERATING FUND EXPENSE PER PUPIL**

|                      | 2013/2014 BUE           | DGET      | 2014/2015 BUDGET        |           |  |  |
|----------------------|-------------------------|-----------|-------------------------|-----------|--|--|
| DIVISION / DISTRICT  | EXPENSES <sup>(1)</sup> | PER PUPIL | EXPENSES <sup>(1)</sup> | PER PUPIL |  |  |
| BEAUTIFUL PLAINS     | 16,734,981              | 10,927    | 17,351,202              | 11,220    |  |  |
| BORDER LAND          | 30,400,761              | 13,345    | 30,879,385              | 14,122    |  |  |
| BRANDON              | 86,072,700              | 10,647    | 88,968,000              | 10,956    |  |  |
| DSFM                 | 73,776,236              | 14,147    | 78,481,313              | 14,766    |  |  |
| EVERGREEN            | 19,493,226              | 12,824    | 19,757,602              | 13,602    |  |  |
| FLIN FLON            | 12,985,367              | 13,051    | 13,371,912              | 13,900    |  |  |
| FORT LA BOSSE        | 16,250,174              | 12,495    | 16,907,136              | 12,641    |  |  |
| FRONTIER             | 114,995,597             | 18,451    | 119,490,266             | 19,364    |  |  |
| GARDEN VALLEY        | 43,337,195              | 10,296    | 43,372,820              | 10,632    |  |  |
| HANOVER              | 70,951,500              | 9,411     | 75,573,400              | 9,998     |  |  |
| INTERLAKE            | 33,808,147              | 12,568    | 34,238,704              | 12,877    |  |  |
| KELSEY               | 19,038,452              | 11,759    | 18,705,194              | 11,983    |  |  |
| LAKESHORE            | 15,511,980              | 13,124    | 15,785,880              | 13,757    |  |  |
| LORD SELKIRK         | 52,010,285              | 12,394    | 53,594,287              | 13,236    |  |  |
| LOUIS RIEL           | 153,861,333             | 11,144    | 157,973,234             | 11,493    |  |  |
| MOUNTAIN VIEW        | 37,841,954              | 12,253    | 38,801,876              | 12,565    |  |  |
| MYSTERY LAKE         | 38,427,414              | 13,969    | 39,045,881              | 13,511    |  |  |
| PARK WEST            | 25,850,410              | 13,089    | 27,110,928              | 13,675    |  |  |
| PEMBINA TRAILS       | 141,425,859             | 11,700    | 146,458,253             | 12,144    |  |  |
| PINE CREEK           | 13,442,161              | 12,563    | 13,386,485              | 13,054    |  |  |
| PORTAGE LA PRAIRIE   | 33,576,614              | 10,526    | 34,919,534              | 10,943    |  |  |
| PRAIRIE ROSE         | 25,256,468              | 12,347    | 26,324,868              | 12,515    |  |  |
| PRAIRIE SPIRIT       | 26,233,300              | 12,948    | 27,070,724              | 13,579    |  |  |
| RED RIVER VALLEY     | 25,513,189              | 12,666    | 26,273,660              | 13,233    |  |  |
| RIVER EAST TRANSCONA | 166,937,668             | 10,575    | 169,843,692             | 10,960    |  |  |
| ROLLING RIVER        | 21,539,890              | 12,833    | 22,086,300              | 13,398    |  |  |
| SEINE RIVER          | 41,492,577              | 11,128    | 44,515,211              | 11,375    |  |  |
| SEVEN OAKS           | 115,312,140             | 10,928    | 119,742,295             | 11,164    |  |  |
| SOUTHWEST HORIZON    | 20,375,860              | 12,872    | 20,687,872              | 13,343    |  |  |
| ST. JAMES-ASSINIBOIA | 96,191,378              | 12,050    | 98,151,406              | 12,360    |  |  |
| SUNRISE              | 56,379,474              | 12,678    | 58,135,843              | 13,255    |  |  |
| SWAN VALLEY          | 19,950,668              | 14,261    | 20,153,868              | 14,380    |  |  |
| TURTLE MOUNTAIN      | 11,688,761              | 12,106    | 12,211,915              | 12,721    |  |  |
| TURTLE RIVER         | 10,528,979              | 13,983    | 10,754,567              | 15,320    |  |  |
| WESTERN              | 16,498,865              | 9,792     | 17,120,092              | 10,184    |  |  |
| WINNIPEG             | 351,261,400             | 11,578    | 359,825,700             | 11,900    |  |  |
| PROVINCE             | 2,054,952,963           | 11,841    | 2,117,071,305           | 12,248    |  |  |
| WHITESHELL           | 3,251,751               | 19,472    | 3,253,752               | 18,593    |  |  |
| MITT (formerly WTC)  | 10,789,492              | 17,374    | 11,348,073              | 18,274    |  |  |

<sup>(1)</sup> Operating fund transfers (i.e. payments to other school divisions, organizations and individuals) are excluded to provide more accurate per pupil costs. Also excluded are expenditures on educational services not provided to K-12 pupils: Function 300 (Adult Learning Centres) and Function 400 (Community Education and Services).

# 2014/15 OPERATING FUND EXPENSE PER PUPIL



SCHOOL DIVISIONS

#### FRAME STUDENT STATISTICS ESTIMATE SEPTEMBER 30, 2014

|                      | REGULAR INSTRUCTION |             |           |                           |          |           |           |  |  |
|----------------------|---------------------|-------------|-----------|---------------------------|----------|-----------|-----------|--|--|
|                      | s                   | INGLE TRACK | 1)        | DUAL TRACK <sup>(2)</sup> |          |           |           |  |  |
|                      | ENGLISH             |             | FRENCH    | ENGLISH                   |          | FRENCH    | OTHER     |  |  |
| DIVISION / DISTRICT  | LANGUAGE            | FRANÇAIS    | IMMERSION | LANGUAGE                  | FRANÇAIS | IMMERSION | BILINGUAL |  |  |
| BEAUTIFUL PLAINS     | 1,546.5             |             |           |                           |          |           |           |  |  |
| BORDER LAND          | 2,033.8             |             |           |                           |          |           |           |  |  |
| BRANDON              | 5,964.2             |             | 313.5     | 1,090.0                   |          | 367.5     |           |  |  |
| DSFM                 |                     | 5,315.0     |           |                           |          |           |           |  |  |
| EVERGREEN            | 1,432.5             |             |           |                           |          |           |           |  |  |
| FLIN FLON            | 558.3               |             |           | 292.5                     |          | 92.5      |           |  |  |
| FORT LA BOSSE        | 1,302.5             |             |           |                           |          |           |           |  |  |
| FRONTIER             | 6,126.7             |             |           |                           |          |           |           |  |  |
| GARDEN VALLEY        | 3,979.5             |             |           |                           |          |           |           |  |  |
| HANOVER              | 7,100.1             |             |           |                           |          |           |           |  |  |
| INTERLAKE            | 2,021.0             |             |           | 447.5                     |          | 190.5     |           |  |  |
| KELSEY               | 884.0               |             |           | 534.0                     |          | 143.0     |           |  |  |
| LAKESHORE            | 1,127.5             |             |           |                           |          |           |           |  |  |
| LORD SELKIRK         | 2,809.0             |             | 263.0     | 453.5                     |          | 119.0     | 63.5      |  |  |
| LOUIS RIEL           | 9,277.5             |             | 4,313.5   |                           |          |           |           |  |  |
| MOUNTAIN VIEW        | 2,359.9             |             | 230.0     | 232.0                     |          | 35.0      | 81.0      |  |  |
| MYSTERY LAKE         | 2,334.0             |             |           | 97.0                      |          | 244.0     |           |  |  |
| PARK WEST            | 1,982.5             |             |           |                           |          |           |           |  |  |
| PEMBINA TRAILS       | 7,953.5             |             | 1,304.5   | 1,860.5                   |          | 942.0     |           |  |  |
| PINE CREEK           | 1,025.5             |             |           |                           |          |           |           |  |  |
| PORTAGE LA PRAIRIE   | 2,399.0             |             |           | 469.0                     |          | 240.0     |           |  |  |
| PRAIRIE ROSE         | 1,780.5             |             | 110.0     | 100.0                     |          | 73.0      |           |  |  |
| PRAIRIE SPIRIT       | 1,510.0             |             |           | 226.5                     | 110.0    | 92.0      |           |  |  |
| RED RIVER VALLEY     | 1,607.5             |             | 198.0     | 37.0                      | 122.0    |           |           |  |  |
| RIVER EAST TRANSCONA | 8,912.5             |             | 1,126.0   | 2,533.5                   |          | 1,698.5   | 414.5     |  |  |
| ROLLING RIVER        | 1,638.9             |             |           |                           |          |           |           |  |  |
| SEINE RIVER          | 2,021.0             |             | 686.0     | 749.5                     |          | 457.0     |           |  |  |
| SEVEN OAKS           | 5,783.5             |             | 301.5     | 3,116.0                   |          | 1,232.0   | 120.5     |  |  |
| SOUTHWEST HORIZON    | 1,530.5             |             |           |                           |          |           |           |  |  |
| ST. JAMES-ASSINIBOIA | 5,337.6             |             | 842.5     | 930.8                     |          | 561.9     |           |  |  |
| SUNRISE              | 1,778.0             |             |           | 1,868.0                   |          | 652.5     | 87.5      |  |  |
| SWAN VALLEY          | 1,003.9             |             |           | 157.0                     |          | 74.0      |           |  |  |
| TURTLE MOUNTAIN      | 935.0               |             |           |                           |          |           |           |  |  |
| TURTLE RIVER         | 659.0               | 43.0        |           |                           |          |           |           |  |  |
| WESTERN              | 747.0               |             |           | 670.0                     |          | 224.0     |           |  |  |
| WINNIPEG             | 22,168.7            |             | 1,188.5   |                           |          | 2,306.0   | 179.0     |  |  |
| PROVINCE             | 121,631.1           | 5,358.0     | 10,877.0  | 19,598.3                  | 232.0    | 9,744.4   | 946.0     |  |  |
| WHITESHELL           | 175.0               |             |           |                           |          |           |           |  |  |
| MITT (formerly WTC)  | 56.0                |             |           |                           |          |           |           |  |  |

90% or more of Regular Instruction enrolment is in one language program.
No one language program comprises 90% or more of Regular Instruction enrolment.

## FRAME STUDENT STATISTICS ESTIMATE SEPTEMBER 30, 2014

| PAGE | 2 | OF | 2 |
|------|---|----|---|
| IAOL | ~ |    | ~ |

| 4  |  |  |  |
|----|--|--|--|
| 14 |  |  |  |

|                      | REGULAR INS  |           | TOTAL       |
|----------------------|--------------|-----------|-------------|
|                      |              |           |             |
|                      | SENIOR YEARS |           | K-12 F.T.E. |
| DIVISION / DISTRICT  | TECHNOLOGY   | TOTAL     | ENROLMENT   |
| BEAUTIFUL PLAINS     |              | 1,546.5   | 1,546.5     |
| BORDER LAND          | 152.9        | 2,186.7   | 2,186.7     |
| BRANDON              | 385.3        | 8,120.5   | 8,120.5     |
| DSFM                 |              | 5,315.0   | 5,315.0     |
| EVERGREEN            | 20.0         | 1,452.5   | 1,452.5     |
| FLIN FLON            | 18.7         | 962.0     | 962.0       |
| FORT LA BOSSE        | 35.0         | 1,337.5   | 1,337.5     |
| FRONTIER             | 44.0         | 6,170.7   | 6,170.7     |
| GARDEN VALLEY        | 100.0        | 4,079.5   | 4,079.5     |
| HANOVER              | 458.9        | 7,559.0   | 7,559.0     |
| INTERLAKE            |              | 2,659.0   | 2,659.0     |
| KELSEY               |              | 1,561.0   | 1,561.0     |
| LAKESHORE            | 20.0         | 1,147.5   | 1,147.5     |
| LORD SELKIRK         | 341.0        | 4,049.0   | 4,049.0     |
| LOUIS RIEL           | 154.0        | 13,745.0  | 13,745.0    |
| MOUNTAIN VIEW        | 150.1        | 3,088.0   | 3,088.0     |
| MYSTERY LAKE         | 215.0        | 2,890.0   | 2,890.0     |
| PARK WEST            |              | 1,982.5   | 1,982.5     |
| PEMBINA TRAILS       |              | 12,060.5  | 12,060.5    |
| PINE CREEK           |              | 1,025.5   | 1,025.5     |
| PORTAGE LA PRAIRIE   | 83.0         | 3,191.0   | 3,191.0     |
| PRAIRIE ROSE         | 40.0         | 2,103.5   | 2,103.5     |
| PRAIRIE SPIRIT       | 55.0         | 1,993.5   | 1,993.5     |
| RED RIVER VALLEY     | 21.0         | 1,985.5   | 1,985.5     |
| RIVER EAST TRANSCONA | 812.0        | 15,497.0  | 15,497.0    |
| ROLLING RIVER        | 9.6          | 1,648.5   | 1,648.5     |
| SEINE RIVER          |              | 3,913.5   | 3,913.5     |
| SEVEN OAKS           | 172.0        | 10,725.5  | 10,725.5    |
| SOUTHWEST HORIZON    | 20.0         | 1,550.5   | 1,550.5     |
| ST. JAMES-ASSINIBOIA | 268.1        | 7,940.9   | 7,940.9     |
| SUNRISE              |              | 4,386.0   | 4,386.0     |
| SWAN VALLEY          | 166.6        | 1,401.5   | 1,401.5     |
| TURTLE MOUNTAIN      | 25.0         | 960.0     | 960.0       |
| TURTLE RIVER         |              | 702.0     | 702.0       |
| WESTERN              | 40.0         | 1,681.0   | 1,681.0     |
| WINNIPEG             | 661.8        | 30,238.0  | 30,238.0    |
| PROVINCE             | 4,469.0      | 172,855.8 | 172,855.8   |
| WHITESHELL           |              | 175.0     | 175.0       |
| MITT (formerly WTC)  | 565.0        | 621.0     | 621.0       |

<sup>(1)</sup> Special Placement students are no longer reported separately. They are included in Regular Instruction Enrolment. As a result, total enrolment in Regular Instruction is equal to Total K-12 F.T.E. enrolment.

| ENROLMENTS - HEADCOUNT, FRAME AND ELIGIBLE |  |
|--|--|
| ACTUAL AND ESTIMATES AS OF SEPTEMBER 30    |  |

|                      |                | HEADCOUNT <sup>(1)</sup> |                | FRAME <sup>(2)</sup> | ELIGIBLE <sup>(3)</sup> | ELIGIBLE <sup>(3)</sup> |  |
|----------------------|----------------|--------------------------|----------------|----------------------|-------------------------|-------------------------|--|
|                      |                | ACTUAL                   |                | ESTIMATE             | ACTUAL                  | ACTUAL                  |  |
|                      | SEP. 30, 2013  |                          |                | SEP. 30, 2014        | SEP. 30, 2013           | SEP. 30, 2012           |  |
|                      | N-12           | NURSERY                  | K-12           | K-12 F.T.E.          | K-12                    | K-12                    |  |
| DIVISION / DISTRICT  | ENROLMENT      | ENROLMENT                | ENROLMENT      | ENROLMENT            |                         | ENROLMENT               |  |
|                      |                | -                        |                | 4 5 40 5             | 4 470 0                 |                         |  |
| BEAUTIFUL PLAINS     | 1,538          |                          | 1,538          | 1,546.5              | 1,478.0                 | 1,496.5                 |  |
| BORDER LAND          | 2,272          |                          | 2,272          | 2,186.7              | 2,066.2                 | 2,140.4                 |  |
| BRANDON<br>DSFM      | 8,329          |                          | 8,329          | 8,120.5              | 7,930.4                 | 7,781.5                 |  |
| EVERGREEN            | 5,201          |                          | 5,201          | 5,315.0              | 4,943.8<br>1,484.0      | 4,837.7                 |  |
| FLIN FLON            | 1,544<br>1,001 |                          | 1,544<br>1,001 | 1,452.5<br>962.0     | 933.2                   | 1,512.0<br>956.6        |  |
| FORT LA BOSSE        | 1,368          |                          |                | 1,337.5              | 1,265.3                 |                         |  |
| FRONTIER             |                | 495                      | 1,368          |                      |                         | 1,263.0                 |  |
| GARDEN VALLEY        | 6,704          | 495                      | 6,209          | 6,170.7              | 2,362.0                 | 2,409.1                 |  |
| HANOVER              | 4,335<br>7,721 |                          | 4,335<br>7,721 | 4,079.5<br>7,559.0   | 4,156.9<br>7,380.0      | 4,168.2<br>7,378.4      |  |
| INTERLAKE            | 2,815          |                          | 2,815          | 2,659.0              | 2,699.6                 | 2,756.8                 |  |
| KELSEY               | 1,632          |                          | 1,632          | 1,561.0              | 1,568.4                 | 1,595.5                 |  |
| LAKESHORE            | 1,052          |                          | 1,195          | 1,147.5              | 1,057.6                 | 1,075.6                 |  |
| LORD SELKIRK         | 4,257          |                          | 4,257          | 4,049.0              | 4,050.9                 | 4,159.2                 |  |
| LOUIS RIEL           | 14,343         |                          | 14,343         | 13,745.0             | 13,562.5                | 13,554.3                |  |
| MOUNTAIN VIEW        | 3,225          |                          | 3,225          | 3,088.0              | 2,964.6                 | 2,958.4                 |  |
| MYSTERY LAKE         | 2,888          |                          | 2,888          | 2,890.0              | 2,723.2                 | 2,684.0                 |  |
| PARK WEST            | 2,000          |                          | 2,000          | 1,982.5              | 1,518.5                 | 1,503.8                 |  |
| PEMBINA TRAILS       | 12,709         |                          | 12,709         | 12,060.5             | 12,077.9                | 12,076.7                |  |
| PINE CREEK           | 1,100          |                          | 1,100          | 1,025.5              | 1,058.0                 | 1,073.8                 |  |
| PORTAGE LA PRAIRIE   | 3,308          |                          | 3,308          | 3,191.0              | 3,055.7                 | 3,054.0                 |  |
| PRAIRIE ROSE         | 2,124          |                          | 2,124          | 2,103.5              | 2,010.0                 | 2,052.2                 |  |
| PRAIRIE SPIRIT       | 2,082          |                          | 2,082          | 1,993.5              | 1,970.8                 | 1,988.0                 |  |
| RED RIVER VALLEY     | 2,050          |                          | 2,050          | 1,985.5              | 1,972.8                 | 2,025.6                 |  |
| RIVER EAST TRANSCONA | 16,106         |                          | 16,106         | 15,497.0             | 15,411.1                | 15,565.0                |  |
| ROLLING RIVER        | 1,698          |                          | 1,698          | 1,648.5              | 1,516.8                 | 1,550.4                 |  |
| SEINE RIVER          | 4,097          |                          | 4,097          | 3,913.5              | 3,903.3                 | 3,714.2                 |  |
| SEVEN OAKS           | 10,858         |                          | 10,858         | 10,725.5             | 10,363.7                | 10,270.7                |  |
| SOUTHWEST HORIZON    | 1,615          |                          | 1,615          | 1,550.5              | 1,553.5                 | 1,584.8                 |  |
| ST. JAMES-ASSINIBOIA | 8,305          |                          | 8,305          | 7,940.9              | 7,868.6                 | 7,913.4                 |  |
| SUNRISE              | 4,565          |                          | 4,565          | 4,386.0              | 4,335.8                 | 4,384.8                 |  |
| SWAN VALLEY          | 1,581          | 65                       | 1,516          | 1,401.5              | 1,407.3                 | 1,394.2                 |  |
| TURTLE MOUNTAIN      | 1,019          |                          | 1,019          | 960.0                | 977.8                   | 975.5                   |  |
| TURTLE RIVER         | 729            |                          | 729            | 702.0                | 702.5                   | 713.5                   |  |
| WESTERN              | 1,713          |                          | 1,713          | 1,681.0              | 1,611.3                 | 1,598.7                 |  |
| WINNIPEG             | 33,176         | 1,789                    | 31,387         | 30,238.0             | 29,519.2                | 29,801.5                |  |
| PROVINCE             | 181,278        | 2,349                    | 178,929        | 172,855.8            | 165,461.2               | 165,968.0               |  |
| WHITESHELL           | 179            |                          | 179            | 175.0                | 174.5                   | 167.0                   |  |
| MITT (formerly WTC)  |                |                          |                | 621.0                |                         |                         |  |

<sup>(1)</sup> Pupils taught in schools, whether or not they are counted for grant purposes.

<sup>(2)</sup> The total number of pupils enrolled in schools adjusted for full time equivalence (F.T.E.). Full time equivalent means pupils are counted on the basis of time attending school - eg. Kindergarten as 1/2. This total is the same as reported on page 7.

<sup>(3)</sup> Provincially supported pupils (actual September 30, 2013 for 2014/15 and actual September 30, 2012 for 2013/14).

#### PUPIL / TEACHER RATIOS ESTIMATE SEPTEMBER 30, 2014

|                      | FRAME PUPIL / TI | EACHER RATIOS           |
|----------------------|------------------|-------------------------|
|                      | REGULAR          |                         |
| DIVISION / DISTRICT  | INSTRUCTION (1)  | EDUCATOR <sup>(2)</sup> |
| BEAUTIFUL PLAINS     | 16.0             | 13.5                    |
| BORDER LAND          | 14.4             | 11.6                    |
| BRANDON              | 17.4             | 12.9                    |
| DSFM                 | 15.1             | 12.2                    |
| EVERGREEN            | 16.6             | 12.9                    |
| FLIN FLON            | 15.9             | 12.4                    |
| FORT LA BOSSE        | 15.7             | 13.1                    |
| FRONTIER             | 15.1             | 12.0                    |
| GARDEN VALLEY        | 17.8             | 14.3                    |
| HANOVER              | 18.0             | 15.0                    |
| INTERLAKE            | 15.5             | 11.6                    |
| KELSEY               | 17.3             | 12.6                    |
| LAKESHORE            | 14.8             | 11.5                    |
| LORD SELKIRK         | 15.4             | 12.2                    |
| LOUIS RIEL           | 18.4             | 14.0                    |
| MOUNTAIN VIEW        | 16.3             | 13.2                    |
| MYSTERY LAKE         | 16.0             | 11.9                    |
| PARK WEST            | 14.3             | 11.7                    |
| PEMBINA TRAILS       | 17.2             | 13.7                    |
| PINE CREEK           | 14.5             | 12.3                    |
| PORTAGE LA PRAIRIE   | 17.1             | 13.1                    |
| PRAIRIE ROSE         | 14.7             | 12.3                    |
| PRAIRIE SPIRIT       | 15.8             | 12.9                    |
| RED RIVER VALLEY     | 15.9             | 12.5                    |
| RIVER EAST TRANSCONA | 17.7             | 13.9                    |
| ROLLING RIVER        | 15.0             | 12.2                    |
| SEINE RIVER          | 17.8             | 13.7                    |
| SEVEN OAKS           | 17.0             | 14.1                    |
| SOUTHWEST HORIZON    | 14.8             | 12.4                    |
| ST. JAMES-ASSINIBOIA | 17.4             | 13.5                    |
| SUNRISE              | 16.5             | 12.7                    |
| SWAN VALLEY          | 15.2             | 12.4                    |
| TURTLE MOUNTAIN      | 15.5             | 12.4                    |
| TURTLE RIVER         | 13.3             | 11.3                    |
| WESTERN              | 17.4             | 14.4                    |
| WINNIPEG             | 18.3             | 13.7                    |
| PROVINCE             | 17.0             | 13.3                    |
| WHITESHELL           | 9.5              | 7.8                     |
| MITT (formerly WTC)  | 20.4             | 18.5                    |

<sup>(1)</sup> Based on object code 330 instructional-teaching personnel and F.T.E. students in Function 100. Included are teachers in physical education, music, EAL, etc. in addition to regular classroom teachers. School-based administrative personnel and Special Placement classroom teachers are excluded.

<sup>(2)</sup> Based on total instructional-teaching (excluding Community Education and Adult Learning Centres) as well as school-based administrative staff - eg. department heads, coordinators, principals and vice-principals - and K-12 F.T.E. enrolment. Division administrators (Function 500) are excluded. While this definition is consistent with Statistics Canada's, the provincial ratio may not agree exactly due to different data sources.

#### OPERATING FUND 2014/2015 BUDGET

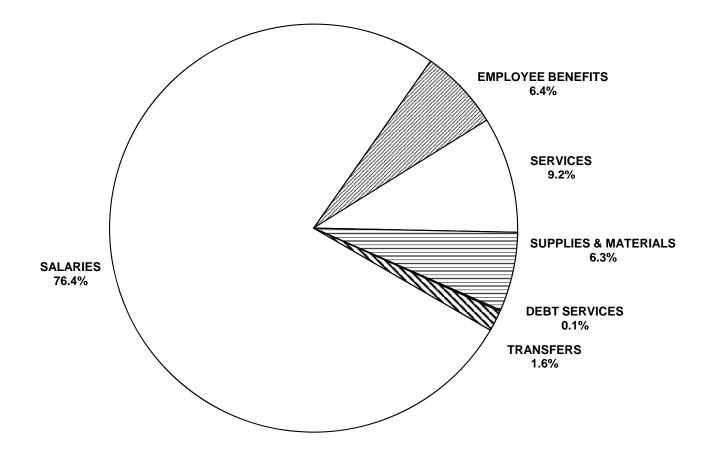
#### EXPENSE BY FUNCTION AND OBJECT

|   |               | OBJECT               |             |                           |                  |                     |                           |               |  |
|---|---------------|----------------------|-------------|---------------------------|------------------|---------------------|---------------------------|---------------|--|
|   |               |                      |             |                           |                  |                     |                           |               |  |
| FUNCTION  | SALARIES      | EMPLOYEE<br>BENEFITS | SERVICES    | SUPPLIES AND<br>MATERIALS | DEBT<br>SERVICES | BAD DEBT<br>EXPENSE | TRANSFERS                 | TOTALS        |  |
| 100 REGULAR INSTRUCTION                         | 1,024,154,033 | 63,883,038           | 29,133,578  | 73,415,207                |                  |                     |                           | 1,190,585,856 |  |
| 200 STUDENT SUPPORT SERVICES                    | 347,087,940   | 35,997,537           | 10,402,984  | 5,123,061                 |                  |                     |                           | 398,611,522   |  |
| 300 ADULT LEARNING CENTRES                      | 5,968,649     | 422,028              | 780,967     | 254,257                   |                  |                     | 37,000 <sup>(1)</sup>     | 7,462,901     |  |
| 400 COMMUNITY EDUCATION & SERVICES              | 15,542,755    | 1,449,400            | 2,300,353   | 1,875,926                 |                  |                     |                           | 21,168,434    |  |
| 500 DIVISIONAL ADMINISTRATION                   | 47,833,071    | 6,942,963            | 17,406,387  | 2,642,809                 |                  |                     | (37,000) <sup>(1)</sup>   | 74,788,230    |  |
| 600 INSTRUCTIONAL AND OTHER SUPPORT<br>SERVICES | 47,931,946    | 4,643,276            | 13,920,785  | 7,647,655                 |                  |                     |                           | 74,143,662    |  |
| 700 TRANSPORTATION OF PUPILS                    | 40,738,709    | 6,183,494            | 27,896,709  | 18,213,715                |                  |                     |                           | 93,032,627    |  |
| 800 OPERATIONS AND MAINTENANCE                  | 109,727,294   | 18,048,944           | 95,339,196  | 25,135,302                |                  |                     |                           | 248,250,736   |  |
| 900 FISCAL                                      |               |                      |             |                           | 2,561,000        | 3,000               | 35,094,672 <sup>(2)</sup> | 37,658,672    |  |
| TOTALS  | 1,638,984,397 | 137,570,680          | 197,180,959 | 134,307,932               | 2,561,000        | 3,000               | 35,094,672                | 2,145,702,640 |  |

(1) Reallocation of administration costs associated with Adult Learning Centre operations from Function 500 to Function 300.

(2) Health and Education Support Levy.

# 2014/15 OPERATING FUND EXPENSE BY OBJECT



- 12 -

## EXPENSE BY 2ND LEVEL OBJECT AS A PERCENTAGE OF TOTAL OPERATING FUND EXPENSES

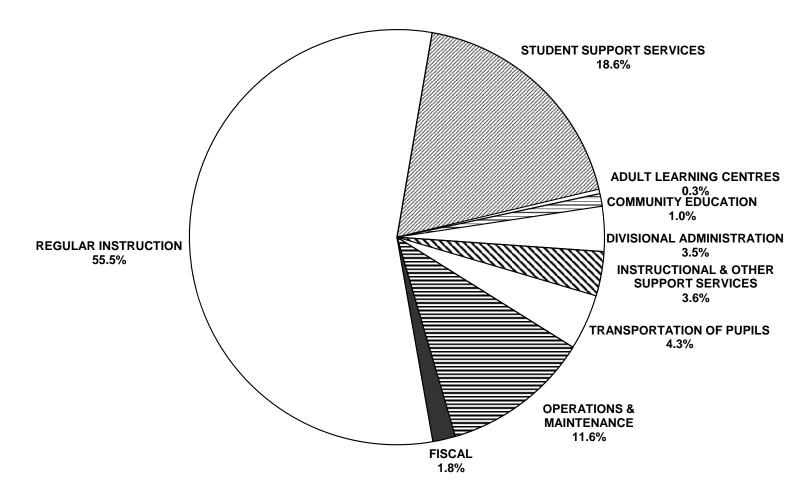
|                                       | FUNCTION           |      |                        |      |                      |     |                        |     |                         |     |
|---------------------------------------|--------------------|------|------------------------|------|----------------------|-----|------------------------|-----|-------------------------|-----|
|                                       | REGULA<br>INSTRUCT |      | STUDENT SUP<br>SERVICE | -    | ADULT LEAR<br>CENTRE | -   | COMMUNITY<br>EDUCATION |     | DIVISIONA<br>ADMINISTRA |     |
| OBJECT                                | AMOUNT             | %    | AMOUNT                 | %    | AMOUNT               | %   | AMOUNT                 | %   | AMOUNT                  | %   |
| SALARIES                              |                    |      |                        |      |                      |     |                        |     |                         |     |
| TRUSTEES REMUNERATION                 |                    |      |                        |      |                      |     |                        |     | 4,046,577               |     |
| EXECUTIVE MANAGERIAL, & SUPERVISORY   | 86,636,633         | 4.0  | 6,702,285              | 0.3  | 737,694              | 0.0 | 1,002,192              | 0.0 | 21,020,446              | 1.0 |
| INSTRUCTIONAL - TEACHING              | 859,012,648        | 40.0 | 146,154,891            | 6.8  | 4,513,253            | 0.2 | 8,828,138              | 0.4 |                         |     |
| INSTRUCTIONAL - OTHER                 | 23,751,662         | 1.1  | 157,716,597            | 7.4  | 287,814              | 0.0 | 3,096,568              | 0.1 |                         |     |
| TECHNICAL, SPECIALIZED AND SERVICE    | 5,017,113          | 0.2  | 1,528,148              | 0.1  | 155,822              | 0.0 | 1,248,965              | 0.1 | 5,330,413               | 0.2 |
| SECRETARIAL, CLERICAL AND OTHER       | 38,276,583         | 1.8  | 2,805,430              | 0.1  | 274,066              | 0.0 | 673,780                | 0.0 | 15,534,000              | 0.7 |
| CLINICIAN                             |                    |      | 31,980,956             | 1.5  |                      |     | 643,012                |     |                         |     |
| INFORMATION TECHNOLOGY                | 11,459,394         | 0.5  | 199,633                | 0.0  |                      |     | 50,100                 | 0.0 | 1,901,635               | 0.1 |
| TOTAL SALARIES                        | 1,024,154,033      | 47.7 | 347,087,940            | 16.2 | 5,968,649            | 0.3 | 15,542,755             | 0.7 | 47,833,071              | 2.2 |
| EMPLOYEE BENEFITS AND ALLOWANCES      | 63,883,038         | 3.0  | 35,997,537             | 1.7  | 422,028              | 0.0 | 1,449,400              | 0.1 | 6,942,963               | 0.3 |
| SERVICES                              |                    |      |                        |      |                      |     |                        |     |                         |     |
| PROFESSIONAL, TECHNICAL & SPECIALIZED | 6,152,554          | 0.3  | 6,771,773              | 0.3  | 49,025               | 0.0 | 1,532,699              | 0.1 | 4,066,631               | 0.2 |
| COMMUNICATIONS                        | 3,976,216          | 0.2  | 337,083                | 0.0  | 53,852               | 0.0 | 38,890                 | 0.0 | 1,323,350               | 0.1 |
| UTILITY SERVICES                      |                    |      |                        |      | 47,885               | 0.0 |                        |     |                         |     |
| TRAVEL AND MEETINGS                   | 2,718,561          | 0.1  | 2,332,714              | 0.1  | 84,503               | 0.0 | 121,384                | 0.0 | 2,736,831               | 0.1 |
| TRANSPORTATION OF PUPILS              |                    |      |                        |      |                      |     |                        |     |                         |     |
| TUITION                               | 593,410            | 0.0  | 341,885                | 0.0  |                      |     |                        |     |                         |     |
| PRINTING AND BINDING                  | 560,201            | 0.0  | 18,600                 | 0.0  | 2,100                | 0.0 | 115,000                | 0.0 | 293,490                 | 0.0 |
| INSURANCE AND BOND PREMIUMS           | 139,625            | 0.0  | 18,104                 | 0.0  | 1,708                | 0.0 |                        |     | 1,236,243               | 0.1 |
| MAINTENANCE AND REPAIR SERVICES       | 2,980,828          | 0.1  | 77,910                 | 0.0  | 34,815               | 0.0 | 15,954                 | 0.0 | 183,148                 | 0.0 |
| RENTALS                               | 2,403,279          | 0.1  | 147,897                | 0.0  | 413,843              | 0.0 | 297,296                | 0.0 | 463,783                 | 0.0 |
| PROPERTY TAXES                        |                    |      |                        |      | 33,330               | 0.0 |                        |     |                         |     |
| ADVERTISING                           | 334,185            | 0.0  | 35,100                 | 0.0  | 10,400               | 0.0 | 119,300                | 0.0 | 770,686                 | 0.0 |
| DUES AND FEES                         | 1,025,406          | 0.0  | 98,000                 | 0.0  | 195                  | 0.0 | 2,705                  | 0.0 | 2,277,897               | 0.1 |
| PROFESSIONAL AND STAFF DEVELOPMENT    | 438,980            | 0.0  | 193,168                | 0.0  | 30,425               | 0.0 | 44,725                 | 0.0 | 1,560,011               | 0.1 |
| INFORMATION TECHNOLOGY SERVICES       | 7,810,333          | 0.4  | 30,750                 | 0.0  | 18,886               | 0.0 | 12,400                 | 0.0 | 2,494,317               | 0.1 |
| TOTAL SERVICES                        | 29,133,578         | 1.4  | 10,402,984             | 0.5  | 780,967              | 0.0 | 2,300,353              | 0.1 | 17,406,387              | 0.8 |
| SUPPLIES AND EQUIPMENT                |                    |      |                        |      |                      |     |                        |     |                         |     |
| SUPPLIES                              | 33,239,635         | 1.5  | 3,200,282              | 0.1  | 102,977              | 0.0 | 1,690,598              | 0.1 | 1,436,052               | 0.1 |
| CURRICULAR AND MEDIA MATERIALS        | 11,992,018         | 0.6  | 755,483                | 0.0  | 87,715               | 0.0 | 115,328                | 0.0 | 108,998                 | 0.0 |
| MINOR EQUIPMENT                       | 10,110,400         | 0.5  | 566,073                | 0.0  | 27,410               | 0.0 | 23,625                 | 0.0 | 304,065                 | 0.0 |
| INFORMATION TECHNOLOGY EQUIPMENT      | 18,073,154         | 0.8  | 601,223                | 0.0  | 36,155               | 0.0 | 46,375                 | 0.0 | 793,694                 | 0.0 |
| TOTAL SUPPLIES AND EQUIPMENT          | 73,415,207         | 3.4  | 5,123,061              | 0.2  | 254,257              | 0.0 | 1,875,926              | 0.1 | 2,642,809               | 0.1 |
| TRANSFERS                             |                    |      |                        |      |                      |     |                        |     |                         |     |
| RECHARGE <sup>(1)</sup>               |                    |      |                        |      | 37,000               |     |                        |     | (37,000)                |     |
| TOTAL TRANSFERS                       |                    |      |                        |      | 37,000               |     |                        |     | (37,000)                |     |
| PROVINCE                              | 1,190,585,856      | 55.5 | 398,611,522            | 18.6 | 7,462,901            | 0.3 | 21,168,434             | 1.0 | 74,788,230              | 3.5 |

(1) Reallocation of administration costs associated with Adult Learning Centre operations from Function 500 to Function 300.

# EXPENSE BY 2ND LEVEL OBJECT AS A PERCENTAGE OF TOTAL OPERATING FUND EXPENSES

|                                       |                   |      | FL         | JNCTION | 1           |      |                          |                   |                          |                   |
|---------------------------------------|-------------------|------|------------|---------|-------------|------|--------------------------|-------------------|--------------------------|-------------------|
|                                       | INSTRUCTIONAL & C | THER | TRANSPORTA | TION    | OPERATIONS  | AND  |                          |                   |                          |                   |
|                                       | SUPPORT SERVIC    |      | OF PUPILS  |         | MAINTENAN   | -    | FISCA                    |                   | TOTAL                    |                   |
| OBJECT                                | AMOUNT            | %    | AMOUNT     | %       | AMOUNT      | %    | AMOUNT                   | %                 | AMOUNT                   | %                 |
| SALARIES                              |                   |      |            |         |             |      |                          |                   |                          |                   |
| TRUSTEES REMUNERATION                 |                   |      |            |         |             |      |                          |                   | 4,046,577                | 0.2               |
| EXECUTIVE MANAGERIAL, & SUPERVISORY   | 2,723,031         | 0.1  | 2,664,823  | 0.1     | 4,612,366   | 0.2  |                          |                   | 126,099,470              | 5.9               |
| INSTRUCTIONAL - TEACHING              | 24,748,129        | 1.2  |            |         |             |      |                          |                   | 1,043,257,059            | 48.6              |
| INSTRUCTIONAL - OTHER                 | 13,234,824        | 0.6  | 303,630    | 0.0     |             |      |                          |                   | 198,391,095              | 9.2               |
| TECHNICAL, SPECIALIZED AND SERVICE    | 3,891,373         | 0.2  | 36,473,971 | 1.7     | 103,512,595 | 4.8  |                          |                   | 157,158,400              | 7.3               |
| SECRETARIAL, CLERICAL AND OTHER       | 2,859,599         | 0.1  | 1,296,285  | 0.1     | 1,602,333   | 0.1  |                          |                   | 63,322,076               | 3.0               |
| CLINICIAN                             |                   |      |            |         |             |      |                          |                   | 32,623,968               | 1.5               |
| INFORMATION TECHNOLOGY                | 474,990           | 0.0  |            |         |             |      |                          |                   | 14,085,752               | 0.7               |
| TOTAL SALARIES                        | 47,931,946        | 2.2  | 40,738,709 | 1.9     | 109,727,294 | 5.1  |                          |                   | 1,638,984,397            | 76.4              |
| EMPLOYEE BENEFITS AND ALLOWANCES      | 4,643,276         | 0.2  | 6,183,494  | 0.3     | 18,048,944  | 0.8  |                          |                   | 137,570,680              | 6.4               |
| SERVICES                              |                   |      |            |         |             |      |                          |                   |                          |                   |
| PROFESSIONAL, TECHNICAL & SPECIALIZED | 2,286,558         | 0.1  | 258,020    | 0.0     | 5,525,636   | 0.3  |                          |                   | 26,642,896               | 1.2               |
| COMMUNICATIONS                        | 212,153           | 0.0  | 306,545    | 0.0     | 710,597     | 0.0  |                          |                   | 6,958,686                | 0.3               |
| UTILITY SERVICES                      |                   |      |            |         | 45,629,813  | 2.1  |                          |                   | 45,677,698               | 2.1               |
| TRAVEL AND MEETINGS                   | 639,020           | 0.0  | 1,038,567  | 0.0     | 877,663     | 0.0  |                          |                   | 10,549,243               | 0.5               |
| TRANSPORTATION OF PUPILS              |                   |      | 21,966,767 | 1.0     |             |      |                          |                   | 21,966,767               | 1.0               |
| TUITION                               | 17,500            | 0.0  |            |         |             |      |                          |                   | 952,795                  | 0.0               |
| PRINTING AND BINDING                  | 45,274            | 0.0  | 8,850      | 0.0     | 6,600       | 0.0  |                          |                   | 1,050,115                | 0.0               |
| INSURANCE AND BOND PREMIUMS           | 76,142            | 0.0  | 1,205,845  | 0.1     | 7,504,809   | 0.3  |                          |                   | 10,182,476               | 0.5               |
| MAINTENANCE AND REPAIR SERVICES       | 146,576           | 0.0  | 1,771,130  | 0.1     | 26,332,768  | 1.2  |                          |                   | 31,543,129               | 1.5               |
| RENTALS                               | 242,985           | 0.0  | 910,009    | 0.0     | 2,649,229   | 0.1  |                          |                   | 7,528,321                | 0.4               |
| PROPERTY TAXES                        |                   |      |            |         | 5,315,040   | 0.2  |                          |                   | 5,348,370                | 0.2               |
| ADVERTISING                           | 16,780            | 0.0  | 48,750     | 0.0     | 62,310      | 0.0  |                          |                   | 1,397,511                | 0.1               |
| DUES AND FEES                         | 127,466           | 0.0  | 54,685     | 0.0     | 93,130      | 0.0  |                          |                   | 3,679,484                | 0.2               |
| PROFESSIONAL AND STAFF DEVELOPMENT    | 9,492,527         | 0.4  | 241,896    | 0.0     | 433,038     | 0.0  |                          |                   | 12,434,770               | 0.6               |
| INFORMATION TECHNOLOGY SERVICES       | 617,804           | 0.0  | 85,645     | 0.0     | 198,563     | 0.0  |                          |                   | 11,268,698               | 0.5               |
| TOTAL SERVICES                        | 13,920,785        | 0.6  | 27,896,709 | 1.3     | 95,339,196  | 4.4  |                          |                   | 197,180,959              | 9.2               |
| SUPPLIES AND EQUIPMENT                |                   |      |            |         |             |      |                          |                   |                          |                   |
| SUPPLIES                              | 3,939,113         | 0.2  | 17,829,007 | 0.8     | 22,062,492  | 1.0  |                          |                   | 83,500,156               | 3.9               |
| CURRICULAR AND MEDIA MATERIALS        | 3,021,522         | 0.1  | 16,150     | 0.0     | 13,800      | 0.0  |                          |                   | 16,111,014               | 0.8               |
|                                       | 175,846           | 0.0  | 327,558    | 0.0     | 2,945,550   | 0.1  |                          |                   | 14,480,527               | 0.7               |
|                                       | 511,174           | 0.0  | 41,000     | 0.0     | 113,460     | 0.0  |                          |                   | 20,216,235               | 0.9               |
| TOTAL SUPPLIES AND EQUIPMENT          | 7,647,655         | 0.4  | 18,213,715 | 0.8     | 25,135,302  | 1.2  |                          |                   | 134,307,932              | 6.3               |
| TRANSFERS<br>DEBT SERVICES            |                   |      |            |         |             |      | 2 564 000                | 0.1               | 2 564 000                | 0.1               |
| BAD DEBT EXPENSE                      |                   |      |            |         |             |      | 2,561,000<br>3,000       | 0.1               | 2,561,000<br>3,000       | 0.1               |
| OTHER GOVERNMENT AUTHORITIES          |                   |      |            |         |             |      | 3,000<br>35.094.672      | 16                | 3,000<br>35,094,672      | 16                |
| TOTAL TRANSFERS                       |                   |      |            |         |             |      | 35,094,672<br>37,658,672 | 1.6<br><b>1.8</b> | 35,094,672<br>37,658,672 | 1.6<br><b>1.8</b> |
|                                       |                   |      |            |         |             |      | , ,                      |                   | , ,                      |                   |
| PROVINCE                              | 74,143,662        | 3.5  | 93,032,627 | 4.3     | 248,250,736 | 11.6 | 37,658,672               | 1.8               | 2,145,702,640            | 100.0             |

# 2014/15 OPERATING FUND EXPENSE BY FUNCTION



# ANALYSIS OF EXPENSE BY FUNCTION OPERATING FUND 2014/2015 BUDGET

|                      |               |       |        |             |      |       | ADULT LE  |      |
|----------------------|---------------|-------|--------|-------------|------|-------|-----------|------|
|                      | REGULAR IN    | STRUC |        | STUDENT SU  | PPOR |       | CENT      | RES  |
|                      |               |       | PER    |             |      | PER   |           |      |
| DIVISION / DISTRICT  | AMOUNT        | %     | PUPIL  | AMOUNT      | %    | PUPIL | AMOUNT    | %    |
| BEAUTIFUL PLAINS     | 10,648,801    | 61.3  | 6,886  | 2,311,025   | 13.3 | 1,494 |           |      |
| BORDER LAND          | 17,763,075    | 56.5  | 8,123  | 4,923,942   | 15.6 | 2,252 | 532,399   | 1.7  |
| BRANDON              | 53,212,500    | 59.6  | 6,553  | 19,122,600  | 21.4 | 2,355 |           |      |
| DSFM                 | 44,377,508    | 55.5  | 8,349  | 9,954,128   | 12.5 | 1,873 | 272,347   | 0.3  |
| EVERGREEN            | 10,586,931    | 53.4  | 7,289  | 3,540,000   | 17.9 | 2,437 |           |      |
| FLIN FLON            | 7,149,868     | 53.0  | 7,432  | 2,596,886   | 19.3 | 2,699 | 97,942    | 0.7  |
| FORT LA BOSSE        | 9,614,772     | 56.0  | 7,189  | 2,520,652   | 14.7 | 1,885 |           |      |
| FRONTIER             | 52,478,806    | 42.4  | 8,505  | 19,341,255  | 15.6 | 3,134 | 1,976,831 | 1.6  |
| GARDEN VALLEY        | 24,962,350    | 57.5  | 6,119  | 8,308,200   | 19.1 | 2,037 |           |      |
| HANOVER              | 45,854,400    | 60.6  | 6,066  | 10,663,200  | 14.1 | 1,411 |           |      |
| INTERLAKE            | 19,347,604    | 56.1  | 7,276  | 5,782,000   | 16.8 | 2,175 |           |      |
| KELSEY               | 9,237,095     | 47.6  | 5,917  | 4,610,844   | 23.8 | 2,954 | 613,290   | 3.2  |
| LAKESHORE            | 8,559,208     | 52.5  | 7,459  | 2,946,100   | 18.1 | 2,567 | 230,000   | 1.4  |
| LORD SELKIRK         | 31,191,402    | 57.4  | 7,703  | 9,358,575   | 17.2 | 2,311 | 329,670   | 0.6  |
| LOUIS RIEL           | 91,807,602    | 57.7  | 6,679  | 30,705,402  | 19.3 | 2,234 |           |      |
| MOUNTAIN VIEW        | 21,930,726    | 56.4  | 7,102  | 5,582,784   | 14.3 | 1,808 |           |      |
| MYSTERY LAKE         | 21,461,239    | 54.9  | 7,426  | 7,656,850   | 19.6 | 2,649 |           |      |
| PARK WEST            | 16,024,080    | 58.6  | 8,083  | 3,666,878   | 13.4 | 1,850 | 109,774   | 0.4  |
| PEMBINA TRAILS       | 83,905,944    | 57.0  | 6,957  | 28,725,995  | 19.5 | 2,382 |           |      |
| PINE CREEK           | 8,028,483     | 59.9  | 7,829  | 1,443,673   | 10.8 | 1,408 |           |      |
| PORTAGE LA PRAIRIE   | 19,836,474    | 56.7  | 6,216  | 6,939,836   | 19.8 | 2,175 |           |      |
| PRAIRIE ROSE         | 15,414,609    | 57.9  | 7,328  | 3,977,784   | 14.9 | 1,891 | 257,875   | 1.0  |
| PRAIRIE SPIRIT       | 15,508,300    | 57.2  | 7,779  | 3,648,400   | 13.5 | 1,830 |           |      |
| RED RIVER VALLEY     | 14,762,552    | 56.1  | 7,435  | 4,065,957   | 15.4 | 2,048 |           |      |
| RIVER EAST TRANSCONA | 97,742,404    | 57.3  | 6,307  | 32,611,527  | 19.1 | 2,104 |           |      |
| ROLLING RIVER        | 12,842,040    | 58.1  | 7,790  | 2,947,900   | 13.3 | 1,788 |           |      |
| SEINE RIVER          | 25,499,227    | 57.0  | 6,516  | 7,885,487   | 17.6 | 2,015 |           |      |
| SEVEN OAKS           | 73,210,565    | 59.9  | 6,826  | 19,888,930  | 16.3 | 1,854 | 701,730   | 0.6  |
| SOUTHWEST HORIZON    | 11,505,314    | 55.2  | 7,420  | 2,999,960   | 14.4 | 1,935 |           |      |
| ST. JAMES-ASSINIBOIA | 56,144,260    | 56.6  | 7,070  | 21,119,644  | 21.3 | 2,660 |           |      |
| SUNRISE              | 31,963,528    | 53.8  | 7,288  | 11,135,427  | 18.8 | 2,539 | 980,175   | 1.7  |
| SWAN VALLEY          | 11,114,830    | 54.6  | 7,931  | 3,468,118   | 17.0 | 2,475 |           |      |
| TURTLE MOUNTAIN      | 6,690,660     | 53.8  | 6,969  | 2,154,886   | 17.3 | 2,245 | 218,669   | 1.8  |
| TURTLE RIVER         | 5,904,480     | 54.9  | 8,411  | 1,828,308   | 17.0 | 2,604 |           |      |
| WESTERN              | 10,368,119    | 59.1  | 6,168  | 2,736,669   | 15.6 | 1,628 | 385,499   | 2.2  |
| WINNIPEG             | 193,936,100   | 52.5  | 6,414  | 87,441,700  | 23.7 | 2,892 | 756,700   | 0.2  |
| PROVINCE             | 1,190,585,856 | 55.5  | 6,888  | 398,611,522 | 18.6 | 2,306 | 7,462,901 | 0.3  |
| WHITESHELL           | 1,932,558     | 57.5  | 11,043 | 545,948     | 16.2 | 3,120 |           |      |
| MITT (formerly WTC)  | 4,843,311     | 21.5  | 7,799  | 834,202     | 3.7  | 1,343 | 2,748,342 | 12.2 |

## ANALYSIS OF EXPENSE BY FUNCTION OPERATING FUND 2014/2015 BUDGET

|                      |            |      |            | SIONAL  |       | INSTRUCT   |         |       |
|----------------------|------------|------|------------|---------|-------|------------|---------|-------|
|                      | AND SERVI  | CES  |            | STRATIO |       | SUPPO      | RT SERV |       |
|                      |            |      |            |         | PER   |            |         | PER   |
| DIVISION / DISTRICT  | AMOUNT     | %    | AMOUNT     | %       | PUPIL | AMOUNT     | %       | PUPIL |
| BEAUTIFUL PLAINS     | 19,152     | 0.1  | 639,490    | 3.7     | 414   | 361,541    | 2.1     | 234   |
| BORDER LAND          | 51,361     | 0.2  | 1,066,895  | 3.4     | 488   | 788,437    | 2.5     | 361   |
| BRANDON              | 290,900    | 0.3  | 2,857,600  | 3.2     | 352   | 2,495,200  | 2.8     | 307   |
| DSFM                 | 1,152,176  | 1.4  | 3,234,042  | 4.0     | 608   | 3,101,268  | 3.9     | 583   |
| EVERGREEN            | 70,000     | 0.4  | 772,200    | 3.9     | 532   | 652,371    | 3.3     | 449   |
| FLIN FLON            | 11,730     | 0.1  | 681,177    | 5.1     | 708   | 298,228    | 2.2     | 310   |
| FORT LA BOSSE        | 255,520    | 1.5  | 755,067    | 4.4     | 565   | 469,704    | 2.7     | 351   |
| FRONTIER             | 2,308,256  | 1.9  | 6,877,207  | 5.6     | 1,114 | 6,749,769  | 5.5     | 1,094 |
| GARDEN VALLEY        | 76,900     | 0.2  | 1,485,570  | 3.4     | 364   | 1,121,250  | 2.6     | 275   |
| HANOVER              | 156,200    | 0.2  | 2,213,400  | 2.9     | 293   | 2,416,300  | 3.2     | 320   |
| INTERLAKE            | 245,000    | 0.7  | 1,312,600  | 3.8     | 494   | 1,593,500  | 4.6     | 599   |
| KELSEY               | 85,065     | 0.4  | 808,245    | 4.2     | 518   | 430,300    | 2.2     | 276   |
| LAKESHORE            | 278,000    | 1.7  | 608,100    | 3.7     | 530   | 387,800    | 2.4     | 338   |
| LORD SELKIRK         | 406,220    | 0.7  | 1,927,780  | 3.5     | 476   | 1,518,280  | 2.8     | 375   |
| LOUIS RIEL           | 1,032,175  | 0.6  | 5,480,936  | 3.4     | 399   | 6,786,274  | 4.3     | 494   |
| MOUNTAIN VIEW        | 116,872    | 0.3  | 1,317,772  | 3.4     | 427   | 1,289,768  | 3.3     | 418   |
| MYSTERY LAKE         | 45,416     | 0.1  | 1,734,031  | 4.4     | 600   | 2,162,647  | 5.5     | 748   |
| PARK WEST            | 129,187    | 0.5  | 1,138,134  | 4.2     | 574   | 710,477    | 2.6     | 358   |
| PEMBINA TRAILS       | 622,495    | 0.4  | 4,914,455  | 3.3     | 407   | 6,081,384  | 4.1     | 504   |
| PINE CREEK           | 13,920     | 0.1  | 508,470    | 3.8     | 496   | 504,663    | 3.8     | 492   |
| PORTAGE LA PRAIRIE   | 56,120     | 0.2  | 1,205,526  | 3.4     | 378   | 1,252,026  | 3.6     | 392   |
| PRAIRIE ROSE         | 34,935     | 0.1  | 1,043,595  | 3.9     | 496   | 593,120    | 2.2     | 282   |
| PRAIRIE SPIRIT       | 30,000     | 0.1  | 897,500    | 3.3     | 450   | 792,324    | 2.9     | 397   |
| RED RIVER VALLEY     | 59,409     | 0.2  | 1,029,764  | 3.9     | 519   | 549,252    | 2.1     | 277   |
| RIVER EAST TRANSCONA | 609,998    | 0.4  | 5,025,400  | 2.9     | 324   | 7,251,186  | 4.3     | 468   |
| ROLLING RIVER        | 34,775     | 0.2  | 915,695    | 4.1     | 555   | 733,265    | 3.3     | 445   |
| SEINE RIVER          | 187,239    | 0.4  | 1,513,956  | 3.4     | 387   | 1,400,216  | 3.1     | 358   |
| SEVEN OAKS           | 1,821,630  | 1.5  | 3,616,840  | 3.0     | 337   | 4,775,570  | 3.9     | 445   |
| SOUTHWEST HORIZON    | 170,200    | 0.8  | 831,580    | 4.0     | 536   | 652,358    | 3.1     | 421   |
| ST. JAMES-ASSINIBOIA | 1,115,047  | 1.1  | 3,564,313  | 3.6     | 449   | 3,600,483  | 3.6     | 453   |
| SUNRISE              | 267,636    | 0.5  | 1,970,157  | 3.3     | 449   | 1,333,468  | 2.2     | 304   |
| SWAN VALLEY          | 208,256    | 1.0  | 814,911    | 4.0     | 581   | 443,008    | 2.2     | 316   |
| TURTLE MOUNTAIN      | 13,261     | 0.1  | 531,020    | 4.3     | 553   | 528,131    | 4.2     | 550   |
| TURTLE RIVER         | 9,956      | 0.1  | 392,391    | 3.6     | 559   | 166,740    | 1.5     | 238   |
| WESTERN              | 51,927     | 0.3  | 696,911    | 4.0     | 415   | 531,254    | 3.0     | 316   |
| WINNIPEG             | 9,131,500  | 2.5  | 10,405,500 | 2.8     | 344   | 9,622,100  | 2.6     | 318   |
| PROVINCE             | 21,168,434 | 1.0  | 74,788,230 | 3.5     | 433   | 74,143,662 | 3.5     | 429   |
| WHITESHELL           | 109,716    | 3.3  | 144,906    | 4.3     | 828   | 87,256     | 2.6     | 499   |
| MITT (formerly WTC)  | 8,415,887  | 37.4 | 2,858,717  | 12.7    | 4,603 | 469,613    | 2.1     | 756   |

## ANALYSIS OF EXPENSE BY FUNCTION OPERATING FUND 2014/2015 BUDGET

|                      |            |        |              |             | TIONS A |              |            |       |              |
|----------------------|------------|--------|--------------|-------------|---------|--------------|------------|-------|--------------|
|                      | UF         | PUPILS |              | IVIAIN      | TENANC  |              | P          | ISCAL |              |
| DIVISION / DISTRICT  | AMOUNT     | %      | PER<br>PUPIL | AMOUNT      | %       | PER<br>PUPIL | AMOUNT     | %     | PER<br>PUPIL |
| BEAUTIFUL PLAINS     | 1,228,450  | 7.1    | 794          | 1,864,895   | 10.7    | 1,206        | 297,000    | 1.7   | 192          |
| BORDER LAND          | 2,439,924  | 7.8    | 1,116        | 3,379,444   | 10.7    | 1,545        | 517,668    | 1.6   | 237          |
| BRANDON              | 2,151,300  | 2.4    | 265          | 7,560,600   | 8.5     | 931          | 1,568,200  | 1.8   | 193          |
| DSFM                 | 8,538,238  | 10.7   | 1,606        | 8,110,049   | 10.1    | 1,526        | 1,166,080  | 1.5   | 219          |
| EVERGREEN            | 1,338,700  | 6.8    | 922          | 2,555,400   | 12.9    | 1,759        | 312,000    | 1.6   | 215          |
| FLIN FLON            | 453,734    | 3.4    | 472          | 1,978,519   | 14.7    | 2,057        | 213,500    | 1.6   | 222          |
| FORT LA BOSSE        | 1,382,393  | 8.1    | 1,034        | 1,825,548   | 10.6    | 1,365        | 339,000    | 2.0   | 253          |
| FRONTIER             | 10,621,308 | 8.6    | 1,721        | 21,321,921  | 17.2    | 3,455        | 2,100,000  | 1.7   | 340          |
| GARDEN VALLEY        | 2,766,200  | 6.4    | 678          | 3,984,250   | 9.2     | 977          | 745,000    | 1.7   | 183          |
| HANOVER              | 3,859,600  | 5.1    | 511          | 9,231,200   | 12.2    | 1,221        | 1,335,300  | 1.8   | 177          |
| INTERLAKE            | 2,085,000  | 6.0    | 784          | 3,498,000   | 10.1    | 1,316        | 620,000    | 1.8   | 233          |
| KELSEY               | 589,015    | 3.0    | 377          | 2,666,695   | 13.7    | 1,708        | 363,000    | 1.9   | 233          |
| LAKESHORE            | 1,620,590  | 9.9    | 1,412        | 1,409,082   | 8.6     | 1,228        | 255,000    | 1.6   | 222          |
| LORD SELKIRK         | 2,562,490  | 4.7    | 633          | 6,101,230   | 11.2    | 1,507        | 934,530    | 1.7   | 231          |
| LOUIS RIEL           | 3,720,008  | 2.3    | 271          | 16,785,731  | 10.6    | 1,221        | 2,687,281  | 1.7   | 196          |
| MOUNTAIN VIEW        | 3,051,340  | 7.8    | 988          | 4,925,881   | 12.7    | 1,595        | 703,605    | 1.8   | 228          |
| MYSTERY LAKE         | 340,000    | 0.9    | 118          | 4,997,555   | 12.8    | 1,729        | 693,559    | 1.8   | 240          |
| PARK WEST            | 2,167,624  | 7.9    | 1,093        | 2,944,735   | 10.8    | 1,485        | 459,000    | 1.7   | 232          |
| PEMBINA TRAILS       | 2,626,839  | 1.8    | 218          | 17,638,636  | 12.0    | 1,463        | 2,565,000  | 1.7   | 213          |
| PINE CREEK           | 1,187,615  | 8.9    | 1,158        | 1,493,450   | 11.1    | 1,456        | 220,131    | 1.6   | 215          |
| PORTAGE LA PRAIRIE   | 1,098,825  | 3.1    | 344          | 3,957,776   | 11.3    | 1,240        | 629,071    | 1.8   | 197          |
| PRAIRIE ROSE         | 2,021,885  | 7.6    | 961          | 2,819,500   | 10.6    | 1,340        | 454,375    | 1.7   | 216          |
| PRAIRIE SPIRIT       | 2,478,900  | 9.1    | 1,243        | 3,330,300   | 12.3    | 1,671        | 415,000    | 1.5   | 208          |
| RED RIVER VALLEY     | 2,561,552  | 9.7    | 1,290        | 2,839,292   | 10.8    | 1,430        | 465,291    | 1.8   | 234          |
| RIVER EAST TRANSCONA | 3,667,300  | 2.2    | 237          | 20,514,875  | 12.0    | 1,324        | 3,031,000  | 1.8   | 196          |
| ROLLING RIVER        | 1,628,275  | 7.4    | 988          | 2,614,125   | 11.8    | 1,586        | 405,000    | 1.8   | 246          |
| SEINE RIVER          | 2,867,160  | 6.4    | 733          | 4,594,165   | 10.3    | 1,174        | 755,000    | 1.7   | 193          |
| SEVEN OAKS           | 3,460,860  | 2.8    | 323          | 12,551,940  | 10.3    | 1,170        | 2,237,590  | 1.8   | 209          |
| SOUTHWEST HORIZON    | 1,907,630  | 9.1    | 1,230        | 2,356,030   | 11.3    | 1,520        | 435,000    | 2.1   | 281          |
| ST. JAMES-ASSINIBOIA | 1,905,739  | 1.9    | 240          | 10,154,693  | 10.2    | 1,279        | 1,662,274  | 1.7   | 209          |
| SUNRISE              | 4,991,509  | 8.4    | 1,138        | 5,638,754   | 9.5     | 1,286        | 1,103,000  | 1.9   | 251          |
| SWAN VALLEY          | 1,739,424  | 8.5    | 1,241        | 2,252,577   | 11.1    | 1,607        | 321,000    | 1.6   | 229          |
| TURTLE MOUNTAIN      | 1,032,157  | 8.3    | 1,075        | 1,049,061   | 8.4     | 1,093        | 226,000    | 1.8   | 235          |
| TURTLE RIVER         | 1,134,610  | 10.5   | 1,616        | 1,160,129   | 10.8    | 1,653        | 167,909    | 1.6   | 239          |
| WESTERN              | 759,333    | 4.3    | 452          | 1,713,598   | 9.8     | 1,019        | 314,208    | 1.8   | 187          |
| WINNIPEG             | 5,047,100  | 1.4    | 167          | 46,431,100  | 12.6    | 1,536        | 6,942,100  | 1.9   | 230          |
| PROVINCE             | 93,032,627 | 4.3    | 538          | 248,250,736 | 11.6    | 1,436        | 37,658,672 | 1.8   | 218          |
| WHITESHELL           | 49,706     | 1.5    | 284          | 440,005     | 13.1    | 2,514        | 50,673     | 1.5   | 290          |
| MITT (formerly WTC)  |            |        |              | 2,177,115   | 9.7     | 3,506        | 165,115    | 0.7   | 266          |

PAGE 1 OF 17

|                      | FUNCTION 100: R | EGULAR I   | NSTRUCTION |            |           |        |
|----------------------|-----------------|------------|------------|------------|-----------|--------|
|                      |                 |            |            | SEN        | NIOR YEAR | S      |
|                      | ADMIN           | ISTRATIO   | N          | TECHNOL    | OGY EDU   | CATION |
|                      |                 |            | PER        |            |           | PER    |
| DIVISION / DISTRICT  | AMOUNT          | %          | PUPIL      | AMOUNT     | %         | PUPIL  |
| BEAUTIFUL PLAINS     | 1,126,969       | 6.5        | 729        |            |           |        |
| BORDER LAND          | 2,556,384       | 8.1        | 1,169      | 1,268,988  | 4.0       | 8,302  |
| BRANDON              | 5,972,400       | 6.7        | 735        | 3,363,100  | 3.8       | 8,728  |
| DSFM                 | 5,566,451       | 7.0        | 1,047      |            |           |        |
| EVERGREEN            | 1,573,100       | 7.9        | 1,083      | 123,200    | 0.6       | 6,160  |
| FLIN FLON            | 1,093,513       | 8.1        | 1,137      | 106,032    | 0.8       | 5,670  |
| FORT LA BOSSE        | 1,320,654       | 7.7        | 987        | 179,000    | 1.0       | 5,114  |
| FRONTIER             | 7,041,945       | 5.7        | 1,141      | 372,351    | 0.3       | 8,463  |
| GARDEN VALLEY        | 2,890,000       | 6.7        | 708        | 1,264,200  | 2.9       | 12,642 |
| HANOVER              | 6,131,500       | 8.1        | 811        | 3,014,400  | 4.0       | 6,569  |
| INTERLAKE            | 2,921,930       | 8.5        | 1,099      | -,,        |           | -,     |
| KELSEY               | 1,359,604       | 7.0        | 871        |            |           |        |
| LAKESHORE            | 1,028,300       | 6.3        | 896        | 187,500    | 1.2       | 9,375  |
| LORD SELKIRK         | 4,267,425       | 7.9        | 1,054      | 1,933,790  | 3.6       | 5,671  |
| LOUIS RIEL           | 13,594,401      | 8.5        | 989        | 2,023,227  | 1.3       | 13,138 |
| MOUNTAIN VIEW        | 3,115,510       | 8.0        | 1,009      | 929,447    | 2.4       | 6,192  |
| MYSTERY LAKE         | 2,811,348       | 7.2        | 973        | 866,106    | 2.2       | 4,028  |
| PARKWEST             | 1,971,597       | 7.2        | 995        | 000,100    | 2.2       | .,020  |
| PEMBINA TRAILS       | 11,396,815      | 7.7        | 945        |            |           |        |
| PINE CREEK           | 957,240         | 7.1        | 933        |            |           |        |
| PORTAGE LA PRAIRIE   | 2,638,977       | 7.5        | 827        | 729,360    | 2.1       | 8,787  |
| PRAIRIE ROSE         | 2,083,750       | 7.8        | 991        | 260,398    | 1.0       | 6,510  |
| PRAIRIE SPIRIT       | 2,218,900       | 8.2        | 1,113      | 228,600    | 0.8       | 4,156  |
| RED RIVER VALLEY     | 2,099,872       | 8.0        | 1,058      | 313,888    | 1.2       | 14,947 |
| RIVER EAST TRANSCONA | 12,284,059      | 7.2        | 793        | 3,864,185  | 2.3       | 4,759  |
| ROLLING RIVER        | 1,695,050       | 7.2        | 1,028      | 129,580    | 0.6       | 13,498 |
| SEINE RIVER          | 3,853,121       | 8.6        | 985        | 120,000    | 0.0       | 10,400 |
| SEVEN OAKS           | 9,639,045       | 7.9        | 899        | 913,160    | 0.7       | 5,309  |
| SOUTHWEST HORIZON    | 1,389,000       | 6.7        | 896        | 137,000    | 0.7       | 6,850  |
| ST. JAMES-ASSINIBOIA | 8,429,722       | 8.5        | 1,062      | 1,955,292  | 2.0       | 7,292  |
| SUNRISE              | 3,847,740       | 6.5        | 877        | 1,000,202  | 2.0       | 1,202  |
| SWAN VALLEY          | 1,562,428       | 0.3<br>7.7 | 1,115      | 1,211,545  | 5.9       | 7,272  |
|                      | 727,481         | 5.8        | 758        | 130,784    | 5.9       | 5,231  |
|                      | 616,468         | 5.8<br>5.7 | 878        | 130,704    | 1.1       | 5,231  |
| WESTERN              | 1,251,328       | 5.7<br>7.1 | 744        | 346,016    | 2.0       | 8,650  |
| WINNIPEG             | 27,921,400      | 7.1        | 923        | 5,220,800  | 2.0       | 7,889  |
| PROVINCE             | 160,955,427     | 7.5        | 931        | 31,071,949 | 1.4       | 6,953  |
| WHITESHELL           | 239,057         | 7.1        | 1,366      |            | <br>      | 0,000  |
| MITT (formerly WTC)  | 514,230         | 2.3        | 828        | 4,117,400  | 18.3      | 7,287  |

PAGE 2 OF 17

|                                 | FUNCTION 100            | : REGUL      | AR INSTR | UCTION (CON | NT'D)  |                     |                        |            |       |
|---------------------------------|-------------------------|--------------|----------|-------------|--------|---------------------|------------------------|------------|-------|
|                                 |                         |              |          | SINGLE TRA  | ск ѕсн | 00LS <sup>(1)</sup> |                        |            |       |
|                                 | ENGLISH                 | LANGU        | AGE      | FR          |        |                     | FRENCH                 | IMMER      | SION  |
|                                 |                         |              | PER      | PER PER     |        |                     |                        | PER        |       |
| DIVISION / DISTRICT             | AMOUNT                  | %            | PUPIL    | AMOUNT      | %      | PUPIL               | AMOUNT                 | %          | PUPIL |
| BEAUTIFUL PLAINS                | 9,521,832               | 54.8         | 6,157    |             |        |                     |                        |            |       |
| BORDER LAND                     | 13,937,703              | 44.3         | 6,853    |             |        |                     |                        |            |       |
| BRANDON                         | 35,302,900              | 39.6         | 5,919    |             |        |                     | 1,673,600              | 1.9        | 5,338 |
| DSFM                            |                         |              |          | 38,811,057  | 48.6   | 7,302               |                        |            | ,     |
| EVERGREEN                       | 8,890,631               | 44.8         | 6,206    |             |        |                     |                        |            |       |
| FLIN FLON                       | 3,795,226               | 28.2         | 6,798    |             |        |                     |                        |            |       |
| FORT LA BOSSE                   | 8,115,118               | 47.3         | 6,230    |             |        |                     |                        |            |       |
| FRONTIER                        | 45,064,510              | 36.4         | 7,355    |             |        |                     |                        |            |       |
| GARDEN VALLEY                   | 20,808,150              | 47.9         | 5,229    |             |        |                     |                        |            |       |
| HANOVER                         | 36,708,500              | 48.5         | 5,170    |             |        |                     |                        |            |       |
| INTERLAKE                       | 13,084,286              | 37.9         | 6,474    |             |        |                     |                        |            |       |
| KELSEY                          | 4,541,515               | 23.4         | 5,137    |             |        |                     |                        |            |       |
| LAKESHORE                       | 7,343,408               | 45.1         | 6,513    |             |        |                     |                        |            |       |
| LORD SELKIRK                    | 19,441,097              | 35.8         | 6,921    |             |        |                     | 1,500,420              | 2.8        | 5,705 |
| LOUIS RIEL                      | 54,707,758              | 34.4         | 5,897    |             |        |                     | 21,482,216             | 13.5       | 4,980 |
| MOUNTAIN VIEW                   | 15,149,607              | 38.9         | 6,420    |             |        |                     | 1,015,777              | 2.6        | 4,416 |
| MYSTERY LAKE                    | 15,797,669              | 40.4         | 6,768    |             |        |                     | 1,010,777              | 2.0        | 4,410 |
| PARK WEST                       | 14,052,483              | 51.4         | 7,088    |             |        |                     |                        |            |       |
| PEMBINA TRAILS                  | 46,503,508              | 31.6         | 5,847    |             |        |                     | 7,638,701              | 5.2        | 5,856 |
| PINE CREEK                      | 7,071,243               | 52.8         | 6,895    |             |        |                     | 7,000,701              | J.2        | 0,000 |
| PORTAGE LA PRAIRIE              | 13,449,725              | 38.5         | 5,606    |             |        |                     |                        |            |       |
| PRAIRIE ROSE                    | 11,265,004              | 30.5<br>42.3 | 6,327    |             |        |                     | 540,598                | 2.0        | 4,915 |
| PRAIRIE SPIRIT                  |                         |              | 6,717    |             |        |                     | 540,590                | 2.0        | 4,913 |
| RED RIVER VALLEY                | 10,143,000<br>9,735,171 | 37.4<br>37.0 | 6,056    |             |        |                     | 1 516 714              | 5.0        | 7,660 |
| RIVER EAST TRANSCONA            |                         | 31.5         | 6,023    |             |        |                     | 1,516,714<br>5,529,891 | 5.8<br>3.2 | 4,911 |
| ROLLING RIVER                   | 53,676,634              |              | 6,722    |             |        |                     | 5,529,691              | 3.2        | 4,911 |
| SEINE RIVER                     | 11,017,410              | 49.8         | 5,513    |             |        |                     | 2 021 024              | 0.0        | 5,585 |
| SEVEN OAKS                      | 11,142,675              | 24.9         | 6,257    |             |        |                     | 3,831,034              | 8.6        | 5,402 |
| SOUTHWEST HORIZON               | 36,187,026<br>9,979,314 | 29.6         | 6,520    |             |        |                     | 1,628,837              | 1.3        | 5,402 |
|                                 |                         | 47.8         | 6,303    |             |        |                     | 4 0 4 1 2 2 2          |            | 4 707 |
| ST. JAMES-ASSINIBOIA<br>SUNRISE | 33,641,408              | 33.9         | -,       |             |        |                     | 4,041,232              | 4.1        | 4,797 |
| SUNRISE<br>SWAN VALLEY          | 14,018,079              | 23.6         | 7,884    |             |        |                     |                        |            |       |
|                                 | 6,903,469               | 33.9         | 6,877    |             |        |                     |                        |            |       |
|                                 | 5,832,395               | 46.9         | 6,238    | 202.204     | 0.0    | 8,916               |                        |            |       |
|                                 | 4,904,631               | 45.6         | 7,443    | 383,381     | 3.6    | 8,916               |                        |            |       |
| WESTERN                         | 4,313,260               | 24.6         | 5,774    |             |        |                     | 6 900 400              | 1.0        | E 740 |
| WINNIPEG                        | 127,877,100             | 34.6         | 5,768    |             |        |                     | 6,826,100              |            | 5,743 |
| PROVINCE                        | 743,923,445             | 34.7         | 6,116    | 39,194,438  | 1.8    | 7,315               | 57,225,120             | 2.7        | 5,261 |
| WHITESHELL                      | 1,693,501               | 50.3         | 9,677    |             |        |                     |                        |            |       |
| MITT (formerly WTC)             | 211,681                 | 0.9          | 3,780    |             |        |                     |                        |            |       |

(1) 90% or more of Regular Instruction enrolment is in one language.

|                                       | FUNCTION 100           | ): REGU |       | RUCTION (C | ONT'D)   |                    |             |       |
|---------------------------------------|------------------------|---------|-------|------------|----------|--------------------|-------------|-------|
|                                       |                        |         |       | DUAL TRA   | CK SCHOO | DLS <sup>(1)</sup> |             |       |
|                                       |                        |         |       | NO. OF     |          | % IN DUAL T        | RACK SCHOOL | S     |
|                                       |                        |         | PER   | F.T.E.     |          |                    | FRENCH      |       |
| DIVISION / DISTRICT                   | AMOUNT                 | %       | PUPIL | PUPILS     | ENGLISH  | FRANÇAIS           | IMMERSION   | OTHER |
| BEAUTIFUL PLAINS                      |                        |         |       |            |          |                    |             |       |
| BORDER LAND                           |                        |         |       |            |          |                    |             |       |
| BRANDON                               | 6,900,500              | 7.7     | 4,734 | 1,457.5    | 74.8     |                    | 25.2        |       |
| DSFM                                  | -,                     |         | , -   | ,          |          |                    |             |       |
| EVERGREEN                             |                        |         |       |            |          |                    |             |       |
| FLIN FLON                             | 2,155,097              | 16.0    | 5,598 | 385.0      | 76.0     |                    | 24.0        |       |
| FORT LA BOSSE                         | , ,                    | 1010    | -,    |            | 1010     |                    | 2           |       |
| FRONTIER                              |                        |         |       |            |          |                    |             |       |
| GARDEN VALLEY                         |                        |         |       |            |          |                    |             |       |
| HANOVER                               |                        |         |       |            |          |                    |             |       |
| INTERLAKE                             | 3,341,388              | 9.7     | 5,237 | 638.0      | 70.1     |                    | 29.9        |       |
| KELSEY                                | 3,335,976              | 17.2    | 4,928 | 677.0      | 78.9     |                    | 21.1        |       |
| LAKESHORE                             | 0,000,010              | 17.2    | 1,020 | 01110      | 10.0     |                    | 21.1        |       |
| LORD SELKIRK                          | 4,048,670              | 7.5     | 6,366 | 636.0      | 71.3     |                    | 18.7        | 10.0  |
| LOUIS RIEL                            | 1,010,010              | 1.5     | 0,000 | 000.0      | 71.5     |                    | 10.7        | 10.0  |
| MOUNTAIN VIEW                         | 1,720,385              | 4.4     | 4,944 | 348.0      | 66.7     |                    | 10.1        | 23.3  |
| MYSTERY LAKE                          | 1,986,116              | 5.1     | 5,824 | 341.0      | 28.4     |                    | 71.6        | 23.5  |
| PARK WEST                             | 1,000,110              | J.1     | 0,024 | 041.0      | 20.4     |                    | 71.0        |       |
| PEMBINA TRAILS                        | 18,366,920             | 12.5    | 6,554 | 2,802.5    | 66.4     |                    | 33.6        |       |
| PINE CREEK                            | 10,500,920             | 12.0    | 0,004 | 2,002.5    | 00.4     |                    | 33.0        |       |
| PORTAGE LA PRAIRIE                    | 3,018,412              | 8.6     | 4,257 | 709.0      | 66.1     |                    | 33.9        |       |
| PRAIRIE ROSE                          |                        |         | 7,311 | 173.0      |          |                    |             |       |
| PRAIRIE SPIRIT                        | 1,264,859<br>2,917,800 | 4.8     | 6,809 | 428.5      | 57.8     | 05.7               | 42.2        |       |
| RED RIVER VALLEY                      |                        | 10.8    |       |            | 52.9     | 25.7               | 21.5        |       |
|                                       | 1,096,907              | 4.2     | 6,899 | 159.0      | 23.3     | 76.7               | 00.0        | 0.0   |
| RIVER EAST TRANSCONA<br>ROLLING RIVER | 22,387,635             | 13.1    | 4,818 | 4,646.5    | 54.5     |                    | 36.6        | 8.9   |
|                                       | 0 070 007              | 110     | 5 500 | 4 000 5    | 00.4     |                    | 07.0        |       |
|                                       | 6,672,397              | 14.9    | 5,530 | 1,206.5    | 62.1     |                    | 37.9        | 0.7   |
| SEVEN OAKS                            | 24,842,497             | 20.3    | 5,559 | 4,468.5    | 69.7     |                    | 27.6        | 2.7   |
| SOUTHWEST HORIZON                     | 0.070.000              |         | E 444 | 4 400 7    |          |                    |             |       |
| ST. JAMES-ASSINIBOIA                  | 8,076,606              | 8.1     | 5,411 |            | 62.4     |                    | 37.6        |       |
| SUNRISE                               | 14,097,709             | 23.7    | 5,406 |            | 71.6     |                    | 25.0        | 3.4   |
| SWAN VALLEY                           | 1,437,388              | 7.1     | 6,222 | 231.0      | 68.0     |                    | 32.0        |       |
|                                       |                        |         |       |            |          |                    |             |       |
|                                       | 4 457 545              | 07.4    | 1.000 | 004.0      |          |                    |             |       |
| WESTERN                               | 4,457,515              | 25.4    | 4,986 |            | 74.9     |                    | 25.1        |       |
| WINNIPEG                              | 26,090,700             | 7.1     | 4,195 |            | 60.0     |                    | 37.1        | 2.9   |
| PROVINCE                              | 158,215,477            | 7.4     | 5,184 | 30,520.7   | 64.2     | 0.8                | 31.9        | 3.1   |
| WHITESHELL                            |                        |         |       |            |          |                    |             |       |
| MITT (formerly WTC)                   |                        |         |       |            |          |                    |             |       |

(1) No one language program comprises 90% or more of Regular Instruction enrolment.

| PAGE 4 OF 17 |
|--------------|
|--------------|

|                        | FUNCTION 200: | STUDE      |       |          | s     |                    |            |            |       |
|------------------------|---------------|------------|-------|----------|-------|--------------------|------------|------------|-------|
|                        | ADMINIS       | TRATION    | ۱/    |          |       |                    | CLIN       | ICAL AN    | D     |
|                        | COORD         |            | 1     | GIFTED E | DUCAT | ION <sup>(1)</sup> | RELATE     |            | CES   |
|                        |               |            | PER   |          |       | PER                |            |            | PER   |
| DIVISION / DISTRICT    | AMOUNT        | %          | PUPIL | AMOUNT   | %     | PUPIL              | AMOUNT     | %          | PUPIL |
| BEAUTIFUL PLAINS       | 134,450       | 0.8        | 87    |          |       |                    | 179,660    | 1.0        | 116   |
| BORDER LAND            | 293,753       | 0.9        | 134   |          |       |                    | 638,629    | 2.0        | 292   |
| BRANDON                | 133,400       | 0.1        | 16    |          |       |                    | 1,934,900  | 2.2        | 238   |
| DSFM                   | 312,430       | 0.4        | 59    |          |       |                    | 935,830    | 1.2        | 176   |
| EVERGREEN              | 278,500       | 1.4        | 192   |          |       |                    | 273,000    | 1.4        | 188   |
| FLIN FLON              | 183,937       | 1.4        | 191   |          |       |                    | 182,077    | 1.4        | 189   |
| FORT LA BOSSE          | 123,310       | 0.7        | 92    |          |       |                    | 300,280    | 1.7        | 225   |
| FRONTIER               |               |            |       |          |       |                    | 3,650,689  | 2.9        | 592   |
| GARDEN VALLEY          | 174,850       | 0.4        | 43    |          |       |                    | 880,550    | 2.0        | 216   |
| HANOVER                | 560,100       | 0.7        | 74    | 6,000    | 0.0   | 1                  | 1,239,100  | 1.6        | 164   |
| INTERLAKE              | 163,000       | 0.5        | 61    | - ,      | 0.0   |                    | 552,816    | 1.6        | 208   |
| KELSEY                 | 146,100       | 0.8        | 94    |          |       |                    | 190,320    | 1.0        | 122   |
| LAKESHORE              | 141,100       | 0.9        | 123   |          |       |                    | 317,000    | 1.9        | 276   |
| LORD SELKIRK           | 204,310       | 0.4        | 50    |          |       |                    | 1,292,400  | 2.4        | 319   |
| LOUIS RIEL             | 1,208,782     | 0.8        | 88    |          |       |                    | 3,066,538  | 1.9        | 223   |
| MOUNTAIN VIEW          | 181,317       | 0.5        | 59    | 7,650    | 0.0   | 2                  | 592,569    | 1.5        | 192   |
| MYSTERY LAKE           | 197,514       | 0.5        | 68    | 1,000    | 0.0   | -                  | 552,635    | 1.4        | 191   |
| PARK WEST              | 139,538       | 0.5        | 70    |          |       |                    | 392,631    | 1.4        | 198   |
| PEMBINA TRAILS         | 575,697       | 0.3        | 48    |          |       |                    | 2,763,899  | 1.9        | 229   |
| PINE CREEK             | 142,886       | 1.1        | 139   |          |       |                    | 146,390    | 1.1        | 143   |
| PORTAGE LA PRAIRIE     | 156,561       | 0.4        | 49    | 3,000    | 0.0   | 1                  | 476,600    | 1.4        | 149   |
| PRAIRIE ROSE           | 139,635       | 0.4        | 66    | 3,000    | 0.0   |                    | 307,775    | 1.4        | 146   |
| PRAIRIE SPIRIT         | 204,000       | 0.5        | 102   |          |       |                    | 450,800    | 1.2        | 226   |
| RED RIVER VALLEY       | 220,712       | 0.8        | 102   |          |       |                    | 354,782    | 1.7        | 179   |
| RIVER EAST TRANSCONA   | 870,900       | 0.8        | 56    |          |       |                    | 2,924,800  | 1.7        | 189   |
| ROLLING RIVER          | 173,780       | 0.5        | 105   |          |       |                    | 310,960    | 1.7        | 189   |
| SEINE RIVER            | 307,993       | 0.8        | 79    |          |       |                    | 840,978    | 1.4        | 215   |
| SEVEN OAKS             | 456,180       |            | 43    |          |       |                    | 1,793,600  |            | 167   |
| SOUTHWEST HORIZON      | 298,260       | 0.4<br>1.4 | 192   | 45,000   | 0.2   | 29                 | 244,400    | 1.5<br>1.2 | 158   |
| ST. JAMES-ASSINIBOIA   |               |            | 30    | 43,000   | 0.2   | 29                 | 2,259,848  |            | 285   |
|                        | 241,141       | 0.2        |       | 107.050  |       | 24                 |            | 2.3        |       |
| SUNRISE<br>SWAN VALLEY | 318,662       | 0.5        | 73    | 137,953  | 0.2   | 31                 | 971,419    | 1.6        | 221   |
| TURTLE MOUNTAIN        | 155,584       | 0.8        | 111   |          |       |                    | 377,348    | 1.9        | 269   |
|                        | 154,185       | 1.2        | 161   |          |       |                    | 191,853    | 1.5        | 200   |
|                        | 87,500        | 0.8        | 125   |          |       |                    | 183,336    | 1.7        | 261   |
| WESTERN                | 139,595       | 0.8        | 83    | 70,400   |       | 0                  | 235,013    | 1.3        | 140   |
| WINNIPEG               | 767,700       | 0.2        | 25    | 72,400   | 0.0   | 2                  |            | 2.9        | 350   |
| PROVINCE               | 9,987,362     | 0.5        | 58    | 272,003  | 0.0   | 2                  | 42,584,425 | 2.0        | 246   |
| WHITESHELL             | 70,012        | 2.1        | 400   | 5,000    | 0.1   | 29                 | 30,768     | 0.9        | 176   |
| MITT (formerly WTC)    | 75,349        | 0.3        | 121   |          |       |                    |            |            |       |

(1) All expenses related to gifted programming may not be included due to the difficulty of costing certain programming. Contact the school division for more information. Does not include costs related to generalized enrichment activities undertaken by school divisions, or International Baccalaureate and Advanced Placement classes.

|                      | FUNCTION 200 | : STUDI | ENT SUPPORT S | ERVICE             | S (CONT' | D)          |        |       |
|----------------------|--------------|---------|---------------|--------------------|----------|-------------|--------|-------|
|                      | SPECIAL      |         | REG           | ULAR               |          | OTHER F     | RESOUR | CE    |
|                      | PLACEME      | Т       | PLACE         | MENT <sup>(1</sup> | )        | SER         | VICES  |       |
|                      |              |         |               |                    | PER      |             |        | PER   |
| DIVISION / DISTRICT  | AMOUNT       | %       | AMOUNT        | %                  | PUPIL    | AMOUNT      | %      | PUPIL |
| BEAUTIFUL PLAINS     | 232,510      | 1.3     | 603,449       | 3.5                | 390      | 888,836     | 5.1    | 575   |
| BORDER LAND          |              |         | 2,296,078     | 7.3                | 1,050    | 1,218,299   | 3.9    | 557   |
| BRANDON              | 2,419,000    | 2.7     | 7,663,200     | 8.6                | 944      | 4,627,800   | 5.2    | 570   |
| DSFM                 | 1,087,538    | 1.4     | 3,155,774     | 3.9                | 594      | 3,048,661   | 3.8    | 574   |
| EVERGREEN            |              |         | 1,456,000     | 7.3                | 1,002    | 955,750     | 4.8    | 658   |
| FLIN FLON            | 165,797      | 1.2     | 1,022,338     | 7.6                | 1,063    | 739,170     | 5.5    | 768   |
| FORT LA BOSSE        | 187,240      | 1.1     | 760,960       | 4.4                | 569      | 864,020     | 5.0    | 646   |
| FRONTIER             |              |         | 10,909,419    | 8.8                | 1,768    | 3,212,422   | 2.6    | 521   |
| GARDEN VALLEY        | 1,695,850    | 3.9     | 2,388,950     | 5.5                | 586      | 2,390,100   | 5.5    | 586   |
| HANOVER              | 629,600      | 0.8     | 3,928,300     | 5.2                | 520      | 3,396,000   | 4.5    | 449   |
| INTERLAKE            | 114,500      | 0.3     | 1,924,684     | 5.6                | 724      | 2,108,000   | 6.1    | 793   |
| KELSEY               | 1,464,830    | 7.5     | 1,001,799     | 5.2                | 642      | 1,257,076   | 6.5    | 805   |
| LAKESHORE            | , - ,        | 110     | 1,561,000     | 9.6                | 1,360    | 610,000     | 3.7    | 532   |
| LORD SELKIRK         | 400,105      | 0.7     | 4,000,080     | 7.4                | 988      | 2,376,400   | 4.4    | 587   |
| LOUIS RIEL           | 8,113,744    | 5.1     | 8,957,757     | 5.6                | 652      | 6,616,018   | 4.2    | 481   |
| MOUNTAIN VIEW        | 254,350      | 0.7     | 1,543,573     | 4.0                | 500      | 1,951,021   | 5.0    | 632   |
| MYSTERY LAKE         | 1,521,517    | 3.9     | 2,639,921     | 6.8                | 913      | 1,810,096   | 4.6    | 626   |
| PARK WEST            | , - , -      | 0.0     | 1,728,401     | 6.3                | 872      | 919,736     | 3.4    | 464   |
| PEMBINA TRAILS       | 280,000      | 0.2     | 12,432,962    | 8.5                | 1,031    | 9,784,306   | 6.7    | 811   |
| PINE CREEK           |              | 0.2     | 414,808       | 3.1                | 404      | 523,720     | 3.9    | 511   |
| PORTAGE LA PRAIRIE   | 2,190,961    | 6.3     | 2,141,137     | 6.1                | 671      | 1,062,844   | 3.0    | 333   |
| PRAIRIE ROSE         | _,,          | 0.0     | 1,072,300     | 4.0                | 510      | 2,114,053   | 7.9    | 1,005 |
| PRAIRIE SPIRIT       |              |         | 1,612,400     | 5.9                | 809      | 1,040,900   | 3.8    | 522   |
| RED RIVER VALLEY     | 372,131      | 1.4     | 1,113,928     | 4.2                | 561      | 1,362,629   | 5.2    | 686   |
| RIVER EAST TRANSCONA | 3,030,255    | 1.8     | 13,502,715    | 7.9                | 871      | 9,719,857   | 5.7    | 627   |
| ROLLING RIVER        | 10,000       | 0.0     | 1,064,100     | 4.8                | 645      | 880,035     | 4.0    | 534   |
| SEINE RIVER          |              | 0.0     | 3,693,326     | 8.3                | 944      | 2,128,330   | 4.8    | 544   |
| SEVEN OAKS           | 769,940      | 0.6     | 10,854,040    | 8.9                | 1,012    | 3,515,830   | 2.9    | 328   |
| SOUTHWEST HORIZON    | 100,010      | 0.0     | 1,344,400     | 6.4                | 867      | 786,900     | 3.8    | 508   |
| ST. JAMES-ASSINIBOIA | 252,579      | 0.3     | 10,423,194    | 10.5               | 1,313    | 5,422,544   | 5.5    | 683   |
| SUNRISE              | 646,429      | 1.1     | 5,515,254     | 9.3                | 1,257    | 2,417,840   | 4.1    | 551   |
| SWAN VALLEY          | 0.0,.20      |         | 1,845,473     | 9.1                | 1,317    | 836,291     | 4.1    | 597   |
| TURTLE MOUNTAIN      |              |         | 594,179       | 4.8                | 619      | 1,012,053   | 8.1    | 1,054 |
| TURTLE RIVER         |              |         | 799,952       | 7.4                | 1,140    | 682,054     | 6.3    | 972   |
| WESTERN              | 189,398      | 1.1     | 883,987       | 5.0                | 526      | 838,748     | 4.8    | 499   |
| WINNIPEG             | 32,947,100   | 8.9     | 19,255,900    | 5.2                |          | 18,739,900  | 5.1    | 620   |
| PROVINCE             | 58,975,374   | 2.7     | 146,105,738   | 6.8                | 845      | 101,858,239 | 4.7    | 589   |
| WHITESHELL           |              |         | 241,140       | 7.2                | 1,378    | 96,324      | 2.9    | 550   |
| MITT (formerly WTC)  |              |         | 142,062       | 0.6                | 229      | 158,745     | 0.7    | 256   |

(1) Expenses shown are extra costs associated with special needs students in regular classes, not the total cost of educating those students.

PAGE 6 OF 17

|                      | FUNCTION 200: (CONT'D) |       |       |  |  |  |
|----------------------|------------------------|-------|-------|--|--|--|
|                      | COUNSELLING AND        |       |       |  |  |  |
|                      | GUI                    | DANCE |       |  |  |  |
|                      |                        |       | PER   |  |  |  |
| DIVISION / DISTRICT  | AMOUNT                 | %     | PUPIL |  |  |  |
| BEAUTIFUL PLAINS     | 272,120                | 1.6   | 176   |  |  |  |
| BORDER LAND          | 477,183                | 1.5   | 218   |  |  |  |
| BRANDON              | 2,344,300              | 2.6   | 289   |  |  |  |
| DSFM                 | 1,413,895              | 1.8   | 266   |  |  |  |
| EVERGREEN            | 576,750                | 2.9   | 397   |  |  |  |
| FLIN FLON            | 303,567                | 2.3   | 316   |  |  |  |
| FORT LA BOSSE        | 284,842                | 1.7   | 213   |  |  |  |
| FRONTIER             | 1,568,725              | 1.3   | 254   |  |  |  |
| GARDEN VALLEY        | 777,900                | 1.8   | 191   |  |  |  |
| HANOVER              | 904,100                | 1.2   | 120   |  |  |  |
| INTERLAKE            | 919,000                | 2.7   | 346   |  |  |  |
| KELSEY               | 550,719                | 2.8   | 353   |  |  |  |
| LAKESHORE            | 317,000                | 1.9   | 276   |  |  |  |
| LORD SELKIRK         | 1,085,280              | 2.0   | 268   |  |  |  |
| LOUIS RIEL           | 2,742,563              | 1.7   | 200   |  |  |  |
| MOUNTAIN VIEW        | 1,052,304              | 2.7   | 341   |  |  |  |
| MYSTERY LAKE         | 935,167                | 2.4   | 324   |  |  |  |
| PARK WEST            | 486,572                | 1.8   | 245   |  |  |  |
| PEMBINA TRAILS       | 2,889,131              | 2.0   | 240   |  |  |  |
| PINE CREEK           | 215,869                | 1.6   | 211   |  |  |  |
| PORTAGE LA PRAIRIE   | 908,733                | 2.6   | 285   |  |  |  |
| PRAIRIE ROSE         | 344,021                | 1.3   | 164   |  |  |  |
| PRAIRIE SPIRIT       | 340,300                | 1.3   | 171   |  |  |  |
| RED RIVER VALLEY     | 641,775                | 2.4   | 323   |  |  |  |
| RIVER EAST TRANSCONA | 2,563,000              | 1.5   | 165   |  |  |  |
| ROLLING RIVER        | 509.025                | 2.3   | 309   |  |  |  |
| SEINE RIVER          | 914,860                | 2.0   | 234   |  |  |  |
| SEVEN OAKS           | 2,499,340              | 2.0   | 233   |  |  |  |
| SOUTHWEST HORIZON    | 281,000                | 1.3   | 181   |  |  |  |
| ST. JAMES-ASSINIBOIA | 2,520,338              | 2.5   | 317   |  |  |  |
| SUNRISE              | 1,127,870              | 1.9   | 257   |  |  |  |
| SWAN VALLEY          | 253,422                | 1.2   | 181   |  |  |  |
| TURTLE MOUNTAIN      | 202,616                | 1.6   | 211   |  |  |  |
| TURTLE RIVER         | 75,466                 | 0.7   | 108   |  |  |  |
| WESTERN              | 449,928                | 2.6   | 268   |  |  |  |
| WINNIPEG             | 5,079,700              | 1.4   | 168   |  |  |  |
| PROVINCE             | 38,828,381             | 1.8   | 225   |  |  |  |
| WHITESHELL           | 102,704                | 3.1   | 587   |  |  |  |
| MITT (formerly WTC)  | 458,046                | 2.0   | 738   |  |  |  |

|                      | FUNCTION 300: ADULT LEARNING CENTRES |          |            |     |  |  |  |
|----------------------|--------------------------------------|----------|------------|-----|--|--|--|
|                      | ADMINISTRATION                       |          |            |     |  |  |  |
|                      | AND OTHE                             |          | INSTRUCTIO | N   |  |  |  |
|                      | 7412 01112                           | <u> </u> |            | 511 |  |  |  |
| DIVISION / DISTRICT  | AMOUNT                               | %        | AMOUNT     | %   |  |  |  |
| BEAUTIFUL PLAINS     |                                      |          |            |     |  |  |  |
| BORDER LAND          | 117,729                              | 0.4      | 414,670    | 1.3 |  |  |  |
| BRANDON              |                                      |          |            |     |  |  |  |
| DSFM                 | 105,180                              | 0.1      | 167,167    | 0.2 |  |  |  |
| EVERGREEN            |                                      |          |            |     |  |  |  |
| FLIN FLON            | 24,966                               | 0.2      | 72,976     | 0.5 |  |  |  |
| FORT LA BOSSE        |                                      |          |            |     |  |  |  |
| FRONTIER             | 231,778                              | 0.2      | 1,745,053  | 1.4 |  |  |  |
| GARDEN VALLEY        |                                      |          |            |     |  |  |  |
| HANOVER              |                                      |          |            |     |  |  |  |
| INTERLAKE            |                                      |          |            |     |  |  |  |
| KELSEY               | 141,350                              | 0.7      | 471,940    | 2.4 |  |  |  |
| LAKESHORE            | 21,050                               | 0.1      | 208,950    | 1.3 |  |  |  |
| LORD SELKIRK         | 119,950                              | 0.2      | 209,720    | 0.4 |  |  |  |
| LOUIS RIEL           |                                      |          |            |     |  |  |  |
| MOUNTAIN VIEW        |                                      |          |            |     |  |  |  |
| MYSTERY LAKE         |                                      |          |            |     |  |  |  |
| PARK WEST            |                                      |          | 109,774    | 0.4 |  |  |  |
| PEMBINA TRAILS       |                                      |          |            |     |  |  |  |
| PINE CREEK           |                                      |          |            |     |  |  |  |
| PORTAGE LA PRAIRIE   |                                      |          |            |     |  |  |  |
| PRAIRIE ROSE         | 65,075                               | 0.2      | 192,800    | 0.7 |  |  |  |
| PRAIRIE SPIRIT       |                                      |          |            |     |  |  |  |
| RED RIVER VALLEY     |                                      |          |            |     |  |  |  |
| RIVER EAST TRANSCONA |                                      |          |            |     |  |  |  |
| ROLLING RIVER        |                                      |          |            |     |  |  |  |
| SEINE RIVER          |                                      |          |            |     |  |  |  |
| SEVEN OAKS           | 205,570                              | 0.2      | 496,160    | 0.4 |  |  |  |
| SOUTHWEST HORIZON    |                                      |          |            |     |  |  |  |
| ST. JAMES-ASSINIBOIA |                                      |          |            |     |  |  |  |
| SUNRISE              | 379,774                              | 0.6      | 600,401    | 1.0 |  |  |  |
| SWAN VALLEY          |                                      |          |            |     |  |  |  |
| TURTLE MOUNTAIN      | 7,427                                | 0.1      | 211,242    | 1.7 |  |  |  |
| TURTLE RIVER         |                                      |          |            |     |  |  |  |
| WESTERN              | 160,695                              | 0.9      | 224,804    | 1.3 |  |  |  |
| WINNIPEG             | 123,200                              | 0.0      | 633,500    | 0.2 |  |  |  |
| PROVINCE             | 1,703,744                            | 0.1      | 5,759,157  | 0.3 |  |  |  |
| WHITESHELL           |                                      |          |            |     |  |  |  |
| MITT (formerly WTC)  | 2,452,647                            | 10.9     | 295,695    | 1.3 |  |  |  |

| PAGE 8 | OF 17 |
|--------|-------|
|--------|-------|

|                      | FUNCTION 400: COMMUNITY EDUCATION AND SERVICES |      |               |        |              |        |             |       |
|----------------------|--|------|---------------|--------|--------------|--------|-------------|-------|
|                      | ENGLISH AS AN                                  |      |               |        |              |        |             |       |
|                      | CONTINU  | JING | ADDITIONAL LA | NGUAGE | COMMUNITY SE | RVICES | PRE-KINDERG | ARTEN |
|                      | EDUCAT   | ION  | FOR ADUL      | тѕ     | & RECREAT    | ION    | EDUCATIO    | ON    |
| DIVISION / DISTRICT  | AMOUNT   | %    | AMOUNT        | %      | AMOUNT       | %      | AMOUNT      | %     |
| BEAUTIFUL PLAINS     |  |      |               |        |              |        | 19,152      | 0.1   |
| BORDER LAND          |  |      |               |        |              |        | 51,361      | 0.2   |
| BRANDON              |  |      |               |        | 81,600       | 0.1    | 209,300     | 0.2   |
| DSFM                 |  |      |               |        |              |        | 1,152,176   | 1.4   |
| EVERGREEN            |  |      |               |        |              |        | 70,000      | 0.4   |
| FLIN FLON            |  |      |               |        |              |        | 11,730      | 0.1   |
| FORT LA BOSSE        |  |      |               |        |              |        | 255,520     | 1.5   |
| FRONTIER             |  |      |               |        | 810,452      | 0.7    | 1,497,804   | 1.2   |
| GARDEN VALLEY        |  |      |               |        |              |        | 76,900      | 0.2   |
| HANOVER              |  |      |               |        |              |        | 156,200     | 0.2   |
| INTERLAKE            | 155,000  | 0.4  |               |        |              |        | 90,000      | 0.3   |
| KELSEY               |  |      |               |        | 85,065       | 0.4    |             |       |
| LAKESHORE            | 119,000  | 0.7  |               |        | 116,000      | 0.7    | 43,000      | 0.3   |
| LORD SELKIRK         | 210,665  | 0.4  |               |        | 195,555      | 0.4    |             |       |
| LOUIS RIEL           | 342,170  | 0.2  |               |        | 178,150      | 0.1    | 511,855     | 0.3   |
| MOUNTAIN VIEW        |  |      |               |        |              |        | 116,872     | 0.3   |
| MYSTERY LAKE         |  |      |               |        |              |        | 45,416      | 0.1   |
| PARK WEST            |  |      |               |        |              |        | 129,187     | 0.5   |
| PEMBINA TRAILS       |  |      |               |        | 290,974      | 0.2    | 331,521     | 0.2   |
| PINE CREEK           |  |      |               |        |              |        | 13,920      | 0.1   |
| PORTAGE LA PRAIRIE   |  |      |               |        |              |        | 56,120      | 0.2   |
| PRAIRIE ROSE         |  |      |               |        |              |        | 34,935      | 0.1   |
| PRAIRIE SPIRIT       |  |      |               |        |              |        | 30,000      | 0.1   |
| RED RIVER VALLEY     |  |      |               |        |              |        | 59,409      | 0.2   |
| RIVER EAST TRANSCONA | 364,600  | 0.2  |               |        | 33,000       | 0.0    | 212,398     | 0.1   |
| ROLLING RIVER        |  |      |               |        |              |        | 34,775      | 0.2   |
| SEINE RIVER          |  |      |               |        |              |        | 187,239     | 0.4   |
| SEVEN OAKS           | 109,200  | 0.1  | 635,220       | 0.5    | 688,130      | 0.6    | 389,080     | 0.3   |
| SOUTHWEST HORIZON    |  |      |               |        |              |        | 170,200     | 0.8   |
| ST. JAMES-ASSINIBOIA | 532,208  | 0.5  |               |        | 493,905      | 0.5    | 88,934      | 0.1   |
| SUNRISE              |  |      |               |        |              |        | 267,636     | 0.5   |
| SWAN VALLEY          |  |      |               |        |              |        | 208,256     | 1.0   |
| TURTLE MOUNTAIN      |  |      |               |        |              |        | 13,261      | 0.1   |
| TURTLE RIVER         |  |      |               |        |              |        | 9,956       | 0.1   |
| WESTERN              |  |      |               |        | 4,000        | 0.0    | 47,927      | 0.3   |
| WINNIPEG             |  |      | 3,500,000     | 0.9    | 191,000      | 0.1    | 5,440,500   | 1.5   |
| PROVINCE             | 1,832,843                                      | 0.1  | 4,135,220     | 0.2    | 3,167,831    | 0.1    | 12,032,540  | 0.6   |
| WHITESHELL           |  |      |               |        | 40,868       | 1.2    | 68,848      | 2.0   |
| MITT (formerly WTC)  |  |      | 4,553,116     | 20.2   | 3,862,771    | 17.2   |             |       |

FUNCTION 500: DIVISIONAL ADMINISTRATION INSTRUCTIONAL MGMT. **BUSINESS AND BOARD OF TRUSTEES** AND ADMINISTRATION **ADMIN. SERVICES** PER PER PER **DIVISION / DISTRICT** AMOUNT PUPIL AMOUNT PUPIL AMOUNT PUPIL % % % **BEAUTIFUL PLAINS** 126,540 0.7 82 171,550 1.0 111 337,600 1.9 218 BORDER LAND 171,473 78 166,257 0.5 76 637,115 291 0.5 2.0 BRANDON 383,000 47 586,600 72 1,627,400 200 0.4 0.7 1.8 DSFM 737,892 0.9 139 1,432,639 1.8 270 944,793 1.2 178 **EVERGREEN** 149,750 103 200,300 1.0 138 380,150 262 0.8 1.9 208 345 FLIN FLON 119,660 124 200,479 331,772 0.9 1.5 2.5 FORT LA BOSSE 230.210 172 157,504 118 283,053 212 1.3 0.9 1.6 FRONTIER 1,155,527 187 2,006,093 325 3,035,996 492 0.9 1.6 2.5 GARDEN VALLEY 52 447,250 213,305 110 765,215 188 0.5 1.0 1.8 HANOVER 326,500 43 561.300 0.7 74 1,266,800 168 0.4 1.7 INTERLAKE 204,600 0.6 77 393,000 1.1 148 655,000 1.9 246 135,775 533,200 342 KEI SEY 125,770 81 87 0.6 0.7 2.7 LAKESHORE 109,200 95 166,000 145 292,900 255 0.7 1.0 1.8 LORD SELKIRK 376.360 0.7 93 326.965 0.6 81 1.065.800 2.0 263 LOUIS RIEL 569,881 41 715,990 52 3,762,046 274 0.4 0.5 2.4 MOUNTAIN VIEW 212.000 69 421.104 136 659,174 213 0.5 1.1 1.7 MYSTERY LAKE 243,305 84 497,554 172 839,071 290 0.6 1.3 2.1 PARK WEST 163,950 83 377.466 190 518.718 262 0.6 1.4 1.9 PEMBINA TRAILS 378,356 31 2,082,212 1.4 173 1,631,180 135 0.3 1.1 **PINE CREEK** 102 102,670 264,150 258 104,150 0.8 0.8 100 2.0 PORTAGE LA PRAIRIE 187,127 0.5 59 310,821 0.9 97 572,968 180 1.6 PRAIRIE ROSE 203.325 280 189.950 90 97 589.120 0.8 2.2 0.7 PRAIRIE SPIRIT 225,200 113 224,000 0.8 112 394,300 198 0.8 1.5 **RED RIVER VALLEY** 173,400 0.7 87 291,013 1.1 147 540,351 2.1 272 **RIVER EAST TRANSCONA** 27 1,272,850 82 2,146,500 139 412,400 0.2 0.7 1.3 **ROLLING RIVER** 231.900 1.0 141 196.915 0.9 119 449.880 273 2.0 SEINE RIVER 175,500 45 427,312 109 717,879 183 0.4 1.0 1.6 SEVEN OAKS 410,350 38 1,073,890 100 1,722,340 161 0.3 0.9 1.4 SOUTHWEST HORIZON 190,500 123 205,100 132 394,180 254 0.9 1.0 1.9 ST. JAMES-ASSINIBOIA 457.873 58 1.288.928 162 1,530,558 193 0.5 1.3 1.5 SUNRISE 416,741 0.7 95 542,641 0.9 124 855,103 1.4 195 SWAN VALLEY 186,636 133 223.192 159 374,083 267 0.9 1.1 1.8 **TURTLE MOUNTAIN** 80,127 83 131,843 137 287,750 300 0.6 1.1 2.3 TURTLE RIVER 100,365 0.9 143 50,372 0.5 72 239,654 2.2 341 WESTERN 134,471 0.8 80 165.080 0.9 98 341,360 1.9 203 WINNIPEG 25 2,026,300 6,184,500 744,400 0.2 0.5 67 1.7 205 PROVINCE 10,418,369 0.5 60 19,782,290 114 37,171,659 1.7 215 0.9 WHITESHELL 231 158 440 40,350 1.2 27,633 0.8 76,923 2.3 MITT (formerly WTC) 108,280 0.5 174 281,229 1.2 453 1,742,553 7.7 2,806

#### **PAGE 9 OF 17**

### PAGE 10 OF 17

### ANALYSIS OF EXPENSE BY PROGRAM **OPERATING FUND 2014/2015 BUDGET**

MANAGEMENT **INFORMATION SERVICES** 

%

0.0

0.3

0.3

0.1

0.2

PER

PUPIL

2

42

32

22

29

FUNCTION 500: (CONT'D)

3,800

92,050

260,600

118,718

42,000

AMOUNT

| 29,266  | 0.2 | 30  |
|---------|-----|-----|
| 84,300  | 0.5 | 63  |
| 679,591 | 0.5 | 110 |
| 59,800  | 0.1 | 15  |
| 58,800  | 0.1 | 8   |
| 60,000  | 0.2 | 23  |
| 13,500  | 0.1 | 9   |
| 40,000  | 0.2 | 35  |
| 158,655 | 0.3 | 39  |
| 433,019 | 0.3 | 32  |
| 25,494  | 0.1 | 8   |
| 154,101 | 0.4 | 53  |
| 78,000  | 0.3 | 39  |
| 822,707 | 0.6 | 68  |
| 37,500  | 0.3 | 37  |
| 134,610 | 0.4 | 42  |

LAKESHORE LORD SELKIRK LOUIS RIEL MOUNTAIN VIEW MYSTERY LAKE PARK WEST **PEMBINA TRAILS** PINE CREEK PORTAGE LA PRAIRIE 134,610 0.4

**DIVISION / DISTRICT** 

**BEAUTIFUL PLAINS** 

BORDER LAND

BRANDON

FLIN FLON FORT LA BOSSE

FRONTIER

HANOVER

INTERLAKE

KELSEY

GARDEN VALLEY

**EVERGREEN** 

DSFM

| PRAIRIE ROSE         | 61,200    | 0.2 | 29    |
|----------------------|-----------|-----|-------|
| PRAIRIE SPIRIT       | 54,000    | 0.2 | 27    |
| RED RIVER VALLEY     | 25,000    | 0.1 | 13    |
| RIVER EAST TRANSCONA | 1,193,650 | 0.7 | 77    |
| ROLLING RIVER        | 37,000    | 0.2 | 22    |
| SEINE RIVER          | 193,265   | 0.4 | 49    |
| SEVEN OAKS           | 410,260   | 0.3 | 38    |
| SOUTHWEST HORIZON    | 41,800    | 0.2 | 27    |
| ST. JAMES-ASSINIBOIA | 286,954   | 0.3 | 36    |
| SUNRISE              | 155,672   | 0.3 | 35    |
| SWAN VALLEY          | 31,000    | 0.2 | 22    |
| TURTLE MOUNTAIN      | 31,300    | 0.3 | 33    |
| TURTLE RIVER         | 2,000     | 0.0 | 3     |
| WESTERN              | 56,000    | 0.3 | 33    |
| WINNIPEG             | 1,450,300 | 0.4 | 48    |
| PROVINCE             | 7,415,912 | 0.3 | 43    |
| WHITESHELL           |           |     |       |
| MITT (formerly WTC)  | 726,655   | 3.2 | 1,170 |

|                      | FUNCTION 600: INSTRUCTIONAL & OTHER SUPPORT SERVICES |         |         |                       |     |       |            |     |       |
|----------------------|--|---------|---------|-----------------------|-----|-------|------------|-----|-------|
|                      | CURRICULUM   | CONSULT | ING AND | CURRICULUM CONSULTING |     |       | LIBRARY /  |     |       |
|                      | DEVELOPMENT ADMINISTRATION AND DEVELOPMENT           |         |         | MEDIA CENTRE          |     | E     |            |     |       |
|                      |  |         | PER     |                       |     | PER   |            |     | PER   |
| DIVISION / DISTRICT  | AMOUNT   | %       | PUPIL   | AMOUNT                | %   | PUPIL | AMOUNT     | %   | PUPIL |
| BEAUTIFUL PLAINS     |  |         |         |                       |     |       | 219,781    | 1.3 | 142   |
| BORDER LAND          |  |         |         |                       |     |       | 262,679    | 0.8 | 120   |
| BRANDON              |  |         |         | 404,200               | 0.5 | 50    | 1,033,500  | 1.2 | 127   |
| DSFM                 | 154,536  | 0.2     | 29      | 1,474,849             | 1.8 | 277   | 859,753    | 1.1 | 162   |
| EVERGREEN            |  |         |         | 109,900               | 0.6 | 76    | 214,200    | 1.1 | 147   |
| FLIN FLON            |  |         |         |                       |     |       | 148,006    | 1.1 | 154   |
| FORT LA BOSSE        |  |         |         | 110,920               | 0.6 | 83    | 202,444    | 1.2 | 151   |
| FRONTIER             |  |         |         | 2,372,771             | 1.9 | 385   | 1,887,717  | 1.5 | 306   |
| GARDEN VALLEY        |  |         |         | 193,200               | 0.4 | 47    | 468,100    | 1.1 | 115   |
| HANOVER              | 31,300   | 0.0     | 4       | 461,000               | 0.6 | 61    | 828,000    | 1.1 | 110   |
| INTERLAKE            |  |         |         | 96,800                | 0.3 | 36    | 578,528    | 1.7 | 218   |
| KELSEY               | 21,850   | 0.1     | 14      | 73,160                | 0.4 | 47    | 190,365    | 1.0 | 122   |
| LAKESHORE            |  |         |         |                       |     |       | 186,800    | 1.1 | 163   |
| LORD SELKIRK         |  |         |         | 107,790               | 0.2 | 27    | 687,230    | 1.3 | 170   |
| LOUIS RIEL           |  |         |         | 1,442,167             | 0.9 | 105   | 3,677,840  | 2.3 | 268   |
| MOUNTAIN VIEW        | 15,898   | 0.0     | 5       | 187,506               | 0.5 | 61    | 553,386    | 1.4 | 179   |
| MYSTERY LAKE         |  |         |         | 704,145               | 1.8 | 244   | 1,206,994  | 3.1 | 418   |
| PARK WEST            |  |         |         | 108,970               | 0.4 | 55    | 269,278    | 1.0 | 136   |
| PEMBINA TRAILS       | 354,159  | 0.2     | 29      | 561,988               | 0.4 | 47    | 3,269,648  | 2.2 | 271   |
| PINE CREEK           |  |         |         |                       |     |       | 389,470    | 2.9 | 380   |
| PORTAGE LA PRAIRIE   |  |         |         | 101,234               | 0.3 | 32    | 474,407    | 1.4 | 149   |
| PRAIRIE ROSE         |  |         |         | 63,575                | 0.2 | 30    | 299,175    | 1.1 | 142   |
| PRAIRIE SPIRIT       |  |         |         | 132,500               | 0.5 | 66    | 373,700    | 1.4 | 187   |
| RED RIVER VALLEY     | 6,778  | 0.0     | 3       | 168,780               | 0.6 | 85    | 224,170    | 0.9 | 113   |
| RIVER EAST TRANSCONA | 369,000  | 0.2     | 24      | 600,294               | 0.4 | 39    | 3,954,440  | 2.3 | 255   |
| ROLLING RIVER        | 18,630   | 0.1     | 11      | 231,080               | 1.0 | 140   | 273,155    | 1.2 | 166   |
| SEINE RIVER          | 49,789   | 0.1     | 13      | 444,146               | 1.0 | 113   | 515,761    | 1.2 | 132   |
| SEVEN OAKS           | 79,330   | 0.1     | 7       | 235,600               | 0.2 | 22    | 1,640,580  | 1.3 | 153   |
| SOUTHWEST HORIZON    |  |         |         | 86,300                | 0.4 | 56    | 267,358    | 1.3 | 172   |
| ST. JAMES-ASSINIBOIA |  |         |         | 1,186,560             | 1.2 | 149   | 1,367,981  | 1.4 | 172   |
| SUNRISE              | 41,210   | 0.1     | 9       | 335,189               | 0.6 | 76    | 598,589    | 1.0 | 136   |
| SWAN VALLEY          |  |         |         |                       |     |       | 322,544    | 1.6 | 230   |
| TURTLE MOUNTAIN      |  |         |         | 44,560                | 0.4 | 46    | 309,770    | 2.5 | 323   |
| TURTLE RIVER         |  |         |         |                       |     |       | 119,425    | 1.1 | 170   |
| WESTERN              |  |         |         | 5,000                 | 0.0 | 3     | 226,318    | 1.3 | 135   |
| WINNIPEG             | 237,200  | 0.1     | 8       | 822,800               | 0.2 | 27    | 2,388,600  | 0.6 | 79    |
| PROVINCE             | 1,379,680  | 0.1     | 8       | 12,866,984            | 0.6 | 74    | 30,489,692 | 1.4 | 176   |
| WHITESHELL           |  |         |         |                       |     |       | 22,700     | 0.7 | 130   |
| MITT (formerly WTC)  |  |         |         | 319,921               | 1.4 | 515   | 38,300     | 0.2 | 62    |

PAGE 12 OF 17

|                      | FUNCTION 600: INSTRUCTIONAL & OTHER SUPPORT SERVICES (CONT'D) |     |       |                      |     |       |  |  |
|----------------------|---|-----|-------|----------------------|-----|-------|--|--|
|                      | PROFESSIONAL AND  |     |       |                      |     |       |  |  |
|                      | STAFF D   |     | IENT  | OTHER <sup>(1)</sup> |     |       |  |  |
|                      |   |     | PER   |                      |     | PER   |  |  |
| DIVISION / DISTRICT  | AMOUNT  | %   | PUPIL | AMOUNT               | %   | PUPIL |  |  |
| BEAUTIFUL PLAINS     | 134,260   | 0.8 | 87    | 7,500                | 0.0 | 5     |  |  |
| BORDER LAND          | 379,327   | 1.2 | 173   | 146,431              | 0.5 | 67    |  |  |
| BRANDON              | 985,100   | 1.1 | 121   | 72,400               | 0.1 | 9     |  |  |
| DSFM                 | 597,976   | 0.7 | 113   | 14,154               | 0.0 | 3     |  |  |
| EVERGREEN            | 322,571   | 1.6 | 222   | 5,700                | 0.0 | 4     |  |  |
| FLIN FLON            | 97,613  | 0.7 | 101   | 52,609               | 0.4 | 55    |  |  |
| FORT LA BOSSE        | 154,840   | 0.9 | 116   | 1,500                | 0.0 | 1     |  |  |
| FRONTIER             | 866,444   | 0.7 | 140   | 1,622,837            | 1.3 | 263   |  |  |
| GARDEN VALLEY        | 254,800   | 0.6 | 62    | 205,150              | 0.5 | 50    |  |  |
| HANOVER              | 657,300   | 0.9 | 87    | 438,700              | 0.6 | 58    |  |  |
| INTERLAKE            | 832,921   | 2.4 | 313   | 85,251               | 0.2 | 32    |  |  |
| KELSEY               | 118,500   | 0.6 | 76    | 26,425               | 0.1 | 17    |  |  |
| LAKESHORE            | 194,000   | 1.2 | 169   | 7,000                | 0.0 | 6     |  |  |
| LORD SELKIRK         | 619,005   | 1.1 | 153   | 104,255              | 0.2 | 26    |  |  |
| LOUIS RIEL           | 1,473,048   | 0.9 | 107   | 193,219              | 0.1 | 14    |  |  |
| MOUNTAIN VIEW        | 272,500   | 0.7 | 88    | 260,478              | 0.7 | 84    |  |  |
| MYSTERY LAKE         | 247,508   | 0.6 | 86    | 4,000                | 0.0 | 1     |  |  |
| PARK WEST            | 332,229   | 1.2 | 168   |                      |     |       |  |  |
| PEMBINA TRAILS       | 1,484,032   | 1.0 | 123   | 411,557              | 0.3 | 34    |  |  |
| PINE CREEK           | 110,053   | 0.8 | 107   | 5,140                | 0.0 | 5     |  |  |
| PORTAGE LA PRAIRIE   | 234,887   | 0.7 | 74    | 441,498              | 1.3 | 138   |  |  |
| PRAIRIE ROSE         | 227,670   | 0.9 | 108   | 2,700                | 0.0 | 1     |  |  |
| PRAIRIE SPIRIT       | 286,124   | 1.1 | 144   | ,                    | 010 |       |  |  |
| RED RIVER VALLEY     | 134,524   | 0.5 | 68    | 15,000               | 0.1 | 8     |  |  |
| RIVER EAST TRANSCONA | 1,915,452   | 1.1 | 124   | 412,000              | 0.2 | 27    |  |  |
| ROLLING RIVER        | 198,500   | 0.9 | 120   | 11,900               | 0.1 | 7     |  |  |
| SEINE RIVER          | 365,210   | 0.8 | 93    | 25,310               | 0.1 | 6     |  |  |
| SEVEN OAKS           | 1,144,240   | 0.0 | 107   | 1,675,820            | 1.4 | 156   |  |  |
| SOUTHWEST HORIZON    | 285,700   | 1.4 | 184   | 13,000               | 0.1 | 8     |  |  |
| ST. JAMES-ASSINIBOIA | 771,015   | 0.8 | 97    | 274,927              | 0.3 | 35    |  |  |
| SUNRISE              | 336,150   | 0.6 | 77    | 22,330               | 0.0 | 5     |  |  |
| SWAN VALLEY          | 117,964   | 0.6 | 84    | 2,500                | 0.0 | 2     |  |  |
|                      | 156,865   | 1.3 | 163   | 16,936               | 0.0 | 18    |  |  |
| TURTLE RIVER         | 47,315  | 0.4 | 67    | 10,000               | 0.1 | 10    |  |  |
| WESTERN              | 115,726   | 0.4 | 69    | 184,210              | 1.0 | 110   |  |  |
| WINNIPEG             | 3,154,700   | 0.9 | 104   | 3,018,800            | 0.8 | 100   |  |  |
| PROVINCE             | 19,626,069  | 0.9 | 114   | 9,781,237            | 0.5 | 57    |  |  |
| WHITESHELL           | 48,556  | 1.4 | 277   | 16,000               | 0.5 | 91    |  |  |
| MITT (formerly WTC)  | 57,892  | 0.3 | 93    | 53,500               | 0.2 | 86    |  |  |

# (1) Includes food services, health services, and other activities related to instructional and other support not included in previous programs.

|                      | FUNCTION 700: TRANSPORTATION OF PUPILS |           |            |     |                  |     |  |  |
|----------------------|--|-----------|------------|-----|------------------|-----|--|--|
|                      |  | ALLOWANCE | S IN LIEU  |     |                  |     |  |  |
|                      | ADMINISTRATION                         |           | REGULAR    |     | OF TRANSPORTATIO |     |  |  |
| DIVISION / DISTRICT  | AMOUNT                                 | %         | AMOUNT     | %   | AMOUNT           | %   |  |  |
| BEAUTIFUL PLAINS     | 61,450                                 | 0.4       | 1,032,000  | 5.9 | 7,000            | 0.0 |  |  |
| BORDER LAND          | 83,863                                 | 0.3       | 2,167,861  | 6.9 |                  |     |  |  |
| BRANDON              | 190,400                                | 0.2       | 1,892,500  | 2.1 |                  |     |  |  |
| DSFM                 | 231,566                                | 0.3       | 7,795,405  | 9.8 | 244,535          | 0.3 |  |  |
| EVERGREEN            | 63,250                                 | 0.3       | 1,242,450  | 6.3 | 9,000            | 0.0 |  |  |
| FLIN FLON            |  |           | 296,394    | 2.2 |                  |     |  |  |
| FORT LA BOSSE        | 42,693                                 | 0.2       | 1,301,450  | 7.6 | 16,500           | 0.1 |  |  |
| FRONTIER             | 327,535                                | 0.3       | 6,714,600  | 5.4 | 111,429          | 0.1 |  |  |
| GARDEN VALLEY        | 167,400                                | 0.4       | 2,424,000  | 5.6 | 30,000           | 0.1 |  |  |
| HANOVER              | 240,600                                | 0.3       | 3,429,600  | 4.5 | 3,000            | 0.0 |  |  |
| INTERLAKE            | 158,000                                | 0.5       | 1,781,000  | 5.2 | 6,000            | 0.0 |  |  |
| KELSEY               | 60,440                                 | 0.3       | 462,675    | 2.4 | 8,750            | 0.0 |  |  |
| LAKESHORE            | 67,700                                 | 0.4       | 1,528,390  | 9.4 | 4,500            | 0.0 |  |  |
| LORD SELKIRK         | 170,275                                | 0.3       | 2,301,215  | 4.2 | 5,000            | 0.0 |  |  |
| LOUIS RIEL           | 249,679                                | 0.2       | 3,415,829  | 2.1 | 10,000           | 0.0 |  |  |
| MOUNTAIN VIEW        | 171,237                                | 0.4       | 2,668,206  | 6.9 | 7,500            | 0.0 |  |  |
| MYSTERY LAKE         |  |           |            |     | 250,000          | 0.6 |  |  |
| PARK WEST            | 67,751                                 | 0.2       | 1,966,711  | 7.2 | 13,650           | 0.0 |  |  |
| PEMBINA TRAILS       | 178,099                                | 0.1       | 2,303,740  | 1.6 | 65,000           | 0.0 |  |  |
| PINE CREEK           | 61,720                                 | 0.5       | 1,078,250  | 8.0 |                  |     |  |  |
| PORTAGE LA PRAIRIE   | 90,450                                 | 0.3       | 969,375    | 2.8 | 5,000            | 0.0 |  |  |
| PRAIRIE ROSE         | 89,525                                 | 0.3       | 1,866,350  | 7.0 | 8,500            | 0.0 |  |  |
| PRAIRIE SPIRIT       | 103,100                                | 0.4       | 2,300,800  | 8.5 |                  |     |  |  |
| RED RIVER VALLEY     | 91,830                                 | 0.3       | 2,323,923  | 8.8 |                  |     |  |  |
| RIVER EAST TRANSCONA | 357,600                                | 0.2       | 3,129,000  | 1.8 | 25,700           | 0.0 |  |  |
| ROLLING RIVER        | 50,625                                 | 0.2       | 1,470,150  | 6.6 | 4,500            | 0.0 |  |  |
| SEINE RIVER          | 166,345                                | 0.4       | 2,622,439  | 5.9 | 2,000            | 0.0 |  |  |
| SEVEN OAKS           | 286,110                                | 0.2       | 2,626,750  | 2.1 | 190,000          | 0.2 |  |  |
| SOUTHWEST HORIZON    | 72,600                                 | 0.3       | 1,767,130  | 8.5 | 16,400           | 0.1 |  |  |
| ST. JAMES-ASSINIBOIA | 127,421                                | 0.1       | 1,703,275  | 1.7 | 5,000            | 0.0 |  |  |
| SUNRISE              | 291,566                                | 0.5       | 4,541,094  | 7.6 | 8,000            | 0.0 |  |  |
| SWAN VALLEY          | 94,480                                 | 0.5       | 1,591,695  | 7.8 |                  |     |  |  |
| TURTLE MOUNTAIN      | 7,973                                  | 0.1       | 1,000,879  | 8.0 | 15,000           | 0.1 |  |  |
| TURTLE RIVER         | 30,629                                 | 0.3       | 1,059,591  | 9.8 |                  |     |  |  |
| WESTERN              | 47,227                                 | 0.3       | 658,648    | 3.8 | 18,000           | 0.1 |  |  |
| WINNIPEG             | 274,000                                | 0.1       | 4,390,300  | 1.2 |                  |     |  |  |
| PROVINCE             | 4,775,139                              | 0.2       | 79,823,675 | 3.7 | 1,089,964        | 0.1 |  |  |
| WHITESHELL           |  |           |            |     | 12,000           | 0.4 |  |  |
| MITT (formerly WTC)  |  |           |            |     |                  |     |  |  |

|                      | FUNCTION 700: TRANSPORTATION (CONT'D) |     |           |     |  |  |  |  |
|----------------------|---------------------------------------|-----|-----------|-----|--|--|--|--|
|                      | BOARDING OF FIELD TRIPS               |     |           |     |  |  |  |  |
|                      | STUDENT                               | S   | AND OTHER |     |  |  |  |  |
| DIVISION / DISTRICT  | AMOUNT                                | %   | AMOUNT    | %   |  |  |  |  |
| BEAUTIFUL PLAINS     |                                       |     | 128,000   | 0.7 |  |  |  |  |
| BORDER LAND          |                                       |     | 188,200   | 0.6 |  |  |  |  |
| BRANDON              |                                       |     | 68,400    | 0.1 |  |  |  |  |
| DSFM                 | 4,944                                 | 0.0 | 261,788   | 0.3 |  |  |  |  |
| EVERGREEN            |                                       |     | 24,000    | 0.1 |  |  |  |  |
| FLIN FLON            |                                       |     | 157,340   | 1.2 |  |  |  |  |
| FORT LA BOSSE        |                                       |     | 21,750    | 0.1 |  |  |  |  |
| FRONTIER             | 2,863,911                             | 2.3 | 603,833   | 0.5 |  |  |  |  |
| GARDEN VALLEY        | 4,800                                 | 0.0 | 140,000   | 0.3 |  |  |  |  |
| HANOVER              |                                       |     | 186,400   | 0.2 |  |  |  |  |
| INTERLAKE            |                                       |     | 140,000   | 0.4 |  |  |  |  |
| KELSEY               |                                       |     | 57,150    | 0.3 |  |  |  |  |
| LAKESHORE            |                                       |     | 20,000    | 0.1 |  |  |  |  |
| LORD SELKIRK         |                                       |     | 86,000    | 0.2 |  |  |  |  |
| LOUIS RIEL           |                                       |     | 44,500    | 0.0 |  |  |  |  |
| MOUNTAIN VIEW        |                                       |     | 204,397   | 0.5 |  |  |  |  |
| MYSTERY LAKE         |                                       |     | 90,000    | 0.2 |  |  |  |  |
| PARK WEST            |                                       |     | 119,512   | 0.4 |  |  |  |  |
| PEMBINA TRAILS       |                                       |     | 80,000    | 0.1 |  |  |  |  |
| PINE CREEK           |                                       |     | 47,645    | 0.4 |  |  |  |  |
| PORTAGE LA PRAIRIE   |                                       |     | 34,000    | 0.1 |  |  |  |  |
| PRAIRIE ROSE         |                                       |     | 57,510    | 0.2 |  |  |  |  |
| PRAIRIE SPIRIT       |                                       |     | 75,000    | 0.3 |  |  |  |  |
| RED RIVER VALLEY     |                                       |     | 145,799   | 0.6 |  |  |  |  |
| RIVER EAST TRANSCONA |                                       |     | 155,000   | 0.1 |  |  |  |  |
| ROLLING RIVER        |                                       |     | 103,000   | 0.5 |  |  |  |  |
| SEINE RIVER          |                                       |     | 76,376    | 0.2 |  |  |  |  |
| SEVEN OAKS           |                                       |     | 358,000   | 0.3 |  |  |  |  |
| SOUTHWEST HORIZON    |                                       |     | 51,500    | 0.2 |  |  |  |  |
| ST. JAMES-ASSINIBOIA |                                       |     | 70,043    | 0.1 |  |  |  |  |
| SUNRISE              |                                       |     | 150,849   | 0.3 |  |  |  |  |
| SWAN VALLEY          |                                       |     | 53,249    | 0.3 |  |  |  |  |
| TURTLE MOUNTAIN      |                                       |     | 8,305     | 0.1 |  |  |  |  |
| TURTLE RIVER         |                                       |     | 44,390    | 0.4 |  |  |  |  |
| WESTERN              |                                       |     | 35,458    | 0.2 |  |  |  |  |
| WINNIPEG             |                                       |     | 382,800   | 0.1 |  |  |  |  |
| PROVINCE             | 2,873,655                             | 0.1 | 4,470,194 | 0.2 |  |  |  |  |
| WHITESHELL           |                                       |     | 37,706    | 1.1 |  |  |  |  |
| MITT (formerly WTC)  |                                       |     |           |     |  |  |  |  |

|  | PAGE | 15 ( | DF 1 | 7 |
|--|------|------|------|---|
|--|------|------|------|---|

|                      | FUNCTION 800: OPERATIONS AND MAINTENANCE |                  |             |      |            |     |  |
|----------------------|--|------------------|-------------|------|------------|-----|--|
|                      |  | SCHOOL BUILDINGS |             |      |            |     |  |
|                      | ADMINISTRA                               |                  | MAINTENA    | NCE  | REPAIRS    |     |  |
| DIVISION / DISTRICT  | AMOUNT                                   | %                | AMOUNT      | %    | AMOUNT     | %   |  |
| BEAUTIFUL PLAINS     | 61,430                                   | 0.4              | 1,455,350   | 8.4  | 260,000    | 1.5 |  |
| BORDER LAND          | 85,721                                   | 0.3              | 2,419,455   | 7.7  | 553,350    | 1.8 |  |
| BRANDON              | 236,800                                  | 0.3              | 6,224,800   | 7.0  | 708,200    | 0.8 |  |
| DSFM                 | 297,133                                  | 0.4              | 6,652,615   | 8.3  | 640,000    | 0.8 |  |
| EVERGREEN            | 77,250                                   | 0.4              | 2,023,650   | 10.2 | 244,000    | 1.2 |  |
| FLIN FLON            | 63,337                                   | 0.5              | 1,764,466   | 13.1 | 100,000    | 0.7 |  |
| FORT LA BOSSE        | 62,790                                   | 0.4              | 1,506,240   | 8.8  | 135,530    | 0.8 |  |
| FRONTIER             | 906,153                                  | 0.7              | 15,784,694  | 12.8 | 1,530,811  | 1.2 |  |
| GARDEN VALLEY        | 173,925                                  | 0.4              | 3,582,725   | 8.2  | 99,200     | 0.2 |  |
| HANOVER              | 273,600                                  | 0.4              | 7,485,700   | 9.9  | 559,500    | 0.7 |  |
| INTERLAKE            | 115,000                                  | 0.3              | 2,824,000   | 8.2  | 250,000    | 0.7 |  |
| KELSEY               | 93,590                                   | 0.5              | 2,199,540   | 11.3 | 277,000    | 1.4 |  |
| LAKESHORE            | 63,000                                   | 0.4              | 1,163,000   | 7.1  | 130,382    | 0.8 |  |
| LORD SELKIRK         | 235,755                                  | 0.4              | 4,916,310   | 9.0  | 367,850    | 0.7 |  |
| LOUIS RIEL           | 595,024                                  | 0.4              | 15,109,287  | 9.5  | 499,420    | 0.3 |  |
| MOUNTAIN VIEW        | 159,519                                  | 0.4              | 4,216,190   | 10.8 | 220,901    | 0.6 |  |
| MYSTERY LAKE         | 201,013                                  | 0.5              | 4,035,402   | 10.3 | 439,000    | 1.1 |  |
| PARK WEST            | 54,164                                   | 0.2              | 2,597,495   | 9.5  | 187,126    | 0.7 |  |
| PEMBINA TRAILS       | 950,426                                  | 0.6              | 13,290,427  | 9.0  | 2,261,700  | 1.5 |  |
| PINE CREEK           | 62,843                                   | 0.5              | 1,081,400   | 8.1  | 254,000    | 1.9 |  |
| PORTAGE LA PRAIRIE   | 104,686                                  | 0.3              | 3,621,931   | 10.4 | 128,280    | 0.4 |  |
| PRAIRIE ROSE         | 83,375                                   | 0.3              | 2,054,025   | 7.7  | 405,000    | 1.5 |  |
| PRAIRIE SPIRIT       | 105,800                                  | 0.4              | 2,668,700   | 9.8  | 395,300    | 1.5 |  |
| RED RIVER VALLEY     | 64,844                                   | 0.2              | 2,103,487   | 8.0  | 482,052    | 1.8 |  |
| RIVER EAST TRANSCONA | 820,350                                  | 0.5              | 18,068,225  | 10.6 | 647,500    | 0.4 |  |
| ROLLING RIVER        | 53,250                                   | 0.2              | 2,158,225   | 9.8  | 155,000    | 0.7 |  |
| SEINE RIVER          | 112,940                                  | 0.3              | 3,786,097   | 8.5  | 420,000    | 0.9 |  |
| SEVEN OAKS           | 566,420                                  | 0.5              | 10,318,850  | 8.4  | 815,160    | 0.7 |  |
| SOUTHWEST HORIZON    | 77,300                                   | 0.4              | 2,007,030   | 9.6  | 160,200    | 0.8 |  |
| ST. JAMES-ASSINIBOIA | 457,413                                  | 0.5              | 8,177,559   | 8.2  | 697,183    | 0.7 |  |
| SUNRISE              | 160,524                                  | 0.3              | 4,501,648   | 7.6  | 425,540    | 0.7 |  |
| SWAN VALLEY          | 52,454                                   | 0.3              | 1,878,260   | 9.2  | 96,979     | 0.5 |  |
| TURTLE MOUNTAIN      | 15,665                                   | 0.1              | 844,513     | 6.8  | 125,783    | 1.0 |  |
| TURTLE RIVER         | 30,629                                   | 0.3              | 999,781     | 9.3  | 53,940     | 0.5 |  |
| WESTERN              | 51,827                                   | 0.3              | 1,426,871   | 8.1  | 138,700    | 0.8 |  |
| WINNIPEG             | 1,050,500                                | 0.3              | 37,736,900  | 10.2 | 4,783,100  | 1.3 |  |
| PROVINCE             | 8,576,450                                | 0.4              | 202,684,848 | 9.4  | 19,647,687 | 0.9 |  |
| WHITESHELL           | 12,520                                   | 0.4              | 394,485     | 11.7 | 25,000     | 0.7 |  |
| MITT (formerly WTC)  | 112,683                                  | 0.5              | 1,948,232   | 8.7  | 45,000     | 0.2 |  |

|                      | FUNCTION 800: (CO      | NT'D)    |           |     |
|----------------------|------------------------|----------|-----------|-----|
|                      |                        |          |           |     |
| DIVISION / DISTRICT  | OTHER BUILDI<br>AMOUNT | NGS<br>% | GROUNDS   | S%  |
|                      |                        |          |           |     |
| BEAUTIFUL PLAINS     | 58,615                 | 0.3      | 29,500    | 0.2 |
|                      | 234,017                | 0.7      | 86,901    | 0.3 |
| BRANDON              | 229,000                | 0.3      | 161,800   | 0.2 |
| DSFM                 | 120,301                | 0.2      | 400,000   | 0.5 |
|                      | 125,500                | 0.6      | 85,000    | 0.4 |
|                      | 7,716                  | 0.1      | 43,000    | 0.3 |
| FORT LA BOSSE        | 64,750                 | 0.4      | 56,238    | 0.3 |
| FRONTIER             | 3,032,013              | 2.4      | 68,250    | 0.1 |
| GARDEN VALLEY        | 106,400                | 0.2      | 22,000    | 0.1 |
| HANOVER              | 419,200                | 0.6      | 493,200   | 0.7 |
| INTERLAKE            | 153,000                | 0.4      | 156,000   | 0.5 |
| KELSEY               | 60,065                 | 0.3      | 36,500    | 0.2 |
| LAKESHORE            | 45,000                 | 0.3      | 7,700     | 0.0 |
| LORD SELKIRK         | 199,865                | 0.4      | 381,450   | 0.7 |
| LOUIS RIEL           | 222,000                | 0.1      | 360,000   | 0.2 |
| MOUNTAIN VIEW        | 235,271                | 0.6      | 94,000    | 0.2 |
| MYSTERY LAKE         | 165,660                | 0.4      | 156,480   | 0.4 |
| PARKWEST             | 56,950                 | 0.2      | 49,000    | 0.2 |
| PEMBINA TRAILS       | 445,607                | 0.3      | 690,476   | 0.5 |
| PINE CREEK           | 63,607                 | 0.5      | 31,600    | 0.2 |
| PORTAGE LA PRAIRIE   | 41,379                 | 0.1      | 61,500    | 0.2 |
| PRAIRIE ROSE         | 103,600                | 0.4      | 173,500   | 0.7 |
| PRAIRIE SPIRIT       | 103,500                | 0.4      | 57,000    | 0.2 |
| RED RIVER VALLEY     | 89,319                 | 0.3      | 99,590    | 0.4 |
| RIVER EAST TRANSCONA | 373,500                | 0.2      | 605,300   | 0.4 |
| ROLLING RIVER        | 177,650                | 0.8      | 70,000    | 0.3 |
| SEINE RIVER          | 123,628                | 0.3      | 151,500   | 0.3 |
| SEVEN OAKS           | 447,690                | 0.4      | 403,820   | 0.3 |
| SOUTHWEST HORIZON    | 41,500                 | 0.2      | 70,000    | 0.3 |
| ST. JAMES-ASSINIBOIA | 550,192                | 0.6      | 272,346   | 0.3 |
| SUNRISE              | 261,042                | 0.4      | 290,000   | 0.5 |
| SWAN VALLEY          | 128,246                | 0.6      | 96,638    | 0.5 |
| TURTLE MOUNTAIN      | 52,100                 | 0.4      | 11,000    | 0.1 |
| TURTLE RIVER         | 43,779                 | 0.4      | 32,000    | 0.3 |
| WESTERN              | 51,200                 | 0.3      | 45,000    | 0.3 |
| WINNIPEG             | 1,870,900              | 0.5      | 989,700   | 0.3 |
| PROVINCE             | 10,503,762             | 0.5      | 6,837,989 | 0.3 |
| WHITESHELL           |                        |          | 8,000     | 0.2 |
| MITT (formerly WTC)  |                        |          | 71,200    | 0.3 |

| FUNCTION 900: FISCAL |           |      |            |      |  |  |  |  |  |
|----------------------|-----------|------|------------|------|--|--|--|--|--|
|                      |           |      | HEALTH A   | ND   |  |  |  |  |  |
|                      | DEBT SERV | ICES | EDUCATION  | LEVY |  |  |  |  |  |
| DIVISION / DISTRICT  | AMOUNT    | %    | AMOUNT     | %    |  |  |  |  |  |
| BEAUTIFUL PLAINS     | 13,000    | 0.1  | 284,000    | 1.6  |  |  |  |  |  |
| BORDER LAND          | 20,000    | 0.1  | 497,668    | 1.6  |  |  |  |  |  |
| BRANDON              | 30,600    | 0.0  | 1,537,600  | 1.7  |  |  |  |  |  |
| DSFM                 | 25,000    | 0.0  | 1,141,080  | 1.4  |  |  |  |  |  |
| EVERGREEN            | 12,000    | 0.1  | 300,000    | 1.5  |  |  |  |  |  |
| FLIN FLON            | 17,500    | 0.1  | 196,000    | 1.5  |  |  |  |  |  |
| FORT LA BOSSE        | 60,000    | 0.3  | 279,000    | 1.6  |  |  |  |  |  |
| FRONTIER             | 350,000   | 0.3  | 1,750,000  | 1.4  |  |  |  |  |  |
| GARDEN VALLEY        | 25,000    | 0.1  | 720,000    | 1.7  |  |  |  |  |  |
| HANOVER              | 80,000    | 0.1  | 1,255,300  | 1.7  |  |  |  |  |  |
| INTERLAKE            | 28,000    | 0.1  | 592,000    | 1.7  |  |  |  |  |  |
| KELSEY               | 30,000    | 0.2  | 333,000    | 1.7  |  |  |  |  |  |
| LAKESHORE            | 5,000     | 0.0  | 250,000    | 1.5  |  |  |  |  |  |
| LORD SELKIRK         | 40,000    | 0.1  | 894,530    | 1.6  |  |  |  |  |  |
| LOUIS RIEL           | 108,000   | 0.1  | 2,579,281  | 1.6  |  |  |  |  |  |
| MOUNTAIN VIEW        | 120,000   | 0.3  | 583,605    | 1.5  |  |  |  |  |  |
| MYSTERY LAKE         | 1,500     | 0.0  | 692,059    | 1.8  |  |  |  |  |  |
| PARK WEST            | 39,000    | 0.1  | 420,000    | 1.5  |  |  |  |  |  |
| PEMBINA TRAILS       | 100,000   | 0.1  | 2,465,000  | 1.7  |  |  |  |  |  |
| PINE CREEK           | 4,000     | 0.0  | 216,131    | 1.6  |  |  |  |  |  |
| PORTAGE LA PRAIRIE   | 35,000    | 0.1  | 594,071    | 1.7  |  |  |  |  |  |
| PRAIRIE ROSE         | 21,500    | 0.1  | 432,875    | 1.6  |  |  |  |  |  |
| PRAIRIE SPIRIT       | 15,000    | 0.1  | 400,000    | 1.5  |  |  |  |  |  |
| RED RIVER VALLEY     | 40,000    | 0.2  | 425,291    | 1.6  |  |  |  |  |  |
| RIVER EAST TRANSCONA | 31,000    | 0.0  | 3,000,000  | 1.8  |  |  |  |  |  |
| ROLLING RIVER        | 50,000    | 0.2  | 355,000    | 1.6  |  |  |  |  |  |
| SEINE RIVER          | 35,000    | 0.1  | 720,000    | 1.6  |  |  |  |  |  |
| SEVEN OAKS           | 250,000   | 0.2  | 1,987,590  | 1.6  |  |  |  |  |  |
| SOUTHWEST HORIZON    | 125,000   | 0.6  | 310,000    | 1.5  |  |  |  |  |  |
| ST. JAMES-ASSINIBOIA | 24,300    | 0.0  | 1,637,974  | 1.7  |  |  |  |  |  |
| SUNRISE              | 123,000   | 0.2  | 980,000    | 1.7  |  |  |  |  |  |
| SWAN VALLEY          | 2,000     | 0.0  | 319,000    | 1.6  |  |  |  |  |  |
| TURTLE MOUNTAIN      | 26,000    | 0.2  | 200,000    | 1.6  |  |  |  |  |  |
| TURTLE RIVER         | 2,000     | 0.0  | 165,909    | 1.5  |  |  |  |  |  |
| WESTERN              | 23,000    | 0.1  | 291,208    | 1.7  |  |  |  |  |  |
| WINNIPEG             | 652,600   | 0.2  | 6,289,500  | 1.7  |  |  |  |  |  |
| PROVINCE             | 2,564,000 | 0.1  | 35,094,672 | 1.6  |  |  |  |  |  |
| WHITESHELL           | 5,357     | 0.2  | 45,316     | 1.3  |  |  |  |  |  |
| MITT (formerly WTC)  | 41,000    | 0.2  | 124,115    | 0.6  |  |  |  |  |  |

### ANALYSIS OF TRANSPORTATION EXPENSES OPERATING FUND 2014/2015 BUDGET

|                      |            |             | REGULAR | TRANSPORTATIO | N       |            |         |
|----------------------|------------|-------------|---------|---------------|---------|------------|---------|
|                      |            |             | (PR     | OGRAM 720)    |         |            |         |
|                      |            | TRANSPORTED | PER     | TOTAL KM.     | COST    | LOADED     | COST    |
| DIVISION / DISTRICT  | AMOUNT     | PUPILS      | PUPIL   | (ROUTES)      | PER KM. | KM.        | PER KM. |
| BEAUTIFUL PLAINS     | 1,032,000  | 665         | 1,552   | 630,000       | 1.64    | 404,000    | 2.55    |
| BORDER LAND          | 2,167,861  | 1,455       | 1,490   | 1,163,495     | 1.86    | 827,495    | 2.62    |
| BRANDON              | 1,892,500  | 3,000       | 631     | 820,000       | 2.31    | 510,000    | 3.71    |
| DSFM                 | 7,795,405  | 4,214       | 1,850   | 2,974,422     | 2.62    | 1,550,978  | 5.03    |
| EVERGREEN            | 1,242,450  | 980         | 1,268   | 725,000       | 1.71    | 475,000    | 2.62    |
| FLIN FLON            | 296,394    | 197         | 1,505   | 59,396        | 4.99    | 38,632     | 7.67    |
| FORT LA BOSSE        | 1,301,450  | 665         | 1,957   | 945,100       | 1.38    | 624,206    | 2.08    |
| FRONTIER             | 6,714,600  | 5,150       | 1,304   | 1,623,900     | 4.13    | 1,043,450  | 6.43    |
| GARDEN VALLEY        | 2,424,000  | 2,530       | 958     | 787,000       | 3.08    | 460,000    | 5.27    |
| HANOVER              | 3,429,600  | 5,020       | 683     | 1,479,039     | 2.32    | 884,660    | 3.88    |
| INTERLAKE            | 1,781,000  | 1,472       | 1,210   | 910,000       | 1.96    | 629,376    | 2.83    |
| KELSEY               | 462,675    | 464         | 997     | 163,184       | 2.84    | 80,360     | 5.76    |
| LAKESHORE            | 1,528,390  | 798         | 1,915   | 1,022,700     | 1.49    | 612,500    | 2.50    |
| LORD SELKIRK         | 2,301,215  | 2,901       | 793     | 1,056,924     | 2.18    | 660,858    | 3.48    |
| LOUIS RIEL           | 3,415,829  | 2,524       | 1,353   | 919,354       | 3.72    | 662,036    | 5.16    |
| MOUNTAIN VIEW        | 2,668,206  | 1,297       | 2,057   | 1,347,519     | 1.98    | 1,072,744  | 2.49    |
| MYSTERY LAKE         | 2,000,200  | N/A         | 2,001   | N/A           |         | N/A        | 2.10    |
| PARK WEST            | 1,966,711  | 846         | 2,325   | 1,226,912     | 1.60    | 804,264    | 2.45    |
| PEMBINA TRAILS       | 2,303,740  | 2,220       | 1,038   | 492,000       | 4.68    | 296,000    | 7.78    |
| PINE CREEK           | 1,078,250  | 680         | 1,586   | 725,000       | 1.49    | 450,000    | 2.40    |
| PORTAGE LA PRAIRIE   | 969,375    | 1,131       | 857     | 608,600       | 1.59    | 391,473    | 2.48    |
| PRAIRIE ROSE         | 1,866,350  | 1,425       | 1,310   | 1,050,000     | 1.78    | 732,000    | 2.55    |
| PRAIRIE SPIRIT       | 2,300,800  | 1,120       | 2,054   | 1,425,000     | 1.61    | 900,000    | 2.56    |
| RED RIVER VALLEY     | 2,323,923  | 1,372       | 1,694   | 1,300,753     | 1.79    | 857,470    | 2.71    |
| RIVER EAST TRANSCONA | 3,129,000  | 3,360       | 931     | 960,000       | 3.26    | 457,000    | 6.85    |
| ROLLING RIVER        | 1,470,150  | 867         | 1,696   | 824,670       | 1.78    | 549,593    | 2.67    |
| SEINE RIVER          | 2,622,439  | 2,748       | 954     | 1,388,456     | 1.89    | 864,830    | 3.03    |
| SEVEN OAKS           | 2,626,750  | 2,899       | 906     | 621,338       | 4.23    | 444,826    | 5.91    |
| SOUTHWEST HORIZON    | 1,767,130  | 876         | 2,017   | 1,237,800     | 1.43    | 747,000    | 2.37    |
| ST. JAMES-ASSINIBOIA | 1,703,275  | 1,909       | 892     | 422,000       | 4.04    | 273,768    | 6.22    |
| SUNRISE              | 4,541,094  | 3,425       | 1,326   | 2,459,424     | 1.85    | 1,518,627  | 2.99    |
| SWAN VALLEY          | 1,591,695  | 1,320       | 1,206   | 795,300       | 2.00    | 679,060    | 2.34    |
| TURTLE MOUNTAIN      | 1,000,879  | 553         | 1,810   | 687,524       | 1.46    | 428,380    | 2.34    |
| TURTLE RIVER         | 1,059,591  | 479         | 2,212   | 744,022       | 1.42    | 523,664    | 2.02    |
| WESTERN              | 658,648    | 980         | 672     | 257,000       | 2.56    | 160,000    | 4.12    |
| WINNIPEG             | 4,390,300  | 2,327       | 1,887   | 1,055,615     | 4.16    | 664,411    | 6.61    |
| PROVINCE             | 79,823,675 | 63,869      | 1,250   | 34,908,447    | 2.29    | 22,278,661 | 3.58    |
| WHITESHELL           |            | N/A         |         | N/A           |         | N/A        |         |
| MITT (formerly WTC)  |            |             |         |               |         |            |         |

### ANALYSIS OF TRANSPORTATION EXPENSES (CONT'D) OPERATING FUND 2014/2015 BUDGET

|                      |            | ION, REGULAR AND    |         |  |
|----------------------|------------|---------------------|---------|--|
| r                    | (PROGRA    | AMS 710, 720 AND 79 | ,       |  |
|                      |            | TOTAL KM.           | COST    |  |
| DIVISION / DISTRICT  | AMOUNT     | (LOG BOOK)          | PER KM. |  |
| BEAUTIFUL PLAINS     | 1,221,450  | 640,000             | 1.91    |  |
| BORDER LAND          | 2,439,924  | 1,243,495           | 1.96    |  |
| BRANDON              | 2,151,300  | 835,000             | 2.58    |  |
| DSFM                 | 8,288,759  | N/A                 |         |  |
| EVERGREEN            | 1,329,700  | 775,000             | 1.72    |  |
| FLIN FLON            | 453,734    | 59,396              | 7.64    |  |
| FORT LA BOSSE        | 1,365,893  | 900,210             | 1.52    |  |
| FRONTIER             | 7,645,968  | 1,804,200           | 4.24    |  |
| GARDEN VALLEY        | 2,731,400  | 913,000             | 2.99    |  |
| HANOVER              | 3,856,600  | 1,699,942           | 2.27    |  |
| INTERLAKE            | 2,079,000  | 920,000             | 2.26    |  |
| KELSEY               | 580,265    | 196,452             | 2.95    |  |
| LAKESHORE            | 1,616,090  | 930,000             | 1.74    |  |
| LORD SELKIRK         | 2,557,490  | 1,106,924           | 2.31    |  |
| LOUIS RIEL           | 3,710,008  | 990,000             | 3.75    |  |
| MOUNTAIN VIEW        | 3,043,840  | 1,387,519           | 2.19    |  |
| MYSTERY LAKE         | 90,000     | N/A                 |         |  |
| PARK WEST            | 2,153,974  | 1,200,000           | 1.79    |  |
| PEMBINA TRAILS       | 2,561,839  | 637,000             | 4.02    |  |
| PINE CREEK           | 1,187,615  | 715,000             | 1.66    |  |
| PORTAGE LA PRAIRIE   | 1,093,825  | 593,703             | 1.84    |  |
| PRAIRIE ROSE         | 2,013,385  | 1,115,000           | 1.81    |  |
| PRAIRIE SPIRIT       | 2,478,900  | 1,450,000           | 1.71    |  |
| RED RIVER VALLEY     | 2,561,552  | 1,337,107           | 1.92    |  |
| RIVER EAST TRANSCONA | 3,641,600  | 1,127,000           | 3.23    |  |
| ROLLING RIVER        | 1,623,775  | 865,903             | 1.88    |  |
| SEINE RIVER          | 2,865,160  | 1,400,000           | 2.05    |  |
| SEVEN OAKS           | 3,270,860  | 855,464             | 3.82    |  |
| SOUTHWEST HORIZON    | 1,891,230  | 1,237,800           | 1.53    |  |
| ST. JAMES-ASSINIBOIA | 1,900,739  | 452,166             | 4.20    |  |
| SUNRISE              | 4,983,509  | 2,459,424           | 2.03    |  |
| SWAN VALLEY          | 1,739,424  | 723,400             | 2.40    |  |
| TURTLE MOUNTAIN      | 1,017,157  | 582,500             | 1.75    |  |
| TURTLE RIVER         | 1,134,610  | 753,528             | 1.51    |  |
| WESTERN              | 741,333    | 301,000             | 2.46    |  |
| WINNIPEG             | 5,047,100  | 1,150,021           | 4.39    |  |
| PROVINCE             | 89,069,008 | 33,357,154          | 2.67    |  |
| WHITESHELL           | 37,706     | N/A                 |         |  |
| MITT (formerly WTC)  |            |                     |         |  |

### ANALYSIS OF OPERATIONS AND MAINTENANCE EXPENSES FOR SCHOOL BUILDINGS OPERATING FUND 2014/2015 BUDGET

|                      |             |          |                        |                      | REPAIR     | S AND                  |
|----------------------|-------------|----------|------------------------|----------------------|------------|------------------------|
|                      |             | MAINTEN  | IANCE                  |                      | REPLACE    | MENTS                  |
|                      |             | COST PER | COST PER               | SQ. FT. PER          |            | COST PER               |
| DIVISION / DISTRICT  | AMOUNT      | PUPIL    | SQ. FT. <sup>(1)</sup> | PUPIL <sup>(2)</sup> | AMOUNT     | SQ. FT. <sup>(1)</sup> |
| BEAUTIFUL PLAINS     | 1,455,350   | 941      | 5.61                   | 168                  | 260,000    | 1.00                   |
| BORDER LAND          | 2,419,455   | 1,106    | 6.23                   | 108                  | 553,350    | 1.00                   |
| BRANDON              | 6,224,800   | 767      | 5.95                   | 129                  | 708,200    | 0.68                   |
| DSFM                 | 6,652,615   | 1,252    | 5.95<br>7.38           | 129                  | 640,000    | 0.00                   |
| EVERGREEN            | 2,023,650   | 1,393    | 7.00                   | 199                  | 244,000    | 0.71                   |
| FLIN FLON            | 1,764,466   | 1,834    | 8.97                   | 205                  | 100,000    | 0.84                   |
| FORT LA BOSSE        | 1,506,240   | 1,126    | 5.79                   | 194                  | 135,530    | 0.51                   |
| FRONTIER             | 15,784,694  | 2,558    | 11.55                  | 222                  | 1,530,811  | 1.12                   |
| GARDEN VALLEY        | 3,582,725   | 2,338    | 5.68                   | 155                  | 99,200     | 0.16                   |
| HANOVER              | 7,485,700   | 990      | 7.85                   | 135                  | 559,500    | 0.10                   |
| INTERLAKE            | 2,824,000   | 1,062    | 6.23                   | 120                  | 250,000    | 0.55                   |
| KELSEY               | 2,199,540   | 1,409    | 6.50                   | 217                  | 230,000    | 0.82                   |
| LAKESHORE            | 1,163,000   | 1,014    | 4.99                   | 203                  | 130,382    | 0.56                   |
| LORD SELKIRK         | 4,916,310   | 1,014    | 6.97                   | 174                  | 367,850    | 0.50                   |
| LOUIS RIEL           | 15,109,287  | 1,099    | 6.76                   | 163                  | 499,420    | 0.32                   |
| MOUNTAIN VIEW        | 4,216,190   | 1,365    | 5.48                   | 249                  | 220,901    | 0.22                   |
|                      | 4,035,402   | 1,396    | 8.73                   | 160                  | 439,000    | 0.25                   |
| PARK WEST            | 2,597,495   | 1,310    | 5.90                   | 222                  | 187,126    | 0.93                   |
| PEMBINA TRAILS       | 13,290,427  | 1,102    | 7.79                   | 141                  | 2,261,700  | 1.33                   |
| PINE CREEK           | 1,081,400   | 1,055    | 5.16                   | 205                  | 2,201,700  | 1.33                   |
| PORTAGE LA PRAIRIE   | 3,621,931   | 1,135    | 6.09                   | 186                  | 128,280    | 0.22                   |
| PRAIRIE ROSE         | 2,054,025   | 976      | 5.36                   | 180                  | 405,000    | 1.06                   |
| PRAIRIE SPIRIT       | 2,668,700   | 1,339    | 5.40                   | 248                  | 395,300    | 0.80                   |
| RED RIVER VALLEY     | 2,103,487   | 1,059    | 5.51                   | 192                  | 482,052    | 1.26                   |
| RIVER EAST TRANSCONA | 18,068,225  | 1,166    | 7.39                   | 152                  | 647,500    | 0.26                   |
| ROLLING RIVER        | 2,158,225   | 1,309    | 6.71                   | 195                  | 155,000    | 0.48                   |
| SEINE RIVER          | 3,786,097   | 967      | 6.55                   | 133                  | 420,000    | 0.73                   |
| SEVEN OAKS           | 10,318,850  | 962      | 8.53                   | 140                  | 815,160    | 0.67                   |
| SOUTHWEST HORIZON    | 2,007,030   | 1,294    | 6.42                   | 202                  | 160,200    | 0.51                   |
| ST. JAMES-ASSINIBOIA | 8,177,559   | 1,030    | 5.76                   | 179                  | 697,183    | 0.49                   |
| SUNRISE              | 4,501,648   | 1,026    | 6.17                   | 166                  | 425,540    | 0.58                   |
| SWAN VALLEY          | 1,878,260   | 1,340    | 5.82                   | 230                  | 96,979     | 0.30                   |
|                      | 844,513     | 880      | 4.62                   | 190                  | 125,783    | 0.69                   |
| TURTLE RIVER         | 999.781     | 1,424    | 4.02<br>5.58           | 255                  | 53,940     | 0.30                   |
| WESTERN              | 1,426,871   | 849      | 6.89                   | 123                  | 138,700    | 0.67                   |
| WINNIPEG             | 37,736,900  | 1,248    | 7.58                   |                      | 4,783,100  | 0.96                   |
| PROVINCE             | 202,684,848 | 1,173    | 7.09                   | 165                  | 19,647,687 | 0.69                   |
| WHITESHELL           | 394,485     | 2,254    | 5.44                   | 414                  | 25,000     | N/A                    |
| MITT (formerly WTC)  | 1,948,232   | 3,137    | N/A                    | N/A                  | 45,000     | N/A                    |

Based on area (square footage) of active school buildings as at September 30, 2013. Includes rented and leased space.
Square footage (as per note above) divided by total F.T.E. enrolment (from page 7).

### ANALYSIS OF INFORMATION TECHNOLOGY EXPENSES OPERATING FUND 2014/2015 BUDGET

|                      | INFORMATION 1 | ECHNOL | OGY EXPE | ENSES <sup>(1)</sup> |       |       |            |       |       |
|----------------------|---------------|--------|----------|----------------------|-------|-------|------------|-------|-------|
|                      | SAL           | ARIES  |          | SER                  | VICES |       | EQUI       | PMENT |       |
|                      |               |        | PER      |                      |       | PER   |            |       | PER   |
| DIVISION / DISTRICT  | AMOUNT        | %      | PUPIL    | AMOUNT               | %     | PUPIL | AMOUNT     | %     | PUPIL |
| BEAUTIFUL PLAINS     | 136,300       | 0.8    | 88       | 154,160              | 0.9   | 100   | 224,151    | 1.3   | 145   |
| BORDER LAND          | 287,471       | 0.9    | 131      | 96,718               | 0.3   | 44    | 432,798    | 1.4   | 198   |
| BRANDON              | 374,000       | 0.4    | 46       | 286,800              | 0.3   | 35    | 801,800    | 0.9   | 99    |
| DSFM                 | 384,528       | 0.5    | 72       | 496,124              | 0.6   | 93    | 647,495    | 0.8   | 122   |
| EVERGREEN            | 120,000       | 0.6    | 83       | 72,250               | 0.4   | 50    | 240,972    | 1.2   | 166   |
| FLIN FLON            | 112,555       | 0.8    | 117      | 60,860               | 0.5   | 63    | 107,765    | 0.8   | 112   |
| FORT LA BOSSE        | 150,400       | 0.9    | 112      | 134,653              | 0.8   | 101   | 254,799    | 1.5   | 191   |
| FRONTIER             | 338,949       | 0.3    | 55       |                      |       |       | 1,040,582  | 0.8   | 169   |
| GARDEN VALLEY        | 445,000       | 1.0    | 109      | 268,000              | 0.6   | 66    | 565,500    | 1.3   | 139   |
| HANOVER              | 591,700       | 0.8    | 78       | 136,300              | 0.2   | 18    | 1,428,650  | 1.9   | 189   |
| INTERLAKE            | 436,132       | 1.3    | 164      | 181,800              | 0.5   | 68    | 280,903    | 0.8   | 106   |
| KELSEY               | 120,000       | 0.6    | 77       | 84,700               | 0.4   | 54    | 166,990    | 0.9   | 107   |
| LAKESHORE            | 98,000        | 0.6    | 85       | 34,000               | 0.2   | 30    | 188,000    | 1.2   | 164   |
| LORD SELKIRK         | 462,200       | 0.9    | 114      | 314,405              | 0.6   | 78    | 790,850    | 1.5   | 195   |
| LOUIS RIEL           | 1,113,425     | 0.7    | 81       | 902,000              | 0.6   | 66    | 1,356,850  | 0.9   | 99    |
| MOUNTAIN VIEW        | 296,832       | 0.8    | 96       | 386,450              | 1.0   | 125   | 483,216    | 1.2   | 156   |
| MYSTERY LAKE         | 230,723       | 0.6    | 80       | 164,550              | 0.4   | 57    | 291,200    | 0.7   | 101   |
| PARK WEST            | 212,425       | 0.8    | 107      | 195,500              | 0.7   | 99    | 373,800    | 1.4   | 189   |
| PEMBINA TRAILS       | 1,037,956     | 0.7    | 86       | 445,000              | 0.3   | 37    | 935,400    | 0.6   | 78    |
| PINE CREEK           | 160,000       | 1.2    | 156      | 93,700               | 0.7   | 91    | 122,404    | 0.9   | 119   |
| PORTAGE LA PRAIRIE   | 216,213       | 0.6    | 68       | 154,200              | 0.4   | 48    | 149,072    | 0.4   | 47    |
| PRAIRIE ROSE         | 260,000       | 1.0    | 124      | 130,900              | 0.5   | 62    | 143,830    | 0.5   | 68    |
| PRAIRIE SPIRIT       | 273,800       | 1.0    | 137      | 41,500               | 0.2   | 21    | 720,500    | 2.7   | 361   |
| RED RIVER VALLEY     | 138,260       | 0.5    | 70       | 111,636              | 0.4   | 56    | 340,816    | 1.3   | 172   |
| RIVER EAST TRANSCONA | 685,000       | 0.4    | 44       | 235,500              | 0.1   | 15    | 672,250    | 0.4   | 43    |
| ROLLING RIVER        | 157,870       | 0.7    | 96       | 231,350              | 1.0   | 140   | 141,500    | 0.6   | 86    |
| SEINE RIVER          | 224,000       | 0.5    | 57       | 509,663              | 1.1   | 130   | 455,515    | 1.0   | 116   |
| SEVEN OAKS           | 256,690       | 0.2    | 24       | 517,940              | 0.4   | 48    | 1,052,780  | 0.9   | 98    |
| SOUTHWEST HORIZON    | 242,000       | 1.2    | 156      | 114,500              | 0.5   | 74    | 41,426     | 0.2   | 27    |
| ST. JAMES-ASSINIBOIA | 838,472       | 0.8    | 106      | 565,955              | 0.6   | 71    | 990,386    | 1.0   | 125   |
| SUNRISE              | 417,964       | 0.7    | 95       | 364,059              | 0.6   | 83    | 1,102,674  | 1.9   | 251   |
| SWAN VALLEY          | 151,019       | 0.7    | 108      | 151,475              | 0.7   | 108   | 148,600    | 0.7   | 106   |
| TURTLE MOUNTAIN      | 42,625        | 0.3    | 44       | 60,580               | 0.5   | 63    | 208,875    | 1.7   | 218   |
| TURTLE RIVER         | 113,384       | 1.1    | 162      | 118,390              | 1.1   | 169   | 190,490    | 1.8   | 271   |
| WESTERN              | 168,424       | 1.0    | 100      | 54,900               | 0.3   | 33    | 120,600    | 0.7   | 72    |
| WINNIPEG             | 839,700       | 0.2    | 28       | 1,158,900            | 0.3   | 38    | 2,501,000  | 0.7   | 83    |
| PROVINCE             | 12,134,017    | 0.6    | 70       | 9,029,418            | 0.4   | 52    | 19,714,439 | 0.9   | 114   |
| WHITESHELL           |               |        |          | 28,845               | 0.9   | 165   | 79,827     | 2.4   | 456   |
| MITT (formerly WTC)  | 105,470       | 0.5    | 170      | 1,500                | 0.0   | 2     | 198,787    | 0.9   | 320   |

(1) Excludes information technology expenses in Function 300 (Adult Learning Centres) and Function 400 (Community Education and Services) and Management Information Services in Function 500. Total expenses for Management Information Services are included on page 39 and form part of total Information Technology Expenses.

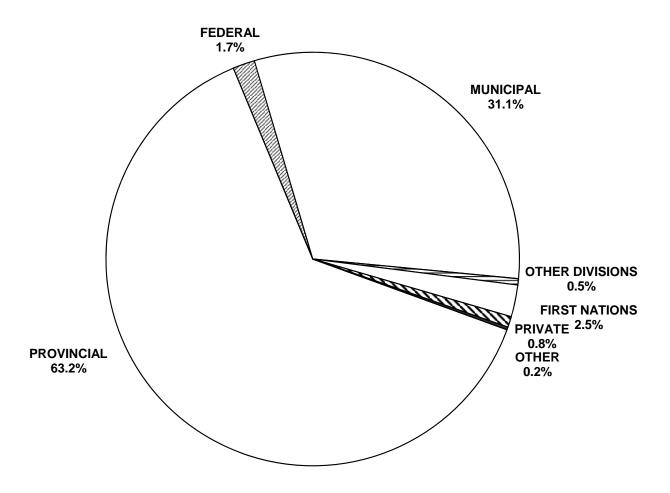
### ANALYSIS OF INFORMATION TECHNOLOGY EXPENSES OPERATING FUND 2014/2015 BUDGET

|                      | INFORMATION TEC | HNOLOG     | (EXPENSE          | S <sup>(1)</sup>     |            |       |
|----------------------|-----------------|------------|-------------------|----------------------|------------|-------|
|                      |                 | GEMENT     |                   |                      |            |       |
|                      | INFORMATIO      |            | ES <sup>(2)</sup> | то                   | TAL        |       |
|                      |                 |            | PER               |                      |            | PER   |
| DIVISION / DISTRICT  | AMOUNT          | %          | PUPIL             | AMOUNT               | %          | PUPIL |
| BEAUTIFUL PLAINS     | 3,800           | 0.0        | 2                 | 518,411              | 3.0        | 335   |
| BORDER LAND          | 92,050          | 0.0        | 42                | 909,037              | 2.9        | 416   |
| BRANDON              | 260,600         | 0.3        | 32                | 1,723,200            | 2.9        | 212   |
| DSFM                 | 118,718         | 0.3        | 22                | 1,646,865            | 2.1        | 310   |
| EVERGREEN            | 42,000          | 0.1        | 22                | 475,222              | 2.1        | 310   |
| FLIN FLON            | 29,266          | 0.2        | 30                | 310,446              | 2.4        | 323   |
| FORT LA BOSSE        | 84,300          | 0.2        | 63                | 624,152              | 3.6        | 467   |
| FRONTIER             | 679,591         | 0.5        | 110               | 2,059,122            | 3.0<br>1.7 | 334   |
| GARDEN VALLEY        | 59,800          | 0.5        | 15                | 1,338,300            | 3.1        | 328   |
| HANOVER              | 58,800          | 0.1        | 8                 |                      | 3.1<br>2.9 | 293   |
| INTERLAKE            | 60,000          | 0.1        | 23                | 2,215,450<br>958,835 | 2.9        | 361   |
| KELSEY               | 13,500          |            | 23                | 385,190              |            | 247   |
| LAKESHORE            | 40,000          | 0.1<br>0.2 | 9<br>35           | 360,000              | 2.0<br>2.2 | 314   |
| LORD SELKIRK         | 40,000          |            | 39                | 1,726,110            |            | 426   |
| LOUIS RIEL           |                 | 0.3        | 39                | 3,805,294            | 3.2        | 420   |
|                      | 433,019         | 0.3        |                   |                      | 2.4        |       |
|                      | 25,494          | 0.1        | 8                 | 1,191,992            | 3.1        | 386   |
| MYSTERY LAKE         | 154,101         | 0.4        | 53                | 840,574              | 2.2        | 291   |
| PARK WEST            | 78,000          | 0.3        | 39                | 859,725              | 3.1        | 434   |
| PEMBINA TRAILS       | 822,707         | 0.6        | 68                | 3,241,063            | 2.2        | 269   |
| PINE CREEK           | 37,500          | 0.3        | 37                | 413,604              | 3.1        | 403   |
| PORTAGE LA PRAIRIE   | 134,610         | 0.4        | 42                | 654,095              | 1.9        | 205   |
| PRAIRIE ROSE         | 61,200          | 0.2        | 29                | 595,930              | 2.2        | 283   |
|                      | 54,000          | 0.2        | 27                | 1,089,800            | 4.0        | 547   |
| RED RIVER VALLEY     | 25,000          | 0.1        | 13                | 615,712              | 2.3        | 310   |
| RIVER EAST TRANSCONA | 1,193,650       | 0.7        | 77                | 2,786,400            | 1.6        | 180   |
| ROLLING RIVER        | 37,000          | 0.2        | 22                | 567,720              | 2.6        | 344   |
| SEINE RIVER          | 193,265         | 0.4        | 49                | 1,382,443            | 3.1        | 353   |
| SEVEN OAKS           | 410,260         | 0.3        | 38                | 2,237,670            | 1.8        | 209   |
| SOUTHWEST HORIZON    | 41,800          | 0.2        | 27                | 439,726              | 2.1        | 284   |
| ST. JAMES-ASSINIBOIA | 286,954         | 0.3        | 36                | 2,681,767            | 2.7        | 338   |
| SUNRISE              | 155,672         | 0.3        | 35                | 2,040,369            | 3.4        | 465   |
| SWAN VALLEY          | 31,000          | 0.2        | 22                | 482,094              | 2.4        | 344   |
|                      | 31,300          | 0.3        | 33                | 343,380              | 2.8        | 358   |
|                      | 2,000           | 0.0        | 3                 | 424,264              | 3.9        | 604   |
| WESTERN              | 56,000          | 0.3        | 33                | 399,924              | 2.3        | 238   |
| WINNIPEG             | 1,450,300       | 0.4        | 48                | 5,949,900            | 1.6        | 197   |
| PROVINCE             | 7,415,912       | 0.3        | 43                | 48,293,786           | 2.3        | 279   |
| WHITESHELL           |                 |            |                   | 108,672              | 3.2        | 621   |
| MITT (formerly WTC)  | 726,655         | 3.2        | 1,170             | 1,032,412            | 4.6        | 1,662 |

(1) Excludes information technology expenses in Function 300 (Adult Learning Centres) and Function 400 (Community Education and Services).

(2) Total Management Information Services expenses in Function 500 (from page 27).

# 2014/15 OPERATING FUND REVENUE BY SOURCE



### SUMMARY OF OPERATING FUND REVENUE: 2014/2015 BUDGET

|                      |                                  |           | % OF OPER | ATING FUND RE | VENUES  |             |       |
|----------------------|----------------------------------|-----------|-----------|---------------|---------|-------------|-------|
|                      | G                                | OVERNMENT | 6         | OTHER         |         | PRIVATE     |       |
|                      |                                  |           |           | SCHOOL        | FIRST   | ORG.'S &    |       |
| DIVISION / DISTRICT  | <b>PROVINCIAL</b> <sup>(1)</sup> | FEDERAL   | MUNICIPAL | DIVISIONS     | NATIONS | INDIVIDUALS | OTHER |
| BEAUTIFUL PLAINS     | 63.7                             |           | 35.3      | 0.3           | 0.1     | 0.2         | 0.5   |
| BORDER LAND          | 68.4                             | 0.9       | 28.6      | 1.1           | 0.3     | 0.5         | 0.2   |
| BRANDON              | 62.5                             | 0.0       | 36.0      | 0.3           | 0.3     | 0.8         | 0.1   |
| DSFM                 | 73.7                             | 0.1       | 24.4      | 1.7           |         | 0.1         | 0.0   |
| EVERGREEN            | 63.2                             |           | 35.9      | 0.3           | 0.3     | 0.2         | 0.1   |
| FLIN FLON            | 73.8                             |           | 22.9      | 1.4           |         | 1.5         | 0.4   |
| FORT LA BOSSE        | 55.7                             |           | 38.8      | 0.0           | 5.3     | 0.1         | 0.0   |
| FRONTIER             | 38.4                             | 24.9      | 2.4       |               | 29.9    | 3.6         | 0.7   |
| GARDEN VALLEY        | 69.6                             |           | 29.4      | 0.6           |         |             | 0.5   |
| HANOVER              | 70.6                             |           | 28.7      | 0.1           |         | 0.5         | 0.1   |
| INTERLAKE            | 64.8                             |           | 34.1      | 0.2           |         | 0.6         | 0.4   |
| KELSEY               | 83.9                             | 0.1       | 15.3      | 0.1           |         |             | 0.7   |
| LAKESHORE            | 71.4                             |           | 20.6      | 0.4           | 5.9     | 1.4         | 0.2   |
| LORD SELKIRK         | 61.4                             |           | 36.8      | 0.3           | 0.6     | 0.7         | 0.2   |
| LOUIS RIEL           | 64.2                             |           | 34.3      | 0.3           |         | 1.2         | 0.1   |
| MOUNTAIN VIEW        | 67.9                             | 1.3       | 26.8      | 1.2           | 0.8     | 1.4         | 0.6   |
| MYSTERY LAKE         | 76.4                             | 0.1       | 21.6      | 0.4           | 0.5     | 0.7         | 0.2   |
| PARK WEST            | 49.4                             |           | 24.9      | 0.2           | 25.4    | 0.0         | 0.0   |
| PEMBINA TRAILS       | 54.8                             | 0.0       | 42.8      | 0.5           |         | 1.7         | 0.1   |
| PINE CREEK           | 67.7                             |           | 31.8      | 0.2           |         |             | 0.3   |
| PORTAGE LA PRAIRIE   | 63.4                             | 0.1       | 33.7      | 0.5           | 2.2     | 0.0         | 0.1   |
| PRAIRIE ROSE         | 61.9                             |           | 37.5      | 0.2           |         | 0.3         | 0.1   |
| PRAIRIE SPIRIT       | 62.4                             |           | 36.0      | 0.1           | 1.1     | 0.2         | 0.3   |
| RED RIVER VALLEY     | 58.8                             | 0.1       | 38.0      | 2.5           |         | 0.6         | 0.1   |
| RIVER EAST TRANSCONA | 69.1                             |           | 30.4      | 0.1           |         | 0.4         | 0.0   |
| ROLLING RIVER        | 59.2                             | 0.3       | 33.6      | 0.3           | 5.2     | 1.2         | 0.2   |
| SEINE RIVER          | 71.5                             | 0.0       | 27.9      | 0.4           |         |             | 0.1   |
| SEVEN OAKS           | 70.6                             | 0.7       | 26.9      | 0.8           | 0.2     | 0.7         | 0.0   |
| SOUTHWEST HORIZON    | 56.8                             |           | 42.4      | 0.5           |         |             | 0.3   |
| ST. JAMES-ASSINIBOIA | 57.7                             |           | 38.2      | 0.8           | 0.1     | 2.5         | 0.8   |
| SUNRISE              | 61.1                             |           | 38.1      | 0.2           | 0.5     |             | 0.1   |
| SWAN VALLEY          | 72.2                             |           | 25.4      | 0.1           | 0.9     | 1.0         | 0.4   |
| TURTLE MOUNTAIN      | 60.2                             |           | 39.2      | 0.3           |         | 0.1         | 0.2   |
| TURTLE RIVER         | 78.1                             |           | 21.7      | 0.2           |         | 0.1         | 0.0   |
| WESTERN              | 66.8                             | 0.1       | 31.4      | 0.3           |         | 1.3         | 0.1   |
| WINNIPEG             | 62.9                             | 0.9       | 34.5      | 0.6           | 0.7     | 0.1         | 0.2   |
| PROVINCE             | 63.2                             | 1.7       | 31.1      | 0.5           | 2.5     | 0.8         | 0.2   |
| WHITESHELL           | 42.2                             |           | 54.9      | 1.0           |         | 0.3         | 1.6   |
| MITT (formerly WTC)  | 36.9                             | 19.0      |           | 6.5           |         | 32.4        | 5.2   |

(1) The portion shown here is comprised of operating support only. The total provincial contribution to K-12 public school education, which also includes teachers' retirement allowances, capital support and the education property tax credit, is projected to be 75.9% in 2014/15. See page i for more information.

|                        | PROVINCIAL GOVERNMENT    |                           |                      |                    |                        |                   |                          |              |  |  |
|------------------------|--------------------------|---------------------------|----------------------|--------------------|------------------------|-------------------|--------------------------|--------------|--|--|
|                        |                          |                           | EDUCATION            |                    |                        | ľ                 |                          |              |  |  |
|                        |                          |                           |                      |                    |                        |                   |                          | %            |  |  |
|                        | FUNDING OF               | EDUCATION                 | ТАХ                  |                    |                        | OTHER             | TOTAL                    | OPERATING    |  |  |
|                        | SCHOOLS                  | PROPERTY                  | INCENTIVE            | OTHER              |                        | PROVINCIAL        | PROVINCIAL               | FUND         |  |  |
| DIVISION / DISTRICT    | PROGRAM <sup>(1)</sup>   | TAX CREDIT <sup>(2)</sup> | GRANT <sup>(3)</sup> | REVENUE (4)        | TOTAL                  | REVENUE (5)       | REVENUE                  | REVENUE (6)  |  |  |
| BEAUTIFUL PLAINS       | 8,748,042                | 1,540,891                 | 504,331              | 395,190            | 11,188,454             |                   | 11,188,454               | 63.7         |  |  |
| BORDER LAND            | 15,659,023               | 2,266,982                 | 2,715,901            | 727,508            | 21,369,414             | 472,973           | 21,842,387               | 68.4         |  |  |
| BRANDON                | 44,504,000               | 7,601,468                 | 1,831,566            | 2,056,066          | 55,993,100             |                   | 55,993,100               | 62.5         |  |  |
| DSFM                   | 33,385,705               | 5,887,185                 | 1,966,750            | 16,145,092         | 57,384,732             | 847,941           | 58,232,673               | 73.7         |  |  |
| EVERGREEN              | 8,262,919                | 2,464,433                 | 1,595,317            | 457,430            | 12,780,099             |                   | 12,780,099               | 63.2         |  |  |
| FLIN FLON              | 8,200,464                | 818,728                   | 752,713              | 376,100            | 10,148,005             | 97,327            | 10,245,332               | 73.8         |  |  |
| FORT LA BOSSE          | 7,435,566                | 1,281,239                 | 487,785              | 294,000            | 9,498,590              | 224,700           | 9,723,290                | 55.7         |  |  |
| FRONTIER               | 36,714,485               | 468,706                   | 318,474              | 10,863,883         | 48,365,548             | 1,259,500         | 49,625,048               | 38.4         |  |  |
| GARDEN VALLEY          | 27,146,089               | 3,032,258                 | 646,173              | 687,000            | 31,511,520             |                   | 31,511,520               | 69.6         |  |  |
| HANOVER                | 45,727,251               | 5,754,583                 | 1,495,129            | 2,158,827          | 55,135,790             | 42,000            | 55,177,790               | 70.6         |  |  |
| INTERLAKE              | 17,173,769               | 3,453,665                 | 1,289,551            | 777,000            | 22,693,985             | 25,000            | 22,718,985               | 64.8         |  |  |
| KELSEY                 | 13,366,091               | 1,112,386                 | 309,407              | 900,000            | 15,687,884             | 620,790           | 16,308,674               | 83.9         |  |  |
| LAKESHORE              | 9,602,798                | 1,031,596                 | 440,073              | 382,000            | 11,456,467             | 277,000           | 11,733,467               | 71.4         |  |  |
| LORD SELKIRK           | 24,011,852               | 5,620,087                 | 2,692,903            | 1,151,663          | 33,476,505             | 314,300           | 33,790,805               | 61.4         |  |  |
| LOUIS RIEL             | 71,459,829               | 21,159,138                | 5,796,298            | 4,838,100          | 103,253,365            | 198,340           | 103,451,705              | 64.2         |  |  |
| MOUNTAIN VIEW          | 21,996,421               | 3,491,157                 | 690,240              | 814,308            | 26,992,126             |                   | 26,992,126               | 67.9         |  |  |
| MYSTERY LAKE           | 26,615,493               | 1,716,537                 | 1,060,870            | 901,101            | 30,294,001             | 29,000            | 30,323,001               | 76.4         |  |  |
| PARK WEST              | 10,728,551               | 1,510,682                 | 790,381              | 561,733            | 13,591,347             |                   | 13,591,347               | 49.4         |  |  |
| PEMBINA TRAILS         | 54,037,109               | 20,013,931                | 4,816,705            | 3,383,869          | 82,251,614             | 154,834           | 82,406,448               | 54.8         |  |  |
| PINE CREEK             | 7,554,228                | 921,185                   | 331,588              | 262,131            | 9,069,132              |                   | 9,069,132                | 67.7         |  |  |
| PORTAGE LA PRAIRIE     | 18,297,737               | 3,059,375                 | 520,473              | 768,103            | 22,645,688             |                   | 22,645,688               | 63.4         |  |  |
| PRAIRIE ROSE           | 12,426,195               | 2,281,526                 | 1,118,859            | 629,780            | 16,456,360             | 332,250           | 16,788,610               | 61.9         |  |  |
| PRAIRIE SPIRIT         | 14,145,601               | 1,864,794                 | 810,574              | 665,124            | 17,486,093             |                   | 17,486,093               | 62.4         |  |  |
| RED RIVER VALLEY       | 12,407,625               | 2,017,619                 | 691,503              | 656,287            | 15,773,034             |                   | 15,773,034               | 58.8         |  |  |
| RIVER EAST TRANSCONA   | 89,459,820               | 23,176,921                | 1,469,005            | 4,782,165          | 118,887,911            |                   | 118,887,911              | 69.1         |  |  |
| ROLLING RIVER          | 10,178,909               | 2,033,790                 | 760,955              | 493,046            | 13,466,700             |                   | 13,466,700               | 59.2         |  |  |
| SEINE RIVER            | 25,705,697               | 4,347,974                 | 2,020,399            | 845,813            | 32,919,883             | 4 400 700         | 32,919,883               | 71.5         |  |  |
| SEVEN OAKS             | 66,983,240               | 12,175,040                | 5,356,962            | 2,666,079          | 87,181,321             | 1,436,700         | 88,618,021               | 70.6         |  |  |
| SOUTHWEST HORIZON      | 9,162,415                | 1,580,407                 | 758,456              | 435,268            | 11,936,546             | 166,015           | 12,102,561               | 56.8         |  |  |
| ST. JAMES-ASSINIBOIA   | 38,848,015               | 12,789,052                | 3,449,278            | 2,785,016          | 57,871,361             | 19,800<br>980,175 | 57,891,161<br>37,361,865 | 57.7         |  |  |
| SUNRISE<br>SWAN VALLEY | 25,668,340<br>11,721,785 | 6,544,324                 | 2,932,135            | 1,236,891          | 36,381,690             |                   | 14,800,247               | 61.1         |  |  |
| TURTLE MOUNTAIN        |                          | 1,574,111                 | 1,056,497            | 406,854<br>222,300 | 14,759,247             | 41,000            | , ,                      | 72.2         |  |  |
| TURTLE RIVER           | 6,036,108<br>7,234,543   | 1,205,985<br>651,103      | 453,648              | 222,300            | 7,464,393<br>8,630,203 | 175,100           | 7,639,493<br>8,630,203   | 60.2<br>78.1 |  |  |
| WESTERN                | 9,536,000                | 1,864,076                 | 400,048              | 290,909<br>332,157 | 11,732,233             | 395,500           | 12,127,733               | 66.8         |  |  |
| WINNIPEG               | 9,530,000                | 29,925,934                | 9,487,428            | 16,005,200         | 234,676,262            | 756,700           | 235,432,962              | 62.9         |  |  |
| 1                      | 1                        |                           |                      |                    |                        |                   |                          |              |  |  |
| PROVINCE               | 1,029,399,415            | 198,238,868               | 61,418,327           | 81,353,993         | 1,370,410,603          | 8,866,945         | 1,379,277,548            | 63.2         |  |  |
| WHITESHELL             | 931,141                  | 373,915                   | 24,000               | 113,343            | 1,442,399              | 0.504.440         | 1,442,399                | 42.2         |  |  |
| MITT (formerly WTC)    | 97,096                   |                           |                      | 5,161,052          | 5,258,148              | 3,561,149         | 8,819,297                | 36.9         |  |  |

(1) See appendix for more detail.

(2) Effective with the 2005 tax year, the Resident Homeowner Advance portion of the Manitoba Education Property Tax Credit (EPTC) is provided directly to school divisions as revenue from the Province of Manitoba to more accurately reflect the amount of provincial funding provided in support of education. Amounts shown here do not include the Farmland School Tax Rebate nor the income tax portion of the EPTC nor the School Tax Assistance for Tenants and Homeowners (55+) because these are not quantifiable on a school division basis. For these amounts shown on a provincial basis, see page i.

(3) Although the Tax Incentive Grant was discontinued in 2012, the funding provided in 2011 continues to be provided. Amounts shown here are the portions by division after the allocation to the DSFM.

(4) Includes other miscellaneous support (Institutional Programs, Nursing Supports, General Support Grant, Smaller Classes Initiative, etc.).

(5) Includes revenue from other provincial government departments.

(6) Total provincial contribution to public education is 75.9%. See page i for more details.

|                      | FEDERAL    | -    | MUNICIP     | AL                | OTHER SCHOOL |     |             |      |
|----------------------|------------|------|-------------|-------------------|--------------|-----|-------------|------|
|                      | GOVERNME   | NT   | GOVERNME    | NT <sup>(1)</sup> | DIVISION     | S   | FIRST NATIO | ONS  |
| DIVISION / DISTRICT  | REVENUE    | %    | REVENUE     | %                 | REVENUE      | %   | REVENUE     | %    |
| BEAUTIFUL PLAINS     |            |      | 6,200,000   | 35.3              | 50,000       | 0.3 | 21,000      | 0.1  |
| BORDER LAND          | 288,079    | 0.9  | 9,143,345   | 28.6              | 348,003      | 1.1 | 100,000     | 0.3  |
| BRANDON              | 20,000     | 0.0  | 32,273,600  | 36.0              | 307,000      | 0.3 | 266,500     | 0.3  |
| DSFM                 | 55,000     | 0.1  | 19,318,575  | 24.4              | 1,378,065    | 1.7 |             |      |
| EVERGREEN            |            |      | 7,263,500   | 35.9              | 55,000       | 0.3 | 60,000      | 0.3  |
| FLIN FLON            |            |      | 3,180,005   | 22.9              | 195,161      | 1.4 |             |      |
| FORT LA BOSSE        |            |      | 6,776,136   | 38.8              | 7,800        | 0.0 | 926,480     | 5.3  |
| FRONTIER             | 32,177,691 | 24.9 | 3,123,639   | 2.4               |              |     | 38,654,299  | 29.9 |
| GARDEN VALLEY        |            |      | 13,304,937  | 29.4              | 251,000      | 0.6 |             |      |
| HANOVER              |            |      | 22,382,810  | 28.7              | 92,000       | 0.1 |             |      |
| INTERLAKE            |            |      | 11,956,784  | 34.1              | 55,000       | 0.2 |             |      |
| KELSEY               | 23,000     | 0.1  | 2,969,375   | 15.3              | 15,000       | 0.1 |             |      |
| LAKESHORE            |            |      | 3,377,047   | 20.6              | 70,000       | 0.4 | 975,000     | 5.9  |
| LORD SELKIRK         |            |      | 20,275,242  | 36.8              | 181,150      | 0.3 | 324,315     | 0.6  |
| LOUIS RIEL           |            |      | 55,231,335  | 34.3              | 430,000      | 0.3 |             |      |
| MOUNTAIN VIEW        | 528,510    | 1.3  | 10,631,474  | 26.8              | 478,050      | 1.2 | 336,400     | 0.8  |
| MYSTERY LAKE         | 20,000     | 0.1  | 8,571,096   | 21.6              | 168,400      | 0.4 | 205,000     | 0.5  |
| PARK WEST            |            |      | 6,866,373   | 24.9              | 60,000       | 0.2 | 6,989,169   | 25.4 |
| PEMBINA TRAILS       | 70,500     | 0.0  | 64,250,050  | 42.8              | 728,000      | 0.5 |             |      |
| PINE CREEK           |            |      | 4,265,373   | 31.8              | 28,600       | 0.2 |             |      |
| PORTAGE LA PRAIRIE   | 20,000     | 0.1  | 12,037,966  | 33.7              | 180,000      | 0.5 | 785,000     | 2.2  |
| PRAIRIE ROSE         |            |      | 10,164,168  | 37.5              | 56,000       | 0.2 |             |      |
| PRAIRIE SPIRIT       |            |      | 10,100,156  | 36.0              | 20,000       | 0.1 | 300,000     | 1.1  |
| RED RIVER VALLEY     | 20,900     | 0.1  | 10,191,690  | 38.0              | 667,650      | 2.5 |             |      |
| RIVER EAST TRANSCONA |            |      | 52,288,079  | 30.4              | 215,000      | 0.1 |             |      |
| ROLLING RIVER        | 74,700     | 0.3  | 7,640,015   | 33.6              | 60,450       | 0.3 | 1,173,000   | 5.2  |
| SEINE RIVER          | 15,000     | 0.0  | 12,831,117  | 27.9              | 200,000      | 0.4 |             |      |
| SEVEN OAKS           | 906,000    | 0.7  | 33,752,259  | 26.9              | 1,040,000    | 0.8 | 200,000     | 0.2  |
| SOUTHWEST HORIZON    |            |      | 9,037,691   | 42.4              | 100,000      | 0.5 |             |      |
| ST. JAMES-ASSINIBOIA |            |      | 38,364,455  | 38.2              | 769,792      | 0.8 | 100,000     | 0.1  |
| SUNRISE              |            |      | 23,293,873  | 38.1              | 117,000      | 0.2 | 305,648     | 0.5  |
| SWAN VALLEY          |            |      | 5,203,009   | 25.4              | 27,100       | 0.1 | 183,440     | 0.9  |
| TURTLE MOUNTAIN      |            |      | 4,967,577   | 39.2              | 35,000       | 0.3 |             |      |
| TURTLE RIVER         |            |      | 2,394,044   | 21.7              | 19,500       | 0.2 |             |      |
| WESTERN              | 20,000     | 0.1  | 5,699,245   | 31.4              | 58,500       | 0.3 |             |      |
| WINNIPEG             | 3,500,000  | 0.9  | 129,174,938 | 34.5              | 2,225,000    | 0.6 | 2,500,000   | 0.7  |
| PROVINCE             | 37,739,380 | 1.7  | 678,500,978 | 31.1              | 10,689,221   | 0.5 | 54,405,251  | 2.5  |
| WHITESHELL           |            |      | 1,877,319   | 54.9              | 35,750       | 1.0 |             |      |
| MITT (formerly WTC)  | 4,553,117  | 19.0 |             |                   | 1,551,468    | 6.5 |             |      |

(1) Municipal Government revenue is net of \$198,238,868 in Education Property Tax Credit (EPTC) revenue paid directly to school divisions. See page 42 for EPTC revenue.

| PAGE  | 3 | OF       | 3 |
|-------|---|----------|---|
| 1,100 | ~ | <u> </u> | • |

|                      | PRIVATE     |      | TOTAL     |       |             |      | Γ      | TOTAL         |
|----------------------|-------------|------|-----------|-------|-------------|------|--------|---------------|
|                      | ORGANIZATI  | ONS  |           |       | NON-PROVIN  |      |        | OPERATING     |
|                      | & INDIVIDUA |      | OTHER     | OTHER |             |      |        | FUND          |
| DIVISION / DISTRICT  | REVENUE     | %    | REVENUE % |       | REVENUE %   |      |        | REVENUE       |
|                      |             |      |           |       | -           |      | L<br>1 |               |
| BEAUTIFUL PLAINS     | 29,400      | 0.2  | 87,600    | 0.5   | 6,388,000   | 36.3 |        | 17,576,454    |
| BORDER LAND          | 153,472     | 0.5  | 75,426    | 0.2   | 10,108,325  | 31.6 |        | 31,950,712    |
| BRANDON              | 732,500     | 0.8  | 60,500    | 0.1   | 33,660,100  | 37.5 |        | 89,653,200    |
| DSFM                 | 70,000      | 0.1  | 5,000     | 0.0   | 20,826,640  | 26.3 |        | 79,059,313    |
| EVERGREEN            | 38,500      | 0.2  | 15,000    | 0.1   | 7,432,000   | 36.8 |        | 20,212,099    |
| FLIN FLON            | 208,034     | 1.5  | 52,356    | 0.4   | 3,635,556   | 26.2 |        | 13,880,888    |
| FORT LA BOSSE        | 16,600      | 0.1  | 8,500     | 0.0   | 7,735,516   | 44.3 |        | 17,458,806    |
| FRONTIER             | 4,702,500   | 3.6  | 933,443   | 0.7   | 79,591,572  | 61.6 |        | 129,216,620   |
| GARDEN VALLEY        |             |      | 212,000   | 0.5   | 13,767,937  | 30.4 |        | 45,279,457    |
| HANOVER              | 405,000     | 0.5  | 64,500    | 0.1   | 22,944,310  | 29.4 |        | 78,122,100    |
| INTERLAKE            | 214,300     | 0.6  | 130,931   | 0.4   | 12,357,015  | 35.2 |        | 35,076,000    |
| KELSEY               |             |      | 130,000   | 0.7   | 3,137,375   | 16.1 |        | 19,446,049    |
| LAKESHORE            | 237,500     | 1.4  | 39,000    | 0.2   | 4,698,547   | 28.6 |        | 16,432,014    |
| LORD SELKIRK         | 379,700     | 0.7  | 98,000    | 0.2   | 21,258,407  | 38.6 |        | 55,049,212    |
| LOUIS RIEL           | 1,999,493   | 1.2  | 100,000   | 0.1   | 57,760,828  | 35.8 |        | 161,212,533   |
| MOUNTAIN VIEW        | 545,640     | 1.4  | 227,020   | 0.6   | 12,747,094  | 32.1 |        | 39,739,220    |
| MYSTERY LAKE         | 289,500     | 0.7  | 89,500    | 0.2   | 9,343,496   | 23.6 |        | 39,666,497    |
| PARK WEST            | 10,000      | 0.0  | 11,000    | 0.0   | 13,936,542  | 50.6 |        | 27,527,889    |
| PEMBINA TRAILS       | 2,612,750   | 1.7  | 173,500   | 0.1   | 67,834,800  | 45.2 |        | 150,241,248   |
| PINE CREEK           |             |      | 42,000    | 0.3   | 4,335,973   | 32.3 |        | 13,405,105    |
| PORTAGE LA PRAIRIE   | 5,000       | 0.0  | 28,000    | 0.1   | 13,055,966  | 36.6 |        | 35,701,654    |
| PRAIRIE ROSE         | 93,000      | 0.3  | 15,000    | 0.1   | 10,328,168  | 38.1 |        | 27,116,778    |
| PRAIRIE SPIRIT       | 45,000      | 0.2  | 82,500    | 0.3   | 10,547,656  | 37.6 |        | 28,033,749    |
| RED RIVER VALLEY     | 149,000     | 0.6  | 34,500    | 0.1   | 11,063,740  | 41.2 |        | 26,836,774    |
| RIVER EAST TRANSCONA | 735,000     | 0.4  | 20,000    | 0.0   | 53,258,079  | 30.9 |        | 172,145,990   |
| ROLLING RIVER        | 276,135     | 1.2  | 48,325    | 0.2   | 9,272,625   | 40.8 |        | 22,739,325    |
| SEINE RIVER          |             |      | 56,000    | 0.1   | 13,102,117  | 28.5 |        | 46,022,000    |
| SEVEN OAKS           | 937,600     | 0.7  | 53,000    | 0.0   | 36,888,859  | 29.4 |        | 125,506,880   |
| SOUTHWEST HORIZON    |             |      | 68,320    | 0.3   | 9,206,011   | 43.2 |        | 21,308,572    |
| ST. JAMES-ASSINIBOIA | 2,490,000   | 2.5  | 774,407   | 0.8   | 42,498,654  | 42.3 |        | 100,389,815   |
| SUNRISE              |             |      | 60,920    | 0.1   | 23,777,441  | 38.9 |        | 61,139,306    |
| SWAN VALLEY          | 208,400     | 1.0  | 86,100    | 0.4   | 5,708,049   | 27.8 |        | 20,508,296    |
| TURTLE MOUNTAIN      | 17,855      | 0.1  | 21,920    | 0.2   | 5,042,352   | 39.8 |        | 12,681,845    |
| TURTLE RIVER         | 9,700       | 0.1  | 1,000     | 0.0   | 2,424,244   | 21.9 |        | 11,054,447    |
| WESTERN              | 236,400     | 1.3  | 10,600    | 0.1   | 6,024,745   | 33.2 |        | 18,152,478    |
| WINNIPEG             | 528,500     | 0.1  | 680,000   | 0.2   | 138,608,438 | 37.1 |        | 374,041,400   |
| PROVINCE             | 18,376,479  | 0.8  | 4,595,868 | 0.2   | 804,307,177 | 36.8 | Ī      | 2,183,584,725 |
| WHITESHELL           | 10,000      | 0.3  | 55,000    | 1.6   | 1,978,069   | 57.8 | Ī      | 3,420,468     |
| MITT (formerly WTC)  | 7,753,498   | 32.4 | 1,240,621 | 5.2   | 15,098,704  | 63.1 |        | 23,918,001    |

### NET TRANSFERS TO/(FROM) CAPITAL FUND 2014/2015 BUDGET

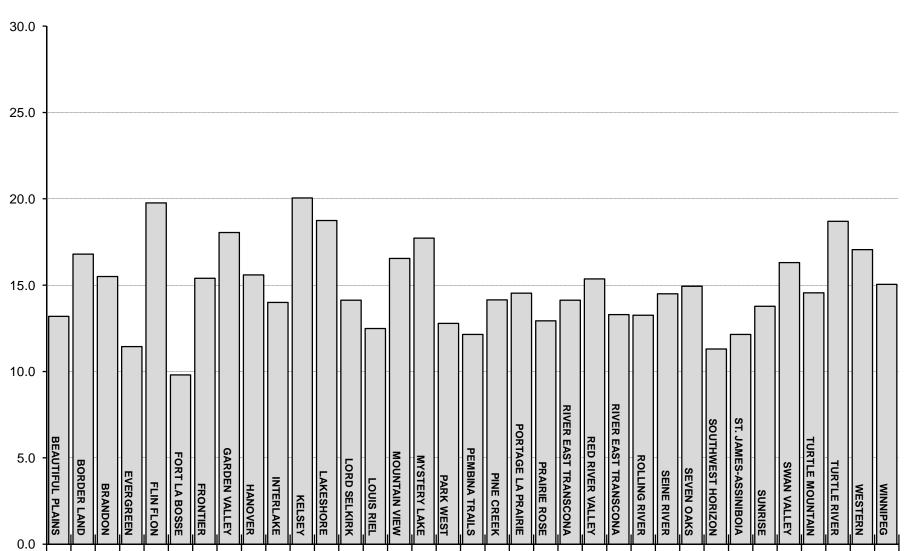
|                      | NET TRANSFERS               |
|----------------------|-----------------------------|
|                      | TO/(FROM)                   |
| DIVISION / DISTRICT  | CAPITAL FUND <sup>(1)</sup> |
|                      |                             |
| BEAUTIFUL PLAINS     | 135,000                     |
| BORDER LAND          | 286,436                     |
| BRANDON              | 254,500                     |
| DSFM                 | 140,880                     |
| EVERGREEN            | 335,497                     |
| FLIN FLON            | 240,000                     |
| FORT LA BOSSE        | 200,000                     |
| FRONTIER             | 1,000,000                   |
| GARDEN VALLEY        | 1,246,900                   |
| HANOVER              | 1,837,700                   |
| INTERLAKE            | 250,000                     |
| KELSEY               | 165,000                     |
| LAKESHORE            | 200,000                     |
| LORD SELKIRK         | 485,035                     |
| LOUIS RIEL           | 1,022,055                   |
| MOUNTAIN VIEW        | 812,972                     |
| MYSTERY LAKE         | 564,900                     |
| PARK WEST            | 54,000                      |
| PEMBINA TRAILS       | 1,143,500                   |
| PINE CREEK           | 180,000                     |
| PORTAGE LA PRAIRIE   | 586,000                     |
| PRAIRIE ROSE         | 375,100                     |
| PRAIRIE SPIRIT       | 805,025                     |
| RED RIVER VALLEY     | 362,374                     |
| RIVER EAST TRANSCONA | 1,655,000                   |
| ROLLING RIVER        | 340,000                     |
| SEINE RIVER          | 758,000                     |
| SEVEN OAKS           | 2,038,725                   |
| SOUTHWEST HORIZON    | 343,500                     |
| ST. JAMES-ASSINIBOIA | 1,070,830                   |
| SUNRISE              | 1,075,652                   |
| SWAN VALLEY          | 198,000                     |
| TURTLE MOUNTAIN      | 212,000                     |
| TURTLE RIVER         | 100,000                     |
| WESTERN              | 525,200                     |
| WINNIPEG             | 1,912,400                   |
| PROVINCE             | 22,912,181                  |
| WHITESHELL           | 45,500                      |
| MITT (formerly WTC)  | 322,049                     |

(1) Includes transfers to bus reserves and other capital reserves.

# PORTIONED ASSESSMENT - OTHER AND EDUCATION SUPPORT LEVY <sup>(1)</sup> FOR THE 2014 TAXATION YEAR (2014 IS A REASSESSMENT YEAR)

|                         | PORTIONED      |              |
|-------------------------|----------------|--------------|
| [                       |                | FDUCATION    |
|                         | ASSESSMENT     | EDUCATION    |
| DIVISION / DISTRICT     | OTHER          | SUPPORT LEVY |
| BEAUTIFUL PLAINS        | 132,273,990    | 1,506,601    |
| BORDER LAND             | 163,958,020    | 1,867,482    |
| BRANDON                 | 816,560,210    | 9,300,621    |
| DSFM                    |                |              |
| EVERGREEN               | 109,334,670    | 1,245,322    |
| FLIN FLON               | 32,874,790     | 374,444      |
| FORT LA BOSSE           | 415,012,660    | 4,726,994    |
| FRONTIER                | 67,493,710     | 768,753      |
| GARDEN VALLEY           | 247,405,680    | 2,817,951    |
| HANOVER                 | 338,837,390    | 3,859,358    |
| INTERLAKE               | 232,737,810    | 2,650,884    |
| KELSEY                  | 63,034,680     | 717,965      |
| LAKESHORE               | 27,385,290     | 311,918      |
| LORD SELKIRK            | 216,069,280    | 2,461,029    |
| LOUIS RIEL              | 1,110,121,040  | 12,644,279   |
| MOUNTAIN VIEW           | 123,119,770    | 1,402,334    |
| MYSTERY LAKE            | 122,521,140    | 1,395,516    |
| PARK WEST               | 174,333,830    | 1,985,662    |
| PEMBINA TRAILS          | 1,221,183,820  | 13,909,284   |
| PINE CREEK              | 85,613,660     | 975,140      |
| PORTAGE LA PRAIRIE      | 310,931,710    | 3,541,512    |
| PRAIRIE ROSE            | 127,524,080    | 1,452,499    |
| PRAIRIE SPIRIT          | 157,127,140    | 1,789,678    |
| RED RIVER VALLEY        | 216,116,670    | 2,461,569    |
| RIVER EAST TRANSCONA    | 873,576,840    | 9,950,040    |
| ROLLING RIVER           | 167,125,050    | 1,903,554    |
| SEINE RIVER             | 162,935,650    | 1,855,837    |
| SEVEN OAKS              | 319,488,890    | 3,638,978    |
| SOUTHWEST HORIZON       | 374,353,950    | 4,263,891    |
| ST. JAMES-ASSINIBOIA    | 1,421,528,950  | 16,191,215   |
| SUNRISE                 | 355,014,220    | 4,043,612    |
| SWAN VALLEY             | 72,225,690     | 822,651      |
| TURTLE MOUNTAIN         | 57,585,250     | 655,896      |
| TURTLE RIVER            | 13,186,850     | 150,198      |
| WESTERN                 | 88,439,080     | 1,007,321    |
| WINNIPEG                | 4,101,084,700  | 46,711,355   |
| DIVISION/DISTRICT TOTAL | 14,518,116,160 | 165,361,343  |
| L.G.D. OF PINAWA        | 3,482,490      |              |
| NOT IN ANY DIVISION     | 49,087,090     | 559,102      |
| PROVINCE                | 14,570,685,740 | 165,920,445  |

(1) Effective 2006, the Education Support Levy is no longer raised on residential property. The mill rate for other property in 2014 is 11.39.



# **2014 SPECIAL LEVY MILL RATES**

SCHOOL DIVISIONS

- 47 -

### TOTAL PORTIONED ASSESSMENT, SPECIAL LEVY AND MILL RATES FOR THE 2014 TAXATION YEAR (2014 IS A REASSESSMENT YEAR)

|                         | TOTAL PORTIONED ASSESSMENT |               |                |                |                     |               |
|-------------------------|----------------------------|---------------|----------------|----------------|---------------------|---------------|
|                         | URBAN                      | FARM          |                |                |                     | SPECIAL       |
|                         | AND FARM                   | LAND AND      |                |                | SPECIAL             | LEVY          |
| DIVISION / DISTRICT     | RESIDENTIAL                | BUILDINGS     | OTHER          | TOTAL          | LEVY <sup>(1)</sup> | MILL RATE (2) |
| BEAUTIFUL PLAINS        | 246,171,580                | 193,797,620   | 132,273,990    | 572,243,190    | 7,548,718           | 13.2          |
| BORDER LAND             | 280,258,160                | 233,313,040   | 163,958,020    | 677,529,220    | 11,382,491          | 16.8          |
| BRANDON                 | 1,744,668,360              | 61,704,490    | 816,560,210    | 2,622,933,060  | 40,665,635          | 15.5          |
| DSFM                    |                            |               |                |                |                     |               |
| EVERGREEN               | 648,426,430                | 73,563,610    | 109,334,670    | 831,324,710    | 9,514,850           | 11.4          |
| FLIN FLON               | 86,184,620                 |               | 32,874,790     | 119,059,410    | 3,888,172           | 19.8          |
| FORT LA BOSSE           | 250,282,160                | 138,599,450   | 415,012,660    | 803,894,270    | 7,877,316           | 9.8           |
| FRONTIER                | 126,560,490                | 19,085,670    | 67,493,710     | 213,139,870    | 3,282,160           | 15.4          |
| GARDEN VALLEY           | 496,022,910                | 168,675,550   | 247,405,680    | 912,104,140    | 16,462,195          | 18.0          |
| HANOVER                 | 1,226,461,880              | 175,097,160   | 338,837,390    | 1,740,396,430  | 27,137,220          | 15.6          |
| INTERLAKE               | 686,088,710                | 170,985,110   | 232,737,810    | 1,089,811,630  | 15,260,169          | 14.0          |
| KELSEY                  | 139,940,720                | 13,399,300    | 63,034,680     | 216,374,700    | 4,337,424           | 20.0          |
| LAKESHORE               | 122,125,460                | 85,723,220    | 27,385,290     | 235,233,970    | 4,408,643           | 18.7          |
| LORD SELKIRK            | 1,483,431,220              | 62,608,450    | 216,069,280    | 1,762,108,950  | 24,903,938          | 14.1          |
| LOUIS RIEL              | 5,570,568,940              | 16,066,170    | 1,110,121,040  | 6,696,756,150  | 83,607,554          | 12.5          |
| MOUNTAIN VIEW           | 461,318,740                | 245,475,810   | 123,119,770    | 829,914,320    | 13,732,974          | 16.5          |
| MYSTERY LAKE            | 318,295,640                |               | 122,521,140    | 440,816,780    | 7,814,122           | 17.7          |
| PARK WEST               | 213,334,180                | 255,331,950   | 174,333,830    | 642,999,960    | 8,220,234           | 12.8          |
| PEMBINA TRAILS          | 5,533,643,430              | 18,078,470    | 1,221,183,820  | 6,772,905,720  | 82,288,095          | 12.1          |
| PINE CREEK              | 122,344,630                | 162,725,470   | 85,613,660     | 370,683,760    | 5,243,522           | 14.1          |
| PORTAGE LA PRAIRIE      | 490,228,710                | 226,268,800   | 310,931,710    | 1,027,429,220  | 14,935,192          | 14.5          |
| PRAIRIE ROSE            | 416,699,220                | 405,921,010   | 127,524,080    | 950,144,310    | 12,292,328          | 12.9          |
| PRAIRIE SPIRIT          | 255,885,140                | 494,122,170   | 157,127,140    | 907,134,450    | 12,814,815          | 14.1          |
| RED RIVER VALLEY        | 425,098,790                | 325,864,040   | 216,116,670    | 967,079,500    | 14,853,830          | 15.4          |
| RIVER EAST TRANSCONA    | 4,805,790,710              | 14,233,460    | 873,576,840    | 5,693,601,010  | 75,708,560          | 13.3          |
| ROLLING RIVER           | 395,286,210                | 171,611,540   | 167,125,050    | 734,022,800    | 9,731,785           | 13.3          |
| SEINE RIVER             | 1,147,867,580              | 107,073,270   | 162,935,650    | 1,417,876,500  | 20,558,267          | 14.5          |
| SEVEN OAKS              | 2,649,269,950              | 12,477,060    | 319,488,890    | 2,981,235,900  | 44,519,745          | 14.9          |
| SOUTHWEST HORIZON       | 247,943,410                | 309,755,200   | 374,353,950    | 932,052,560    | 10,538,722          | 11.3          |
| ST. JAMES-ASSINIBOIA    | 2,752,776,340              | 15,935,390    | 1,421,528,950  | 4,190,240,680  | 50,914,379          | 12.2          |
| SUNRISE                 | 1,595,429,110              | 184,403,580   | 355,014,220    | 2,134,846,910  | 29,414,800          | 13.8          |
| SWAN VALLEY             | 187,083,430                | 149,972,360   | 72,225,690     | 409,281,480    | 6,672,657           | 16.3          |
| TURTLE MOUNTAIN         | 189,082,680                | 161,038,240   | 57,585,250     | 407,706,170    | 5,932,852           | 14.6          |
| TURTLE RIVER            | 77,442,890                 | 74,148,040    | 13,186,850     | 164,777,780    | 3,081,259           | 18.7          |
| WESTERN                 | 281,515,410                | 65,385,860    | 88,439,080     | 435,340,350    | 7,426,255           | 17.1          |
| WINNIPEG                | 6,401,894,890              | 4,780,620     | 4,101,084,700  | 10,507,760,210 | 158,104,106         | 15.0          |
| DIVISION/DISTRICT TOTAL | 42,075,422,730             | 4,817,221,180 | 14,518,116,160 | 61,410,760,070 | 855,074,984         | 13.9          |
| L.G.D. OF PINAWA        | 61,994,750                 | 383,760       | 3,482,490      | 65,861,000     |                     |               |
| NOT IN ANY DIVISION     | 16,614,060                 | 13,567,190    | 49,087,090     | 79,268,340     |                     |               |
| PROVINCE                | 42,154,031,540             | 4,831,172,130 | 14,570,685,740 | 61,555,889,410 |                     |               |

(1) Special levy requisitioned by school divisions for the 2014 tax year. Actual remittance to school divisions by municipalities is reduced by the Education Property Tax Credit. See pages 42 and 43 for more detail.

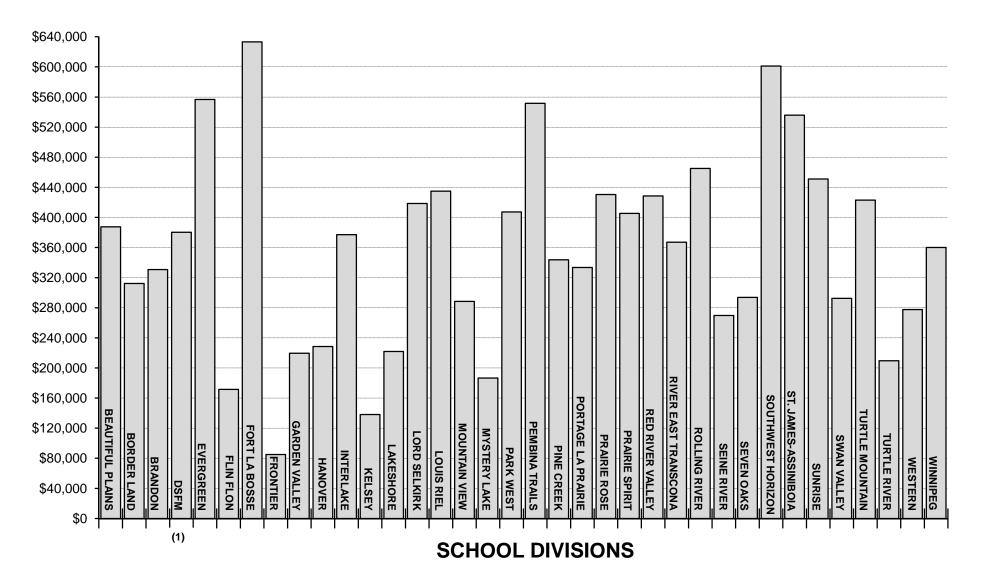
(2) Mill rates for Flin Flon and Mystery Lake are adjusted for mining revenue.

### NET SPECIAL LEVY FOR THE 2014 TAXATION YEAR (2014 IS A REASSESSMENT YEAR)

|                                    | GROSS SPECIAL           | TAX INCENTIVE        | NET SPECIAL |
|------------------------------------|-------------------------|----------------------|-------------|
| DIVISION / DISTRICT                | LEVY                    | GRANT <sup>(1)</sup> | LEVY        |
| BEAUTIFUL PLAINS                   | 8,053,049               | 504,331              | 7,548,718   |
| BORDER LAND                        | 14,119,446              | 2,736,955            | 11,382,491  |
| BRANDON                            | 42,513,648              | 1,848,013            | 40,665,635  |
| DSFM                               | 42,515,040              | 1,040,013            | 40,000,000  |
| EVERGREEN                          | 11,110,167              | 1,595,317            | 9,514,850   |
| FLIN FLON                          | 4,640,885               | 752,713              | 3,888,172   |
| FORT LA BOSSE                      | 8,365,101               | 487,785              | 7,877,316   |
| FRONTIER                           | 3,600,634               | 318,474              | 3,282,160   |
| GARDEN VALLEY                      | 17,108,368              | 646,173              | 16,462,195  |
| HANOVER                            | 28,645,346              | 1,508,126            | 27,137,220  |
| INTERLAKE                          | 16,549,720              | 1,289,551            | 15,260,169  |
| KELSEY                             | 4,646,831               | 309,407              | 4,337,424   |
| LAKESHORE                          | 4,848,716               | 440,073              | 4,408,643   |
| LORD SELKIRK                       | 27,596,841              | 2,692,903            | 24,903,938  |
| LOUIS RIEL                         | 90,148,557              | 6,541,003            | 83,607,554  |
| MOUNTAIN VIEW                      | 14,423,334              | 690,360              | 13,732,974  |
| MYSTERY LAKE                       | 8,900,172               | 1,086,050            | 7,814,122   |
| PARK WEST                          |                         |                      |             |
| PEMBINA TRAILS                     | 9,037,587               | 817,353              | 8,220,234   |
| PINE CREEK                         | 87,147,784<br>5,575,737 | 4,859,689            | 82,288,095  |
| PORTAGE LA PRAIRIE                 |                         | 332,215              | 5,243,522   |
| PORTAGE LA PRAIRIE<br>PRAIRIE ROSE | 15,458,228              | 523,036              | 14,935,192  |
| PRAIRIE ROSE                       | 13,445,437              | 1,153,109            | 12,292,328  |
|                                    | 13,708,800              | 893,985              | 12,814,815  |
|                                    | 15,723,706              | 869,876              | 14,853,830  |
| RIVER EAST TRANSCONA               | 77,199,083              | 1,490,523            | 75,708,560  |
|                                    | 10,495,676              | 763,891              | 9,731,785   |
| SEINE RIVER                        | 23,137,361              | 2,579,094            | 20,558,267  |
| SEVEN OAKS                         | 49,883,579              | 5,363,834            | 44,519,745  |
| SOUTHWEST HORIZON                  | 11,297,178              | 758,456              | 10,538,722  |
| ST. JAMES-ASSINIBOIA               | 54,394,902              | 3,480,523            | 50,914,379  |
| SUNRISE                            | 32,394,497              | 2,979,697            | 29,414,800  |
| SWAN VALLEY                        | 7,729,154               | 1,056,497            | 6,672,657   |
|                                    | 5,932,852               |                      | 5,932,852   |
| TURTLE RIVER                       | 3,550,178               | 468,919              | 3,081,259   |
| WESTERN                            | 7,426,255               |                      | 7,426,255   |
| WINNIPEG                           | 167,684,502             | 9,580,396            | 158,104,106 |
| PROVINCE                           | 916,493,311             | 61,418,327           | 855,074,984 |

<sup>(1)</sup> The Tax Incentive Grant was offered to school divisions that maintained their prior year Special Levy amount adjusted for real growth in property assessment. The 2014 grant is unchanged from the amount provided in 2011. Amounts shown here are the portions by division before the allocation to the DSFM.

# **2014 ASSESSMENT PER RESIDENT PUPIL**



(1) DSFM assessment per resident pupil is derived on a pro rata basis according to enrolment within DSFM boundaries.

### LOCAL TAXATION AND ASSESSMENT PER RESIDENT PUPIL FOR THE 2014 TAXATION YEAR (2014 IS A REASSESSMENT YEAR)

|                      | EDUCATION   |              |               | ASSESSMENT                    |
|----------------------|-------------|--------------|---------------|-------------------------------|
|                      | SUPPORT     |              |               | PER                           |
| DIVISION / DISTRICT  | LEVY        | SPECIAL LEVY | TOTAL         | RESIDENT PUPIL <sup>(1)</sup> |
| BEAUTIFUL PLAINS     | 1,506,601   | 7,548,718    | 9,055,319     | 387,567                       |
| BORDER LAND          | 1,867,482   | 11,382,491   | 13,249,973    | 312,187                       |
| BRANDON              | 9,300,621   | 40,665,635   | 49,966,256    | 330,782                       |
| DSFM                 |             |              |               | 380,178                       |
| EVERGREEN            | 1,245,322   | 9,514,850    | 10,760,172    | 556,723                       |
| FLIN FLON            | 374,444     | 3,888,172    | 4,262,616     | 171,478                       |
| FORT LA BOSSE        | 4,726,994   | 7,877,316    | 12,604,310    | 633,237                       |
| FRONTIER             | 768,753     | 3,282,160    | 4,050,913     | 84,926                        |
| GARDEN VALLEY        | 2,817,951   | 16,462,195   | 19,280,146    | 219,557                       |
| HANOVER              | 3,859,358   | 27,137,220   | 30,996,578    | 228,578                       |
| INTERLAKE            | 2,650,884   | 15,260,169   | 17,911,053    | 377,069                       |
| KELSEY               | 717,965     | 4,337,424    | 5,055,389     | 138,197                       |
| LAKESHORE            | 311,918     | 4,408,643    | 4,720,561     | 221,961                       |
| LORD SELKIRK         | 2,461,029   | 24,903,938   | 27,364,967    | 418,643                       |
| LOUIS RIEL           | 12,644,279  | 83,607,554   | 96,251,833    | 434,934                       |
| MOUNTAIN VIEW        | 1,402,334   | 13,732,974   | 15,135,308    | 288,425                       |
| MYSTERY LAKE         | 1,395,516   | 7,814,122    | 9,209,638     | 186,626                       |
| PARK WEST            | 1,985,662   | 8,220,234    | 10,205,896    | 407,336                       |
| PEMBINA TRAILS       | 13,909,284  | 82,288,095   | 96,197,379    | 551,535                       |
| PINE CREEK           | 975,140     | 5,243,522    | 6,218,662     | 343,756                       |
| PORTAGE LA PRAIRIE   | 3,541,512   | 14,935,192   | 18,476,704    | 333,528                       |
| PRAIRIE ROSE         | 1,452,499   | 12,292,328   | 13,744,827    | 430,460                       |
| PRAIRIE SPIRIT       | 1,789,678   | 12,814,815   | 14,604,493    | 405,331                       |
| RED RIVER VALLEY     | 2,461,569   | 14,853,830   | 17,315,399    | 428,477                       |
| RIVER EAST TRANSCONA | 9,950,040   | 75,708,560   | 85,658,600    | 367,134                       |
| ROLLING RIVER        | 1,903,554   | 9,731,785    | 11,635,339    | 465,026                       |
| SEINE RIVER          | 1,855,837   | 20,558,267   | 22,414,104    | 269,815                       |
| SEVEN OAKS           | 3,638,978   | 44,519,745   | 48,158,723    | 293,747                       |
| SOUTHWEST HORIZON    | 4,263,891   | 10,538,722   | 14,802,613    | 601,208                       |
| ST. JAMES-ASSINIBOIA | 16,191,215  | 50,914,379   | 67,105,594    | 535,789                       |
| SUNRISE              | 4,043,612   | 29,414,800   | 33,458,412    | 451,149                       |
| SWAN VALLEY          | 822,651     | 6,672,657    | 7,495,308     | 292,574                       |
| TURTLE MOUNTAIN      | 655,896     | 5,932,852    | 6,588,748     | 422,932                       |
| TURTLE RIVER         | 150,198     | 3,081,259    | 3,231,457     | 209,531                       |
| WESTERN              | 1,007,321   | 7,426,255    | 8,433,576     | 277,676                       |
| WINNIPEG             | 46,711,355  | 158,104,106  | 204,815,461   | 360,004                       |
| PROVINCE             | 165,361,343 | 855,074,984  | 1,020,436,327 | 371,563                       |

(1) Assessment per resident pupil is based on total portioned assessment adjusted for allocations to the DSFM and corresponds to data provided in the calculation of support to school divisions. Assessment per resident pupil for Flin Flon, Frontier and Mystery Lake reflects non-assessed mining properties. DSFM assessment per resident pupil is derived on a pro rata basis according to enrolment within DSFM boundaries.

APPENDIX

|                      | EDUCATION              |               |                        |            |             |            |  |  |
|----------------------|------------------------|---------------|------------------------|------------|-------------|------------|--|--|
|                      |                        | FUNDIN        | G OF SCHOOL            |            |             |            |  |  |
|                      |                        |               | BASE SUPPO             | DRT        |             |            |  |  |
|                      |                        | ADD'N INST.   |                        |            |             |            |  |  |
|                      | INSTRUCTIONAL          | SUPPORT FOR   | SPARSITY               | CURRICULAR | INFORMATION | LIBRARY    |  |  |
| DIVISION / DISTRICT  | SUPPORT <sup>(1)</sup> | SMALL SCHOOLS | SUPPORT <sup>(2)</sup> | MATERIALS  | TECHNOLOGY  | SERVICES   |  |  |
|                      |                        |               |                        |            |             |            |  |  |
| BEAUTIFUL PLAINS     | 2,848,106              | 146,107       | 170,751                | 88,680     | 88,680      | 135,976    |  |  |
| BORDER LAND          | 3,981,567              |               | 399,966                | 123,972    | 123,972     | 190,090    |  |  |
| BRANDON              | 15,281,900             |               | 114,200                | 475,800    | 475,800     | 729,600    |  |  |
| DSFM                 | 9,526,703              | 31,484        | 760,837                | 296,628    | 296,628     | 454,830    |  |  |
| EVERGREEN            | 2,859,668              | 00.050        | 245,094                | 89,040     | 89,040      | 136,528    |  |  |
| FLIN FLON            | 1,798,276              | 36,358        |                        | 55,992     | 55,992      | 85,854     |  |  |
| FORT LA BOSSE        | 2,438,233              | 17,172        | 281,819                | 75,918     | 75,918      | 116,408    |  |  |
| FRONTIER             | 4,551,574              |               | 1,007,145              | 141,720    | 141,720     | 217,304    |  |  |
| GARDEN VALLEY        | 8,010,346              | 42,390        | 188,216                | 249,414    | 249,414     | 382,435    |  |  |
| HANOVER              | 14,221,260             |               | 260,008                | 442,800    | 442,800     | 678,960    |  |  |
| INTERLAKE            | 5,202,129              | 78,384        | 472,740                | 161,976    | 161,976     | 248,363    |  |  |
| KELSEY               | 3,022,307              |               | 35,015                 | 94,104     | 94,104      | 144,293    |  |  |
| LAKESHORE            | 2,037,995              | 387,670       |                        | 63,456     | 63,456      | 97,299     |  |  |
| LORD SELKIRK         | 7,806,084              |               | 349,323                | 243,054    | 243,054     | 372,683    |  |  |
| LOUIS RIEL           | 26,134,532             |               |                        | 813,750    | 813,750     | 1,247,750  |  |  |
| MOUNTAIN VIEW        | 5,712,784              |               | 569,858                | 177,876    | 177,876     | 272,743    |  |  |
| MYSTERY LAKE         | 5,247,606              |               |                        | 163,392    | 163,392     | 250,534    |  |  |
| PARK WEST            | 2,926,150              | 33,708        | 517,667                | 91,110     | 91,110      | 139,702    |  |  |
| PEMBINA TRAILS       | 23,274,113             |               |                        | 724,674    | 724,674     | 1,111,167  |  |  |
| PINE CREEK           | 2,039,730              | 65,575        | 305,526                | 63,510     | 63,510      | 97,382     |  |  |
| PORTAGE LA PRAIRIE   | 5,888,334              |               | 189,787                | 183,342    | 183,342     | 281,124    |  |  |
| PRAIRIE ROSE         | 3,873,270              |               | 598,555                | 120,600    | 120,600     | 184,920    |  |  |
| PRAIRIE SPIRIT       | 3,797,732              | 38,589        | 790,882                | 118,248    | 118,248     | 181,314    |  |  |
| RED RIVER VALLEY     | 3,801,586              | 63,927        | 567,285                | 118,368    | 118,368     | 181,498    |  |  |
| RIVER EAST TRANSCONA | 29,697,190             |               |                        | 924,666    | 924,666     | 1,417,821  |  |  |
| ROLLING RIVER        | 2,922,874              | 89,466        | 441,632                | 91,008     | 91,008      | 139,546    |  |  |
| SEINE RIVER          | 7,521,659              |               | 449,483                | 234,198    | 234,198     | 359,104    |  |  |
| SEVEN OAKS           | 19,970,850             |               |                        | 621,822    | 621,822     | 953,460    |  |  |
| SOUTHWEST HORIZON    | 2,993,595              |               | 522,585                | 93,210     | 93,210      | 142,922    |  |  |
| ST. JAMES-ASSINIBOIA | 15,162,792             |               |                        | 472,116    | 472,116     | 723,911    |  |  |
| SUNRISE              | 8,355,087              | 108,978       | 496,003                | 260,148    | 260,148     | 398,894    |  |  |
| SWAN VALLEY          | 2,711,867              |               | 294,230                | 84,438     | 84,438      | 129,472    |  |  |
| TURTLE MOUNTAIN      | 1,884,221              | 41,175        | 246,195                | 58,668     | 58,668      | 89,958     |  |  |
| TURTLE RIVER         | 1,353,718              | 29,070        | 299,359                | 42,150     | 42,150      | 64,630     |  |  |
| WESTERN              | 3,104,975              |               | 16,157                 | 96,678     | 96,678      | 148,240    |  |  |
| WINNIPEG             | 56,883,443             | <b>_</b>      |                        | 1,771,152  | 1,771,152   | 2,715,766  |  |  |
| PROVINCE             | 318,844,256            | 1,210,053     | 10,590,318             | 9,927,678  | 9,927,678   | 15,222,481 |  |  |
| WHITESHELL           | 216,898                | 33,406        |                        | 10,470     | 10,470      | 16,054     |  |  |
| MITT (formerly WTC)  |                        |               |                        |            |             |            |  |  |

(1) Based on a grant per eligible pupil at September 30, 2013.(2) Provided in recognition of the higher costs associated with sparsely populated rural and northern divisions.

PAGE 1 OF 5

| PAGE | 2 O | F 5 |
|------|-----|-----|
|------|-----|-----|

|                      |                         |              | EDUCA           | TION        |            |             |
|----------------------|-------------------------|--------------|-----------------|-------------|------------|-------------|
|                      |                         | FUN          | DING OF SCHOOLS | PROGRAM (CO | NT'D)      |             |
|                      |                         |              | BASE SU         | PPORT       |            |             |
|                      |                         |              |                 |             |            | TOTAL       |
|                      | STUDENT                 | COUNSELLING  | PROFESSIONAL    | PHYSICAL    |            | BASE        |
| DIVISION / DISTRICT  | SERVICES <sup>(1)</sup> | AND GUIDANCE | DEVELOPMENT     | EDUCATION   | OCCUPANCY  | SUPPORT     |
|                      |                         |              |                 |             |            |             |
| BEAUTIFUL PLAINS     | 466,854                 | 122,674      | 67,988          | 27,125      | 854,145    | 5,017,086   |
| BORDER LAND          | 680,904                 | 171,495      | 95,045          | 49,625      | 1,229,490  | 7,046,126   |
| BRANDON              | 2,620,000               | 658,200      | 364,800         | 192,400     | 3,041,200  | 23,953,900  |
| DSFM                 | 1,569,708               | 410,335      | 192,808         | 78,750      | 2,593,215  | 16,211,926  |
|                      | 477,878                 | 123,172      | 57,876          | 33,750      | 860,130    | 4,972,176   |
|                      | 317,427                 | 77,456       | 47,593          | 26,875      | 555,750    | 3,057,573   |
| FORT LA BOSSE        | 392,950                 | 105,020      | 58,204          | 28,750      | 858,420    | 4,448,812   |
| FRONTIER             | 1,274,659               | 196,046      | 92,118          | 36,625      | 4,087,755  | 11,746,666  |
| GARDEN VALLEY        | 1,323,190               | 345,023      | 191,217         | 82,500      | 1,692,900  | 12,757,045  |
| HANOVER              | 2,417,515               | 612,540      | 287,820         | 152,375     | 2,626,560  | 22,142,638  |
| INTERLAKE            | 877,435                 | 224,067      | 105,284         | 62,500      | 1,552,680  | 9,147,534   |
| KELSEY               | 554,720                 | 130,177      | 79,988          | 27,250      | 952,470    | 5,134,428   |
| LAKESHORE            | 372,809                 | 87,781       | 48,650          | 21,875      | 808,830    | 3,989,821   |
| LORD SELKIRK         | 1,323,817               | 336,225      | 157,985         | 100,125     | 2,038,320  | 12,970,670  |
| LOUIS RIEL           | 4,649,640               | 1,125,688    | 528,938         | 320,000     | 6,443,280  | 42,077,328  |
| MOUNTAIN VIEW        | 1,015,479               | 246,062      | 136,372         | 66,125      | 2,311,920  | 10,687,095  |
| MYSTERY LAKE         | 1,032,831               | 226,026      | 138,883         | 53,500      | 1,308,150  | 8,584,314   |
| PARK WEST            | 485,849                 | 126,036      | 69,851          | 34,375      | 1,293,615  | 5,809,173   |
| PEMBINA TRAILS       | 3,915,977               | 1,002,466    | 471,038         | 287,250     | 4,976,100  | 36,487,459  |
| PINE CREEK           | 350,645                 | 87,856       | 48,691          | 24,375      | 792,585    | 3,939,385   |
| PORTAGE LA PRAIRIE   | 1,069,115               | 253,623      | 119,172         | 63,625      | 1,792,935  | 10,024,399  |
| PRAIRIE ROSE         | 641,939                 | 166,830      | 78,390          | 35,775      | 1,403,055  | 7,223,934   |
| PRAIRIE SPIRIT       | 635,760                 | 163,576      | 90,657          | 40,375      | 1,757,880  | 7,733,261   |
| RED RIVER VALLEY     | 630,336                 | 163,742      | 76,939          | 42,625      | 1,243,170  | 7,007,844   |
| RIVER EAST TRANSCONA | 5,075,947               | 1,279,121    | 601,033         | 370,750     | 7,059,735  | 47,350,929  |
| ROLLING RIVER        | 505,699                 | 125,894      | 69,773          | 30,375      | 1,172,205  | 5,679,480   |
| SEINE RIVER          | 1,287,476               | 323,974      | 152,229         | 71,875      | 1,718,550  | 12,352,746  |
| SEVEN OAKS           | 3,603,288               | 860,187      | 404,184         | 254,750     | 3,420,855  | 30,711,218  |
| SOUTHWEST HORIZON    | 485,391                 | 128,941      | 71,461          | 30,875      | 1,037,115  | 5,599,305   |
| ST. JAMES-ASSINIBOIA | 2,656,501               | 653,094      | 306,875         | 193,625     | 4,210,020  | 24,851,050  |
| SUNRISE              | 1,420,522               | 359,871      | 199,447         | 80,250      | 2,183,670  | 14,123,018  |
| SWAN VALLEY          | 486,274                 | 116,806      | 71,772          | 29,250      | 1,047,375  | 5,055,922   |
| TURTLE MOUNTAIN      | 310,068                 | 81,157       | 44,979          | 23,000      | 596,790    | 3,434,879   |
| TURTLE RIVER         | 336,433                 | 58,308       | 32,315          | 12,375      | 625,860    | 2,896,368   |
| WESTERN              | 513,932                 | 133,738      | 74,120          | 37,375      | 590,805    | 4,812,698   |
| WINNIPEG             | 16,503,241              | 2,450,094    | 1,151,249       | 737,625     | 14,526,450 | 98,510,172  |
| PROVINCE             | 62,282,209              | 13,733,301   | 6,785,744       | 3,760,675   | 85,263,985 | 537,548,378 |
| WHITESHELL           | 55,370                  | 14,484       | 8,027           | 4,625       | 235,980    | 605,784     |
| MITT (formerly WTC)  |                         |              |                 |             |            |             |

(1) Support for Function 200 Student Support Services expenses less Counselling and Guidance and Categorical support for Special Needs.

| PAGE  | 3 | OF       | 5 |
|-------|---|----------|---|
| 1,000 | 0 | <u> </u> | 0 |

|                      |                |                      | EDUCATION       |               |             |
|----------------------|----------------|----------------------|-----------------|---------------|-------------|
|                      |                |                      | F SCHOOLS PROGR | AM (CONT'D)   |             |
|                      |                |                      | TEGORICAL SUPPO | · · ·         |             |
|                      |                |                      | SENIOR YEARS    | ENGLISH AS AN | ABORIGINAL  |
|                      | TRANSPORTATION | SPECIAL              | TECHNOLOGY      |               |             |
|                      |                |                      |                 | ADDITIONAL    | ACADEMIC    |
| DIVISION / DISTRICT  | (1)            | NEEDS <sup>(2)</sup> | EDUCATION       | LANGUAGE      | ACHIEVEMENT |
| BEAUTIFUL PLAINS     | 656,193        | 612,588              | 61,271          | 160,500       | 37,500      |
| BORDER LAND          | 1,234,667      | 1,140,827            | 188,980         | 94,450        | 45,000      |
| BRANDON              | 1,001,800      | 3,006,400            | 553,800         | 796,100       | 342,500     |
| DSFM                 | 3,101,502      | 1,631,913            | 23,018          | 237,525       | 294,500     |
| EVERGREEN            | 898,484        | 967,019              | 71,555          | 6,800         | 87,500      |
| FLIN FLON            | 101,036        | 441,663              | 34,815          | 750           | 78,500      |
| FORT LA BOSSE        | 902,918        | 690,446              | 75,900          | 15,950        | 15,000      |
| FRONTIER             | 1,378,599      | 1,703,550            | 153,203         | 2,250         | 723,200     |
| GARDEN VALLEY        | 1,460,920      | 1,769,198            | 308,715         | 596,930       | 15,000      |
| HANOVER              | 2,614,165      | 3,263,730            | 517,220         | 582,200       | 97,500      |
| INTERLAKE            | 1,243,068      | 1,286,611            | 111,761         | 43,550        | 90,000      |
| KELSEY               | 276,932        | 974,265              | 44,715          | 6,500         | 142,500     |
| LAKESHORE            | 1,025,360      | 815,213              | 72,470          | 16,650        | 97,500      |
| LORD SELKIRK         | 1,742,549      | 2,464,280            | 424,600         | 22,400        | 292,000     |
| LOUIS RIEL           | 1,199,955      | 7,332,123            | 698,363         | 817,720       | 608,900     |
| MOUNTAIN VIEW        | 1,564,817      | 1,475,874            | 241,148         | 14,650        | 215,000     |
| MYSTERY LAKE         | 44,464         | 1,479,594            | 237,436         | 98,500        | 267,000     |
| PARK WEST            | 1,286,637      | 617,641              | 65,285          | 34,250        | 71,000      |
| PEMBINA TRAILS       | 845,574        | 6,661,045            | 323,263         | 1,058,250     | 270,000     |
| PINE CREEK           | 701,986        | 559,062              | 45,733          | 49,000        | 42,500      |
| PORTAGE LA PRAIRIE   | 813,897        | 1,624,724            | 168,300         | 112,925       | 228,500     |
| PRAIRIE ROSE         | 1,298,933      | 801,048              | 108,956         | 92,250        | 82,500      |
| PRAIRIE SPIRIT       | 1,418,232      | 816,475              | 80,246          | 131,075       | 37,500      |
| RED RIVER VALLEY     | 1,386,074      | 1,079,977            | 75,763          | 80,225        | 90,000      |
| RIVER EAST TRANSCONA | 1,682,756      | 8,238,892            | 992,063         | 659,250       | 682,500     |
| ROLLING RIVER        | 895,193        | 709,187              | 31,570          | 36,250        | 65,000      |
| SEINE RIVER          | 1,744,570      | 2,332,899            | 133,733         | 165,150       | 232,500     |
| SEVEN OAKS           | 1,123,169      | 6,488,887            | 379,446         | 952,350       | 341,500     |
| SOUTHWEST HORIZON    | 1,140,450      | 555,091              | 38,060          | 50,550        | 22,500      |
| ST. JAMES-ASSINIBOIA | 617,669        | 4,275,840            | 674,878         | 345,225       | 356,200     |
| SUNRISE              | 2,813,887      | 2,648,211            | 168,383         | 79,300        | 199,500     |
| SWAN VALLEY          | 1,049,923      | 914,345              | 209,770         | 3,800         | 140,000     |
| TURTLE MOUNTAIN      | 614,624        | 388,726              | 29,535          | 43,650        | 22,500      |
| TURTLE RIVER         | 812,556        | 576,823              | 25,933          | 12,800        | 90,000      |
| WESTERN              | 494,940        | 715,521              | 111,540         | 92,925        | 22,500      |
| WINNIPEG             | 1,426,065      | 15,983,985           | 1,698,180       | 3,104,845     | 2,070,000   |
| PROVINCE             | 42,614,564     | 87,043,673           | 9,179,607       | 10,617,495    | 8,515,800   |
| WHITESHELL           | 1,246          | 131,368              | 8,415           |               |             |
| MITT (formerly WTC)  |                |                      |                 |               |             |

(1) Includes vehicle support for school buses.

(2) Includes support for coordinators, clinicians and Level 2 and 3 pupils. Note: total special needs support is \$149,325,882 (Student Services, page 53 and Special Needs).

| PAGE | 4 OF | 5 |
|------|------|---|
|------|------|---|

|                      |           |             | EDUCATION        |                            |             |
|----------------------|-----------|-------------|------------------|----------------------------|-------------|
|                      |           | FUNDING O   | F SCHOOLS PROGR  | AM (CONT'D)                |             |
|                      |           | C           | ATEGORICAL SUPPO | DRT                        |             |
|                      | FRENCH    | EARLY       | EARLY            |                            | TOTAL       |
|                      | LANGUAGE  | CHILDHOOD   | LITERACY         | OTHER                      | CATEGORICAL |
| DIVISION / DISTRICT  | PROGRAMS  | DEVELOPMENT | INTERVENTION     | CATEGORICAL <sup>(1)</sup> | SUPPORT     |
| BEAUTIFUL PLAINS     | 4,400     | 18,744      | 56,430           | 228,846                    | 1,836,472   |
| BORDER LAND          | 28,700    | 26,761      | 71,307           | 406,055                    | 3,236,747   |
| BRANDON              | 194,400   | 139,500     | 383,200          | 366,000                    | 6,783,700   |
| DSFM                 | 1,438,500 | 92,223      | 253,422          | 623,434                    | 7,696,037   |
| EVERGREEN            | 7,150     | 17,510      | 52,839           | 154,515                    | 2,263,372   |
| FLIN FLON            | 21,950    | 11,730      | 37,397           | 717,636                    | 1,445,477   |
| FORT LA BOSSE        | 3,200     | 17,888      | 49,248           | 129,101                    | 1,899,651   |
| FRONTIER             | 350       | 47,313      | 192,719          | 2,639,089                  | 6,840,273   |
| GARDEN VALLEY        | 4,300     | 62,170      | 172,881          | 144,574                    | 4,534,688   |
| HANOVER              | 27,000    | 123,061     | 342,684          | 632,796                    | 8,200,356   |
| INTERLAKE            | 58,400    | 38,772      | 114,912          | 348,466                    | 3,335,540   |
| KELSEY               | 43,750    | 23,460      | 61,560           | 1,102,497                  | 2,676,179   |
| LAKESHORE            | 5,950     | 15,710      | 38,988           | 180,621                    | 2,268,462   |
| LORD SELKIRK         | 113,700   | 50,070      | 192,380          | 420,847                    | 5,722,826   |
| LOUIS RIEL           | 1,172,750 | 194,194     | 510,435          | 233,178                    | 12,767,618  |
| MOUNTAIN VIEW        | 70,700    | 43,547      | 189,633          | 190,130                    | 4,005,499   |
| MYSTERY LAKE         | 71,600    | 45,416      | 116,795          | 1,922,558                  | 4,283,363   |
| PARK WEST            | 7,550     | 17,510      | 52,839           | 188,418                    | 2,341,130   |
| PEMBINA TRAILS       | 633,600   | 153,895     | 435,024          | 203,554                    | 10,584,205  |
| PINE CREEK           | 3,650     | 13,920      | 41,553           | 170,203                    | 1,627,607   |
| PORTAGE LA PRAIRIE   | 74,100    | 56,120      | 132,867          | 171,771                    | 3,383,204   |
| PRAIRIE ROSE         | 41,700    | 34,931      | 104,652          | 345,978                    | 2,910,948   |
| PRAIRIE SPIRIT       | 27,700    | 28,037      | 83,106           | 394,208                    | 3,016,579   |
| RED RIVER VALLEY     | 78,400    | 27,940      | 77,976           | 318,613                    | 3,214,968   |
| RIVER EAST TRANSCONA | 708,500   | 190,643     | 655,598          | 710,232                    | 14,520,434  |
| ROLLING RIVER        | 4,050     | 24,153      | 66,177           | 268,724                    | 2,100,304   |
| SEINE RIVER          | 316,800   | 67,239      | 185,193          | 220,378                    | 5,398,462   |
| SEVEN OAKS           | 403,500   | 140,113     | 384,750          | 369,508                    | 10,583,223  |
| SOUTHWEST HORIZON    | 3,750     | 19,890      | 60,021           | 278,851                    | 2,169,163   |
| ST. JAMES-ASSINIBOIA | 337,700   | 114,759     | 441,729          | 244,353                    | 7,408,353   |
| SUNRISE              | 164,900   | 54,634      | 161,595          | 345,277                    | 6,635,687   |
| SWAN VALLEY          | 24,500    | 22,330      | 63,099           | 79,534                     | 2,507,301   |
| TURTLE MOUNTAIN      | 2,000     | 13,261      | 39,501           | 90,731                     | 1,244,528   |
| TURTLE RIVER         | 12,600    | 9,956       | 27,189           | 143,666                    | 1,711,523   |
| WESTERN              | 50,500    | 26,580      | 72,846           | 44,438                     | 1,631,790   |
| WINNIPEG             | 891,400   | 485,250     | 1,883,350        | 1,309,300                  | 28,852,375  |
| PROVINCE             | 7,053,700 | 2,469,230   | 7,805,895        | 16,338,080                 | 191,638,044 |
| WHITESHELL           | 700       | 5,843       | 2,565            | 29,726                     | 179,863     |
| MITT (formerly WTC)  |           |             |                  |                            |             |

(1) All other categorical support not shown elsewhere (eg. Aboriginal and International Languages, Northern Allowance, etc.).

|                      | EDUCATION<br>FUNDING OF SCHOOLS PROGRAM (CONT'D) |                        |                          |                        |               |  |  |
|----------------------|--|------------------------|--------------------------|------------------------|---------------|--|--|
|                      | _  | ADDITIONAL             | F SCHOOLS PROGR          | OTHER                  | TOTAL FUNDING |  |  |
|                      | EQUALIZATION                                     | EQUALIZATION           | FORMULA                  | PROGRAM                | OF SCHOOLS    |  |  |
| DIVISION / DISTRICT  | SUPPORT <sup>(1)</sup>                           | SUPPORT <sup>(2)</sup> | GUARANTEE <sup>(3)</sup> | SUPPORT <sup>(4)</sup> | PROGRAM       |  |  |
| BEAUTIFUL PLAINS     | 1,802,304  |                        |                          | 92,180                 | 8,748,042     |  |  |
| BORDER LAND          | 5,230,855  | 1,575                  |                          | 143,720                | 15,659,023    |  |  |
| BRANDON              | 13,469,500                                       |                        |                          | 296,900                | 44,504,000    |  |  |
| DSFM                 | 9,242,782  |                        |                          | 234,960                | 33,385,705    |  |  |
| EVERGREEN            |  |                        | 943,111                  | 84,260                 | 8,262,919     |  |  |
| FLIN FLON            | 3,432,112  | 208,582                |                          | 56,720                 | 8,200,464     |  |  |
| FORT LA BOSSE        |  |                        | 983,943                  | 103,160                | 7,435,566     |  |  |
| FRONTIER             | 12,989,854                                       | 4,758,592              |                          | 379,100                | 36,714,485    |  |  |
| GARDEN VALLEY        | 9,730,776  |                        |                          | 123,580                | 27,146,089    |  |  |
| HANOVER              | 15,121,577                                       |                        |                          | 262,680                | 45,727,251    |  |  |
| INTERLAKE            | 4,085,554  |                        | 446,081                  | 159,060                | 17,173,769    |  |  |
| KELSEY               | 4,503,342  | 970,692                |                          | 81,450                 | 13,366,091    |  |  |
| LAKESHORE            | 2,823,942  | 419,953                |                          | 100,620                | 9,602,798     |  |  |
| LORD SELKIRK         | 4,695,659  |                        | 363,377                  | 259,320                | 24,011,852    |  |  |
| LOUIS RIEL           | 12,018,066                                       |                        | 4,025,197                | 571,620                | 71,459,829    |  |  |
| MOUNTAIN VIEW        | 6,288,530  | 719,357                |                          | 295,940                | 21,996,421    |  |  |
| MYSTERY LAKE         | 9,714,882  | 3,841,201              | 70,433                   | 121,300                | 26,615,493    |  |  |
| PARK WEST            | 1,770,618  |                        | 668,490                  | 139,140                | 10,728,551    |  |  |
| PEMBINA TRAILS       | 107,345  |                        | 6,435,620                | 422,480                | 54,037,109    |  |  |
| PINE CREEK           | 1,833,231  |                        | 61,265                   | 92,740                 | 7,554,228     |  |  |
| PORTAGE LA PRAIRIE   | 4,717,354  |                        |                          | 172,780                | 18,297,737    |  |  |
| PRAIRIE ROSE         | 2,100,873  |                        | 34,220                   | 156,220                | 12,426,195    |  |  |
| PRAIRIE SPIRIT       | 2,421,795  |                        | 780,806                  | 193,160                | 14,145,601    |  |  |
| RED RIVER VALLEY     | 2,027,379  |                        | 30,514                   | 126,920                | 12,407,625    |  |  |
| RIVER EAST TRANSCONA | 20,137,365                                       | 3,036,165              | 3,709,147                | 705,780                | 89,459,820    |  |  |
| ROLLING RIVER        | 1,176,319  |                        | 1,090,566                | 132,240                | 10,178,909    |  |  |
| SEINE RIVER          | 7,805,589  |                        |                          | 148,900                | 25,705,697    |  |  |
| SEVEN OAKS           | 21,252,217                                       | 4,111,702              |                          | 324,880                | 66,983,240    |  |  |
| SOUTHWEST HORIZON    |  |                        | 1,282,187                | 111,760                | 9,162,415     |  |  |
| ST. JAMES-ASSINIBOIA | 1,055,747  |                        | 5,041,405                | 491,460                | 38,848,015    |  |  |
| SUNRISE              | 3,963,936  |                        | 720,519                  | 225,180                | 25,668,340    |  |  |
| SWAN VALLEY          | 3,455,751  | 557,431                |                          | 145,380                | 11,721,785    |  |  |
| TURTLE MOUNTAIN      | 1,007,929  |                        | 287,452                  | 61,320                 | 6,036,108     |  |  |
| TURTLE RIVER         | 2,121,633  | 434,059                |                          | 70,960                 | 7,234,543     |  |  |
| WESTERN              | 3,044,712  | - ,                    |                          | 46,800                 | 9,536,000     |  |  |
| WINNIPEG             | 45,661,508                                       | 4,863,665              |                          | 1,369,980              | 179,257,700   |  |  |
| PROVINCE             | 240,811,036                                      | 23,922,974             | 26,974,333               | 8,504,650              | 1,029,399,415 |  |  |
| WHITESHELL           |  |                        | 145,494                  |                        | 931,141       |  |  |
| MITT (formerly WTC)  |  |                        |                          | 97,096                 | 97,096        |  |  |

(1) Equalization is provided to recognize the varying ability of school divisions to meet the cost of unsupported program requirements through the property tax base of the school division.

(2) Additional Equalization is provided to specifically assist school divisions or districts that have both higher than average tax effort and lower than average assessment per pupil. Please see 2014/15 Funding of Schools Booklet for more information.

(3) Formula Guarantee is provided to ensure that every school division receives at least the same level of funding as provided in 2013/14.

(4) Includes School Buildings "D" Support, Technology Education Equipment and other minor capital support.

|                      | ADMINISTRATION EXPENSES <sup>(1)</sup> 2014/2015 BUDGET PAGE 1 0F |   |                                      |   |   |                             |  |  |  |  |
|----------------------|---|---|--------------------------------------|---|---|-----------------------------|--|--|--|--|
|                      | TOTAL DEFINED ADMINISTRATION EXPENSES                             |   |                                      |   |   |                             |  |  |  |  |
| DIVISION / DISTRICT  | DIVISIONAL<br>FUNCTION 500<br>(2)                                 | CURRICULUM<br>CONSULTING /<br>DEVELOPMENT<br>PROGRAM 605<br>(3) | TRANSPORTATION<br>PROGRAM 710<br>(4) | OPERATIONS &<br>MAINTENANCE<br>PROGRAM 810<br>(5) | LESS: LIABILITY<br>INSURANCE<br>& ADMIN.<br>PORTION OF<br>SELF-FUNDED<br>EXPENSES | TOTAL<br>ADMIN.<br>EXPENSES |  |  |  |  |
| BEAUTIFUL PLAINS     | 639,490   |   | 61,450                               | 61,430  | (19,700)  | 742,670                     |  |  |  |  |
| BORDER LAND          | 1,066,895   |   | 83,863                               | 85,721  | (32,117)  | 1,204,362                   |  |  |  |  |
| BRANDON              | 2,857,600   |   | 190,400                              | 236,800   | (73,200)  | 3,211,600                   |  |  |  |  |
| DSFM                 |   |   |                                      |   |   |                             |  |  |  |  |
| EVERGREEN            | 772,700   |   | 63,250                               | 77,250  | (25,000)  | 888,200                     |  |  |  |  |
| FLIN FLON            | 681,177   |   |                                      | 63,337  | (20,000)  | 724,514                     |  |  |  |  |
| FORT LA BOSSE        | 756,067   |   | 42,693                               | 62,790  | (25,100)  | 836,450                     |  |  |  |  |
| FRONTIER             |   |   |                                      |   |   |                             |  |  |  |  |
| GARDEN VALLEY        | 1,505,570   |   | 167,400                              | 173,925   | (32,000)  | 1,814,895                   |  |  |  |  |
| HANOVER              | 2,213,400   | 31,300  | 240,600                              | 273,600   | (61,200)  | 2,697,700                   |  |  |  |  |
| INTERLAKE            | 1,320,000   |   | 158,000                              | 115,000   | (33,000)  | 1,560,000                   |  |  |  |  |
| KELSEY               | 808,245   | 21,850  | 60,440                               | 93,590  | (33,500)  | 950,625                     |  |  |  |  |
| LAKESHORE            | 608,100   |   | 67,700                               | 63,000  | (23,000)  | 715,800                     |  |  |  |  |
| LORD SELKIRK         | 1,927,780   |   | 170,275                              | 235,755   | (50,000)  | 2,283,810                   |  |  |  |  |
| LOUIS RIEL           | 5,490,436   |   | 249,679                              | 595,024   | (499,062)   | 5,836,077                   |  |  |  |  |
| MOUNTAIN VIEW        | 1,317,772   | 15,898  | 171,237                              | 159,519   | (29,000)  | 1,635,426                   |  |  |  |  |
| MYSTERY LAKE         | 1,734,031   |   |                                      | 201,013   | (70,000)  | 1,865,044                   |  |  |  |  |
| PARK WEST            | 1,138,134   |   | 67,751                               | 54,164  | (26,000)  | 1,234,049                   |  |  |  |  |
| PEMBINA TRAILS       | 4,915,955   | 354,159   | 178,099                              | 950,426   | (944,035)   | 5,454,604                   |  |  |  |  |
| PINE CREEK           | 508,470   |   | 61,720                               | 62,843  | (21,500)  | 611,533                     |  |  |  |  |
| PORTAGE LA PRAIRIE   | 1,205,526   |   | 90,450                               | 104,686   | (40,000)  | 1,360,662                   |  |  |  |  |
| PRAIRIE ROSE         | 1,043,595   |   | 89,525                               | 83,375  | (21,500)  | 1,194,995                   |  |  |  |  |
| PRAIRIE SPIRIT       | 898,500   |   | 103,100                              | 105,800   | (35,000)  | 1,072,400                   |  |  |  |  |
| RED RIVER VALLEY     | 1,029,764   | 6,778   | 91,830                               | 64,844  | (37,500)  | 1,155,716                   |  |  |  |  |
| RIVER EAST TRANSCONA | 5,028,700   | 369,000   | 357,600                              | 820,350   | (60,000)  | 6,515,650                   |  |  |  |  |
| ROLLING RIVER        | 916,195   | 18,630  | 50,625                               | 53,250  | (30,000)  | 1,008,700                   |  |  |  |  |
| SEINE RIVER          | 1,513,956   | 49,789  | 166,345                              | 112,940   | (37,000)  | 1,806,030                   |  |  |  |  |
| SEVEN OAKS           | 3,616,840   | 79,330  | 286,110                              | 566,420   | (68,000)  | 4,480,700                   |  |  |  |  |
| SOUTHWEST HORIZON    | 831,580   |   | 72,600                               | 77,300  | (27,800)  | 953,680                     |  |  |  |  |
| ST. JAMES-ASSINIBOIA | 3,564,313   |   | 127,421                              | 457,413   | (313,626)   | 3,835,521                   |  |  |  |  |
| SUNRISE              | 1,988,157   | 41,210  | 291,566                              | 160,524   | (55,000)  | 2,426,457                   |  |  |  |  |
| SWAN VALLEY          | 814,911   |   | 94,480                               | 52,454  | (30,553)  | 931,292                     |  |  |  |  |
| TURTLE MOUNTAIN      | 531,020   |   | 7,973                                | 15,665  | (18,600)  | 536,058                     |  |  |  |  |
| TURTLE RIVER         | 392,391   |   | 30,629                               | 30,629  | (14,000)  | 439,649                     |  |  |  |  |
| WESTERN              | 696,911   |   | 47,227                               | 51,827  | (16,500)  | 779,465                     |  |  |  |  |
| WINNIPEG             | 10,417,500  | 237,200   | 274,000                              | 1,050,500   |   | 11,979,200                  |  |  |  |  |
| PROVINCE             | 64,751,681  | 1,225,144   | 4,216,038                            | 7,373,164   | (2,822,493)   | 74,743,534                  |  |  |  |  |
| WHITESHELL           | 147,606   |   |                                      | 12,520  | (10,850)  | 149,276                     |  |  |  |  |
| MITT (formerly WTC)  |   |   |                                      |   |   |                             |  |  |  |  |

<sup>(1)</sup> Effective with fiscal year 2003/2004, school divisions are required to limit the proportion of the budget spent on administration expenses in defined categories to 4% (urban school divisions), 4.5% (rural school divisions) and 5.0% (northern school divisions). Frontier School Division, DSFM and the Manitoba Institute of Trades and Technology are exempt from these limits and are not reflected in the above totals. The defined administration categories exclude administration at the school level (Function 100 - Regular Instruction, Program 110) and special needs administration (Function 200 - Student Support Services, Program 210). This appendix provides an analysis of the defined administration expenses as a percentage of the adjusted operating expense base. Expenses shown for Function 500 or Program 710 may differ from corresponding amounts shown elsewhere in this report owing to the inclusion of operating transfers for the purpose of calculating administration costs.

<sup>(2)</sup> For a definition of Divisional Administration, see expense definitions, page iii.

<sup>(3)</sup> Administration, supervision and coordination of Curriculum Consulting and Development (Function 600, Program 605).

<sup>(4)</sup> Administration of Pupil Transportation. For a definition of Transportation of Pupils, see expense definitions, page iii.

<sup>(5)</sup> Administration of Operations and Maintenance. For a definition of Operations and Maintenance, see expense definitions, page iii.

### ADMINISTRATION EXPENSES 2014/2015 BUDGET

PAGE 2 0F 2

|                      | CALCULATION OF EXPENDITURE BASE AND ADMINISTRATION PERCENTAGE |                                    |  |                                 |   |   |  |  |  |  |
|----------------------|---|------------------------------------|--|---------------------------------|---|---|--|--|--|--|
| DIVISION / DISTRICT  | TOTAL<br>OPERATING<br>EXPENSES<br>(from page 3)               | PLUS<br>TRANSFERS<br>TO<br>CAPITAL | LESS ADULT<br>LEARNING<br>CENTRES<br>FUNCTION 300 <sup>(1)</sup> | ADJUSTED<br>EXPENDITURE<br>BASE | TOTAL<br>ADMIN.<br>EXPENSES<br>(from page 57) | TOTAL<br>ADMIN.<br>EXPENSES<br>AS % OF<br>EXPENDITURE<br>BASE |  |  |  |  |
| BEAUTIFUL PLAINS     | 17,441,454  | 135,000                            |  | 17,576,454                      | 742,670                                       | 4.2   |  |  |  |  |
| BORDER LAND          | 31,793,145  | 286,436                            | (532,399)  | 31,547,182                      | 1,204,362                                     | 3.8   |  |  |  |  |
| BRANDON              | 89,398,700  | 254,500                            |  | 89,653,200                      | 3,211,600                                     | 3.6   |  |  |  |  |
| DSFM                 |   |                                    |  |                                 |   | N/A   |  |  |  |  |
| EVERGREEN            | 19,876,602  | 335,497                            |  | 20,212,099                      | 888,200                                       | 4.4   |  |  |  |  |
| FLIN FLON            | 13,481,584  | 240,000                            | (97,942)   | 13,623,642                      | 724,514                                       | 5.3   |  |  |  |  |
| FORT LA BOSSE        | 17,308,806  | 200,000                            | (- ))  | 17,508,806                      | 836,450                                       | 4.8   |  |  |  |  |
| FRONTIER             | ,,  |                                    |  | ,,                              |   | N/A   |  |  |  |  |
| GARDEN VALLEY        | 43,747,720  | 1,246,900                          |  | 44,994,620                      | 1,814,895                                     | 4.0   |  |  |  |  |
| HANOVER              | 76,784,400  | 1,839,700                          |  | 78,624,100                      | 2,697,700                                     | 3.4   |  |  |  |  |
| INTERLAKE            | 34,826,000  | 250,000                            |  | 35,076,000                      | 1,560,000                                     | 4.4   |  |  |  |  |
| KELSEY               | 19,421,049  | 165,000                            | (613,290)  | 18,972,759                      | 950,625                                       | 5.0   |  |  |  |  |
| LAKESHORE            | 16,329,980  | 200,000                            | (230,000)  | 16,299,980                      | 715,800                                       | 4.4   |  |  |  |  |
| LORD SELKIRK         | 54,564,177  | 485,035                            | (329,670)  | 54,719,542                      | 2,283,810                                     | 4.2   |  |  |  |  |
| LOUIS RIEL           | 160,190,478   | 1,022,055                          |  | 161,212,533                     | 5,836,077                                     | 3.6   |  |  |  |  |
| MOUNTAIN VIEW        | 38,926,248  | 812,972                            |  | 39,739,220                      | 1,635,426                                     | 4.1   |  |  |  |  |
| MYSTERY LAKE         | 39,101,597  | 564,900                            |  | 39,666,497                      | 1,865,044                                     | 4.7   |  |  |  |  |
| PARK WEST            | 27,473,889  | 54,000                             | (148,774)  | 27,379,115                      | 1,234,049                                     | 4.5   |  |  |  |  |
| PEMBINA TRAILS       | 149,097,748   | 1,143,500                          |  | 150,241,248                     | 5,454,604                                     | 3.6   |  |  |  |  |
| PINE CREEK           | 13,425,105  | 180,000                            |  | 13,605,105                      | 611,533                                       | 4.5   |  |  |  |  |
| PORTAGE LA PRAIRIE   | 35,025,654  | 586,000                            |  | 35,611,654                      | 1,360,662                                     | 3.8   |  |  |  |  |
| PRAIRIE ROSE         | 26,821,678  | 375,100                            | (258,875)  | 26,937,903                      | 1,194,995                                     | 4.4   |  |  |  |  |
| PRAIRIE SPIRIT       | 27,228,724  | 805,025                            |  | 28,033,749                      | 1,072,400                                     | 3.8   |  |  |  |  |
| RED RIVER VALLEY     | 26,704,400  | 362,374                            |  | 27,066,774                      | 1,155,716                                     | 4.3   |  |  |  |  |
| RIVER EAST TRANSCONA | 170,490,990   | 1,655,000                          |  | 172,145,990                     | 6,515,650                                     | 3.8   |  |  |  |  |
| ROLLING RIVER        | 22,399,325  | 340,000                            |  | 22,739,325                      | 1,008,700                                     | 4.4   |  |  |  |  |
| SEINE RIVER          | 45,264,000  | 758,000                            |  | 46,022,000                      | 1,806,030                                     | 3.9   |  |  |  |  |
| SEVEN OAKS           | 123,468,155   | 2,038,725                          | (701,730)  | 124,805,150                     | 4,480,700                                     | 3.6   |  |  |  |  |
| SOUTHWEST HORIZON    | 20,965,072  | 343,500                            |  | 21,308,572                      | 953,680                                       | 4.5   |  |  |  |  |
| ST. JAMES-ASSINIBOIA | 99,746,453  | 1,070,830                          |  | 100,817,283                     | 3,835,521                                     | 3.8   |  |  |  |  |
| SUNRISE              | 60,063,654  | 1,075,652                          | (980,175)  | 60,159,131                      | 2,426,457                                     | 4.0   |  |  |  |  |
| SWAN VALLEY          | 20,363,424  | 198,000                            | ,  | 20,561,424                      | 931,292                                       | 4.5   |  |  |  |  |
| TURTLE MOUNTAIN      | 12,469,845  | 212,000                            | (218,669)  | 12,463,176                      | 536,058                                       | 4.3   |  |  |  |  |
| TURTLE RIVER         | 10,954,447  | 100,000                            | ,  | 11,054,447                      | 439,649                                       | 4.0   |  |  |  |  |
| WESTERN              | 17,707,218  | 525,200                            | (385,499)  | 17,846,919                      | 779,465                                       | 4.4   |  |  |  |  |
| WINNIPEG             | 372,129,000   | 1,912,400                          | (756,700)  |                                 |   | 3.2   |  |  |  |  |
| PROVINCE             | 1,954,990,721   | 21,773,301                         | (5,253,723)  | 1,971,510,299                   | 74,743,534                                    | 3.8   |  |  |  |  |
| WHITESHELL           | 3,374,968   | 45,500                             |  | 3,420,468                       | 149,276                                       | 4.4   |  |  |  |  |
| MITT (formerly WTC)  |   |                                    |  |                                 |   | N/A   |  |  |  |  |

(1) For a definition of Adult Learning Centres, see expense definitions, page iii. Expenditures shown here may differ from those shown for Adult Learning Centres on page 15 owing to the inclusion of operating transfers for the purpose of calculating administration costs.

### FULL TIME EQUIVALENT (FTE) PERSONNEL EMPLOYED<sup>(1)</sup> 2014/2015 BUDGET

|                      | EXECUTIVE,<br>MANAGERIAL<br>AND | INSTRUCTIONAL |         | TECHNICAL,<br>SPECIALIZED | SECRETARIAL<br>CLERICAL |                          |                   |          |
|----------------------|---------------------------------|---------------|---------|---------------------------|-------------------------|--------------------------|-------------------|----------|
| DIVISION/DISTRICT    | SUPERVISORY                     | TEACHING      | OTHER   | AND SERVICE               | AND OTHER               | CLINICIAN <sup>(2)</sup> | IT <sup>(3)</sup> | TOTAL    |
| BEAUTIFUL PLAINS     | 10.1                            | 107.6         | 50.3    | 39.5                      | 9.0                     | 2.0                      | 2.3               | 220.7    |
| BORDER LAND          | 19.7                            | 172.2         | 104.4   | 69.6                      | 23.2                    | 5.4                      | 4.6               | 399.1    |
| BRANDON              | 44.8                            | 596.9         | 280.2   | 122.8                     | 46.9                    | 20.0                     | 7.0               | 1,118.5  |
| DSFM                 | 52.8                            | 394.1         | 236.6   | 60.6                      | 54.3                    | 13.3                     | 7.0               | 818.7    |
| EVERGREEN            | 13.7                            | 102.4         | 61.6    | 36.6                      | 13.5                    | 2.1                      | 2.0               | 231.8    |
| FLIN FLON            | 9.7                             | 70.9          | 37.0    | 24.8                      | 9.4                     | 1.8                      | 2.0               | 155.6    |
| FORT LA BOSSE        | 11.0                            | 93.8          | 58.1    | 49.9                      | 12.5                    | 2.5                      | 3.0               | 230.8    |
| FRONTIER             | 69.7                            | 473.5         | 430.1   | 278.0                     | 65.5                    | 11.3                     | 10.3              | 1,338.4  |
| GARDEN VALLEY        | 21.3                            | 269.4         | 150.3   | 107.4                     | 19.5                    | 10.8                     | 8.0               | 586.6    |
| HANOVER              | 47.1                            | 470.6         | 189.3   | 202.5                     | 77.5                    | 13.3                     | 10.3              | 1,010.7  |
| INTERLAKE            | 23.0                            | 211.6         | 110.8   | 76.5                      | 23.1                    | 6.8                      | 7.0               | 458.7    |
| KELSEY               | 10.0                            | 116.7         | 56.3    | 32.5                      | 15.5                    | 2.0                      | 2.0               | 234.8    |
| LAKESHORE            | 10.8                            | 91.8          | 77.5    | 35.7                      | 10.0                    | 3.5                      | 2.0               | 231.2    |
| LORD SELKIRK         | 28.0                            | 310.1         | 186.4   | 124.9                     | 31.5                    | 11.5                     | 9.0               | 701.4    |
| LOUIS RIEL           | 81.0                            | 918.1         | 506.2   | 169.0                     | 117.0                   | 33.2                     | 17.0              | 1,841.4  |
| MOUNTAIN VIEW        | 27.7                            | 213.8         | 143.4   | 115.8                     | 25.4                    | 6.1                      | 6.0               | 538.1    |
| MYSTERY LAKE         | 19.6                            | 226.9         | 96.0    | 37.0                      | 26.0                    | 10.9                     | 6.0               | 422.4    |
| PARK WEST            | 15.8                            | 158.0         | 93.8    | 55.0                      | 19.1                    | 4.3                      | 4.5               | 350.5    |
| PEMBINA TRAILS       | 73.1                            | 825.1         | 498.9   | 173.4                     | 109.6                   | 28.4                     | 19.0              | 1,727.3  |
| PINE CREEK           | 10.4                            | 75.6          | 35.1    | 37.5                      | 9.0                     | 3.5                      | 3.0               | 173.9    |
| PORTAGE LA PRAIRIE   | 20.7                            | 226.5         | 142.6   | 69.9                      | 20.1                    | 7.8                      | 6.1               | 493.8    |
| PRAIRIE ROSE         | 15.0                            | 159.8         | 100.3   | 64.0                      | 19.1                    | 3.2                      | 5.0               | 366.3    |
| PRAIRIE SPIRIT       | 20.0                            | 138.4         | 88.6    | 97.7                      | 19.4                    | 5.0                      | 5.0               | 374.1    |
| RED RIVER VALLEY     | 15.7                            | 146.4         | 77.3    | 80.2                      | 19.8                    | 4.5                      | 3.2               | 346.9    |
| RIVER EAST TRANSCONA | 92.5                            | 1,046.4       | 468.4   | 272.4                     | 118.6                   | 27.1                     | 16.5              | 2,041.9  |
| ROLLING RIVER        | 13.9                            | 124.1         | 73.8    | 62.2                      | 14.8                    | 2.5                      | 2.4               | 293.7    |
| SEINE RIVER          | 28.0                            | 264.5         | 136.3   | 122.0                     | 28.5                    | 9.5                      | 4.0               | 592.8    |
| SEVEN OAKS           | 67.0                            | 706.1         | 313.4   | 134.0                     | 71.0                    | 20.0                     | 9.0               | 1,320.6  |
| SOUTHWEST HORIZON    | 11.6                            | 116.5         | 63.5    | 58.6                      | 14.5                    | 2.3                      | 3.5               | 270.4    |
| ST. JAMES-ASSINIBOIA | 58.1                            | 546.0         | 324.2   | 102.0                     | 90.2                    | 24.5                     | 13.0              | 1,157.9  |
| SUNRISE              | 27.0                            | 325.7         | 156.8   | 139.1                     | 40.8                    | 10.2                     | 6.5               | 706.0    |
| SWAN VALLEY          | 11.3                            | 104.7         | 74.1    | 61.4                      | 19.1                    | 3.2                      | 3.0               | 276.8    |
| TURTLE MOUNTAIN      | 6.7                             | 72.8          | 39.7    | 33.6                      | 7.0                     | 3.0                      | 1.0               | 163.9    |
| TURTLE RIVER         | 5.5                             | 58.5          | 50.0    | 44.9                      | 7.3                     | 1.5                      | 2.0               | 169.7    |
| WESTERN              | 10.0                            | 109.5         | 71.7    | 35.4                      | 9.6                     | 2.4                      | 3.0               | 241.5    |
| WINNIPEG             | 138.7                           | 2,083.7       | 1,123.1 | 579.2                     | 276.3                   | 85.5                     | 17.0              | 4,303.5  |
| PROVINCE             | 1,140.3                         | 12,128.5      | 6,705.8 | 3,805.6                   | 1,493.2                 | 404.7                    | 232.1             | 25,910.2 |
| WHITESHELL           | 2.0                             | 20.7          | 9.0     | 4.7                       | 3.2                     | 0.3                      |                   | 39.8     |
| MITT (formerly WTC)  | 9.7                             | 30.5          | 5.8     | 21.8                      | 12.1                    |                          | 4.0               | 83.9     |

(1) Excludes personnel in Function 300 (Adult Learning Centres) and Function 400 (Community Education and Services) who do not provide educational services to K-12 pupils.

(2) Includes clinicians contracted/outsourced/private or employed by other divisions on a full time equivalent basis.

(3) Information Technology.

### DIRECT SUPPORT TO PUPILS 2013/14 AND 2014/15 BUDGET

|                      |               | DIRECT SUPPORT<br>TO PUPILS |                              |         |        |        |
|----------------------|---------------|-----------------------------|------------------------------|---------|--------|--------|
|                      | FU            | NCTIONS 10                  | 0 + 200 + 600 <sup>(1)</sup> |         | PER P  | UPIL   |
| DIVISION / DISTRICT  | 2013/14       | 2013/14                     | 2014/15                      |         |        |        |
|                      |               | Expense                     | 2014/15                      | Expense |        |        |
| BEAUTIFUL PLAINS     | 12,861,856    | 76.9                        | 13,321,367                   | 76.8    | 8,398  | 8,614  |
| BORDER LAND          | 23,187,192    | 76.3                        | 23,475,454                   | 76.0    | 10,178 | 10,736 |
| BRANDON              | 72,466,700    | 84.2                        | 74,830,300                   | 84.1    | 8,964  | 9,215  |
| DSFM                 | 53,754,971    | 72.9                        | 57,432,904                   | 73.2    | 10,308 | 10,806 |
| EVERGREEN            | 14,600,346    | 74.9                        | 14,779,302                   | 74.8    | 9,605  | 10,175 |
| FLIN FLON            | 9,746,695     | 75.1                        | 10,044,982                   | 75.1    | 9,796  | 10,442 |
| FORT LA BOSSE        | 12,016,669    | 73.9                        | 12,605,128                   | 74.6    | 9,240  | 9,424  |
| FRONTIER             | 76,065,928    | 66.1                        | 78,569,830                   | 65.8    | 12,205 | 12,733 |
| GARDEN VALLEY        | 34,686,650    | 80.0                        | 34,391,800                   | 79.3    | 8,241  | 8,430  |
| HANOVER              | 56,168,600    | 79.2                        | 58,933,900                   | 78.0    | 7,450  | 7,797  |
| INTERLAKE            | 26,287,047    | 77.8                        | 26,723,104                   | 78.0    | 9,772  | 10,050 |
| KELSEY               | 14,897,557    | 78.2                        | 14,278,239                   | 76.3    | 9,202  | 9,147  |
| LAKESHORE            | 11,699,208    | 75.4                        | 11,893,108                   | 75.3    | 9,898  | 10,364 |
| LORD SELKIRK         | 41,043,640    | 78.9                        | 42,068,257                   | 78.5    | 9,780  | 10,390 |
| LOUIS RIEL           | 126,526,813   | 82.2                        | 129,299,278                  | 81.8    | 9,164  | 9,407  |
| MOUNTAIN VIEW        | 28,396,888    | 75.0                        | 28,803,278                   | 74.2    | 9,194  | 9,327  |
| MYSTERY LAKE         | 30,719,523    | 79.9                        | 31,280,736                   | 80.1    | 11,167 | 10,824 |
| PARK WEST            | 19,231,300    | 74.4                        | 20,401,435                   | 75.3    | 9,737  | 10,291 |
| PEMBINA TRAILS       | 114,627,279   | 81.1                        | 118,713,323                  | 81.1    | 9,483  | 9,843  |
| PINE CREEK           | 9,986,008     | 74.3                        | 9,976,819                    | 74.5    | 9,333  | 9,729  |
| PORTAGE LA PRAIRIE   | 27,053,894    | 80.6                        | 28,028,336                   | 80.3    | 8,481  | 8,784  |
| PRAIRIE ROSE         | 19,070,123    | 75.5                        | 19,985,513                   | 75.9    | 9,323  | 9,501  |
| PRAIRIE SPIRIT       | 19,278,700    | 73.5                        | 19,949,024                   | 73.7    | 9,516  | 10,007 |
| RED RIVER VALLEY     | 18,821,036    | 73.8                        | 19,377,761                   | 73.8    | 9,343  | 9,760  |
| RIVER EAST TRANSCONA | 135,397,508   | 81.1                        | 137,605,117                  | 81.0    | 8,577  | 8,879  |
| ROLLING RIVER        | 16,107,550    | 74.8                        | 16,523,205                   | 74.8    | 9,596  | 10,023 |
| SEINE RIVER          | 32,051,721    | 77.2                        | 34,784,930                   | 78.1    | 8,596  | 8,888  |
| SEVEN OAKS           | 93,931,460    | 81.5                        | 97,875,065                   | 81.7    | 8,902  | 9,125  |
| SOUTHWEST HORIZON    | 14,885,190    | 73.1                        | 15,157,632                   | 73.3    | 9,403  | 9,776  |
| ST. JAMES-ASSINIBOIA | 79,090,429    | 82.2                        | 80,864,387                   | 82.4    | 9,908  | 10,183 |
| SUNRISE              | 43,608,811    | 77.3                        | 44,432,423                   | 76.4    | 9,806  | 10,131 |
| SWAN VALLEY          | 15,001,209    | 75.2                        | 15,025,956                   | 74.6    | 10,723 | 10,721 |
| TURTLE MOUNTAIN      | 8,956,880     | 76.6                        | 9,373,677                    | 76.8    | 9,277  | 9,764  |
| TURTLE RIVER         | 7,763,381     | 73.7                        | 7,899,528                    | 73.5    | 10,310 | 11,253 |
| WESTERN              | 13,163,639    | 79.8                        | 13,636,042                   | 79.6    | 7,812  | 8,112  |
| WINNIPEG             | 283,694,700   | 80.8                        | 290,999,900                  | 80.9    | 9,351  | 9,624  |
| PROVINCE             | 1,616,847,101 | 78.7                        | 1,663,341,040                | 78.6    | 9,316  | 9,623  |

(1) Total of Regular Instruction, Student Support Services and Instructional and Other Support Services. See pages 15 and 16 for details.

# STATISTICAL SUMMARY 2013/14 AND 2014/15 BUDGET

|                      | OPER        | ATING               |                  |                        | ASSES        | SMENT               |              |                     |
|----------------------|-------------|---------------------|------------------|------------------------|--------------|---------------------|--------------|---------------------|
| _                    | EXPENDITURE |                     | PUPIL / EDUCATOR |                        | PER RESIDENT |                     | SPECIAL LEVY |                     |
|                      | PER PI      | JPIL <sup>(1)</sup> | RATIO            |                        | PUPIL        |                     | MILL RATE    |                     |
| DIVISION / DISTRICT  | 2013/14     | 2014/15             | 2013/14          | 2014/15 <sup>(2)</sup> | 2013         | 2014 <sup>(3)</sup> | 2013         | 2014 <sup>(4)</sup> |
| BEAUTIFUL PLAINS     | 10,927      | 11,220              | 13.4             | 13.5                   | 334,342      | 387,567             | 14.8         | 13.2                |
| BORDER LAND          | 13,345      | 14,122              | 12.0             | 11.6                   | 266,111      | 312,187             | 18.1         | 16.8                |
| BRANDON              | 10,647      | 10,956              | 12.6             | 12.9                   | 293,505      | 330,782             | 16.6         | 15.5                |
| DSFM                 | 14,147      | 14,766              | 12.5             | 12.2                   | 332,958      | 380,178             |              |                     |
| EVERGREEN            | 12,824      | 13,602              | 13.2             | 12.9                   | 523,644      | 556,723             | 11.5         | 11.4                |
| FLIN FLON            | 13,051      | 13,900              | 12.8             | 12.4                   | 161,798      | 171,478             | 18.0         | 19.8                |
| FORT LA BOSSE        | 12,495      | 12,641              | 13.1             | 13.1                   | 500,514      | 633,237             | 11.8         | 9.8                 |
| FRONTIER             | 18,451      | 19,364              | 12.2             | 12.0                   | 74,270       | 84,926              | 16.5         | 15.4                |
| GARDEN VALLEY        | 10,296      | 10,632              | 14.7             | 14.3                   | 191,134      | 219,557             | 19.8         | 18.0                |
| HANOVER              | 9,411       | 9,998               | 15.2             | 15.0                   | 200,904      | 228,578             | 16.8         | 15.6                |
| INTERLAKE            | 12,568      | 12,877              | 11.9             | 11.6                   | 326,227      | 377,069             | 15.0         | 14.0                |
| KELSEY               | 11,759      | 11,983              | 13.2             | 12.6                   | 117,688      | 138,197             | 22.4         | 20.0                |
| LAKESHORE            | 13,124      | 13,757              | 11.9             | 11.5                   | 192,446      | 221,961             | 20.0         | 18.7                |
| LORD SELKIRK         | 12,394      | 13,236              | 12.7             | 12.2                   | 378,175      | 418,643             | 14.5         | 14.1                |
| LOUIS RIEL           | 11,144      | 11,493              | 14.0             | 14.0                   | 386,366      | 434,934             | 13.3         | 12.5                |
| MOUNTAIN VIEW        | 12,253      | 12,565              | 13.2             | 13.2                   | 239,324      | 288,425             | 19.1         | 16.5                |
| MYSTERY LAKE         | 13,969      | 13,511              | 11.3             | 11.9                   | 176,303      | 186,626             | 18.6         | 17.7                |
| PARK WEST            | 13,089      | 13,675              | 11.9             | 11.7                   | 328,910      | 407,336             | 15.2         | 12.8                |
| PEMBINA TRAILS       | 11,700      | 12,144              | 13.9             | 13.7                   | 477,417      | 551,535             | 13.2         | 12.1                |
| PINE CREEK           | 12,563      | 13,054              | 12.6             | 12.3                   | 281,298      | 343,756             | 17.1         | 14.1                |
| PORTAGE LA PRAIRIE   | 10,526      | 10,943              | 13.3             | 13.1                   | 291,960      | 333,528             | 15.7         | 14.5                |
| PRAIRIE ROSE         | 12,347      | 12,515              | 12.4             | 12.3                   | 361,527      | 430,460             | 14.5         | 12.9                |
| PRAIRIE SPIRIT       | 12,948      | 13,579              | 13.3             | 12.9                   | 336,280      | 405,331             | 15.9         | 14.1                |
| RED RIVER VALLEY     | 12,666      | 13,233              | 13.1             | 12.5                   | 356,869      | 428,477             | 16.8         | 15.4                |
| RIVER EAST TRANSCONA | 10,575      | 10,960              | 14.1             | 13.9                   | 322,136      | 367,134             | 14.6         | 13.3                |
| ROLLING RIVER        | 12,833      | 13,398              | 12.7             | 12.2                   | 384,825      | 465,026             | 15.2         | 13.3                |
| SEINE RIVER          | 11,128      | 11,375              | 14.0             | 13.7                   | 244,406      | 269,815             | 15.5         | 14.5                |
| SEVEN OAKS           | 10,928      | 11,164              | 14.3             | 14.1                   | 250,139      | 293,747             | 17.0         | 14.9                |
| SOUTHWEST HORIZON    | 12,872      | 13,343              | 12.7             | 12.4                   | 435,619      | 601,208             | 15.0         | 11.3                |
| ST. JAMES-ASSINIBOIA | 12,050      | 12,360              | 14.0             | 13.5                   | 462,221      | 535,789             | 13.4         | 12.2                |
| SUNRISE              | 12,678      | 13,255              | 12.6             | 12.7                   | 396,863      | 451,149             | 14.9         | 13.8                |
| SWAN VALLEY          | 14,261      | 14,380              | 11.9             | 12.4                   | 241,928      | 292,574             | 18.7         | 16.3                |
| TURTLE MOUNTAIN      | 12,106      | 12,721              | 12.7             | 12.4                   | 354,995      | 422,932             | 16.4         | 14.6                |
| TURTLE RIVER         | 13,983      | 15,320              | 12.0             | 11.3                   | 186,381      | 209,531             | 19.3         | 18.7                |
| WESTERN              | 9,792       | 10,184              | 15.0             | 14.4                   | 247,042      | 277,676             | 18.4         | 17.1                |
| WINNIPEG             | 11,578      | 11,900              | 13.8             | 13.7                   | 313,548      | 360,004             | 16.7         | 15.0                |
| PROVINCE             | 11,841      | 12,248              | 13.5             | 13.3                   | 322,662      | 371,563             | 15.3         | 13.9                |
| WHITESHELL           | 19,472      |                     | 8.1              |                        |              |                     |              |                     |

(1) From page 4 (for more information, see page 4).
(2) From page 9 (for more information, see page 9).
(3) From page 51 (for more information, see page 51).
(4) From page 48 (for more information, see page 48).