FRAME REPORT 2010/11 ACTUAL



FRAME REPORT 2010/11 ACTUAL

Manitoba Education Schools' Finance Branch Robert Fletcher Building 511-1181 Portage Avenue Winnipeg, Manitoba, CANADA R3G 0T3 Tel.: 204-945-6910

July, 2012

Ce document existe également en français

This document is available on the Internet in both PDF and Excel formats at: <u>http://www.edu.gov.mb.ca/k12/finance/frame_report/</u>



TABLE OF CONTENTS

| PROVINCIAL CONTRIBUTION TO PUBLIC EDUCATION | i |
|---|-----|
| FORWARD AND INTRODUCTION | ii |
| EXPENSE DEFINITIONS | iii |
| GLOSSARY OF TERMS | iv |
| EXPLANATORY NOTES | vi |
| HISTORICAL STATISTICS AND RECONCILIATION OF EXPENSES | |
| Public Schools in Manitoba Enrolment 1967-2010 (graph) | 1 |
| Operating Fund Expenses Current and Constant Dollars 1996/97-2010/11 (graph) | |
| By Division - Reconciliation of Expenses | |
| By Division - Operating Fund Cost per Pupil 2009/10, 2010/11 By Division - Operating Fund Cost per Pupil 2010/11 (graph) | |
| | 5 |
| PUPIL STATISTICS | |
| FRAME Student Statistics - September 30, 2010 | |
| Enrolments - Headcount, FRAME and Eligible FRAME Pupil/Teacher Ratios - September 30, 2010 | |
| OPERATING FUND | |
| Total Expense by Function and Object | 10 |
| Expense by Object (graph) | |
| Total Expense by 2nd Level Object | |
| Expense by Function (graph) | |
| By Division - Analysis of Expense by Function | |
| By Division - Analysis of Expense by Program | |
| By Division - Analysis of Transportation Expenses By Division - Analysis of Operations and Maintenance | 35 |
| Expenses for School Buildings | 37 |
| By Division - Analysis of Information Technology Expenses | |
| Revenue by Source (graph) | 40 |
| By Division - Summary of Operating Fund Revenue | |
| By Division - Analysis of Operating Fund Revenue | |
| By Division - Accumulated Surplus/(Deficit) | 45 |
| CAPITAL FUND | |
| By Division - Expenses | |
| By Division - Revenue and Transfers By Division - Accumulated Surplus/Equity | |
| By Division - Tangible Capital Assets | |
| SPECIAL PURPOSE FUND | |
| By Division – Expenses, Revenue and Accumulated Surplus | 50 |
| By Division – School Generated Funds | 51 |
| ASSESSMENTS AND LEVIES | |
| By Division - Portioned Assessment and Education Support Levy | |
| By Division - Special Levy Mill Rates (graph) | 53 |
| By Division - Total Portioned Assessment, Special Levy and Mill Rates | |
| By Division - Net Special Levy | |
| By Division - Local Taxation and Assessment per Resident Pupil By Division - Assessment per Resident Pupil (graph) | |
| | |
| By Division - Funding of Schools Program Detail | 58 |
| By Division - Administration Expenses | |
| By Division - Full Time Equivalent Personnel Employed | |
| By Division - Direct Support to Pupils | 66 |
| By Division - Statistical Summary | 67 |

PROVINCIAL CONTRIBUTION TO PUBLIC EDUCATION

The total cost of public education in Manitoba includes direct expenses for the operation of schools (e. g. educator and administrator salaries, teaching supplies, pupil transportation, utilities, building maintenance) and capital expenses for school building construction and major building repairs and renovations. Also included are provincial expenses for pensions for retired teachers and the provincial education tax credit programs for homeowners, tenants and farmers which result in reduced property tax bills. The total provincial contribution to public education accounts for 76.5% of the total of these expenses.

| | 2010/2 | 2011 (\$ millions) |) |
|---|--------------------------------------|----------------------------|---------------------------------|
| | Total Expense on Public Education | Provincial Contribution | Provincial Contribution as % |
| 1 FRAME Operating Fund | \$1,875.1 | \$1,269.5 | 67.7% |
| 2 School Division Capital (transfers to capital fund) | 40.4 | - | - |
| 3 Provincial Capital Grant Funding and Other | 75.6 | 75.6 | 100.0% |
| 4 Manitoba Education Property Tax Credit ⁽¹⁾ | n/a | 88.0 | 100.0% |
| 5 Farmland School Tax Rebate | n/a | 33.4 | 100.0% |
| 6 Pensioners' School Tax Assistance | n/a | 1.4 | 100.0% |
| 7 Teachers' Pensions | 236.7 | 236.7 | 100.0% |
| Adjusted Total | \$2,227.9 | \$1,704.6 | 76.5% |

(1) The portion of the Education Property Tax Credit (EPTC) delivered through the income tax system. Total EPTC is \$274.8 million. See page 42 for more information.

Source:

- 1 FRAME 2010/11 Actual page 3, page 42
- 2 FRAME 2010/11 Actual page 47
- 3 Manitoba Public Schools Finance Board
- 4 Manitoba Education Annual Report 2010-2011
- 5 Manitoba Agriculture, Food and Rural Initiatives Annual Report 2010-2011
- 6 Manitoba Education Annual Report 2010-2011
- 7 Department of Finance

FORWARD

The Financial Reporting and Accounting in Manitoba Education system, more commonly known as FRAME, provides school divisions with a standardized method of accounting and financial reporting. This, in turn, provides province-wide data which can be used by school division management, Manitoba Education, or interested third parties.

Effective with the 2007/08 fiscal year, school divisions in Manitoba adopted Public Sector Accounting Board (PSAB) standards as their generally accepted accounting principles. PSAB is the body of the Canadian Institute of Chartered Accountants that sets the financial reporting standards and generally accepted accounting principles for governments in Canada. The adoption of PSAB includes key accounting changes from previous FRAME accounting policies regarding amortization of assets and full accrual accounting (particularly debt interest).

The analysis contained in this report is based upon financial and statistical information submitted by school divisions. While verification procedures have resulted in some correcting adjustments to the data, the Schools' Finance Branch of Manitoba Education cannot guarantee complete accuracy.

INTRODUCTION

FRAME uses a multidimensional accounting coded structure, which allows expenditures to be reported by three main funds: Operating, Capital and Special Purpose. Within the Operating Fund, expenditures are further sub-divided into 9 Functions, which cover everything from Regular Instruction to Operations and Maintenance. Inside individual functions, expenditures can be analysed by either Program or Object. Programs refer to the different sub-sets of programs offered within a function, for example the English Language section of Regular Instruction. Objects refer to those items that make up a program such as Salaries or Employee Benefits. This same structure is used in the design of the summaries included in this report.

For more information, refer to the definitions of expenditures by function, the glossary of other terms used in this report and the additional explanatory notes that follow.

EXPENSE DEFINITIONS

Operating Fund – consists of the nine functions defined below:

Function 100 - Regular Instruction - Consists of costs related directly to the K - 12 classroom, e.g. teachers, educational assistants, textbooks, related supplies, services, and equipment such as desks, chairs, tables, audio-visual equipment and computers. Also includes school-based administration costs including principals, vice-principals, and support staff. Summer school costs are also included.

Function 200 – Student Support Services - Consists of costs specifically related to students who have exceptional learning needs, as well as counselling and guidance and resource costs for all students. Students with exceptional learning needs are students who have physical, cognitive, sensory or emotional/behavioural disabilities or are identified as gifted. Costs include special education and resource teachers, special needs educational assistants, counsellors, clinicians, and related and appropriate services (e.g. occupational therapists), supplies, textbooks, materials, equipment, and software. Special education coordinators or student services administrators and clerical staff are also included.

Function 300 - Adult Learning Centres - Consists of costs related to Adult Learning Centres (ALC) owned and operated by school divisions. ALC's offer adult centred programs in which adult education principles and practices are applied to curriculum and program delivery. Does not include costs associated with adults in the regular classroom. Also, does not include costs associated with ALC's that are governed by their own board of directors.

Function 400 - Community Education and Services - Consists of costs related to providing services (such as community use of facilities and gym rentals) and non-credit courses to community groups and individuals. Includes pre-kindergarten education.

Function 500 - Divisional Administration - Consists of costs related to the administration of the school division including the board of trustees and the superintendent's and secretary-treasurer's departments.

Function 600 - Instructional and Other Support Services - Consists of costs related to support services for students, teaching staff, and the educational process, such as libraries/media centres, professional development, and curriculum consulting and development.

Function 700 - Transportation - Consists of all costs, including supervisory and clerical personnel, related to the transportation of pupils. Does not include the purchase of school buses over \$20,000 per unit as they are recorded in the Capital Fund.

Function 800 - Operations and Maintenance - Consists of all costs, including supervisory and clerical personnel, related to the upkeep, maintenance, and minor repair of all school division buildings and grounds. Includes utilities, taxes, insurance, and supplies. Does not include capital costs.

Function 900 - Fiscal - Consists of short-term loan interest, bank charges, bad debt expenses, and the Health and Education Levy.

Note: Capital costs are not included in Operating Fund functions. See definition of Capital Fund in the Glossary of Terms (page iv).

GLOSSARY OF TERMS

Amortization – the process of allocating the cost of a tangible capital asset over its estimated useful life in order to match the cost with the revenues or public services that it helps provide.

Capital Fund - consists of all transactions related to tangible capital assets, including debenture debt and amortization.

CPI – consumer price index as determined by Statistics Canada. The CPI is a measure of the average percentage change over time in the cost of a fixed basket of goods and services purchased by Canadian consumers.

Debentures - long-term debt instruments used by school divisions to finance capital costs.

Dual Track – refers to schools in which more than one language program (English, Français, French Immersion or Other Bilingual) is offered, and where none of the programs alone comprise 90% or more of the total Regular Instruction enrolment. Includes cost of Regular Instruction for all students in these schools.

Education Support Levy (ESL) – the provincial levy collected on other (mainly commercial) property for education funding purposes. The Education Support Levy, combined with funds from general revenues, comprises total provincial funding to public schools.

Expense Classifications

<u>Object</u> - (what was purchased) - a service or commodity obtained as the result of a specific expense (e.g. salaries, supplies).

<u>Function</u> - (why an object was purchased) - describes very broadly the services provided by school divisions. <u>Program</u> - each function is comprised of a number of programs which relate the principal operations to the broad functions.

FTE - full time equivalent means pupils are counted on the basis of time attending school (i.e. kindergarten students are counted as one half and adults are counted according to percentage of time attending).

Information Technology Equipment – expenses, including rentals and leases, for computer hardware, operating system software and software bundled with the computer, and computer related peripherals such as printers, scanners, CD ROM writers/players, monitors, modems, routers, Local and Wide Area Network components. Also includes equipment that is part of a one or two-way multi-site video delivery system such as TV, VCR, microwave transmitter, satellite receiver, switching controls and video/audio equipment.

Information Technology Salaries - salaries of all personnel who are responsible for the coordination, installation, and maintenance and repair of computers and computer systems and data, video and/or multi-media networks such as computer technicians, programmers and network administrators. Also includes personnel whose main function is to train other personnel (not students) in the use of computers and computer software.

Information Technology Services - services not provided by division personnel respecting the installation and maintenance of computers, computer systems, and data, video and/or multi-media networks, including contracts and maintenance agreements, as well as software licences, upgrades and annual charges not related to educational software. Also includes dedicated line charges and long distance charges related to the electronic transfer of data and educational programming (e.g. distance education) and Internet access charges.

K – 12 - kindergarten to grade 12.

Mill Rate – the rate of taxation applied per \$1,000 of portioned assessment. For example, on a Residential 1 property assessed at \$100,000 with a mill rate of 20 mills, the amount of tax payable would be:

 $100,000 \div 1,000 \times 45\%$ (portioned assessment rate) x 20 mills = 900.

N – 12 - nursery to grade 12.

Portioned Assessment - the percentage of total assessed market value that is subject to taxation. The Province sets the portion percentages for different property classes through the Municipal Assessment Act regulations. For example, a Residential 1 property has a portioned assessment for taxation purposes of 45% of its market value assessment

School Generated Funds – monies collected from all fund-raising activities of a school. The money is raised by the school, or under the auspices of the school, through extra curricular activities for the sole use of that school.

Single Track - Refers to schools in which 90% or more of Regular Instruction students are enroled in one language program (English, Français, French Immersion or Other Bilingual). Other language programs may be offered, but students enroled in those programs comprise, in total, less than 10% of the total enrolment. Includes cost of Regular Instruction for all students in these schools.

Special Levy – an amount of tax levied on a calendar year basis by school divisions on all eligible, taxable property, including farmland, within each school division's boundaries.

Special Purpose Fund - consists of School Generated funds and controlled charitable foundations.

Tangible Capital Assets - non-financial assets having physical substance (includes computer software) that are used by school divisions in operations and have an economic life beyond one fiscal year. Includes land, buildings, buses, other vehicles, furniture and equipment, computers, capital leases, leasehold improvements, and assets under construction.

Total KM (Log Book) - <u>all</u> kilometres travelled by buses. The figures are taken from the Daily Inspection Logs for school buses and therefore include kilometres for transportation to and from school in the morning, at lunch time and after school, transportation to other schools, transportation to other facilities for school sponsored activities, and transportation for field trips, etc.

Total KM (Routes) - all kilometres travelled by buses on regular bus routes. Includes only kilometres related to transportation starting from the bus garage in the morning to the school and back to the bus garage after school (i.e. field trips, lunch hour transportation, etc. are not included).

Loaded KM - all kilometres travelled by buses on regular bus routes while loaded with students. Includes only kilometres related to transportation on regular routes (see description of regular bus routes above) starting from when the first student is picked up until the last student is dropped off.

EXPLANATORY NOTES

1. Education Support Levy (ESL) mill rates for 2009 and 2010 are as Follows:

| Other (mainly Commercial) Property | 16.08 mills (2009) |
|------------------------------------|--------------------|
| Other (mainly Commercial) Property | 12.33 mills (2010) |

- 2. Actual September 30, 2010 FRAME student statistics are used for 2010/11.
- 3. Analysis of Expense by Function (Pages 15-17) utilizes the following FRAME student statistics in the per pupil analysis:

| Regular Instruction | Accumulated enrolment for all programs in Regular Instruction |
|--|--|
| Student Support Services | Accumulated K-12 enrolment |
| Divisional Administration | Accumulated K-12 enrolment |
| Instructional and Other Support Services | Accumulated K-12 enrolment |
| Transportation of Pupils | Accumulated K-12 enrolment |
| Operations and Maintenance | Accumulated K-12 enrolment |
| Fiscal | Accumulated K-12 enrolment |

4. Analysis of Expense by Program (Pages 18-34) utilizes the following FRAME student statistics in the per pupil analysis:

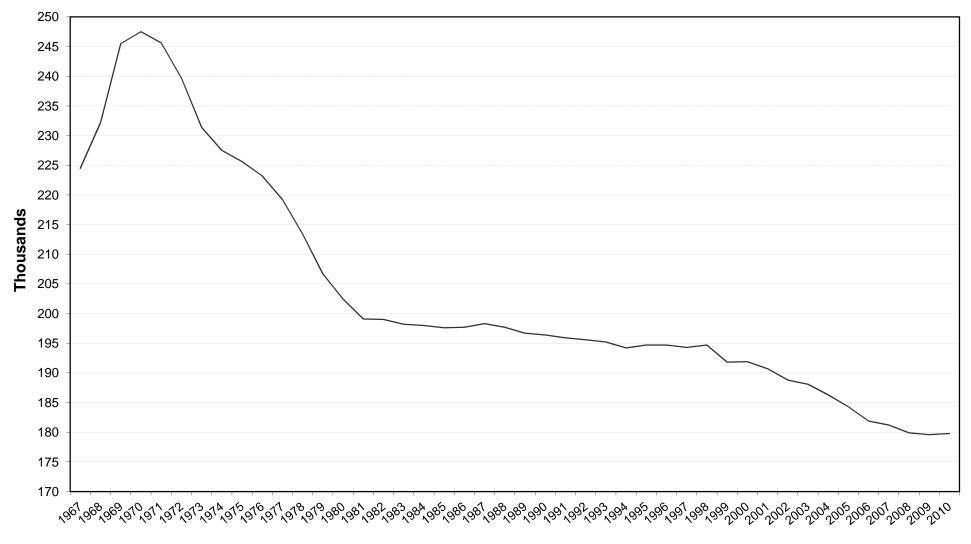
| Regular Instruction: | |
|-----------------------------------|--|
| Administration | Accumulated enrolment for all programs in Regular Instruction |
| Senior Years Technology Education | Enrolment in Senior Years Technology Education |
| Single Track Schools: | |
| English Language | Regular Instruction enrolment in English Language Schools |
| Français | Regular Instruction enrolment in Français Schools |
| French Immersion | Regular Instruction enrolment in French Immersion Schools |
| Dual Track Schools | Regular Instruction enrolment in schools with more than one language program |

Student Support Services:

| Administration/Co-ordination | Accumulated K-12 enrolment | | |
|---|----------------------------|--|--|
| Gifted Education | Accumulated K-12 enrolment | | |
| Clinical and Related Services | Accumulated K-12 enrolment | | |
| Regular Placement | Accumulated K-12 enrolment | | |
| Other Resource Services | Accumulated K-12 enrolment | | |
| Counselling and Guidance | Accumulated K-12 enrolment | | |
| Divisional Administration: | | | |
| Board of Trustees | | | |
| Instructional Management and Administration | | | |
| Business and Administrative Services | Accumulated K-12 enrolment | | |
| Management Information Services | | | |
| Instructional and Other Support Services: | | | |
| Curriculum Consulting and Development Administration | | | |
| Curriculum Consulting and Development | | | |
| Library / Media Centre | Accumulated K-12 enrolment | | |
| Professional and Staff Development | | | |
| Other | | | |
| | | | |

- 5. Operating fund transfers have been deleted in functions 100 to 700 in order to provide more accurate total and per pupil costs for the various programs. However, recharges in function 700 have been included to correctly represent costs by program in transportation.
- 6. The Senior Year's Technology Education enrolment for those divisions included in the Red River Technical Vocational area (Border Land, DSFM, Garden Valley, Red River Valley and Western) includes the students from both the home division and the sending divisions.
- 7. Expenses and enrolment in Adult Learning Centres (Function 300) and Community Education and Services (Function 400) are excluded from all calculations of K-12 per pupil costs in this report.
- 8. N/A stands for "not available".
- 9. Percentages on pages 15 to 34 and pages 38 and 39 are based on "total expenses for per pupil costs" from page 3. Percentages may not add to 100% due to rounding.
- 10. DSFM stands for "division scolaire franco-manitobaine".

MANITOBA PUBLIC SCHOOLS ENROLMENT ⁽¹⁾ 1967 - 2010 ⁽²⁾

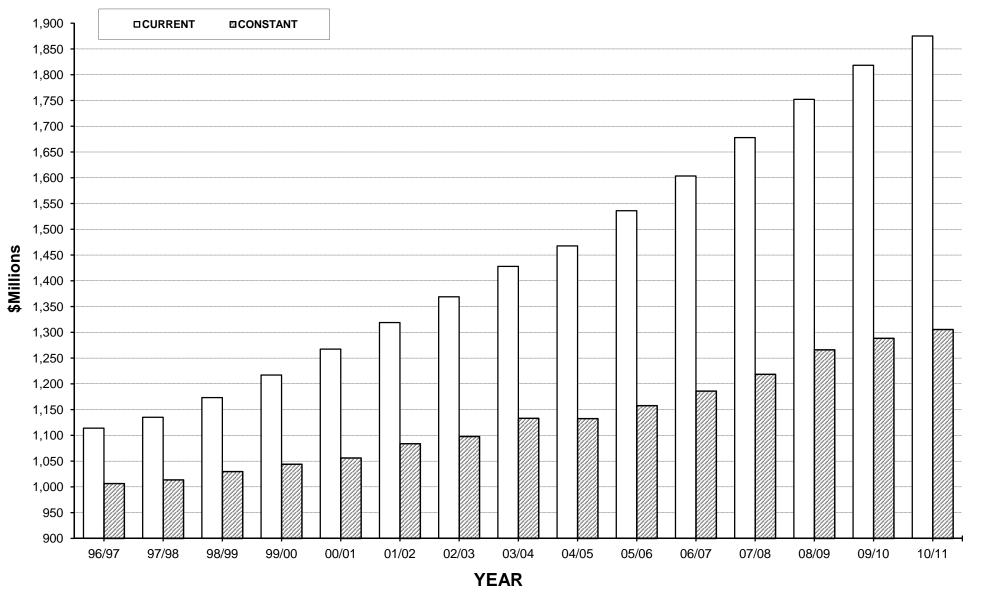


<u>'</u>

(1) N - 12 headcount enrolment. Whiteshell School District excluded.

(2) 1999 and 2000 restated to exclude enrolment in Adult Learning Centres.

OPERATING FUND EXPENSES 1996/97-2010/11 ⁽¹⁾ CURRENT AND CONSTANT ⁽²⁾ DOLLARS



'N

(1) Whiteshell School District excluded.

(2) Deflated using the Manitoba CPI - all items (1992=100).

RECONCILIATION OF EXPENSES OPERATING FUND 2010/2011 ACTUAL

| | [| LESS | | LESS | TOTAL |
|------------------------|-------------------------|--------------------------|----------------------------|----------------|----------------------|
| | | OPERATING | | NON K-12 | EXPENSES |
| | TOTAL | FUND | EXPENSES NET | EDUCATION | FOR PER PUPIL |
| DIVISION / DISTRICT | EXPENSES ⁽¹⁾ | TRANSFERS ⁽²⁾ | OF TRANFERS ⁽³⁾ | & SERVICES (4) | COSTS ⁽⁵⁾ |
| BEAUTIFUL PLAINS | 14,346,646 | (40,940) | 14,305,706 | (19,782) | 14,285,924 |
| BORDER LAND | 27,490,165 | (303,397) | 27,186,768 | (548,589) | 26,638,179 |
| BRANDON | 67,583,555 | (141,700) | 67,441,855 | (227,537) | 67,214,318 |
| DSFM | 64,247,535 | (271,986) | 63,975,549 | (1,061,410) | 62,914,139 |
| EVERGREEN | 17,394,079 | (40,000) | 17,354,079 | (277,510) | 17,076,569 |
| FLIN FLON | 12,454,292 | | 12,454,292 | (106,077) | 12,348,215 |
| FORT LA BOSSE | 15,768,335 | (248,912) | 15,519,423 | (269,570) | 15,249,853 |
| FRONTIER | 111,352,916 | (4,196,685) | 107,156,231 | (4,281,679) | 102,874,552 |
| GARDEN VALLEY | 35,338,719 | (431,122) | 34,907,597 | (41,767) | 34,865,830 |
| HANOVER | 61,342,406 | (708,075) | 60,634,331 | (103,542) | 60,530,789 |
| INTERLAKE | 31,140,540 | (325,179) | 30,815,361 | (177,098) | 30,638,263 |
| KELSEY | 17,953,613 | (19,594) | 17,934,019 | (628,973) | 17,305,046 |
| LAKESHORE | 14,858,671 | (36,575) | 14,822,096 | (523,740) | 14,298,356 |
| LORD SELKIRK | 47,300,683 | (225,936) | 47,074,747 | (777,176) | 46,297,571 |
| LOUIS RIEL | 142,187,801 | (1,413,741) | 140,774,060 | (907,120) | 139,866,940 |
| MOUNTAIN VIEW | 34,770,346 | (11,035) | 34,759,311 | (86,788) | 34,672,523 |
| MYSTERY LAKE | 36,151,638 | (3,488) | 36,148,150 | (42,327) | 36,105,823 |
| PARK WEST | 22,264,258 | (97,536) | 22,166,722 | (120,251) | 22,046,471 |
| PEMBINA TRAILS | 131,541,535 | (1,978,662) | 129,562,873 | (944,180) | 128,618,693 |
| PINE CREEK | 12,092,485 | (24,732) | 12,067,753 | (11,515) | 12,056,238 |
| PORTAGE LA PRAIRIE | 30,609,168 | (46,150) | 30,563,018 | (32,528) | 30,530,490 |
| PRAIRIE ROSE | 23,183,876 | (237,011) | 22,946,865 | (266,134) | 22,680,731 |
| PRAIRIE SPIRIT | 24,027,284 | (128,393) | 23,898,891 | (13,943) | 23,884,948 |
| RED RIVER VALLEY | 22,440,818 | (328,777) | 22,112,041 | (21,154) | 22,090,887 |
| RIVER EAST TRANSCONA | 157,221,451 | (468,634) | 156,752,817 | (2,151,282) | 154,601,535 |
| ROLLING RIVER | 20,020,505 | (189,511) | 19,830,994 | (160,064) | 19,670,930 |
| SEINE RIVER | 37,217,188 | (581,132) | 36,636,056 | (334,081) | 36,301,975 |
| SEVEN OAKS | 97,989,372 | (1,143,025) | 96,846,347 | (1,474,521) | 95,371,826 |
| SOUTHWEST HORIZON | 18,585,207 | (102,376) | 18,482,831 | (57,088) | 18,425,743 |
| ST. JAMES-ASSINIBOIA | 87,873,304 | (414,476) | 87,458,828 | (879,172) | 86,579,656 |
| SUNRISE | 54,778,824 | (607,988) | 54,170,836 | (1,200,004) | 52,970,832 |
| SWAN VALLEY | 18,584,587 | (13,000) | 18,571,587 | (74,062) | 18,497,525 |
| TURTLE MOUNTAIN | 11,090,397 | (25,350) | 11,065,047 | (241,551) | 10,823,496 |
| TURTLE RIVER | 9,141,340 | (113,329) | 9,028,011 | (5,991) | 9,022,020 |
| WESTERN | 14,970,435 | (108,295) | 14,862,140 | (387,474) | 14,474,666 |
| WINNIPEG | 329,825,102 | (2,131,076) | 327,694,026 | (9,096,497) | 318,597,529 |
| PROVINCE | 1,875,139,076 | (17,157,818) | 1,857,981,258 | (27,552,177) | 1,830,429,081 |
| WHITESHELL | 3,014,283 | (2,000) | 3,012,283 | (9,000) | 3,003,283 |
| WPG. TECHNICAL COLLEGE | 14,853,772 | (760,112) | 14,093,660 | (5,846,248) | 8,247,412 |

(1) Total operating expenses as reported on the Schedule of Revenue, Expenses and Accumulated Surplus by each school division.

(2) Operating fund transfers are payments to other school divisions, organizations and individuals. These are removed to provide more accurate

per pupil costs. (3) As reported on pages 10 and 13 (on a provincial basis).

(4) Expenses for Adult Learning Centres and Community Education and Services (Functions 300 and 400).

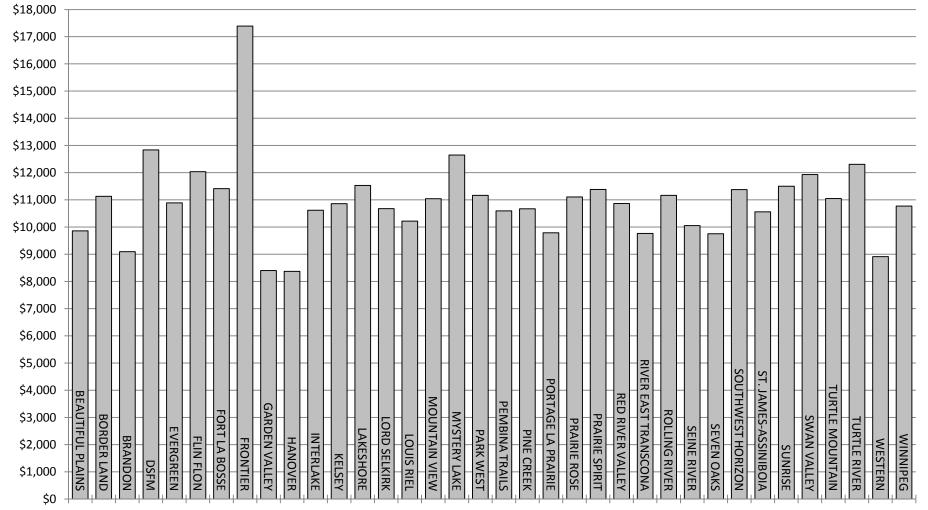
(5) As reported on page 4.

OPERATING FUND COST PER PUPIL

| | 2009/2010 ACT | FUAL | 2010/2011 ACTUAL | | |
|------------------------|-------------------------|-------------|-------------------------|-----------|--|
| DIVISION / DISTRICT | EXPENSES ⁽¹⁾ | | EXPENSES ⁽¹⁾ | PER PUPIL | |
| BEAUTIFUL PLAINS | 13,762,717 | 9,601 | 14,285,924 | 9,859 | |
| BORDER LAND | 25,008,587 | 10,444 | 26,638,179 | 11,131 | |
| BRANDON | 62,939,676 | 8,920 | 67,214,318 | 9,092 | |
| DSFM | 58,759,853 | 12,058 | 62,914,139 | 12,837 | |
| EVERGREEN | 16,615,428 | 10,250 | 17,076,569 | 10,891 | |
| FLIN FLON | 11,801,669 | 11,436 | 12,348,215 | 12,035 | |
| FORT LA BOSSE | 14,692,532 | 10,811 | 15,249,853 | 11,415 | |
| FRONTIER | 98,943,352 | 17,118 | 102,874,552 | 17,394 | |
| GARDEN VALLEY | 33,578,248 | 8,177 | 34,865,830 | 8,403 | |
| HANOVER | 58,268,071 | 8,110 | 60,530,789 | 8,369 | |
| INTERLAKE | 29,477,064 | 10,047 | 30,638,263 | 10,621 | |
| KELSEY | 16,299,024 | 10,095 | 17,305,046 | 10,860 | |
| LAKESHORE | 13,854,853 | 10,892 | 14,298,356 | 11,531 | |
| LORD SELKIRK | 45,045,188 | 10,134 | 46,297,571 | 10,676 | |
| LOUIS RIEL | 139,947,838 | 10,062 | 139,866,940 | 10,220 | |
| MOUNTAIN VIEW | 32,929,250 | 10,564 | 34,672,523 | 11,044 | |
| MYSTERY LAKE | 35,055,545 | 12,379 | 36,105,823 | 12,650 | |
| PARK WEST | 18,781,456 | 10,932 | 22,046,471 | 11,163 | |
| PEMBINA TRAILS | 124,662,742 | 10,195 | 128,618,693 | 10,595 | |
| PINE CREEK | 11,523,213 | 10,086 | 12,056,238 | 10,674 | |
| PORTAGE LA PRAIRIE | 31,686,871 | 10,050 | 30,530,490 | 9,787 | |
| PRAIRIE ROSE | 22,009,743 | 10,656 | 22,680,731 | 11,107 | |
| PRAIRIE SPIRIT | 23,518,809 | 10,981 | 23,884,948 | 11,382 | |
| RED RIVER VALLEY | 21,423,591 | 10,617 | 22,090,887 | 10,863 | |
| RIVER EAST TRANSCONA | 153,230,082 | 9,515 | 154,601,535 | 9,763 | |
| ROLLING RIVER | 19,419,381 | 10,661 | 19,670,930 | 11,164 | |
| SEINE RIVER | 34,873,603 | 9,747 | 36,301,975 | 10,056 | |
| SEVEN OAKS | 88,915,145 | 9,546 | 95,371,826 | 9,751 | |
| SOUTHWEST HORIZON | 17,862,502 | 11,069 | 18,425,743 | 11,377 | |
| ST. JAMES-ASSINIBOIA | 83,511,913 | 10,145 | 86,579,656 | 10,558 | |
| SUNRISE | 51,609,127 | 11,210 | 52,970,832 | 11,503 | |
| SWAN VALLEY | 17,910,509 | 11,503 | 18,497,525 | 11,929 | |
| TURTLE MOUNTAIN | 10,376,193 | 10,552 | 10,823,496 | 11,050 | |
| TURTLE RIVER | 8,686,174 | 11,437 | 9,022,020 | 12,308 | |
| WESTERN | 13,761,815 | 8,409 | 14,474,666 | 8,913 | |
| WINNIPEG | 313,883,641 | 10,623 | 318,597,529 | 10,773 | |
| PROVINCE | 1,774,625,405 | 10,367 | 1,830,429,081 | 10,672 | |
| WHITESHELL | 2,792,226 | 13,674 | 3,003,283 | 16,322 | |
| WPG. TECHNICAL COLLEGE | 8,001,070 | 11,768 | 8,247,412 | 13,281 | |

⁽¹⁾ Operating fund transfers (i.e. payments to other school divisions, organizations and individuals) are excluded to provide more accurate per pupil costs. Also excluded are expenditures on educational services not provided to K-12 pupils: Function 300 (Adult Learning Centres) and Function 400 (Community Education and Services).

2010/11 OPERATING FUND COST PER PUPIL



SCHOOL DIVISIONS

FRAME STUDENT STATISTICS ACTUAL SEPTEMBER 30, 2010

| | REGULAR INSTRUCTION | | | | | | | |
|------------------------|---------------------|-------------|-----------|----------|---------------------------|-----------|-----------|--|
| | s | INGLE TRACK | 1) | | DUAL TRACK ⁽²⁾ | | | |
| | ENGLISH | | FRENCH | ENGLISH | | FRENCH | OTHER | |
| DIVISION / DISTRICT | LANGUAGE | FRANÇAIS | IMMERSION | LANGUAGE | FRANÇAIS | IMMERSION | BILINGUAL | |
| BEAUTIFUL PLAINS | 1,449.0 | | | | | | | |
| BORDER LAND | 2,262.8 | | | | | | | |
| BRANDON | 5,371.2 | | 308.0 | 1,011.0 | | 290.0 | | |
| DSFM | | 4,901.0 | | | | | | |
| EVERGREEN | 1,568.0 | | | | | | | |
| FLIN FLON | 628.5 | | | 292.5 | | 93.0 | | |
| FORT LA BOSSE | 1,293.0 | | | | | | | |
| FRONTIER | 5,914.5 | | | | | | | |
| GARDEN VALLEY | 4,029.9 | | | | | | | |
| HANOVER | 6,807.5 | | | | | | | |
| INTERLAKE | 2,583.1 | | | 254.0 | | 47.5 | | |
| KELSEY | 922.5 | | | 516.0 | | 155.0 | | |
| LAKESHORE | 1,223.0 | | | | | | | |
| LORD SELKIRK | 3,021.9 | | 255.0 | 538.0 | | 87.0 | 69.5 | |
| LOUIS RIEL | 9,882.3 | | 3,522.2 | 42.4 | 127.1 | | | |
| MOUNTAIN VIEW | 2,468.5 | | 167.0 | 219.0 | | 34.0 | 76.0 | |
| MYSTERY LAKE | 2,276.2 | | | 112.0 | | 244.0 | | |
| PARK WEST | 1,975.0 | | | | | | | |
| PEMBINA TRAILS | 7,450.5 | | 1,410.5 | 2,395.4 | | 883.5 | | |
| PINE CREEK | 1,129.5 | | , | , | | | | |
| PORTAGE LA PRAIRIE | 2,287.5 | | | 516.0 | | 218.0 | | |
| PRAIRIE ROSE | 1,727.3 | | 80.0 | 133.0 | | 50.0 | | |
| PRAIRIE SPIRIT | 1,722.0 | | | 113.5 | 142.0 | 69.0 | | |
| RED RIVER VALLEY | 1,699.4 | | 178.5 | 52.5 | 78.0 | | | |
| RIVER EAST TRANSCONA | 9,278.0 | | 1,109.5 | 2,943.5 | | 1,499.0 | 490.5 | |
| ROLLING RIVER | 1,750.1 | | | | | | | |
| SEINE RIVER | 1,780.5 | | 651.5 | 741.5 | | 436.5 | | |
| SEVEN OAKS | 5,397.0 | | 235.5 | 2,892.5 | | 976.0 | 127.5 | |
| SOUTHWEST HORIZON | 1,607.3 | | | | | | | |
| ST. JAMES-ASSINIBOIA | 5,670.8 | | 635.0 | 907.4 | | 597.7 | | |
| SUNRISE | 3,070.0 | | | 1,013.0 | | 461.0 | 61.0 | |
| SWAN VALLEY | 1,170.7 | | | 176.0 | | 60.0 | | |
| TURTLE MOUNTAIN | 979.5 | | | | | | | |
| TURTLE RIVER | 689.0 | 44.0 | | | | | | |
| WESTERN | 746.0 | | | 656.5 | | 176.5 | | |
| WINNIPEG | 22,826.3 | | 1,032.5 | 2,940.5 | | 2,016.5 | 195.0 | |
| PROVINCE | 124,658.3 | 4,945.0 | 9,585.2 | 18,466.2 | 347.1 | 8,394.2 | 1,019.5 | |
| WHITESHELL | 184.0 | | | | | | | |
| WPG. TECHNICAL COLLEGE | 56.0 | | | | | | | |

(1) 90% or more of Regular Instruction enrolment is in one language program.(2) No one language program comprises 90% or more of Regular Instruction enrolment.

PAGE 2 OF 2

FRAME STUDENT STATISTICS ACTUAL SEPTEMBER 30, 2010

| [| | STRUCTION ⁽¹⁾ | TOTAL |
|------------------------|--------------|--------------------------|-------------|
| | SENIOR YEARS | | K-12 F.T.E. |
| DIVISION / DISTRICT | TECHNOLOGY | TOTAL | ENROLMENT |
| BEAUTIFUL PLAINS | | 1,449.0 | 1,449.0 |
| BORDER LAND | 130.3 | 2,393.1 | 2,393.1 |
| BRANDON | 412.8 | 7,393.0 | 7,393.0 |
| DSFM | | 4,901.0 | 4,901.0 |
| EVERGREEN | | 1,568.0 | 1,568.0 |
| FLIN FLON | 12.0 | 1,026.0 | 1,026.0 |
| FORT LA BOSSE | 43.0 | 1,336.0 | 1,336.0 |
| FRONTIER | | 5,914.5 | 5,914.5 |
| GARDEN VALLEY | 119.4 | 4,149.3 | 4,149.3 |
| HANOVER | 425.0 | 7,232.5 | 7,232.5 |
| INTERLAKE | | 2,884.6 | 2,884.6 |
| KELSEY | | 1,593.5 | 1,593.5 |
| LAKESHORE | 17.0 | 1,240.0 | 1,240.0 |
| LORD SELKIRK | 365.0 | 4,336.4 | 4,336.4 |
| LOUIS RIEL | 112.0 | 13,686.0 | 13,686.0 |
| MOUNTAIN VIEW | 175.0 | 3,139.5 | 3,139.5 |
| MYSTERY LAKE | 222.1 | 2,854.3 | 2,854.3 |
| PARK WEST | | 1,975.0 | 1,975.0 |
| PEMBINA TRAILS | | 12,139.9 | 12,139.9 |
| PINE CREEK | | 1,129.5 | 1,129.5 |
| PORTAGE LA PRAIRIE | 98.0 | 3,119.5 | 3,119.5 |
| PRAIRIE ROSE | 51.7 | 2,042.0 | 2,042.0 |
| PRAIRIE SPIRIT | 51.9 | 2,098.4 | 2,098.4 |
| RED RIVER VALLEY | 25.2 | 2,033.6 | 2,033.6 |
| RIVER EAST TRANSCONA | 515.5 | 15,836.0 | 15,836.0 |
| ROLLING RIVER | 11.9 | 1,762.0 | 1,762.0 |
| SEINE RIVER | | 3,610.0 | 3,610.0 |
| SEVEN OAKS | 152.0 | 9,780.5 | 9,780.5 |
| SOUTHWEST HORIZON | 12.3 | 1,619.6 | 1,619.6 |
| ST. JAMES-ASSINIBOIA | 389.3 | 8,200.2 | 8,200.2 |
| SUNRISE | | 4,605.0 | 4,605.0 |
| SWAN VALLEY | 143.9 | 1,550.6 | 1,550.6 |
| TURTLE MOUNTAIN | | 979.5 | 979.5 |
| TURTLE RIVER | | 733.0 | 733.0 |
| WESTERN | 45.0 | 1,624.0 | 1,624.0 |
| WINNIPEG | 563.5 | 29,574.3 | 29,574.3 |
| PROVINCE | 4,093.8 | 171,509.3 | 171,509.3 |
| WHITESHELL | | 184.0 | 184.0 |
| WPG. TECHNICAL COLLEGE | 565.0 | 621.0 | 621.0 |

(1) Special Placement students are no longer reported separately. They are included in Regular Instruction Enrolment. As a result, total enrolment in Regular Instruction is equal to Total K-12 F.T.E. enrolment.

ENROLMENTS - HEADCOUNT, FRAME AND ELIGIBLE ACTUAL

| | SEPT. 30, 2010 | | | SEPT. 30, 2010 | SEPT. 30, 2009 | SEPT. 30, 2008 |
|------------------------|----------------|--------------------------|-----------|----------------------|-------------------------|-------------------------|
| | | HEADCOUNT ⁽¹⁾ | | FRAME ⁽²⁾ | ELIGIBLE ⁽³⁾ | ELIGIBLE ⁽³⁾ |
| | N-12 | NURSERY | K-12 | K-12 F.T.E. | K-12 | K-12 |
| DIVISION / DISTRICT | ENROLMENT | ENROLMENT | ENROLMENT | ENROLMENT | ENROLMENT | ENROLMENT |
| BEAUTIFUL PLAINS | 1,498 | | 1,498 | 1,449.0 | 1,428.5 | 1,402.8 |
| BORDER LAND | 2,439 | | 2,439 | 2,393.1 | 2,250.1 | 2,255.0 |
| BRANDON | 7,676 | | 7,676 | 7,393.0 | 7,006.5 | 6,876.2 |
| DSFM | 4,903 | | 4,903 | 4,901.0 | 4,659.9 | 4,605.9 |
| EVERGREEN | 1,621 | | 1,621 | 1,568.0 | 1,587.3 | 1,592.4 |
| FLIN FLON | 1,062 | | 1,062 | 1,026.0 | 985.3 | 1,023.1 |
| FORT LA BOSSE | 1,378 | | 1,378 | 1,336.0 | 1,302.5 | 1,305.8 |
| FRONTIER | 6,545 | 449 | 6,096 | 5,914.5 | 2,512.1 | 2,567.4 |
| GARDEN VALLEY | 4,304 | | 4,304 | 4,149.3 | 4,072.2 | 3,896.7 |
| HANOVER | 7,510 | | 7,510 | 7,232.5 | 7,173.9 | 7,210.4 |
| INTERLAKE | 2,996 | | 2,996 | 2,884.6 | 2,929.5 | 3,034.8 |
| KELSEY | 1,660 | | 1,660 | 1,593.5 | 1,606.3 | 1,600.7 |
| LAKESHORE | 1,281 | | 1,281 | 1,240.0 | 1,144.1 | 1,173.6 |
| LORD SELKIRK | 4,476 | | 4,476 | 4,336.4 | 4,361.5 | 4,409.8 |
| LOUIS RIEL | 14,221 | | 14,221 | 13,686.0 | 13,806.8 | 13,931.4 |
| MOUNTAIN VIEW | 3,245 | | 3,245 | 3,139.5 | 3,002.3 | 2,990.0 |
| MYSTERY LAKE | 2,957 | | 2,957 | 2,854.3 | 2,801.5 | 2,911.5 |
| PARK WEST | 1,810 | | 1,810 | 1,975.0 | 1,590.0 | 1,633.3 |
| PEMBINA TRAILS | 12,622 | | 12,622 | 12,139.9 | 12,106.5 | 12,166.5 |
| PINE CREEK | 1,177 | | 1,177 | 1,129.5 | 1,142.7 | 1,151.5 |
| PORTAGE LA PRAIRIE | 3,232 | | 3,232 | 3,119.5 | 3,002.4 | 3,089.6 |
| PRAIRIE ROSE | 2,122 | | 2,122 | 2,042.0 | 2,061.3 | 2,128.6 |
| PRAIRIE SPIRIT | 2,169 | | 2,169 | 2,098.4 | 2,101.7 | 2,159.1 |
| RED RIVER VALLEY | 2,099 | | 2,099 | 2,033.6 | 2,010.5 | 2,027.9 |
| RIVER EAST TRANSCONA | 16,350 | | 16,350 | 15,836.0 | 15,905.7 | 16,097.3 |
| ROLLING RIVER | 1,835 | | 1,835 | 1,762.0 | 1,711.6 | 1,715.4 |
| SEINE RIVER | 3,754 | | 3,754 | 3,610.0 | 3,571.3 | 3,507.4 |
| SEVEN OAKS | 10,107 | | 10,107 | 9,780.5 | 9,255.1 | 8,857.5 |
| SOUTHWEST HORIZON | 1,676 | | 1,676 | 1,619.6 | 1,613.7 | 1,611.8 |
| ST. JAMES-ASSINIBOIA | 8,515 | | 8,515 | 8,200.2 | 8,131.7 | 8,280.6 |
| SUNRISE | 4,760 | | 4,760 | 4,605.0 | 4,554.8 | 4,618.9 |
| SWAN VALLEY | 1,640 | 29 | 1,611 | 1,550.6 | 1,508.9 | 1,541.3 |
| TURTLE MOUNTAIN | 1,011 | | 1,011 | 979.5 | 983.3 | 1,012.0 |
| TURTLE RIVER | 754 | | 754 | 733.0 | 758.5 | 771.5 |
| WESTERN | 1,674 | | 1,674 | 1,624.0 | 1,609.4 | 1,583.2 |
| WINNIPEG | 32,705 | 1,818 | | 29,574.3 | 29,233.4 | 29,213.5 |
| PROVINCE | 179,784 | 2,296 | 177,488 | 171,509.3 | 165,482.8 | 165,954.4 |
| WHITESHELL | 191 | | 191 | 184.0 | 204.2 | 198.7 |
| WPG. TECHNICAL COLLEGE | | | | 621.0 | | |

(1) Pupils taught in schools, whether or not they are counted for grant purposes.

(2) The total number of pupils enrolled in schools adjusted for full time equivalence (F.T.E.). Full time equivalent means pupils are counted on the basis of time attending school - eg. Kindergarten as 1/2. This total is the same as reported on page 7.

⁽³⁾ Provincially supported pupils (actual September 30, 2009 for 2010/11 and actual September 30, 2008 for 2009/10). The Whiteshell Special Revenue District includes out-of-district pupils.

PUPIL / TEACHER RATIOS ACTUAL SEPTEMBER 30, 2010

| | PUPIL / TEAC | HER RATIOS |
|------------------------|-----------------|-------------------------|
| | REGULAR | |
| DIVISION / DISTRICT | INSTRUCTION (1) | EDUCATOR ⁽²⁾ |
| BEAUTIFUL PLAINS | 16.7 | 13.8 |
| BORDER LAND | 15.8 | 12.6 |
| BRANDON | 18.4 | 13.9 |
| DSFM | 15.9 | 12.7 |
| EVERGREEN | 17.9 | 14.2 |
| FLIN FLON | 16.8 | 13.5 |
| FORT LA BOSSE | 15.3 | 12.8 |
| FRONTIER | 14.5 | 11.7 |
| GARDEN VALLEY | 18.4 | 14.9 |
| HANOVER | 18.8 | 16.0 |
| INTERLAKE | 17.8 | 13.3 |
| KELSEY | 17.8 | 13.5 |
| LAKESHORE | 15.4 | 12.2 |
| LORD SELKIRK | 16.9 | 13.4 |
| LOUIS RIEL | 19.4 | 14.2 |
| MOUNTAIN VIEW | 16.9 | 13.5 |
| MYSTERY LAKE | 16.1 | 12.0 |
| PARK WEST | 15.6 | 12.7 |
| PEMBINA TRAILS | 17.7 | 13.9 |
| PINE CREEK | 16.5 | 13.9 |
| PORTAGE LA PRAIRIE | 17.1 | 13.2 |
| PRAIRIE ROSE | 15.3 | 12.9 |
| PRAIRIE SPIRIT | 16.4 | 13.4 |
| RED RIVER VALLEY | 17.3 | 13.8 |
| RIVER EAST TRANSCONA | 17.9 | 13.9 |
| ROLLING RIVER | 16.4 | 13.2 |
| SEINE RIVER | 18.6 | 14.6 |
| SEVEN OAKS | 18.3 | 14.8 |
| SOUTHWEST HORIZON | 15.8 | 13.2 |
| ST. JAMES-ASSINIBOIA | 18.1 | 14.1 |
| SUNRISE | 17.0 | 13.0 |
| SWAN VALLEY | 15.8 | 13.1 |
| TURTLE MOUNTAIN | 16.3 | 13.3 |
| TURTLE RIVER | 13.3 | 11.6 |
| WESTERN | 18.9 | 15.3 |
| WINNIPEG | 18.4 | 13.6 |
| PROVINCE | 17.6 | 13.7 |
| WHITESHELL | 10.3 | 8.5 |
| WPG. TECHNICAL COLLEGE | 18.8 | 17.3 |

⁽¹⁾ Based on object code 330 instructional-teaching personnel and F.T.E. students in Function 100. Included are teachers in physical education, music, EAL, etc. in addition to regular classroom teachers. School-based administrative personnel and Special Placement classroom teachers are excluded.

⁽²⁾ Based on total instructional-teaching (excluding Community Education and Adult Learning Centres) as well as school-based administrative staff - eg. department heads, coordinators, principals and vice-principals - and K-12 F.T.E. enrolment. Division administrators (Function 500) are excluded. While this definition is consistent with Statistics Canada's, the provincial ratio may not agree exactly due to different data sources.

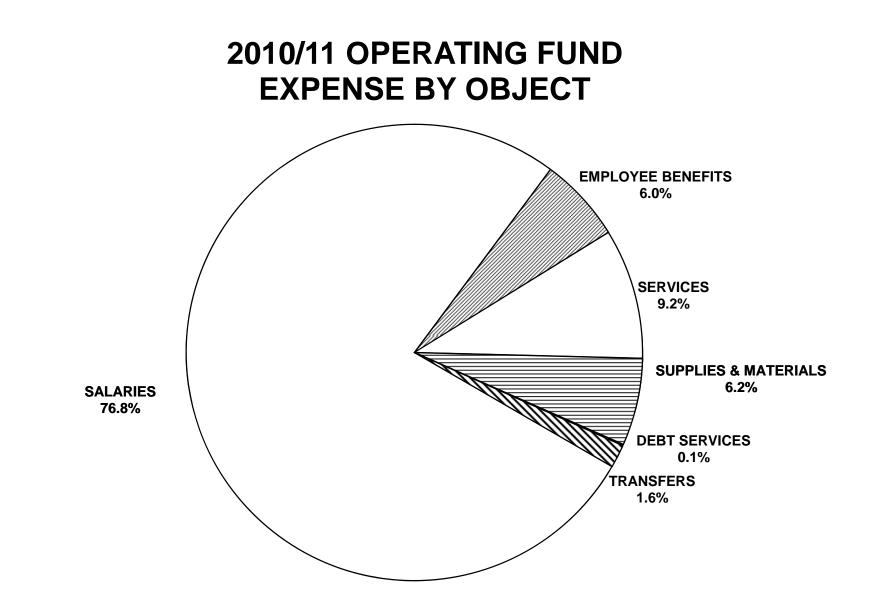
OPERATING FUND 2010/2011 ACTUAL

EXPENSE BY FUNCTION AND OBJECT

| | | | | OBJECT | | | | |
|---|---------------|-------------|-------------|--------------|-----------|----------|---------------------------|---------------|
| | | EMPLOYEE | | SUPPLIES AND | DEBT | BAD DEBT | | |
| FUNCTION | SALARIES | BENEFITS | SERVICES | MATERIALS | SERVICES | EXPENSE | TRANSFERS | TOTALS |
| 100 REGULAR INSTRUCTION | 880,725,300 | 53,264,140 | 26,084,626 | 63,997,879 | | | | 1,024,071,945 |
| 200 STUDENT SUPPORT SERVICES | 308,530,651 | 28,676,164 | 8,307,653 | 4,599,868 | | | | 350,114,336 |
| 300 ADULT LEARNING CENTRES | 6,834,267 | 459,460 | 840,559 | 214,687 | | | 59,440 ⁽¹⁾ | 8,408,413 |
| 400 COMMUNITY EDUCATION & SERVICES | 14,080,905 | 1,138,263 | 2,180,128 | 1,744,468 | | | | 19,143,764 |
| 500 DIVISIONAL ADMINISTRATION | 42,395,914 | 4,891,561 | 14,802,063 | 2,939,089 | | | (59,440) ⁽¹⁾ | 64,969,187 |
| 600 INSTRUCTIONAL AND OTHER SUPPORT SERVICES | 44,537,100 | 3,915,219 | 11,529,478 | 7,414,017 | | | | 67,395,814 |
| 700 TRANSPORTATION OF PUPILS | 35,372,309 | 4,676,517 | 22,524,618 | 15,208,223 | | | | 77,781,667 |
| 800 OPERATIONS AND MAINTENANCE | 95,249,042 | 14,451,455 | 85,159,254 | 18,965,976 | | | | 213,825,727 |
| 900 FISCAL | | | | | 1,711,980 | (15,265) | 30,573,690 ⁽²⁾ | 32,270,405 |
| I | | | | | | | | |
| TOTALS | 1,427,725,488 | 111,472,779 | 171,428,379 | 115,084,207 | 1,711,980 | (15,265) | 30,573,690 | 1,857,981,258 |

(1) Reallocation of administration costs associated with Adult Learning Centre operations from Function 500 to Function 300.

(2) Health and Education Levy



OPERATING FUND 2010/2011 ACTUAL

PAGE 1 OF 2

EXPENSE BY 2ND LEVEL OBJECT AS A PERCENTAGE OF TOTAL OPERATING FUND EXPENSES

| OBJECT SALARIES TRUSTEES REMUNERATION EXECUTIVE, MANAGERIAL & SUPERVISORY INSTRUCTIONAL - TEACHING INSTRUCTIONAL - OTHER TECHNICAL, SPECIALIZED AND SERVICE SECRETARIAL, CLERICAL AND OTHER CLINICIAN INFORMATION TECHNOLOGY TOTAL SALARIES EMPLOYEE BENEFITS AND ALLOWANCES SERVICES PROFESSIONAL, TECHNICAL & SPECIALIZED COMMUNICATIONS UTILITY SERVICES TRAVEL AND MEETINGS | REGULA INSTRUCTI AMOUNT 75,840,355 737,627,339 20,199,510 4,624,421 32,254,887 10,178,788 880,725,300 | | STUDENT SUP SERVICES AMOUNT 6,253,317 130,734,314 140,350,071 | | ADULT LEARN CENTRES AMOUNT 813.574 | % | COMMUNI EDUCATIC AMOUNT | | DIVISIONA ADMINISTRAT AMOUNT | |
|--|--|---------------------------|--|------------|---|------------|-------------------------------|-----|------------------------------------|------------|
| SALARIES TRUSTEES REMUNERATION EXECUTIVE, MANAGERIAL & SUPERVISORY INSTRUCTIONAL - TEACHING INSTRUCTIONAL - OTHER TECHNICAL, SPECIALIZED AND SERVICE SECRETARIAL, CLERICAL AND OTHER CLINICIAN INFORMATION TECHNOLOGY TOTAL SALARIES EMPLOYEE BENEFITS AND ALLOWANCES SERVICES PROFESSIONAL, TECHNICAL & SPECIALIZED COMMUNICATIONS UTILITY SERVICES | AMOUNT 75,840,355 737,627,339 20,199,510 4,624,421 32,254,887 10,178,788 | 4.1 39.7 1.1 0.2 | AMOUNT 6,253,317 130,734,314 140,350,071 | % 0.3 | AMOUNT | % | | | AMOUNT | - |
| SALARIES TRUSTEES REMUNERATION EXECUTIVE, MANAGERIAL & SUPERVISORY INSTRUCTIONAL - TEACHING INSTRUCTIONAL - OTHER TECHNICAL, SPECIALIZED AND SERVICE SECRETARIAL, CLERICAL AND OTHER CLINICIAN INFORMATION TECHNOLOGY TOTAL SALARIES EMPLOYEE BENEFITS AND ALLOWANCES SERVICES PROFESSIONAL, TECHNICAL & SPECIALIZED COMMUNICATIONS UTILITY SERVICES | 75,840,355 737,627,339 20,199,510 4,624,421 32,254,887 10,178,788 | 4.1 39.7 1.1 0.2 | 6,253,317 130,734,314 140,350,071 | 0.3 | | | | % | | % |
| TRUSTEES REMUNERATION EXECUTIVE, MANAGERIAL & SUPERVISORY INSTRUCTIONAL - TEACHING INSTRUCTIONAL - OTHER TECHNICAL, SPECIALIZED AND SERVICE SECRETARIAL, CLERICAL AND OTHER CLINICIAN INFORMATION TECHNOLOGY TOTAL SALARIES EMPLOYEE BENEFITS AND ALLOWANCES SERVICES PROFESSIONAL, TECHNICAL & SPECIALIZED COMMUNICATIONS UTILITY SERVICES | 737,627,339 20,199,510 4,624,421 32,254,887 10,178,788 | 39.7 1.1 0.2 | 130,734,314 140,350,071 | | 813 574 | | | | | |
| EXECUTIVE, MANAGERIAL & SUPERVISORY INSTRUCTIONAL - TEACHING INSTRUCTIONAL - OTHER TECHNICAL, SPECIALIZED AND SERVICE SECRETARIAL, CLERICAL AND OTHER CLINICIAN INFORMATION TECHNOLOGY TOTAL SALARIES EMPLOYEE BENEFITS AND ALLOWANCES SERVICES PROFESSIONAL, TECHNICAL & SPECIALIZED COMMUNICATIONS UTILITY SERVICES | 737,627,339 20,199,510 4,624,421 32,254,887 10,178,788 | 39.7 1.1 0.2 | 130,734,314 140,350,071 | | 813 574 | | | | | |
| INSTRUCTIONAL - TEACHING INSTRUCTIONAL - OTHER TECHNICAL, SPECIALIZED AND SERVICE SECRETARIAL, CLERICAL AND OTHER CLINICIAN INFORMATION TECHNOLOGY TOTAL SALARIES EMPLOYEE BENEFITS AND ALLOWANCES SERVICES PROFESSIONAL, TECHNICAL & SPECIALIZED COMMUNICATIONS UTILITY SERVICES | 737,627,339 20,199,510 4,624,421 32,254,887 10,178,788 | 39.7 1.1 0.2 | 130,734,314 140,350,071 | | 813 574 | | | | 3,531,338 | |
| INSTRUCTIONAL - OTHER TECHNICAL, SPECIALIZED AND SERVICE SECRETARIAL, CLERICAL AND OTHER CLINICIAN INFORMATION TECHNOLOGY TOTAL SALARIES EMPLOYEE BENEFITS AND ALLOWANCES SERVICES PROFESSIONAL, TECHNICAL & SPECIALIZED COMMUNICATIONS UTILITY SERVICES | 20,199,510 4,624,421 32,254,887 10,178,788 | 1.1 0.2 | 140,350,071 | 70 | 010,014 | 0.0 | 801,172 | 0.0 | 19,096,716 | 1.0 |
| TECHNICAL, SPECIALIZED AND SERVICE SECRETARIAL, CLERICAL AND OTHER CLINICIAN INFORMATION TECHNOLOGY TOTAL SALARIES EMPLOYEE BENEFITS AND ALLOWANCES SERVICES PROFESSIONAL, TECHNICAL & SPECIALIZED COMMUNICATIONS UTILITY SERVICES | 4,624,421 32,254,887 10,178,788 | 0.2 | - / / - | 1.0 | 4,986,738 | 0.3 | 7,703,704 | 0.4 | | |
| SECRETARIAL, CLERICAL AND OTHER CLINICIAN INFORMATION TECHNOLOGY TOTAL SALARIES EMPLOYEE BENEFITS AND ALLOWANCES SERVICES PROFESSIONAL, TECHNICAL & SPECIALIZED COMMUNICATIONS UTILITY SERVICES | 32,254,887 10,178,788 | _ | 4 004 005 | 7.6 | 320,893 | 0.0 | 2,742,790 | 0.1 | | |
| CLINICIAN INFORMATION TECHNOLOGY TOTAL SALARIES EMPLOYEE BENEFITS AND ALLOWANCES SERVICES PROFESSIONAL, TECHNICAL & SPECIALIZED COMMUNICATIONS UTILITY SERVICES | 10,178,788 | 1.7 | 1,001,362 | 0.1 | 238,494 | 0.0 | 1,482,556 | 0.1 | 4,520,998 | 0.2 |
| INFORMATION TECHNOLOGY TOTAL SALARIES EMPLOYEE BENEFITS AND ALLOWANCES SERVICES PROFESSIONAL, TECHNICAL & SPECIALIZED COMMUNICATIONS UTILITY SERVICES | , , | | 2,547,764 | 0.1 | 474,568 | 0.0 | 987,195 | 0.1 | 13,990,598 | 0.8 |
| TOTAL SALARIES EMPLOYEE BENEFITS AND ALLOWANCES SERVICES PROFESSIONAL, TECHNICAL & SPECIALIZED COMMUNICATIONS UTILITY SERVICES | , , | | 27,534,622 | 1.5 | | | 317,976 | | | |
| EMPLOYEE BENEFITS AND ALLOWANCES SERVICES PROFESSIONAL, TECHNICAL & SPECIALIZED COMMUNICATIONS UTILITY SERVICES | 880 725 300 | 0.5 | 109,201 | 0.0 | | | 45,512 | 0.0 | 1,256,264 | 0.1 |
| SERVICES PROFESSIONAL, TECHNICAL & SPECIALIZED COMMUNICATIONS UTILITY SERVICES | 000,120,000 | 47.4 | 308,530,651 | 16.6 | 6,834,267 | 0.4 | 14,080,905 | 0.8 | 42,395,914 | 2.3 |
| PROFESSIONAL, TECHNICAL & SPECIALIZED COMMUNICATIONS UTILITY SERVICES | 53,264,140 | 2.9 | 28,676,164 | 1.5 | 459,460 | 0.0 | 1,138,263 | 0.1 | 4,891,561 | 0.3 |
| COMMUNICATIONS UTILITY SERVICES | | | | | | | | | | |
| UTILITY SERVICES | 5,383,141 | 0.3 | 5,430,748 | 0.3 | 139,812 | 0.0 | 1,191,258 | 0.1 | 4,267,734 | 0.2 |
| | 4,508,311 | 0.2 | 284,767 | 0.0 | 64,607 | 0.0 | 75,036 | 0.0 | 1,164,730 | 0.1 |
| | | | | | 44,933 | 0.0 | | | | |
| | 2,567,950 | 0.1 | 1,904,300 | 0.1 | 90,454 | 0.0 | 219,123 | 0.0 | 2,671,444 | 0.1 |
| TRANSPORTATION OF PUPILS | 2,007,000 | 0.1 | 1,004,000 | 0.1 | 50,404 | 0.0 | 210,120 | 0.0 | 2,071,444 | 0.1 |
| TUITION | 411,644 | 0.0 | 120,531 | 0.0 | 974 | 0.0 | | | | |
| PRINTING AND BINDING | , | 0.0 | , | 0.0 | 1,008 | 0.0 | 104.000 | 0.0 | 240.272 | 0.0 |
| INSURANCE AND BOND PREMIUMS | 432,354 | | 17,422 | | 886 | | 124,893 | 0.0 | 219,273 | 0.0 0.1 |
| MAINTENANCE AND REPAIR SERVICES | 132,817 | 0.0 0.1 | 15,486 | 0.0 | | 0.0 0.0 | 42.882 | 0.0 | 1,119,345 242.884 | - |
| | 2,700,263 | 0.1 | 74,065 | 0.0 0.0 | 25,185 | 0.0 | <i>,</i> | 0.0 | , | 0.0 0.0 |
| RENTALS PROPERTY TAXES | 2,723,154 | 0.1 | 154,398 | 0.0 | 397,439 2,356 | 0.0 | 372,473 | 0.0 | (121,543) | 0.0 |
| ADVERTISING | 343.826 | 0.0 | 30,312 | 0.0 | 11,792 | 0.0 | 73,622 | 0.0 | 564,008 | 0.0 |
| DUES AND FEES | 992,440 | 0.0 | 81,273 | 0.0 | 215 | 0.0 | 7,124 | 0.0 | 2,024,954 | 0.0 |
| PROFESSIONAL AND STAFF DEVELOPMENT | 992,440 218,463 | 0.1 | 132,756 | 0.0 | 36,468 | 0.0 | 59,057 | 0.0 | 2,024,954 | 0.1 |
| INFORMATION TECHNOLOGY SERVICES | 5,670,263 | 0.0 | 61,595 | 0.0 | 24,430 | 0.0 | 14,660 | 0.0 | 1,437,512 | 0.1 |
| TOTAL SERVICES | 26,084,626 | 0.3 1.4 | 8,307,653 | 0.0 0.4 | 840,559 | 0.0 | 2,180,128 | 0.0 | 14,802,063 | 0.1 |
| SUPPLIES AND EQUIPMENT | 20,004,020 | 1.4 | 0,307,033 | 0.4 | 040,555 | 0.0 | 2,100,120 | 0.1 | 14,002,005 | 0.0 |
| SUPPLIES | 27,543,627 | 1.5 | 2,707,141 | 0.1 | 104,104 | 0.0 | 1,460,569 | 0.1 | 1,751,397 | 0.1 |
| CURRICULAR AND MEDIA MATERIALS | 10,284,838 | 0.6 | 798,193 | 0.0 | 40,645 | 0.0 | 118,019 | 0.0 | 165,384 | 0.0 |
| MINOR EQUIPMENT | 9,429,834 | 0.5 | 476,180 | 0.0 | 20,804 | 0.0 | 64,596 | 0.0 | 303,977 | 0.0 |
| INFORMATION TECHNOLOGY EQUIPMENT | 16,739,580 | 0.9 | 618,354 | 0.0 | 49,134 | 0.0 | 101,284 | 0.0 | 718,331 | 0.0 |
| TOTAL SUPPLIES AND EQUIPMENT | 63,997,879 | 3.4 | 4,599,868 | 0.2 | 214,687 | 0.0 | 1,744,468 | 0.0 | 2,939,089 | 0.0 |
| TRANSFERS | , | | , | | , | | ,, | | , , 2 | |
| RECHARGE ⁽¹⁾ | | | | | 59,440 | | | | . I | |
| TOTAL TRANSFERS | | | | | | | | | (59 440) | |
| PROVINCE | | | | | 59,440 | <u> </u> | ł | | (59,440) (59,440) | |

(1) Reallocation of administration costs associated with Adult Learning Centre operations from Function 500 to Function 300.

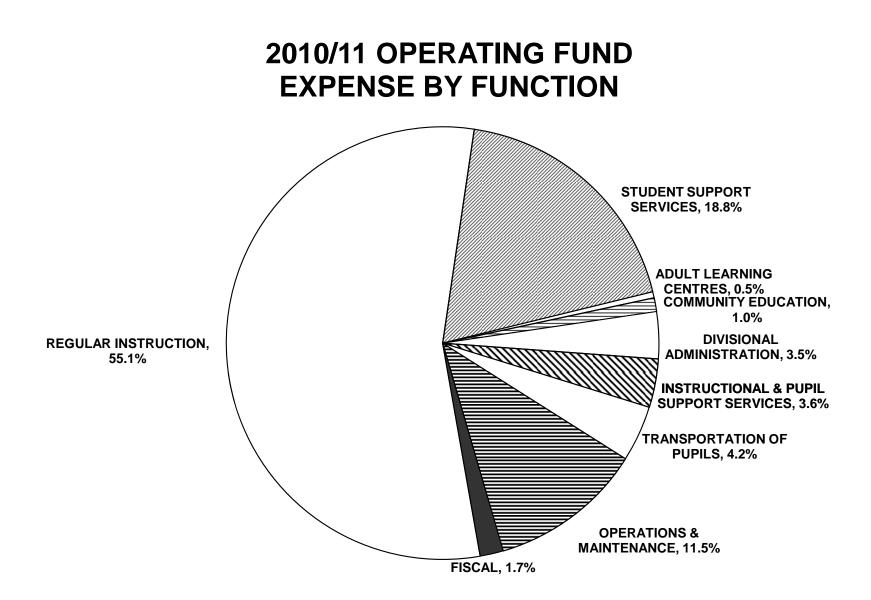
- 12 -

OPERATING FUND 2010/2011 ACTUAL

13 -

EXPENSE BY 2ND LEVEL OBJECT AS A PERCENTAGE OF TOTAL OPERATING FUND EXPENSES

| | FUNCTION | | | | | | | | | |
|---------------------------------------|-------------------|------|------------|------|-------------|------|------------|-----|---------------|-------|
| | INSTRUCTIONAL & O | THER | TRANSPORTA | TION | OPERATIONS | AND | | | | |
| | SUPPORT SERVIC | ES | OF PUPIL | S | MAINTENAN | CE | FISCA | L | TOTAL | |
| OBJECT | AMOUNT | % | AMOUNT | % | AMOUNT | % | AMOUNT | % | AMOUNT | % |
| SALARIES | | | | | | | | | | |
| TRUSTEES REMUNERATION | | | | | | | | | 3,531,338 | 0.2 |
| EXECUTIVE, MANAGERIAL & SUPERVISORY | 2,383,033 | 0.1 | 2,353,239 | 0.1 | 3,791,417 | 0.2 | | | 111,332,823 | 6.0 |
| INSTRUCTIONAL - TEACHING | 23,387,629 | 1.3 | | | | | | | 904,439,724 | 48.7 |
| INSTRUCTIONAL - OTHER | 9,753,992 | 0.5 | 288,461 | 0.0 | | | | | 173,655,717 | 9.3 |
| TECHNICAL, SPECIALIZED AND SERVICE | 5,778,942 | 0.3 | 31,578,795 | 1.7 | 89,913,895 | 4.8 | | | 139,139,463 | 7.5 |
| SECRETARIAL, CLERICAL AND OTHER | 2,878,183 | 0.2 | 1,151,814 | 0.1 | 1,483,923 | 0.1 | | | 55,768,932 | 3.0 |
| CLINICIAN | | | | | | | | | 27,852,598 | 1.5 |
| INFORMATION TECHNOLOGY | 355,321 | 0.0 | | | 59,807 | 0.0 | | | 12,004,893 | 0.6 |
| TOTAL SALARIES | 44,537,100 | 2.4 | 35,372,309 | 1.9 | 95,249,042 | 5.1 | | | 1,427,725,488 | 76.8 |
| EMPLOYEE BENEFITS AND ALLOWANCES | 3,915,219 | 0.2 | 4,676,517 | 0.3 | 14,451,455 | 0.8 | | | 111,472,779 | 6.0 |
| SERVICES | | | | | | | | | | |
| PROFESSIONAL, TECHNICAL & SPECIALIZED | 1,656,822 | 0.1 | 251,751 | 0.0 | 4,973,331 | 0.3 | | | 23,294,597 | 1.3 |
| COMMUNICATIONS | 209,229 | 0.0 | 256,104 | 0.0 | 787,157 | 0.0 | | | 7,349,941 | 0.4 |
| UTILITY SERVICES | | | | | 40,823,164 | 2.2 | | | 40,868,097 | 2.2 |
| TRAVEL AND MEETINGS | 825,876 | 0.0 | 936,492 | 0.1 | 752,604 | 0.0 | | | 9,968,243 | 0.5 |
| TRANSPORTATION OF PUPILS | | | 17,890,052 | 1.0 | | | | | 17,890,052 | 1.0 |
| TUITION | | | | | | | | | 533,149 | 0.0 |
| PRINTING AND BINDING | 29,387 | 0.0 | 17,265 | 0.0 | 5,252 | 0.0 | | | 846,854 | 0.0 |
| INSURANCE AND BOND PREMIUMS | 68,183 | 0.0 | 803,330 | 0.0 | 6,150,227 | 0.3 | | | 8,290,274 | 0.4 |
| MAINTENANCE AND REPAIR SERVICES | 160,522 | 0.0 | 1,392,802 | 0.1 | 23,933,630 | 1.3 | | | 28,572,233 | 1.5 |
| RENTALS | 144,508 | 0.0 | 660,927 | 0.0 | 2,815,788 | 0.2 | | | 7,147,144 | 0.4 |
| PROPERTY TAXES | | | | | 4,371,038 | 0.2 | | | 4,373,394 | 0.2 |
| ADVERTISING | 20,708 | 0.0 | 20,793 | 0.0 | 55,248 | 0.0 | | | 1,120,309 | 0.1 |
| DUES AND FEES | 171,628 | 0.0 | 41,283 | 0.0 | 43,691 | 0.0 | | | 3,362,608 | 0.2 |
| PROFESSIONAL AND STAFF DEVELOPMENT | 7,785,307 | 0.4 | 161,107 | 0.0 | 228,438 | 0.0 | | | 9,833,318 | 0.5 |
| INFORMATION TECHNOLOGY SERVICES | 457,308 | 0.0 | 92,712 | 0.0 | 219,686 | 0.0 | | | 7,978,166 | 0.4 |
| TOTAL SERVICES | 11,529,478 | 0.6 | 22,524,618 | 1.2 | 85,159,254 | 4.6 | | | 171,428,379 | 9.2 |
| SUPPLIES AND EQUIPMENT | | | | | | | | | | |
| SUPPLIES | 3,646,175 | 0.2 | 14,783,118 | 0.8 | 16,839,819 | 0.9 | | | 68,835,950 | 3.7 |
| CURRICULAR AND MEDIA MATERIALS | 2,895,066 | 0.2 | 6,068 | 0.0 | 11,992 | 0.0 | | | 14,320,205 | 0.8 |
| MINOR EQUIPMENT | 350,521 | 0.0 | 378,424 | 0.0 | 1,921,096 | 0.1 | | | 12,945,432 | 0.7 |
| INFORMATION TECHNOLOGY EQUIPMENT | 522,255 | 0.0 | 40,613 | 0.0 | 193,069 | 0.0 | | | 18,982,620 | 1.0 |
| TOTAL SUPPLIES AND EQUIPMENT | 7,414,017 | 0.4 | 15,208,223 | 0.8 | 18,965,976 | 1.0 | | | 115,084,207 | 6.2 |
| TRANSFERS | | | | | | | | | | |
| RECHARGE ⁽¹⁾ | | | | | | | | | | |
| DEBT SERVICES | | | | | | | 1,711,980 | 0.1 | 1,711,980 | 0.1 |
| BAD DEBT EXPENSE | | | | | | | (15,265) | 0.0 | (15,265) | 0.0 |
| OTHER GOVERNMENT AUTHORITIES | | | | | | | 30,573,690 | 1.6 | 30,573,690 | 1.6 |
| TOTAL TRANSFERS | | | | | | | 32,270,405 | 1.7 | 32,270,405 | 1.7 |
| PROVINCE | 67,395,814 | 3.6 | 77,781,667 | 4.2 | 213,825,727 | 11.5 | 32,270,405 | 1.7 | 1,857,981,258 | 100.0 |



ANALYSIS OF EXPENSE BY FUNCTION OPERATING FUND 2010/2011 ACTUAL

| | | | | STUDENT | | т | ADULT LEARNING | | |
|------------------------|---------------|---------|-------|-------------|-------|-------|----------------|------|--|
| | REGULAR IN | ISTRUCT | ION | SER | /ICES | | CENTRES | | |
| | | | PER | | | PER | | | |
| DIVISION / DISTRICT | AMOUNT | % | PUPIL | AMOUNT | % | PUPIL | AMOUNT | % | |
| BEAUTIFUL PLAINS | 8,596,459 | 60.1 | 5,933 | 1,941,763 | 13.6 | 1,340 | | | |
| BORDER LAND | 15,533,158 | 57.1 | 6,491 | 4,306,835 | 15.8 | 1,800 | 502,318 | 1.8 | |
| BRANDON | 39,749,390 | 58.9 | 5,377 | 14,312,124 | 21.2 | 1,936 | | | |
| DSFM | 35,599,432 | 55.6 | 7,264 | 8,518,843 | 13.3 | 1,738 | 196,974 | 0.3 | |
| EVERGREEN | 9,376,541 | 54.0 | 5,980 | 2,809,636 | 16.2 | 1,792 | | | |
| FLIN FLON | 6,940,159 | 55.7 | 6,764 | 1,916,378 | 15.4 | 1,868 | 94,377 | 0.8 | |
| FORT LA BOSSE | 8,705,232 | 56.1 | 6,516 | 2,123,111 | 13.7 | 1,589 | | | |
| FRONTIER | 45,921,942 | 42.9 | 7,764 | 16,639,902 | 15.5 | 2,813 | 1,939,416 | 1.8 | |
| GARDEN VALLEY | 21,218,468 | 60.8 | 5,114 | 6,425,099 | 18.4 | 1,548 | | | |
| HANOVER | 37,770,351 | 62.3 | 5,222 | 8,733,501 | 14.4 | 1,208 | | | |
| INTERLAKE | 16,788,431 | 54.5 | 5,820 | 5,463,374 | 17.7 | 1,894 | | | |
| KELSEY | 8,711,527 | 48.6 | 5,467 | 4,065,433 | 22.7 | 2,551 | 573,477 | 3.2 | |
| LAKESHORE | 7,748,286 | 52.3 | 6,249 | 2,516,258 | 17.0 | 2,029 | 243,272 | 1.6 | |
| LORD SELKIRK | 27,641,450 | 58.7 | 6,374 | 7,737,441 | 16.4 | 1,784 | 329,081 | 0.7 | |
| LOUIS RIEL | 77,338,589 | 54.9 | 5,651 | 29,641,084 | 21.1 | 2,166 | | | |
| MOUNTAIN VIEW | 19,688,350 | 56.6 | 6,271 | 4,909,416 | 14.1 | 1,564 | | | |
| MYSTERY LAKE | 19,764,948 | 54.7 | 6,925 | 6,685,903 | 18.5 | 2,342 | | | |
| PARK WEST | 12,561,401 | 56.7 | 6,360 | 3,150,899 | 14.2 | 1,595 | 74,083 | 0.3 | |
| PEMBINA TRAILS | 72,903,528 | 56.3 | 6,005 | 26,593,128 | 20.5 | 2,191 | | | |
| PINE CREEK | 7,078,480 | 58.7 | 6,267 | 1,498,247 | 12.4 | 1,326 | | | |
| PORTAGE LA PRAIRIE | 17,248,844 | 56.4 | 5,529 | 6,168,581 | 20.2 | 1,977 | 2,688 | 0.0 | |
| PRAIRIE ROSE | 12,976,129 | 56.5 | 6,355 | 3,243,869 | 14.1 | 1,589 | 243,509 | 1.1 | |
| PRAIRIE SPIRIT | 13,519,354 | 56.6 | 6,443 | 3,146,923 | 13.2 | 1,500 | | | |
| RED RIVER VALLEY | 12,718,951 | 57.5 | 6,254 | 3,065,171 | 13.9 | 1,507 | | | |
| RIVER EAST TRANSCONA | 89,677,295 | 57.2 | 5,663 | 29,476,411 | 18.8 | 1,861 | 967,520 | 0.6 | |
| ROLLING RIVER | 11,477,991 | 57.9 | 6,514 | 2,768,279 | 14.0 | 1,571 | 137,393 | 0.7 | |
| SEINE RIVER | 20,263,044 | 55.3 | 5,613 | 7,279,135 | 19.9 | 2,016 | 290,172 | 0.8 | |
| SEVEN OAKS | 57,285,159 | 59.2 | 5,857 | 16,905,683 | 17.5 | 1,729 | 519,067 | 0.5 | |
| SOUTHWEST HORIZON | 10,504,327 | 56.8 | 6,486 | 2,323,545 | 12.6 | 1,435 | | | |
| ST. JAMES-ASSINIBOIA | 49,920,180 | 57.1 | 6,088 | 17,884,699 | 20.4 | 2,181 | | | |
| SUNRISE | 28,748,826 | 53.1 | 6,243 | 10,219,367 | 18.9 | 2,219 | 982,957 | 1.8 | |
| SWAN VALLEY | 10,548,434 | 56.8 | 6,803 | 3,237,602 | 17.4 | 2,088 | | | |
| TURTLE MOUNTAIN | 5,860,870 | 53.0 | 5,984 | 1,968,429 | 17.8 | 2,010 | 228,573 | 2.1 | |
| TURTLE RIVER | 5,149,434 | 57.0 | 7,025 | 1,398,182 | 15.5 | 1,907 | | | |
| WESTERN | 8,690,582 | 58.5 | 5,351 | 2,411,644 | 16.2 | 1,485 | 360,000 | 2.4 | |
| WINNIPEG | 169,846,403 | 51.8 | 5,743 | 78,628,441 | 24.0 | 2,659 | 723,536 | 0.2 | |
| PROVINCE | 1,024,071,945 | 55.1 | 5,971 | 350,114,336 | 18.8 | 2,041 | 8,408,413 | 0.5 | |
| WHITESHELL | 1,753,563 | 58.2 | 9,530 | 365,330 | 12.1 | 1,985 | | | |
| WPG. TECHNICAL COLLEGE | 4,838,278 | 34.3 | 7,791 | 783,956 | 5.6 | 1,262 | 2,325,124 | 16.5 | |

ANALYSIS OF EXPENSE BY FUNCTION OPERATING FUND 2010/2011 ACTUAL

| | COMMUNITY EDU | CATION | DIVIS | IONAL | | INSTRUCTIO | NAL & O | THER |
|------------------------|---------------|--------|------------|----------|-------|------------|---------|-------|
| | AND SERVIC | ES | ADMINIS | STRATION | N | SUPPORT | SERVICI | ES |
| | | | | | PER | | | PER |
| DIVISION / DISTRICT | AMOUNT | % | AMOUNT | % | PUPIL | AMOUNT | % | PUPIL |
| BEAUTIFUL PLAINS | 19,782 | 0.1 | 568,358 | 4.0 | 392 | 295,671 | 2.1 | 204 |
| BORDER LAND | 46,271 | 0.2 | 803,856 | 3.0 | 336 | 597,747 | 2.2 | 250 |
| BRANDON | 227,537 | 0.3 | 1,975,542 | 2.9 | 267 | 2,098,211 | 3.1 | 284 |
| DSFM | 864,436 | 1.4 | 2,416,516 | 3.8 | 493 | 2,227,973 | 3.5 | 455 |
| EVERGREEN | 277,510 | 1.6 | 782,817 | 4.5 | 499 | 490,377 | 2.8 | 313 |
| FLIN FLON | 11,700 | 0.1 | 651,585 | 5.2 | 635 | 374,903 | 3.0 | 365 |
| FORT LA BOSSE | 269,570 | 1.7 | 726,567 | 4.7 | 544 | 357,198 | 2.3 | 267 |
| FRONTIER | 2,342,263 | 2.2 | 5,783,178 | 5.4 | 978 | 6,424,847 | 6.0 | 1,086 |
| GARDEN VALLEY | 41,767 | 0.1 | 1,217,847 | 3.5 | 294 | 807,929 | 2.3 | 195 |
| HANOVER | 103,542 | 0.2 | 1,695,990 | 2.8 | 234 | 1,879,035 | 3.1 | 260 |
| INTERLAKE | 177,098 | 0.6 | 1,140,085 | 3.7 | 395 | 1,219,663 | 4.0 | 423 |
| KELSEY | 55,496 | 0.3 | 679,318 | 3.8 | 426 | 484,251 | 2.7 | 304 |
| LAKESHORE | 280,468 | 1.9 | 564,101 | 3.8 | 455 | 423,166 | 2.9 | 341 |
| LORD SELKIRK | 448,095 | 1.0 | 1,609,644 | 3.4 | 371 | 1,348,387 | 2.9 | 311 |
| LOUIS RIEL | 907,120 | 0.6 | 4,784,648 | 3.4 | 350 | 6,980,429 | 5.0 | 510 |
| MOUNTAIN VIEW | 86,788 | 0.2 | 1,139,018 | 3.3 | 363 | 1,222,363 | 3.5 | 389 |
| MYSTERY LAKE | 42,327 | 0.1 | 1,810,485 | 5.0 | 634 | 2,413,071 | 6.7 | 845 |
| PARK WEST | 46,168 | 0.2 | 974,305 | 4.4 | 493 | 587,960 | 2.7 | 298 |
| PEMBINA TRAILS | 944,180 | 0.7 | 4,370,884 | 3.4 | 360 | 5,793,304 | 4.5 | 477 |
| PINE CREEK | 11,515 | 0.1 | 496,120 | 4.1 | 439 | 351,558 | 2.9 | 311 |
| PORTAGE LA PRAIRIE | 29,840 | 0.1 | 1,087,545 | 3.6 | 349 | 1,102,647 | 3.6 | 353 |
| PRAIRIE ROSE | 22,625 | 0.1 | 932,809 | 4.1 | 457 | 618,234 | 2.7 | 303 |
| PRAIRIE SPIRIT | 13,943 | 0.1 | 975,410 | 4.1 | 465 | 641,019 | 2.7 | 305 |
| RED RIVER VALLEY | 21,154 | 0.1 | 900,852 | 4.1 | 443 | 430,905 | 1.9 | 212 |
| RIVER EAST TRANSCONA | 1,183,762 | 0.8 | 4,842,338 | 3.1 | 306 | 6,416,584 | 4.1 | 405 |
| ROLLING RIVER | 22,671 | 0.1 | 852,618 | 4.3 | 484 | 562,917 | 2.8 | 319 |
| SEINE RIVER | 43,909 | 0.1 | 1,400,777 | 3.8 | 388 | 883,810 | 2.4 | 245 |
| SEVEN OAKS | 955,454 | 1.0 | 3,033,596 | 3.1 | 310 | 3,306,841 | 3.4 | 338 |
| SOUTHWEST HORIZON | 57,088 | 0.3 | 809,025 | 4.4 | 500 | 675,253 | 3.7 | 417 |
| ST. JAMES-ASSINIBOIA | 879,172 | 1.0 | 3,177,786 | 3.6 | 388 | 3,258,989 | 3.7 | 397 |
| SUNRISE | 217,047 | 0.4 | 1,956,281 | 3.6 | 425 | 1,597,876 | 2.9 | 347 |
| SWAN VALLEY | 74,062 | 0.4 | 738,521 | 4.0 | 476 | 368,181 | 2.0 | 237 |
| TURTLE MOUNTAIN | 12,978 | 0.1 | 608,054 | 5.5 | 621 | 383,700 | 3.5 | 392 |
| TURTLE RIVER | 5,991 | 0.1 | 327,715 | 3.6 | 447 | 235,680 | 2.6 | 322 |
| WESTERN | 27,474 | 0.2 | 546,631 | 3.7 | 337 | 474,968 | 3.2 | 292 |
| WINNIPEG | 8,372,961 | 2.6 | 8,588,365 | 2.6 | 290 | 10,060,167 | 3.1 | 340 |
| PROVINCE | 19,143,764 | 1.0 | 64,969,187 | 3.5 | 379 | 67,395,814 | 3.6 | 393 |
| WHITESHELL | 9,000 | 0.3 | 294,726 | 9.8 | 1,602 | 61,165 | 2.0 | 332 |
| WPG. TECHNICAL COLLEGE | 3,521,124 | 25.0 | 1,053,290 | 7.5 | 1,696 | 416,983 | 3.0 | 671 |

ANALYSIS OF EXPENSE BY FUNCTION OPERATING FUND 2010/2011 ACTUAL

| | TRANSP | ORTATIO | Л | OPERAT | IONS A | ND | | | | |
|------------------------|------------|---------|-------|-------------|--------|-------|------------|------|-------|--|
| | OF P | UPILS | | MAINT | ENANCE | | FI | SCAL | | |
| | | | PER | | | PER | | | PER | |
| DIVISION / DISTRICT | AMOUNT | % | PUPIL | AMOUNT | % | PUPIL | AMOUNT | % | PUPIL | |
| BEAUTIFUL PLAINS | 1,008,906 | 7.1 | 696 | 1,633,308 | 11.4 | 1,127 | 241,459 | 1.7 | 167 | |
| BORDER LAND | 2,036,911 | 7.5 | 851 | 2,925,408 | 10.8 | 1,222 | 434,264 | 1.6 | 181 | |
| BRANDON | 1,716,564 | 2.5 | 232 | 6,223,588 | 9.2 | 842 | 1,138,899 | 1.7 | 154 | |
| DSFM | 6,612,426 | 10.3 | 1,349 | 6,554,439 | 10.2 | 1,337 | 984,510 | 1.5 | 201 | |
| EVERGREEN | 1,168,902 | 6.7 | 745 | 2,143,011 | 12.3 | 1,367 | 305,285 | 1.8 | 195 | |
| FLIN FLON | 294,583 | 2.4 | 287 | 1,973,290 | 15.8 | 1,923 | 197,317 | 1.6 | 192 | |
| FORT LA BOSSE | 1,223,607 | 7.9 | 916 | 1,800,714 | 11.6 | 1,348 | 313,424 | 2.0 | 235 | |
| FRONTIER | 8,678,500 | 8.1 | 1,467 | 17,417,165 | 16.3 | 2,945 | 2,009,018 | 1.9 | 340 | |
| GARDEN VALLEY | 1,725,363 | 4.9 | 416 | 2,855,005 | 8.2 | 688 | 616,119 | 1.8 | 148 | |
| HANOVER | 3,097,588 | 5.1 | 428 | 6,255,910 | 10.3 | 865 | 1,098,414 | 1.8 | 152 | |
| INTERLAKE | 1,971,188 | 6.4 | 683 | 3,536,026 | 11.5 | 1,226 | 519,496 | 1.7 | 180 | |
| KELSEY | 536,518 | 3.0 | 337 | 2,520,164 | 14.1 | 1,582 | 307,835 | 1.7 | 193 | |
| LAKESHORE | 1,388,316 | 9.4 | 1,120 | 1,422,891 | 9.6 | 1,147 | 235,338 | 1.6 | 190 | |
| LORD SELKIRK | 2,201,196 | 4.7 | 508 | 4,931,601 | 10.5 | 1,137 | 827,852 | 1.8 | 191 | |
| LOUIS RIEL | 2,830,578 | 2.0 | 207 | 15,829,489 | 11.2 | 1,157 | 2,462,123 | 1.7 | 180 | |
| MOUNTAIN VIEW | 2,704,110 | 7.8 | 861 | 4,305,855 | 12.4 | 1,372 | 703,411 | 2.0 | 224 | |
| MYSTERY LAKE | 206,906 | 0.6 | 72 | 4,615,620 | 12.8 | 1,617 | 608,890 | 1.7 | 213 | |
| PARK WEST | 1,955,535 | 8.8 | 990 | 2,560,773 | 11.6 | 1,297 | 255,598 | 1.2 | 129 | |
| PEMBINA TRAILS | 2,230,312 | 1.7 | 184 | 14,481,980 | 11.2 | 1,193 | 2,245,557 | 1.7 | 185 | |
| PINE CREEK | 1,100,083 | 9.1 | 974 | 1,345,628 | 11.2 | 1,191 | 186,122 | 1.5 | 165 | |
| PORTAGE LA PRAIRIE | 909,453 | 3.0 | 292 | 3,474,068 | 11.4 | 1,114 | 539,352 | 1.8 | 173 | |
| PRAIRIE ROSE | 1,685,380 | 7.3 | 825 | 2,847,058 | 12.4 | 1,394 | 377,252 | 1.6 | 185 | |
| PRAIRIE SPIRIT | 2,125,581 | 8.9 | 1,013 | 3,065,034 | 12.8 | 1,461 | 411,627 | 1.7 | 196 | |
| RED RIVER VALLEY | 2,220,338 | 10.0 | 1,092 | 2,364,807 | 10.7 | 1,163 | 389,863 | 1.8 | 192 | |
| RIVER EAST TRANSCONA | 3,056,768 | 2.0 | 193 | 18,393,932 | 11.7 | 1,162 | 2,738,207 | 1.7 | 173 | |
| ROLLING RIVER | 1,483,056 | 7.5 | 842 | 2,170,494 | 10.9 | 1,232 | 355,575 | 1.8 | 202 | |
| SEINE RIVER | 2,194,282 | 6.0 | 608 | 3,612,672 | 9.9 | 1,001 | 668,255 | 1.8 | 185 | |
| SEVEN OAKS | 3,074,900 | 3.2 | 314 | 10,137,552 | 10.5 | 1,037 | 1,628,095 | 1.7 | 166 | |
| SOUTHWEST HORIZON | 1,663,492 | 9.0 | 1,027 | 2,070,175 | 11.2 | 1,278 | 379,926 | 2.1 | 235 | |
| ST. JAMES-ASSINIBOIA | 1,532,053 | 1.8 | 187 | 9,380,290 | 10.7 | 1,144 | 1,425,659 | 1.6 | 174 | |
| SUNRISE | 4,229,555 | 7.8 | 918 | 5,253,192 | 9.7 | 1,141 | 965,735 | 1.8 | 210 | |
| SWAN VALLEY | 1,384,002 | 7.5 | 893 | 1,926,024 | 10.4 | 1,242 | 294,761 | 1.6 | 190 | |
| TURTLE MOUNTAIN | 905,133 | 8.2 | 924 | 902,647 | 8.2 | 922 | 194,663 | 1.8 | 199 | |
| TURTLE RIVER | 872,065 | 9.7 | 1,190 | 895,948 | 9.9 | 1,222 | 142,996 | 1.6 | 195 | |
| WESTERN | 598,300 | 4.0 | 368 | 1,489,855 | 10.0 | 917 | 262,686 | 1.8 | 162 | |
| WINNIPEG | 5,159,217 | 1.6 | 174 | 40,510,114 | 12.4 | 1,370 | 5,804,822 | 1.8 | 196 | |
| PROVINCE | 77,781,667 | 4.2 | 454 | 213,825,727 | 11.5 | 1,247 | 32,270,405 | 1.7 | 188 | |
| WHITESHELL | 28,063 | 0.9 | 153 | 459,810 | 15.3 | 2,499 | 36,609 | 1.2 | 199 | |
| WPG. TECHNICAL COLLEGE | | | | 1,030,405 | 7.3 | 1,659 | 124,500 | 0.9 | 200 | |

PAGE 3 OF 3

| PAGE 1 OF 17 |
|--------------|

| | FUNCTION 100: REGU | LAR INSTRU | CTION | | | |
|------------------------|--------------------|------------|-------|------------|------------|--------|
| | | | | SEN | IIOR YEARS | |
| | ADMI | VISTRATION | | TECHNOL | OGY EDUCAT | ΓΙΟΝ |
| | | | PER | | | PER |
| DIVISION / DISTRICT | AMOUNT | % | PUPIL | AMOUNT | % | PUPIL |
| BEAUTIFUL PLAINS | 954,213 | 6.7 | 659 | | | |
| BORDER LAND | 2,163,262 | 8.0 | 904 | 973,776 | 3.6 | 7,474 |
| BRANDON | 4,500,668 | 6.7 | 609 | 2,825,727 | 4.2 | 6,845 |
| DSFM | 4,731,265 | 7.4 | 965 | | | |
| EVERGREEN | 1,278,866 | 7.4 | 816 | | | |
| FLIN FLON | 1,064,874 | 8.6 | 1,038 | 72,816 | 0.6 | 6,068 |
| FORT LA BOSSE | 1,181,036 | 7.6 | 884 | 172,251 | 1.1 | 4,006 |
| FRONTIER | 6,134,149 | 5.7 | 1,037 | | | |
| GARDEN VALLEY | 2,276,320 | 6.5 | 549 | 963,089 | 2.8 | 8,066 |
| HANOVER | 4,314,802 | 7.1 | 597 | 2,827,629 | 4.7 | 6,653 |
| INTERLAKE | 2,380,819 | 7.7 | 825 | | | |
| KELSEY | 1,192,149 | 6.6 | 748 | | | |
| LAKESHORE | 938,767 | 6.3 | 757 | 144,204 | 1.0 | 8,483 |
| LORD SELKIRK | 3,408,399 | 7.2 | 786 | 1,702,134 | 3.6 | 4,663 |
| LOUIS RIEL | 12,028,650 | 8.5 | 879 | 1,369,363 | 1.0 | 12,226 |
| MOUNTAIN VIEW | 2,796,015 | 8.0 | 891 | 817,814 | 2.4 | 4,673 |
| MYSTERY LAKE | 2,559,727 | 7.1 | 897 | 972,300 | 2.7 | 4,378 |
| PARK WEST | 1,399,046 | 6.3 | 708 | | | |
| PEMBINA TRAILS | 9,900,284 | 7.6 | 816 | | | |
| PINE CREEK | 728,506 | 6.0 | 645 | | | |
| PORTAGE LA PRAIRIE | 2,393,561 | 7.8 | 767 | 652,916 | 2.1 | 6,662 |
| PRAIRIE ROSE | 1,659,036 | 7.2 | 812 | 286,092 | 1.2 | 5,537 |
| PRAIRIE SPIRIT | 1,851,321 | 7.7 | 882 | 293,236 | 1.2 | 5,650 |
| RED RIVER VALLEY | 1,898,661 | 8.6 | 934 | 267,134 | 1.2 | 10,601 |
| RIVER EAST TRANSCONA | 11,426,559 | 7.3 | 722 | 3,419,645 | 2.2 | 6,634 |
| ROLLING RIVER | 1,429,216 | 7.2 | 811 | 145,139 | 0.7 | 12,197 |
| SEINE RIVER | 3,025,581 | 8.3 | 838 | | | |
| SEVEN OAKS | 7,320,742 | 7.6 | 749 | 557,369 | 0.6 | 3,667 |
| SOUTHWEST HORIZON | 1,147,073 | 6.2 | 708 | 78,059 | 0.4 | 6,346 |
| ST. JAMES-ASSINIBOIA | 7,196,139 | 8.2 | 878 | 1,769,537 | 2.0 | 4,545 |
| SUNRISE | 3,661,014 | 6.8 | 795 | | | |
| SWAN VALLEY | 1,328,260 | 7.2 | 857 | 957,212 | 5.2 | 6,652 |
| TURTLE MOUNTAIN | 618,208 | 5.6 | 631 | | | |
| TURTLE RIVER | 485,141 | 5.4 | 662 | | | |
| WESTERN | 1,026,682 | 6.9 | 632 | 358,729 | 2.4 | 7,972 |
| WINNIPEG | 25,880,757 | 7.9 | 875 | 4,655,645 | 1.4 | 8,262 |
| PROVINCE | 138,279,768 | 7.4 | 806 | 26,281,816 | 1.4 | 6,420 |
| WHITESHELL | 158,757 | 5.3 | 863 | | | |
| WPG. TECHNICAL COLLEGE | 703,191 | 5.0 | 1,132 | 3,952,332 | 28.0 | 6,995 |

| PAGE | 2 | OF | 17 |
|------|---|----|----|
| | | | |

| | FUNCTION 100: | REGULA | | CTION | | | | | |
|------------------------|---------------|--------|-------|-------------|-------|--------------------|------------|--------|-------|
| | | | | SINGLE TRAC | к сно | OLS ⁽¹⁾ | | | |
| | ENGLISH | LANGUA | GE | FRA | NÇAIS | | FRENCH | IMMERS | ION |
| | | | PER | | | PER | | | PER |
| DIVISION / DISTRICT | AMOUNT | % | PUPIL | AMOUNT | % | PUPIL | AMOUNT | % | PUPIL |
| BEAUTIFUL PLAINS | 7,642,246 | 53.4 | 5,274 | | | | | | |
| BORDER LAND | 12,396,120 | 45.6 | 5,478 | | | | | | |
| BRANDON | 26,211,079 | 38.9 | 4,880 | | | | 1,290,847 | 1.9 | 4,191 |
| DSFM | | | | 30,868,167 | 48.2 | 6,298 | | | |
| EVERGREEN | 8,097,675 | 46.7 | 5,164 | | | , | | | |
| FLIN FLON | 3,841,875 | 30.8 | 6,113 | | | | | | |
| FORT LA BOSSE | 7,351,945 | 47.4 | 5,686 | | | | | | |
| FRONTIER | 39,787,793 | 37.1 | 6,727 | | | | | | |
| GARDEN VALLEY | 17,979,059 | 51.5 | 4,461 | | | | | | |
| HANOVER | 30,627,920 | 50.5 | 4,499 | | | | | | |
| INTERLAKE | 13,197,513 | 42.8 | 5,109 | | | | | | |
| KELSEY | 4,123,205 | 23.0 | 4,470 | | | | | | |
| LAKESHORE | 6,665,315 | 45.0 | 5,450 | | | | | | |
| LORD SELKIRK | 17,656,675 | 37.5 | 5,843 | | | | 1,179,974 | 2.5 | 4,627 |
| LOUIS RIEL | 47,457,101 | 33.7 | 4,802 | | | | 15,584,362 | 11.1 | 4,425 |
| MOUNTAIN VIEW | 13,851,160 | 39.8 | 5,611 | | | | 648,918 | 1.9 | 3,886 |
| MYSTERY LAKE | 14,298,388 | 39.6 | 6,282 | | | | 040,910 | 1.5 | 5,000 |
| PARK WEST | 11,162,355 | 50.4 | 5,652 | | | | | | |
| PEMBINA TRAILS | 39,727,243 | 30.4 | 5,332 | | | | 6,938,555 | 5.4 | 4,919 |
| PINE CREEK | 6,349,974 | 52.6 | 5,622 | | | | 0,930,555 | 5.4 | 4,919 |
| PORTAGE LA PRAIRIE | | 37.5 | 5,022 | | | | | | |
| | 11,450,974 | 41.4 | | | | | 404.269 | 2.2 | C 100 |
| PRAIRIE ROSE | 9,492,406 | | 5,495 | | | | 494,368 | 2.2 | 6,180 |
| | 9,713,711 | 40.6 | 5,641 | | | | 4 404 007 | 5.0 | 0.040 |
| RED RIVER VALLEY | 8,583,518 | 38.8 | 5,051 | | | | 1,181,367 | 5.3 | 6,618 |
| RIVER EAST TRANSCONA | 46,533,539 | 29.7 | 5,015 | | | | 4,819,504 | 3.1 | 4,344 |
| | 9,903,636 | 49.9 | 5,659 | | | | 0.404.504 | 0.7 | 4 000 |
| SEINE RIVER | 8,343,586 | 22.8 | 4,686 | | | | 3,191,584 | 8.7 | 4,899 |
| SEVEN OAKS | 28,633,785 | 29.6 | 5,306 | | | | 1,119,796 | 1.2 | 4,755 |
| SOUTHWEST HORIZON | 9,279,195 | 50.2 | 5,773 | | | | | | |
| ST. JAMES-ASSINIBOIA | 29,987,276 | 34.3 | 5,288 | | | | 3,057,040 | 3.5 | 4,814 |
| SUNRISE | 16,452,546 | 30.4 | 5,359 | | | | | | |
| SWAN VALLEY | 6,971,260 | 37.5 | 5,955 | | | | | | |
| TURTLE MOUNTAIN | 5,242,662 | 47.4 | 5,352 | | | | | | |
| TURTLE RIVER | 4,326,774 | 47.9 | 6,280 | 337,519 | 3.7 | 7,671 | | | |
| WESTERN | 3,601,043 | 24.2 | 4,827 | | | | | | |
| WINNIPEG | 109,838,286 | 33.5 | 4,812 | | | | 4,894,186 | 1.5 | 4,740 |
| PROVINCE | 646,778,838 | 34.8 | 5,188 | 31,205,686 | 1.7 | 6,311 | 44,400,501 | 2.4 | 4,632 |
| WHITESHELL | 1,594,806 | 52.9 | 8,667 | | | | | | |
| WPG. TECHNICAL COLLEGE | 182,755 | 1.3 | 3,263 | | | | | | |

(1) 90% or more of Regular Instruction enrolment is in one language.

| | FUNCTION 100 | : REGUI | LAR INSTR | | | | | |
|------------------------|--------------|---------|-----------|----------|------------|--------------------|--------------|-------|
| | | | | DUAL | TRACK SCHO | OLS ⁽¹⁾ | | |
| | | | | NO. OF | | % IN DUAL TR | RACK SCHOOLS | |
| | | | PER | F.T.E. | | | FRENCH | |
| DIVISION / DISTRICT | AMOUNT | % | PUPIL | PUPILS | ENGLISH | FRANÇAIS | IMMERSION | OTHER |
| BEAUTIFUL PLAINS | | | | | | | | |
| BORDER LAND | | | | | | | | |
| BRANDON | 4,921,069 | 7.3 | 3,783 | 1,301.0 | 77.7 | | 22.3 | |
| DSFM | | | | | | | | |
| EVERGREEN | | | | | | | | |
| FLIN FLON | 1,960,594 | 15.7 | 5,086 | 385.5 | 75.9 | | 24.1 | |
| FORT LA BOSSE | | | | | | | | |
| FRONTIER | | | | | | | | |
| GARDEN VALLEY | | | | | | | | |
| HANOVER | | | | | | | | |
| INTERLAKE | 1,210,099 | 3.9 | 4,014 | 301.5 | 84.2 | | 15.8 | |
| KELSEY | 3,396,173 | 18.9 | 5,061 | 671.0 | 76.9 | | 23.1 | |
| LAKESHORE | -,, | | -, | | | | | |
| LORD SELKIRK | 3,694,268 | 7.8 | 5,319 | 694.5 | 77.5 | | 12.5 | 10.0 |
| LOUIS RIEL | 899,113 | 0.6 | 5,305 | 169.5 | 25.0 | 75.0 | 12.0 | |
| MOUNTAIN VIEW | 1,574,443 | 4.5 | 4,786 | 329.0 | 66.6 | | 10.3 | 23.1 |
| MYSTERY LAKE | 1,934,533 | 5.4 | 5,434 | 356.0 | 31.5 | | 68.5 | 2011 |
| PARK WEST | 1,001,000 | 0.1 | 0,101 | 000.0 | 01.0 | | 00.0 | |
| PEMBINA TRAILS | 16,337,446 | 12.6 | 4,983 | 3,278.9 | 73.1 | | 26.9 | |
| PINE CREEK | 10,001,110 | 12.0 | 1,000 | 0,210.0 | 10.1 | | 20.0 | |
| PORTAGE LA PRAIRIE | 2,751,393 | 9.0 | 3,748 | 734.0 | 70.3 | | 29.7 | |
| PRAIRIE ROSE | 1,044,227 | 4.6 | 5,706 | 183.0 | 72.7 | | 27.3 | |
| PRAIRIE SPIRIT | 1,661,086 | 7.0 | 5,119 | 324.5 | 35.0 | 43.8 | 21.3 | |
| RED RIVER VALLEY | 788,271 | 3.6 | 6,040 | 130.5 | 40.2 | 59.8 | 21.0 | |
| RIVER EAST TRANSCONA | 23,478,048 | 15.0 | 4,759 | 4,933.0 | 59.7 | 00.0 | 30.4 | 9.9 |
| ROLLING RIVER | 20,470,040 | 10.0 | 4,700 | 4,000.0 | 00.1 | | 00.4 | 0.0 |
| SEINE RIVER | 5,702,293 | 15.6 | 4,841 | 1,178.0 | 62.9 | | 37.1 | |
| SEVEN OAKS | 19,653,467 | 20.3 | 4,918 | 3,996.0 | 72.4 | | 24.4 | 3.2 |
| SOUTHWEST HORIZON | 10,000,401 | 20.0 | 4,010 | 0,000.0 | 12.7 | | 27.7 | 0.2 |
| ST. JAMES-ASSINIBOIA | 7,910,188 | 9.0 | 5,256 | 1,505.1 | 60.3 | | 39.7 | |
| SUNRISE | 8,635,266 | 15.9 | 5,626 | 1,535.0 | 66.0 | | 30.0 | 4.0 |
| SWAN VALLEY | 1,291,702 | 7.0 | 5,473 | 236.0 | 74.6 | | 25.4 | 4.0 |
| TURTLE MOUNTAIN | 1,231,702 | 7.0 | 5,475 | 200.0 | 74.0 | | 20.4 | |
| TURTLE RIVER | | | | | | | | |
| WESTERN | 3,704,128 | 24.9 | 4,447 | 833.0 | 78.8 | | 21.2 | |
| WINNIPEG | 24,577,529 | 7.5 | 4,447 | | 57.1 | | 39.1 | 3.8 |
| PROVINCE | 137,125,336 | 7.4 | 4,858 | 28,227.0 | 65.4 | 1.2 | 29.7 | 3.6 |
| WHITESHELL | | | ., | | | | | |
| WPG. TECHNICAL COLLEGE | | | | | | | | |
| | | | | | | | | |

(1) No one language program comprises 90% or more of Regular Instruction enrolment.

PAGE 4 OF 17

| | FUNCTION 200: STUDENT SUPPORT SERVICES | | | | | | | | | |
|------------------------|--|-----|-------|---------------------------------|-----|-------|------------------|-----|------------|--|
| | ADMINISTRATION / | | | | | | CLINICAL AND | | | |
| | COORDINATION | | | GIFTED EDUCATION ⁽¹⁾ | | | RELATED SERVICES | | | |
| | | | PER | | | PER | | | PER | |
| DIVISION / DISTRICT | AMOUNT | % | PUPIL | AMOUNT | % | PUPIL | AMOUNT | % | PUPIL | |
| BEAUTIFUL PLAINS | 119,495 | 0.8 | 82 | | | | 112,600 | 0.8 | 78 | |
| BORDER LAND | 269,397 | 1.0 | 113 | | | | 460,424 | 1.7 | 192 | |
| BRANDON | 113,348 | 0.2 | 15 | | | | 1,262,781 | 1.9 | 171 | |
| DSFM | 221,357 | 0.3 | 45 | | | | 739,775 | 1.2 | 151 | |
| EVERGREEN | 219,524 | 1.3 | 140 | | | | 249,037 | 1.4 | 159 | |
| FLIN FLON | 178,354 | 1.4 | 174 | | | | 104,800 | 0.8 | 102 | |
| FORT LA BOSSE | 115,357 | 0.7 | 86 | | | | 307,741 | 2.0 | 230 | |
| FRONTIER | | 0.1 | | | | | 3,244,800 | 3.0 | _00 549 | |
| GARDEN VALLEY | 129,194 | 0.4 | 31 | | | | 480,827 | 1.4 | 116 | |
| HANOVER | 424,782 | 0.7 | 59 | 4,919 | 0.0 | 1 | 930,125 | 1.5 | 129 | |
| INTERLAKE | 235,860 | 0.8 | 82 | ., | | | 558,426 | 1.8 | 194 | |
| KELSEY | 116,371 | 0.6 | 73 | | | | 126,586 | 0.7 | 79 | |
| LAKESHORE | 99,349 | 0.7 | 80 | | | | 244,502 | 1.6 | 197 | |
| LORD SELKIRK | 170,574 | 0.4 | 39 | | | | 1,019,820 | 2.2 | 235 | |
| LOUIS RIEL | 940,404 | 0.7 | 69 | | | | 2,639,769 | 1.9 | 193 | |
| MOUNTAIN VIEW | 150,445 | 0.4 | 48 | 6,373 | 0.0 | 2 | 501,504 | 1.4 | 160 | |
| MYSTERY LAKE | 272,163 | 0.8 | 95 | -, | | _ | 505,821 | 1.4 | 177 | |
| PARK WEST | 147,579 | 0.7 | 75 | | | | 326,852 | 1.5 | 165 | |
| PEMBINA TRAILS | 534,381 | 0.4 | 44 | | | | 2,637,697 | 2.0 | 217 | |
| PINE CREEK | 99,768 | 0.8 | 88 | | | | 110,540 | 0.9 | 98 | |
| PORTAGE LA PRAIRIE | 112,926 | 0.4 | 36 | 743 | 0.0 | 0 | 396,437 | 1.3 | 127 | |
| PRAIRIE ROSE | 117,089 | 0.5 | 57 | | | - | 291,774 | 1.3 | 143 | |
| PRAIRIE SPIRIT | 175,122 | 0.7 | 83 | | | | 303,271 | 1.3 | 145 | |
| RED RIVER VALLEY | 210,582 | 1.0 | 104 | | | | 292,982 | 1.3 | 144 | |
| RIVER EAST TRANSCONA | 748,233 | 0.5 | 47 | | | | 2,830,713 | 1.8 | 179 | |
| ROLLING RIVER | 149,406 | 0.8 | 85 | | | | 236,273 | 1.2 | 134 | |
| SEINE RIVER | 317,052 | 0.9 | 88 | | | | 603,663 | 1.6 | 167 | |
| SEVEN OAKS | 414,913 | 0.4 | 42 | | | | 1,570,615 | 1.6 | 161 | |
| SOUTHWEST HORIZON | 147,702 | 0.8 | 91 | 2,190 | 0.0 | 1 | 196,900 | 1.1 | 122 | |
| ST. JAMES-ASSINIBOIA | 211,564 | 0.2 | 26 | | | | 1,703,022 | 1.9 | 208 | |
| SUNRISE | 302,718 | 0.6 | 66 | 135,809 | 0.3 | 29 | 976,663 | 1.8 | 212 | |
| SWAN VALLEY | 141,921 | 0.8 | 92 | | | | 229,924 | 1.2 | 148 | |
| TURTLE MOUNTAIN | 132,744 | 1.2 | 136 | 874 | 0.0 | 1 | 199,632 | 1.8 | 204 | |
| TURTLE RIVER | 71,216 | 0.8 | 97 | | | | 63,202 | 0.7 | 86 | |
| WESTERN | 93,633 | 0.6 | 58 | | | | 167,821 | 1.1 | 103 | |
| WINNIPEG | 700,150 | 0.2 | 24 | 125,109 | 0.0 | 4 | 10,676,517 | 3.3 | 361 | |
| PROVINCE | 8,604,673 | 0.5 | 50 | 276,017 | 0.0 | 2 | 37,303,836 | 2.0 | 218 | |
| WHITESHELL | 11,123 | 0.4 | 60 | 6,461 | 0.2 | 35 | 32,755 | 1.1 | 178 | |
| WPG. TECHNICAL COLLEGE | | | | | | | | | | |

(1) All expenses related to gifted programming may not be included due to the difficulty of costing certain programming. Contact your school division for more information. Does not include costs related to generalized enrichment activities undertaken by school divisions, or International Baccalaureate and Advanced Placement classes.

| PAGE 5 OF 17 |
|--------------|
|--------------|

| | FUNCTION 200: STUDENT SUPPORT SERVICES | | | | | | | | | |
|------------------------|--|-------------------------------------|-------------|------|----------------------|------------|-----|-------|--|--|
| | SPECIAL | REGULAR PLACEMENT ⁽¹⁾ | | | RESOURCE SERVICES | | | | | |
| | PLACEMENT | | | | | | | | | |
| | | | | | PER | | | PER | | |
| DIVISION / DISTRICT | AMOUNT | % | AMOUNT | % | PUPIL | AMOUNT | % | PUPIL | | |
| BEAUTIFUL PLAINS | 504,673 | 3.5 | 562,771 | 3.9 | 388 | 387,010 | 2.7 | 267 | | |
| BORDER LAND | | | 2,157,568 | 7.9 | 902 | 1,110,064 | 4.1 | 464 | | |
| BRANDON | 3,047,664 | 4.5 | 5,271,721 | 7.8 | 713 | 3,073,255 | 4.6 | 416 | | |
| DSFM | 786,733 | 1.2 | 3,229,918 | 5.0 | 659 | 2,501,730 | 3.9 | 510 | | |
| EVERGREEN | | | 1,116,571 | 6.4 | 712 | 873,451 | 5.0 | 557 | | |
| FLIN FLON | 120,063 | 1.0 | 752,053 | 6.0 | 733 | 550,370 | 4.4 | 536 | | |
| FORT LA BOSSE | | | 343,641 | 2.2 | 257 | 1,165,783 | 7.5 | 873 | | |
| FRONTIER | | | 9,264,916 | 8.6 | 1,566 | 2,775,612 | 2.6 | 469 | | |
| GARDEN VALLEY | 1,339,393 | 3.8 | 1,726,163 | 4.9 | 416 | 1,830,558 | 5.2 | 441 | | |
| HANOVER | 585,824 | 1.0 | 3,107,420 | 5.1 | 430 | 3,076,871 | 5.1 | 425 | | |
| INTERLAKE | 1,020,153 | 3.3 | 1,111,452 | 3.6 | 385 | 1,890,249 | 6.1 | 655 | | |
| KELSEY | 1,569,243 | 8.8 | 948,301 | 5.3 | 595 | 803,351 | 4.5 | 504 | | |
| LAKESHORE | | | 1,294,274 | 8.7 | 1,044 | 584,469 | 3.9 | 471 | | |
| LORD SELKIRK | 643,435 | 1.4 | 3,349,078 | 7.1 | 772 | 1,983,081 | 4.2 | 457 | | |
| LOUIS RIEL | 7,243,507 | 5.1 | 8,659,506 | 6.2 | 633 | 7,617,330 | 5.4 | 557 | | |
| MOUNTAIN VIEW | 255,267 | 0.7 | 1,750,217 | 5.0 | 557 | 1,543,971 | 4.4 | 492 | | |
| MYSTERY LAKE | 1,408,012 | 3.9 | 1,956,126 | 5.4 | 685 | 1,563,684 | 4.3 | 548 | | |
| PARK WEST | | | 1,511,091 | 6.8 | 765 | 896,598 | 4.0 | 454 | | |
| PEMBINA TRAILS | 19,942 | 0.0 | 11,642,365 | 9.0 | 959 | 8,738,891 | 6.7 | 720 | | |
| PINE CREEK | | | 634,859 | 5.3 | 562 | 530,289 | 4.4 | 469 | | |
| PORTAGE LA PRAIRIE | 2,464,439 | 8.1 | 1,521,731 | 5.0 | 488 | 937,939 | 3.1 | 301 | | |
| PRAIRIE ROSE | | | 1,217,053 | 5.3 | 596 | 1,385,484 | 6.0 | 678 | | |
| PRAIRIE SPIRIT | | | 1,538,164 | 6.4 | 733 | 830,649 | 3.5 | 396 | | |
| RED RIVER VALLEY | 202,237 | 0.9 | 1,029,134 | 4.7 | 506 | 829,943 | 3.8 | 408 | | |
| RIVER EAST TRANSCONA | 2,975,180 | 1.9 | 11,953,410 | 7.6 | 755 | 8,503,681 | 5.4 | 537 | | |
| ROLLING RIVER | 177,632 | 0.9 | 1,042,772 | 5.3 | 592 | 734,119 | 3.7 | 417 | | |
| SEINE RIVER | | | 3,717,103 | 10.1 | 1,030 | 1,774,956 | 4.8 | 492 | | |
| SEVEN OAKS | 711,101 | 0.7 | 8,412,182 | 8.7 | 860 | 3,730,541 | 3.9 | 381 | | |
| SOUTHWEST HORIZON | | | 1,173,999 | 6.4 | 725 | 577,153 | 3.1 | 356 | | |
| ST. JAMES-ASSINIBOIA | 317,318 | 0.4 | 8,880,064 | 10.2 | 1,083 | 4,905,528 | 5.6 | 598 | | |
| SUNRISE | 640,775 | 1.2 | 5,394,783 | 10.0 | 1,172 | 1,810,560 | 3.3 | 393 | | |
| SWAN VALLEY | | | 1,761,972 | 9.5 | 1,136 | 808,023 | 4.4 | 521 | | |
| TURTLE MOUNTAIN | | | 786,197 | 7.1 | 803 | 637,519 | 5.8 | 651 | | |
| TURTLE RIVER | | | 794,004 | 8.8 | 1,083 | 408,867 | 4.5 | 558 | | |
| WESTERN | 158,795 | 1.1 | 898,494 | 6.0 | 553 | 729,948 | 4.9 | 449 | | |
| WINNIPEG | 27,173,331 | 8.3 | 13,847,503 | 4.2 | 468 | 21,010,898 | 6.4 | 710 | | |
| PROVINCE | 53,364,717 | 2.9 | 124,358,576 | 6.7 | 725 | 93,112,425 | 5.0 | 543 | | |
| WHITESHELL | 10,586 | 0.4 | 186,074 | 6.2 | 1,011 | 38,933 | 1.3 | 212 | | |
| WPG. TECHNICAL COLLEGE | | | 41,110 | 0.3 | 66 | 133,931 | 1.0 | 216 | | |

(1) Expenses shown are extra costs associated with special needs students in regular classes, not the total cost of educating those students.

- 23 -

PAGE 6 OF 17

| | FUNCTION 200: STUDENT SUPPORT SERVICES | | | | | | | | |
|------------------------|--|-----|-------|--|--|--|--|--|--|
| | COUNSELLING AND | | | | | | | | |
| | | | | | | | | | |
| | PER | | | | | | | | |
| DIVISION / DISTRICT | AMOUNT | % | PUPIL | | | | | | |
| BEAUTIFUL PLAINS | 255,214 | 1.8 | 176 | | | | | | |
| BORDER LAND | 309,382 | 1.1 | 129 | | | | | | |
| BRANDON | 1,543,355 | 2.3 | 209 | | | | | | |
| DSFM | 1,039,330 | 1.6 | 212 | | | | | | |
| EVERGREEN | 351,053 | 2.0 | 224 | | | | | | |
| FLIN FLON | 210,738 | 1.7 | 205 | | | | | | |
| FORT LA BOSSE | 190,589 | 1.2 | 143 | | | | | | |
| FRONTIER | 1,354,574 | 1.3 | 229 | | | | | | |
| GARDEN VALLEY | 918,964 | 2.6 | 221 | | | | | | |
| HANOVER | 603,560 | 1.0 | 83 | | | | | | |
| INTERLAKE | 647,234 | 2.1 | 224 | | | | | | |
| KELSEY | 501,581 | 2.8 | 315 | | | | | | |
| LAKESHORE | 293,664 | 2.0 | 237 | | | | | | |
| LORD SELKIRK | 571,453 | 1.2 | 132 | | | | | | |
| LOUIS RIEL | 2,540,568 | 1.8 | 186 | | | | | | |
| MOUNTAIN VIEW | 701,639 | 2.0 | 223 | | | | | | |
| MYSTERY LAKE | 980,097 | 2.7 | 343 | | | | | | |
| PARK WEST | 268,779 | 1.2 | 136 | | | | | | |
| PEMBINA TRAILS | 3,019,852 | 2.3 | 249 | | | | | | |
| PINE CREEK | 122,791 | 1.0 | 109 | | | | | | |
| PORTAGE LA PRAIRIE | 734,366 | 2.4 | 235 | | | | | | |
| PRAIRIE ROSE | 232,469 | 1.0 | 114 | | | | | | |
| PRAIRIE SPIRIT | 299,717 | 1.3 | 143 | | | | | | |
| RED RIVER VALLEY | 500,293 | 2.3 | 246 | | | | | | |
| RIVER EAST TRANSCONA | 2,465,194 | 1.6 | 156 | | | | | | |
| ROLLING RIVER | 428,077 | 2.2 | 243 | | | | | | |
| SEINE RIVER | 866,361 | 2.4 | 240 | | | | | | |
| SEVEN OAKS | 2,066,331 | 2.1 | 211 | | | | | | |
| SOUTHWEST HORIZON | 225,601 | 1.2 | 139 | | | | | | |
| ST. JAMES-ASSINIBOIA | 1,867,203 | 2.1 | 228 | | | | | | |
| SUNRISE | 958,059 | 1.8 | 208 | | | | | | |
| SWAN VALLEY | 295,762 | 1.6 | 191 | | | | | | |
| TURTLE MOUNTAIN | 211,463 | 1.9 | 216 | | | | | | |
| TURTLE RIVER | 60,893 | 0.7 | 83 | | | | | | |
| WESTERN | 362,953 | 2.4 | 223 | | | | | | |
| WINNIPEG | 5,094,933 | 1.6 | 172 | | | | | | |
| PROVINCE | 33,094,092 | 1.8 | 193 | | | | | | |
| WHITESHELL | 79,398 | 2.6 | 432 | | | | | | |
| WPG. TECHNICAL COLLEGE | 608,915 | 4.3 | 981 | | | | | | |

- 24 -

PAGE 7 OF 17

| | FUNCTION 300: ADULT LEARNING CENTRES | | | | | | | |
|--------------------------------------|--------------------------------------|-----|-------------|-----|--|--|--|--|
| | ADMINISTRAT | ION | | | | | | |
| | AND OTHER | 2 | INSTRUCTION | | | | | |
| | | | | | | | | |
| DIVISION / DISTRICT | AMOUNT % AI | | AMOUNT | % | | | | |
| BEAUTIFUL PLAINS | | | | | | | | |
| BORDER LAND | 112,959 | 0.4 | 389,359 | 1.4 | | | | |
| BRANDON | | | | | | | | |
| DSFM | 78,100 | 0.1 | 118,874 | 0.2 | | | | |
| EVERGREEN | | | | | | | | |
| FLIN FLON | 22,875 | 0.2 | 71,502 | 0.6 | | | | |
| FORT LA BOSSE | | | | | | | | |
| FRONTIER | 218,987 | 0.2 | 1,720,429 | 1.6 | | | | |
| GARDEN VALLEY | | | | | | | | |
| HANOVER | | | | | | | | |
| INTERLAKE | | | | | | | | |
| KELSEY | 136,613 | 0.8 | 436,864 | 2.4 | | | | |
| LAKESHORE | 37,381 | 0.3 | 205,891 | 1.4 | | | | |
| LORD SELKIRK | 121,961 | 0.3 | 207,120 | 0.4 | | | | |
| LOUIS RIEL | 7 | | - , - | | | | | |
| MOUNTAIN VIEW | | | | | | | | |
| MYSTERY LAKE | | | | | | | | |
| PARK WEST | | | 74,083 | 0.3 | | | | |
| PEMBINA TRAILS | | | , | | | | | |
| PINE CREEK | | | | | | | | |
| PORTAGE LA PRAIRIE | 58 | 0.0 | 2,630 | 0.0 | | | | |
| PRAIRIE ROSE | 56,011 | 0.2 | 187,498 | 0.8 | | | | |
| PRAIRIE SPIRIT | 00,011 | 0.2 | 101,100 | 0.0 | | | | |
| RED RIVER VALLEY | | | | | | | | |
| RIVER EAST TRANSCONA | 226,327 | 0.1 | 741,193 | 0.5 | | | | |
| ROLLING RIVER | 11,687 | 0.1 | 125,706 | 0.6 | | | | |
| SEINE RIVER | 85,884 | 0.1 | 204,288 | 0.6 | | | | |
| SEVEN OAKS | 246,709 | 0.2 | 272,358 | 0.3 | | | | |
| SOUTHWEST HORIZON | 240,703 | 0.0 | 212,000 | 0.0 | | | | |
| ST. JAMES-ASSINIBOIA | | | | | | | | |
| SUNRISE | 363,258 | 0.7 | 619,699 | 1.1 | | | | |
| | 505,256 | 0.7 | 019,099 | 1.1 | | | | |
| SWAN VALLEY TURTLE MOUNTAIN | | | 228,573 | 2.1 | | | | |
| TURTLE RIVER | | | 220,073 | 2.1 | | | | |
| WESTERN | 173,005 | 1.2 | 186,995 | 1.3 | | | | |
| WINNIPEG | 133,683 | 0.0 | 589,853 | 0.2 | | | | |
| PROVINCE | 2,025,498 | 0.0 | 6,382,915 | 0.2 | | | | |
| | 2,023,490 | 0.1 | 0,302,913 | 0.3 | | | | |
| WHITESHELL WPG. TECHNICAL COLLEGE | 946,339 | 6.7 | 1,378,785 | 9.8 | | | | |
| WI G. TEOHNICAL COLLEGE | 940,339 | 0.7 | 1,370,783 | 9.6 | | | | |

PAGE 8 OF 17

| | FUNCTION 400: COMMUNITY EDUCATION AND SERVICES | | | | | | | | |
|------------------------|--|-----|--------------|---------|--------------------|-----|------------------|-----|--|
| | | | | | | | | | |
| | CONTINU | ING | ADDITIONAL L | ANGUAGE | COMMUNITY SERVICES | | PRE-KINDERGARTEN | | |
| | EDUCAT | ION | FOR ADL | JLTS | & RECREATI | ON | EDUCATION | | |
| DIVISION / DISTRICT | AMOUNT | % | AMOUNT | % | AMOUNT | % | AMOUNT | % | |
| BEAUTIFUL PLAINS | | | | | | | 19,782 | 0.1 | |
| BORDER LAND | | | | | | | 46,271 | 0.2 | |
| BRANDON | | | | | 141,362 | 0.2 | 86,175 | 0.1 | |
| DSFM | | | | | | | 864,436 | 1.4 | |
| EVERGREEN | 252,587 | 1.5 | | | | | 24,923 | 0.1 | |
| FLIN FLON | | | | | | | 11,700 | 0.1 | |
| FORT LA BOSSE | | | | | 65,990 | 0.4 | 203,580 | 1.3 | |
| FRONTIER | 10,368 | 0.0 | | | 875,559 | 0.8 | 1,456,336 | 1.4 | |
| GARDEN VALLEY | | | | | | | 41,767 | 0.1 | |
| HANOVER | | | | | | | 103,542 | 0.2 | |
| INTERLAKE | 136,834 | 0.4 | | | | | 40,264 | 0.1 | |
| KELSEY | | | | | 55,496 | 0.3 | | | |
| LAKESHORE | 126,694 | 0.9 | | | 122,830 | 0.8 | 30,944 | 0.2 | |
| LORD SELKIRK | 275,447 | 0.6 | | | 172,648 | 0.4 | | | |
| LOUIS RIEL | 327,776 | 0.2 | 33,364 | 0.0 | 136,307 | 0.1 | 409,673 | 0.3 | |
| MOUNTAIN VIEW | | | | | | | 86,788 | 0.2 | |
| MYSTERY LAKE | | | | | | | 42,327 | 0.1 | |
| PARK WEST | | | | | | | 46,168 | 0.2 | |
| PEMBINA TRAILS | | | | | 746,722 | 0.6 | 197,458 | 0.2 | |
| PINE CREEK | | | | | | | 11,515 | 0.1 | |
| PORTAGE LA PRAIRIE | | | | | | | 29,840 | 0.1 | |
| PRAIRIE ROSE | | | | | | | 22,625 | 0.1 | |
| PRAIRIE SPIRIT | | | | | | | 13,943 | 0.1 | |
| RED RIVER VALLEY | | | | | | | 21,154 | 0.1 | |
| RIVER EAST TRANSCONA | 333,536 | 0.2 | 74,492 | 0.0 | 556,892 | 0.4 | 218,842 | 0.1 | |
| ROLLING RIVER | | | | | | | 22,671 | 0.1 | |
| SEINE RIVER | | | | | | | 43,909 | 0.1 | |
| SEVEN OAKS | 68,080 | 0.1 | 118,776 | 0.1 | 342,147 | 0.4 | 426,451 | 0.4 | |
| SOUTHWEST HORIZON | | | | | | | 57,088 | 0.3 | |
| ST. JAMES-ASSINIBOIA | 482,064 | 0.6 | | | 324,239 | 0.4 | 72,869 | 0.1 | |
| SUNRISE | | | | | | | 217,047 | 0.4 | |
| SWAN VALLEY | | | | | 190 | 0.0 | 73,872 | 0.4 | |
| TURTLE MOUNTAIN | | | | | | | 12,978 | 0.1 | |
| TURTLE RIVER | | | | | | | 5,991 | 0.1 | |
| WESTERN | | | | | 1,016 | 0.0 | 26,458 | 0.2 | |
| WINNIPEG | | | 3,412,091 | 1.0 | 150,903 | 0.0 | 4,809,967 | 1.5 | |
| PROVINCE | 2,013,386 | 0.1 | 3,638,723 | 0.2 | 3,692,301 | 0.2 | 9,799,354 | 0.5 | |
| WHITESHELL | | | | | | | 9,000 | 0.3 | |
| WPG. TECHNICAL COLLEGE | 19,548 | 0.1 | 2,685,137 | 19.1 | 816,439 | 5.8 | | | |

| | FUNCTION 500: DIVISIONAL ADMINISTRATION | | | | | | | | | |
|------------------------|---|---------|-------|--------------------|-----|-------|------------|--------|-------|--|
| | INSTRUCTIONAL MGMT. BUSINESS AND | | | | | | | | D | |
| | BOARD O | F TRUST | TEES | AND ADMINISTRATION | | | ADMIN. | SERVIC | ES | |
| | | | PER | | _ | PER | | | PER | |
| DIVISION / DISTRICT | AMOUNT | % | PUPIL | AMOUNT | % | PUPIL | AMOUNT | % | PUPIL | |
| BEAUTIFUL PLAINS | 110,211 | 0.8 | 76 | 161,505 | 1.1 | 111 | 286,701 | 2.0 | 198 | |
| BORDER LAND | 156,811 | 0.6 | 66 | 129,780 | 0.5 | 54 | 482,910 | 1.8 | 202 | |
| BRANDON | 257,663 | 0.4 | 35 | 492,952 | 0.7 | 67 | 1,031,235 | 1.5 | 139 | |
| DSFM | 582,050 | 0.9 | 119 | 916,989 | 1.4 | 187 | 816,983 | 1.3 | 167 | |
| EVERGREEN | 161,737 | 0.9 | 103 | 230,750 | 1.3 | 147 | 390,330 | 2.2 | 249 | |
| FLIN FLON | 99,056 | 0.8 | 97 | 184,131 | 1.5 | 179 | 338,732 | 2.7 | 330 | |
| FORT LA BOSSE | 218,605 | 1.4 | 164 | 140,292 | 0.9 | 105 | 276,343 | 1.8 | 207 | |
| FRONTIER | 937,899 | 0.9 | 159 | 1,925,504 | 1.8 | 326 | 2,566,056 | 2.4 | 434 | |
| GARDEN VALLEY | 193,506 | 0.6 | 47 | 305,226 | 0.9 | 74 | 653,105 | 1.9 | 157 | |
| HANOVER | 264,651 | 0.4 | 37 | 523,754 | 0.9 | 72 | 858,002 | 1.4 | 119 | |
| INTERLAKE | 173,295 | 0.6 | 60 | 382,914 | 1.2 | 133 | 542,334 | 1.8 | 188 | |
| KELSEY | 85,003 | 0.5 | 53 | 113,490 | 0.6 | 71 | 443,588 | 2.5 | 278 | |
| LAKESHORE | 103,679 | 0.7 | 84 | 130,912 | 0.9 | 106 | 329,510 | 2.2 | 266 | |
| LORD SELKIRK | 296,464 | 0.6 | 68 | 303,387 | 0.6 | 70 | 876,647 | 1.9 | 202 | |
| LOUIS RIEL | 472,130 | 0.3 | 34 | 903,782 | 0.6 | 66 | 3,062,290 | 2.2 | 224 | |
| MOUNTAIN VIEW | 252,727 | 0.7 | 80 | 333,433 | 1.0 | 106 | 533,338 | 1.5 | 170 | |
| MYSTERY LAKE | 280,184 | 0.8 | 98 | 517,478 | 1.4 | 181 | 937,663 | 2.6 | 329 | |
| PARK WEST | 216,365 | 1.0 | 110 | 314,478 | 1.4 | 159 | 420,368 | 1.9 | 213 | |
| PEMBINA TRAILS | 433,175 | 0.3 | 36 | 1,724,123 | 1.3 | 142 | 1,495,673 | 1.2 | 123 | |
| PINE CREEK | 101,233 | 0.8 | 90 | 136,250 | 1.1 | 121 | 245,046 | 2.0 | 217 | |
| PORTAGE LA PRAIRIE | 155,413 | 0.5 | 50 | 283,333 | 0.9 | 91 | 526,255 | 1.7 | 169 | |
| PRAIRIE ROSE | 198,234 | 0.9 | 97 | 164,564 | 0.7 | 81 | 537,486 | 2.3 | 263 | |
| PRAIRIE SPIRIT | 189,292 | 0.8 | 90 | 428,789 | 1.8 | 204 | 333,844 | 1.4 | 159 | |
| RED RIVER VALLEY | 148,458 | 0.7 | 73 | 281,138 | 1.3 | 138 | 466,249 | 2.1 | 229 | |
| RIVER EAST TRANSCONA | 455,153 | 0.3 | 29 | 1,399,957 | 0.9 | 88 | 2,088,138 | 1.3 | 132 | |
| ROLLING RIVER | 202,772 | 1.0 | 115 | 236,091 | 1.2 | 134 | 413,755 | 2.1 | 235 | |
| SEINE RIVER | 188,800 | 0.5 | 52 | 472,735 | 1.3 | 131 | 622,200 | 1.7 | 172 | |
| SEVEN OAKS | 362,791 | 0.4 | 37 | 912,109 | 0.9 | 93 | 1,445,261 | 1.5 | 148 | |
| SOUTHWEST HORIZON | 166,626 | 0.9 | 103 | 189,906 | 1.0 | 117 | 374,004 | 2.0 | 231 | |
| ST. JAMES-ASSINIBOIA | 458,161 | 0.5 | 56 | 1,138,237 | 1.3 | 139 | 1,368,898 | 1.6 | 167 | |
| SUNRISE | 264,360 | 0.5 | 57 | 693,109 | 1.3 | 151 | 932,106 | 1.7 | 202 | |
| SWAN VALLEY | 161,580 | 0.9 | 104 | 195,078 | 1.1 | 126 | 352,562 | 1.9 | 227 | |
| TURTLE MOUNTAIN | 125,670 | 1.1 | 128 | 143,324 | 1.3 | 146 | 318,383 | 2.9 | 325 | |
| TURTLE RIVER | 76,011 | 0.8 | 104 | 42,816 | 0.5 | 58 | 208,888 | 2.3 | 285 | |
| WESTERN | 123,752 | 0.8 | 76 | 142,512 | 1.0 | 88 | 243,731 | 1.6 | 150 | |
| WINNIPEG | 900,114 | 0.3 | 30 | 1,796,207 | 0.5 | 61 | 4,777,896 | 1.5 | 162 | |
| PROVINCE | 9,573,631 | 0.5 | 56 | 18,391,035 | 1.0 | 107 | 31,596,510 | 1.7 | 184 | |
| WHITESHELL | 38,261 | 1.3 | 208 | 127,196 | 4.2 | 691 | 81,621 | 2.7 | 444 | |
| WPG. TECHNICAL COLLEGE | 56,404 | 0.4 | 91 | 247,640 | 1.8 | 399 | 507,553 | 3.6 | 817 | |

PAGE 10 OF 17

| | FUNCTION 500: DIVISIONAL ADMINISTRATION | | | | | | | |
|------------------------|---|----------------|-------|--|--|--|--|--|
| | MANAGEMENT | | | | | | | |
| | INFOR | MATION SERVICE | ES | | | | | |
| | PER | | | | | | | |
| DIVISION / DISTRICT | AMOUNT | % | PUPIL | | | | | |
| BEAUTIFUL PLAINS | 9,941 | 0.1 | 7 | | | | | |
| BORDER LAND | 34,355 | 0.1 | 14 | | | | | |
| BRANDON | 193,692 | 0.3 | 26 | | | | | |
| DSFM | 100,494 | 0.2 | 21 | | | | | |
| EVERGREEN | | | | | | | | |
| FLIN FLON | 29,666 | 0.2 | 29 | | | | | |
| FORT LA BOSSE | 91,327 | 0.6 | 68 | | | | | |
| FRONTIER | 353,719 | 0.3 | 60 | | | | | |
| GARDEN VALLEY | 66,010 | 0.2 | 16 | | | | | |
| HANOVER | 49,583 | 0.1 | 7 | | | | | |
| INTERLAKE | 41,542 | 0.1 | 14 | | | | | |
| KELSEY | 37,237 | 0.2 | 23 | | | | | |
| LAKESHORE | | | | | | | | |
| LORD SELKIRK | 133,146 | 0.3 | 31 | | | | | |
| LOUIS RIEL | 346,446 | 0.2 | 25 | | | | | |
| MOUNTAIN VIEW | 19,520 | 0.1 | 6 | | | | | |
| MYSTERY LAKE | 75,160 | 0.2 | 26 | | | | | |
| PARK WEST | 23,094 | 0.1 | 12 | | | | | |
| PEMBINA TRAILS | 717,913 | 0.6 | 59 | | | | | |
| PINE CREEK | 13,591 | 0.1 | 12 | | | | | |
| PORTAGE LA PRAIRIE | 122,544 | 0.4 | 39 | | | | | |
| PRAIRIE ROSE | 32,525 | 0.1 | 16 | | | | | |
| PRAIRIE SPIRIT | 23,485 | 0.1 | 11 | | | | | |
| RED RIVER VALLEY | 5,007 | 0.0 | 2 | | | | | |
| RIVER EAST TRANSCONA | 899,090 | 0.6 | 57 | | | | | |
| ROLLING RIVER | | | | | | | | |
| SEINE RIVER | 117,042 | 0.3 | 32 | | | | | |
| SEVEN OAKS | 313,435 | 0.3 | 32 | | | | | |
| SOUTHWEST HORIZON | 78,489 | 0.4 | 48 | | | | | |
| ST. JAMES-ASSINIBOIA | 212,490 | 0.2 | 26 | | | | | |
| SUNRISE | 66,706 | 0.1 | 14 | | | | | |
| SWAN VALLEY | 29,301 | 0.2 | 19 | | | | | |
| TURTLE MOUNTAIN | 20,677 | 0.2 | 21 | | | | | |
| TURTLE RIVER | | | | | | | | |
| WESTERN | 36,636 | 0.2 | 23 | | | | | |
| WINNIPEG | 1,114,148 | 0.3 | 38 | | | | | |
| PROVINCE | 5,408,011 | 0.3 | 32 | | | | | |
| WHITESHELL | 47,648 | 1.6 | 259 | | | | | |
| WPG. TECHNICAL COLLEGE | 241,693 | 1.7 | 389 | | | | | |

| PAGE | 11 | OF | 17 |
|-------|----|----|----|
| 17.00 | | 0. | |

| | FUNCTION 600: INSTRUCTIONAL & OTHER SUPPORT SERVICES | | | | | | | | |
|------------------------|--|-------|--------|---------------------------------|-----|-------|--------------|-----|-------|
| | CURRICULU | | JLTING | CURRICULUM CONSULTING LIBRARY / | | | | | |
| | AND DEVELO | PMENT | ADMIN. | AND DEVELOPMENT | | | MEDIA CENTRE | | |
| | | | PER | 7 | | PER | | | PER |
| DIVISION / DISTRICT | AMOUNT | % | PUPIL | AMOUNT | % | PUPIL | AMOUNT | % | PUPIL |
| BEAUTIFUL PLAINS | | | | | | | 169,314 | 1.2 | 117 |
| BORDER LAND | | | | | | | 236,327 | 0.9 | 99 |
| BRANDON | | | | 244,947 | 0.4 | 33 | 872,498 | 1.3 | 118 |
| DSFM | 142,017 | 0.2 | 29 | 995,538 | 1.6 | 203 | 664,947 | 1.0 | 136 |
| EVERGREEN | ,- | | - | 91,052 | 0.5 | 58 | 164,849 | 0.9 | 105 |
| FLIN FLON | | | | - , | | | 165,012 | 1.3 | 161 |
| FORT LA BOSSE | | | | 98,784 | 0.6 | 74 | 151,041 | 1.0 | 113 |
| FRONTIER | | | | 2,154,942 | 2.0 | 364 | 1,768,605 | 1.7 | 299 |
| GARDEN VALLEY | | | | 44,069 | 0.1 | 11 | 387,817 | 1.1 | 93 |
| HANOVER | 17,713 | 0.0 | 2 | 299,691 | 0.5 | 41 | 802,623 | 1.3 | 111 |
| INTERLAKE | | | | 87,426 | 0.3 | 30 | 504,609 | 1.6 | 175 |
| KELSEY | 18,110 | 0.1 | 11 | 61,886 | 0.3 | 39 | 177,074 | 1.0 | 111 |
| LAKESHORE | | | | | | | 172,379 | 1.2 | 139 |
| LORD SELKIRK | | | | 101,446 | 0.2 | 23 | 632,722 | 1.3 | 146 |
| LOUIS RIEL | 130,233 | 0.1 | 10 | 1,642,157 | 1.2 | 120 | 3,324,612 | 2.4 | 243 |
| MOUNTAIN VIEW | 13,204 | 0.0 | 4 | 192,326 | 0.6 | 61 | 462,202 | 1.3 | 147 |
| MYSTERY LAKE | 90,966 | 0.3 | 32 | 669,333 | 1.9 | 234 | 1,371,550 | 3.8 | 481 |
| PARK WEST | | | | 81,377 | 0.4 | 41 | 233,989 | 1.1 | 118 |
| PEMBINA TRAILS | 350,428 | 0.3 | 29 | 476,418 | 0.4 | 39 | 3,151,089 | 2.4 | 260 |
| PINE CREEK | | | | | | | 248,856 | 2.1 | 220 |
| PORTAGE LA PRAIRIE | | | | 87,286 | 0.3 | 28 | 441,852 | 1.4 | 142 |
| PRAIRIE ROSE | | | | 26,921 | 0.1 | 13 | 261,580 | 1.1 | 128 |
| PRAIRIE SPIRIT | 33,554 | 0.1 | 16 | 80,608 | 0.3 | 38 | 324,819 | 1.4 | 155 |
| RED RIVER VALLEY | 6,962 | 0.0 | 3 | 62,091 | 0.3 | 31 | 194,168 | 0.9 | 95 |
| RIVER EAST TRANSCONA | 344,976 | 0.2 | 22 | 559,718 | 0.4 | 35 | 3,539,919 | 2.3 | 224 |
| ROLLING RIVER | 38,178 | 0.2 | 22 | 117,142 | 0.6 | 66 | 230,755 | 1.2 | 131 |
| SEINE RIVER | 39,885 | 0.1 | 11 | 52,375 | 0.1 | 15 | 425,633 | 1.2 | 118 |
| SEVEN OAKS | 76,691 | 0.1 | 8 | 263,922 | 0.3 | 27 | 1,490,600 | 1.5 | 152 |
| SOUTHWEST HORIZON | | | | 73,711 | 0.4 | 46 | 205,933 | 1.1 | 127 |
| ST. JAMES-ASSINIBOIA | | | | 1,048,752 | 1.2 | 128 | 1,299,443 | 1.5 | 158 |
| SUNRISE | 37,635 | 0.1 | 8 | 405,613 | 0.7 | 88 | 497,090 | 0.9 | 108 |
| SWAN VALLEY | | | | | | | 226,036 | 1.2 | 146 |
| TURTLE MOUNTAIN | | | | | | | 148,130 | 1.3 | 151 |
| TURTLE RIVER | | | | | | | 116,951 | 1.3 | 160 |
| WESTERN | 27,242 | 0.2 | 17 | | | | 199,038 | 1.3 | 123 |
| WINNIPEG | 211,367 | 0.1 | 7 | 749,670 | 0.2 | 25 | 3,573,287 | 1.1 | 121 |
| PROVINCE | 1,579,161 | 0.1 | 9 | 10,769,201 | 0.6 | 63 | 28,837,349 | 1.6 | 168 |
| WHITESHELL | | | | | | | 21,951 | 0.7 | 119 |
| WPG. TECHNICAL COLLEGE | | | | 305,482 | 2.2 | 492 | 53,333 | 0.4 | 86 |

PAGE 12 OF 17

| | FUNCTION 600: INSTRUCTIONAL & OTHER SUPPORT SERVICES | | | | | | | | |
|------------------------|--|---------|-------|----------------------|-----|-------|--|--|--|
| | PROFESS | IONAL A | ND | | | | | | |
| | STAFF DE | VELOPM | ENT | OTHER ⁽¹⁾ | | | | | |
| | | | PER | | PER | | | | |
| DIVISION / DISTRICT | AMOUNT | % | PUPIL | AMOUNT | % | PUPIL | | | |
| BEAUTIFUL PLAINS | 113,337 | 0.8 | 78 | 13,020 | 0.1 | 9 | | | |
| BORDER LAND | 261,067 | 1.0 | 109 | 100,353 | 0.4 | 42 | | | |
| BRANDON | 915,162 | 1.4 | 124 | 65,604 | 0.1 | 9 | | | |
| DSFM | 416,457 | 0.7 | 85 | 9,014 | 0.0 | 2 | | | |
| EVERGREEN | 232,954 | 1.3 | 149 | 1,522 | 0.0 | 1 | | | |
| FLIN FLON | 126,425 | 1.0 | 123 | 83,466 | 0.7 | 81 | | | |
| FORT LA BOSSE | 105,873 | 0.7 | 79 | 1,500 | 0.0 | 1 | | | |
| FRONTIER | 868,958 | 0.8 | 147 | 1,632,342 | 1.5 | 276 | | | |
| GARDEN VALLEY | 225,526 | 0.6 | 54 | 150,517 | 0.4 | 36 | | | |
| HANOVER | 530,597 | 0.9 | 73 | 228,411 | 0.4 | 32 | | | |
| INTERLAKE | 602,409 | 2.0 | 209 | 25,219 | 0.1 | 9 | | | |
| KELSEY | 122,932 | 0.7 | 77 | 104,249 | 0.6 | 65 | | | |
| LAKESHORE | 232,667 | 1.6 | 188 | 18,120 | 0.1 | 15 | | | |
| LORD SELKIRK | 520,506 | 1.1 | 120 | 93,713 | 0.2 | 22 | | | |
| LOUIS RIEL | 1,720,690 | 1.2 | 126 | 162,737 | 0.1 | 12 | | | |
| MOUNTAIN VIEW | 254,618 | 0.7 | 81 | 300,013 | 0.9 | 96 | | | |
| MYSTERY LAKE | 277,443 | 0.8 | 97 | 3,779 | 0.0 | 1 | | | |
| PARK WEST | 272,594 | 1.2 | 138 | -, - | | | | | |
| PEMBINA TRAILS | 1,436,946 | 1.1 | 118 | 378,423 | 0.3 | 31 | | | |
| PINE CREEK | 101,514 | 0.8 | 90 | 1,188 | 0.0 | 1 | | | |
| PORTAGE LA PRAIRIE | 217,051 | 0.7 | 70 | 356,458 | 1.2 | 114 | | | |
| PRAIRIE ROSE | 327,981 | 1.4 | 161 | 1,752 | 0.0 | 1 | | | |
| PRAIRIE SPIRIT | 192,615 | 0.8 | 92 | 9,423 | 0.0 | 4 | | | |
| RED RIVER VALLEY | 156,900 | 0.7 | 77 | 10,784 | 0.0 | 5 | | | |
| RIVER EAST TRANSCONA | 1,581,961 | 1.0 | 100 | 390,010 | 0.2 | 25 | | | |
| ROLLING RIVER | 168,072 | 0.8 | 95 | 8,770 | 0.0 | 5 | | | |
| SEINE RIVER | 320,058 | 0.9 | 89 | 45,859 | 0.1 | 13 | | | |
| SEVEN OAKS | 731,115 | 0.8 | 75 | 744,513 | 0.8 | 76 | | | |
| SOUTHWEST HORIZON | 269,540 | 1.5 | 166 | 126,069 | 0.7 | 78 | | | |
| ST. JAMES-ASSINIBOIA | 688,306 | 0.8 | 84 | 222,488 | 0.3 | 27 | | | |
| SUNRISE | 631,177 | 1.2 | 137 | 26,361 | 0.0 | 6 | | | |
| SWAN VALLEY | 140,641 | 0.8 | 91 | 1,504 | 0.0 | 1 | | | |
| TURTLE MOUNTAIN | 128,821 | 1.2 | 132 | 106,749 | 1.0 | 109 | | | |
| TURTLE RIVER | 51,604 | 0.6 | 70 | 67,125 | 0.7 | 92 | | | |
| WESTERN | 80,690 | 0.5 | 50 | 167,998 | 1.1 | 103 | | | |
| WINNIPEG | 2,682,725 | 0.8 | 91 | 2,843,118 | 0.9 | 96 | | | |
| PROVINCE | 17,707,932 | 1.0 | 103 | 8,502,171 | 0.5 | 50 | | | |
| WHITESHELL | 39,124 | 1.3 | 213 | 90 | 0.0 | 0 | | | |
| WPG. TECHNICAL COLLEGE | 46,073 | 0.3 | 74 | 12,095 | 0.1 | 19 | | | |

(1) Includes food services, health services, and other activities related to instructional and other support not included in previous programs.

| PAGE 13 OF 17 |
|---------------|
|---------------|

| FUNCTION 700: TRANSPORTATION OF PUPILS | | | | | | | | |
|--|-----------|-----|------------|-----|-----------------------|-----|--|--|
| | | | REGU | | ALLOWANC OF TRANSP | | | |
| DIVISION / DISTRICT | AMOUNT | % | AMOUNT | % | AMOUNT | % | | |
| BEAUTIFUL PLAINS | 51,941 | 0.4 | 837,587 | 5.9 | 4,719 | 0.0 | | |
| BORDER LAND | 79,816 | 0.3 | 1,780,850 | 6.6 | , - | | | |
| BRANDON | 172,828 | 0.3 | 1,509,125 | 2.2 | | | | |
| DSFM | 163,211 | 0.3 | 5,941,171 | 9.3 | 261,447 | 0.4 | | |
| EVERGREEN | 72,039 | 0.4 | 1,049,306 | 6.0 | 4,563 | 0.0 | | |
| FLIN FLON | | | 249,117 | 2.0 | 290 | 0.0 | | |
| FORT LA BOSSE | 48,129 | 0.3 | 1,132,634 | 7.3 | | | | |
| FRONTIER | 245,540 | 0.2 | 5,453,579 | 5.1 | 89,510 | 0.1 | | |
| GARDEN VALLEY | 46,220 | 0.1 | 1,539,053 | 4.4 | 30,699 | 0.1 | | |
| HANOVER | 195,221 | 0.3 | 2,544,787 | 4.2 | 3,604 | 0.0 | | |
| INTERLAKE | 131,680 | 0.4 | 1,698,780 | 5.5 | 7,802 | 0.0 | | |
| KELSEY | 79,472 | 0.4 | 402,311 | 2.2 | 5,685 | 0.0 | | |
| LAKESHORE | 57,847 | 0.4 | 1,330,469 | 9.0 | | | | |
| LORD SELKIRK | 146,854 | 0.3 | 1,905,462 | 4.0 | 51,774 | 0.1 | | |
| LOUIS RIEL | 256,948 | 0.2 | 2,449,321 | 1.7 | 11,417 | 0.0 | | |
| MOUNTAIN VIEW | 163,664 | 0.5 | 2,333,269 | 6.7 | 3,484 | 0.0 | | |
| MYSTERY LAKE | | | 18,200 | 0.1 | 116,159 | 0.3 | | |
| PARK WEST | 36,681 | 0.2 | 1,818,305 | 8.2 | 23,856 | 0.1 | | |
| PEMBINA TRAILS | 245,062 | 0.2 | 1,519,662 | 1.2 | 65,749 | 0.1 | | |
| PINE CREEK | 49,619 | 0.4 | 999,568 | 8.3 | | | | |
| PORTAGE LA PRAIRIE | 73,523 | 0.2 | 798,747 | 2.6 | 4,648 | 0.0 | | |
| PRAIRIE ROSE | 74,795 | 0.3 | 1,537,385 | 6.7 | 10,672 | 0.0 | | |
| PRAIRIE SPIRIT | 50,733 | 0.2 | 1,990,879 | 8.3 | | | | |
| RED RIVER VALLEY | 78,427 | 0.4 | 2,015,727 | 9.1 | | | | |
| RIVER EAST TRANSCONA | 319,188 | 0.2 | 2,560,589 | 1.6 | 26,298 | 0.0 | | |
| ROLLING RIVER | 57,091 | 0.3 | 1,348,099 | 6.8 | 3,216 | 0.0 | | |
| SEINE RIVER | 146,167 | 0.4 | 1,956,356 | 5.3 | | | | |
| SEVEN OAKS | 224,179 | 0.2 | 2,519,542 | 2.6 | 137,364 | 0.1 | | |
| SOUTHWEST HORIZON | 66,910 | 0.4 | 1,573,216 | 8.5 | 750 | 0.0 | | |
| ST. JAMES-ASSINIBOIA | 102,535 | 0.1 | 1,377,181 | 1.6 | 9,751 | 0.0 | | |
| SUNRISE | 314,883 | 0.6 | 3,784,663 | 7.0 | 6,676 | 0.0 | | |
| SWAN VALLEY | 87,297 | 0.5 | 1,250,890 | 6.7 | | | | |
| TURTLE MOUNTAIN | 10,140 | 0.1 | 877,054 | 7.9 | | | | |
| TURTLE RIVER | 19,143 | 0.2 | 821,245 | 9.1 | | | | |
| WESTERN | 22,126 | 0.1 | 515,792 | 3.5 | 10,242 | 0.1 | | |
| WINNIPEG | 242,179 | 0.1 | 4,498,996 | 1.4 | | | | |
| PROVINCE | 4,132,088 | 0.2 | 65,938,917 | 3.5 | 890,375 | 0.0 | | |
| WHITESHELL | | | 10,964 | 0.4 | 1,790 | 0.1 | | |
| WPG. TECHNICAL COLLEGE | | | | | | | | |

- 31 -

PAGE 14 OF 17

| | FUNCTION 700: TRANSPORTATION OF PUPILS | | | | | | | |
|------------------------|--|------|-----------|------|--|--|--|--|
| | BOARDIN | G OF | FIELD TI | RIPS | | | | |
| | STUDE | NTS | AND OT | HER | | | | |
| DIVISION / DISTRICT | AMOUNT | % | AMOUNT | % | | | | |
| BEAUTIFUL PLAINS | | | 114,659 | 0.8 | | | | |
| BORDER LAND | | | 176,245 | 0.6 | | | | |
| BRANDON | 4,800 | 0.0 | 29,811 | 0.0 | | | | |
| DSFM | 9,600 | 0.0 | 236,997 | 0.4 | | | | |
| EVERGREEN | | | 42,994 | 0.2 | | | | |
| FLIN FLON | 1,531 | 0.0 | 43,645 | 0.4 | | | | |
| FORT LA BOSSE | | | 42,844 | 0.3 | | | | |
| FRONTIER | 2,274,012 | 2.1 | 615,859 | 0.6 | | | | |
| GARDEN VALLEY | | | 109,391 | 0.3 | | | | |
| HANOVER | | | 353,976 | 0.6 | | | | |
| INTERLAKE | | | 132,926 | 0.4 | | | | |
| KELSEY | | | 49,050 | 0.3 | | | | |
| LAKESHORE | | | | | | | | |
| LORD SELKIRK | | | 97,106 | 0.2 | | | | |
| LOUIS RIEL | | | 112,892 | 0.1 | | | | |
| MOUNTAIN VIEW | | | 203,693 | 0.6 | | | | |
| MYSTERY LAKE | | | 72,547 | 0.2 | | | | |
| PARK WEST | | | 76,693 | 0.3 | | | | |
| PEMBINA TRAILS | | | 399,839 | 0.3 | | | | |
| PINE CREEK | | | 50,896 | 0.4 | | | | |
| PORTAGE LA PRAIRIE | | | 32,535 | 0.1 | | | | |
| PRAIRIE ROSE | | | 62,528 | 0.3 | | | | |
| PRAIRIE SPIRIT | | | 83,969 | 0.4 | | | | |
| RED RIVER VALLEY | | | 126,184 | 0.6 | | | | |
| RIVER EAST TRANSCONA | | | 150,693 | 0.1 | | | | |
| ROLLING RIVER | | | 74,650 | 0.4 | | | | |
| SEINE RIVER | | | 91,759 | 0.3 | | | | |
| SEVEN OAKS | | | 193,815 | 0.2 | | | | |
| SOUTHWEST HORIZON | | | 22,616 | 0.1 | | | | |
| ST. JAMES-ASSINIBOIA | | | 42,586 | 0.0 | | | | |
| SUNRISE | | | 123,333 | 0.2 | | | | |
| SWAN VALLEY | | | 45,815 | 0.2 | | | | |
| TURTLE MOUNTAIN | 4,234 | 0.0 | 13,705 | 0.1 | | | | |
| TURTLE RIVER | | | 31,677 | 0.4 | | | | |
| WESTERN | | | 50,140 | 0.3 | | | | |
| WINNIPEG | | | 418,042 | 0.1 | | | | |
| PROVINCE | 2,294,177 | 0.1 | 4,526,110 | 0.2 | | | | |
| WHITESHELL | | | 15,309 | 0.5 | | | | |
| WPG. TECHNICAL COLLEGE | | | | | | | | |

| PAGE | 15 OF | 17 |
|------|-------|----|
|------|-------|----|

| | FUNCTION 800: OPERATIONS AND MAINTENANCE | | | | | | | | |
|------------------------|--|----------------------------|-------------|----------|------------|-----|--|--|--|
| | | | | SCHOOL B | UILDINGS | | | | |
| | ADMINIST | RATION MAINTENANCE REPAIRS | | | | | | | |
| DIVISION / DISTRICT | AMOUNT | % | AMOUNT | % | AMOUNT | % | | | |
| BEAUTIFUL PLAINS | 54,054 | 0.4 | 1,240,664 | 8.7 | 258,596 | 1.8 | | | |
| BORDER LAND | 74,371 | 0.3 | 2,108,270 | 7.8 | 440,258 | 1.6 | | | |
| BRANDON | 202,972 | 0.3 | 5,202,180 | 7.7 | 446,846 | 0.7 | | | |
| DSFM | 248,925 | 0.4 | 5,426,533 | 8.5 | 562,696 | 0.9 | | | |
| EVERGREEN | 64,093 | 0.4 | 1,780,723 | 10.3 | 131,769 | 0.8 | | | |
| FLIN FLON | 68,794 | 0.6 | 1,590,688 | 12.8 | 292,232 | 2.3 | | | |
| FORT LA BOSSE | 65,684 | 0.4 | 1,400,467 | 9.0 | 214,646 | 1.4 | | | |
| FRONTIER | 387,326 | 0.4 | 14,015,192 | 13.1 | 596,484 | 0.6 | | | |
| GARDEN VALLEY | 114,622 | 0.3 | 2,588,529 | 7.4 | 84,395 | 0.2 | | | |
| HANOVER | 161,297 | 0.3 | 5,175,003 | 8.5 | 442,404 | 0.7 | | | |
| INTERLAKE | 149,638 | 0.5 | 2,540,389 | 8.2 | 515,065 | 1.7 | | | |
| KELSEY | 83,098 | 0.5 | 1,965,875 | 11.0 | 408,494 | 2.3 | | | |
| LAKESHORE | 56,538 | 0.4 | 1,063,070 | 7.2 | 250,584 | 1.7 | | | |
| LORD SELKIRK | 194,448 | 0.4 | 4,216,880 | 9.0 | 233,478 | 0.5 | | | |
| LOUIS RIEL | 557,063 | 0.4 | 14,134,093 | 10.0 | 549,891 | 0.4 | | | |
| MOUNTAIN VIEW | 148,504 | 0.4 | 3,654,746 | 10.5 | 236,181 | 0.7 | | | |
| MYSTERY LAKE | 188,844 | 0.5 | 3,818,914 | 10.6 | 302,882 | 0.8 | | | |
| PARK WEST | 37,274 | 0.2 | 2,279,395 | 10.3 | 151,165 | 0.7 | | | |
| PEMBINA TRAILS | 803,838 | 0.6 | 11,088,925 | 8.6 | 1,441,627 | 1.1 | | | |
| PINE CREEK | 48,290 | 0.4 | 1,034,241 | 8.6 | 186,925 | 1.5 | | | |
| PORTAGE LA PRAIRIE | 121,427 | 0.4 | 3,078,845 | 10.1 | 133,775 | 0.4 | | | |
| PRAIRIE ROSE | 74,737 | 0.3 | 1,935,334 | 8.4 | 499,159 | 2.2 | | | |
| PRAIRIE SPIRIT | 73,054 | 0.3 | 2,493,040 | 10.4 | 344,580 | 1.4 | | | |
| RED RIVER VALLEY | 54,743 | 0.2 | 1,853,908 | 8.4 | 230,158 | 1.0 | | | |
| RIVER EAST TRANSCONA | 716,802 | 0.5 | 15,930,498 | 10.2 | 774,418 | 0.5 | | | |
| ROLLING RIVER | 58,071 | 0.3 | 1,879,986 | 9.5 | 126,972 | 0.6 | | | |
| SEINE RIVER | 103,707 | 0.3 | 3,032,366 | 8.3 | 209,457 | 0.6 | | | |
| SEVEN OAKS | 456,491 | 0.5 | 8,386,920 | 8.7 | 614,466 | 0.6 | | | |
| SOUTHWEST HORIZON | 59,654 | 0.3 | 1,706,762 | 9.2 | 167,434 | 0.9 | | | |
| ST. JAMES-ASSINIBOIA | 421,682 | 0.5 | 7,313,651 | 8.4 | 991,427 | 1.1 | | | |
| SUNRISE | 175,816 | 0.3 | 3,866,582 | 7.1 | 586,315 | 1.1 | | | |
| SWAN VALLEY | 46,724 | 0.3 | 1,541,522 | 8.3 | 129,195 | 0.7 | | | |
| TURTLE MOUNTAIN | 20,900 | 0.2 | 719,338 | 6.5 | 110,337 | 1.0 | | | |
| TURTLE RIVER | 19,237 | 0.2 | 742,067 | 8.2 | 55,086 | 0.6 | | | |
| WESTERN | 67,262 | 0.5 | 1,256,596 | 8.5 | 99,116 | 0.7 | | | |
| WINNIPEG | 1,006,608 | 0.3 | 33,555,658 | 10.2 | 3,349,077 | 1.0 | | | |
| PROVINCE | 7,186,588 | 0.4 | 175,617,850 | 9.5 | 16,167,590 | 0.9 | | | |
| WHITESHELL | | | 454,110 | 15.1 | | | | | |
| WPG. TECHNICAL COLLEGE | 50,365 | 0.4 | 851,388 | 6.0 | 61,220 | 0.4 | | | |

| BY PROGRAM | |
|------------|--|
| | |

| PAGE | 16 | OF | 17 |
|------|----|----|----|
| | | | |

| | FUNCTION 800: OPERATIONS AND MAINTENANCE | | | | | |
|------------------------|--|-----|-----------|-----|--|--|
| Г | | | | | | |
| | | | GROUN | 1 | | |
| DIVISION / DISTRICT | AMOUNT | % | AMOUNT | % | | |
| BEAUTIFUL PLAINS | 62,248 | 0.4 | 17,746 | 0.1 | | |
| BORDER LAND | 207,067 | 0.8 | 95,442 | 0.4 | | |
| BRANDON | 227,008 | 0.3 | 144,582 | 0.2 | | |
| DSFM | 119,444 | 0.2 | 196,841 | 0.3 | | |
| EVERGREEN | 89,613 | 0.5 | 76,813 | 0.4 | | |
| FLIN FLON | 5,565 | 0.0 | 16,011 | 0.1 | | |
| FORT LA BOSSE | 55,912 | 0.4 | 64,005 | 0.4 | | |
| FRONTIER | 2,362,878 | 2.2 | 55,285 | 0.1 | | |
| GARDEN VALLEY | 26,491 | 0.1 | 40,968 | 0.1 | | |
| HANOVER | 223,205 | 0.4 | 254,001 | 0.4 | | |
| INTERLAKE | 154,326 | 0.5 | 176,608 | 0.6 | | |
| KELSEY | 62,697 | 0.3 | | | | |
| LAKESHORE | 52,699 | 0.4 | | | | |
| LORD SELKIRK | 197,105 | 0.4 | 89,690 | 0.2 | | |
| LOUIS RIEL | 231,448 | 0.2 | 356,994 | 0.3 | | |
| MOUNTAIN VIEW | 210,952 | 0.6 | 55,472 | 0.2 | | |
| MYSTERY LAKE | 168,290 | 0.5 | 136,690 | 0.4 | | |
| PARK WEST | 34,790 | 0.2 | 58,149 | 0.3 | | |
| PEMBINA TRAILS | 419,442 | 0.3 | 728,148 | 0.6 | | |
| PINE CREEK | 48,339 | 0.4 | 27,833 | 0.2 | | |
| PORTAGE LA PRAIRIE | 55,270 | 0.2 | 84,751 | 0.3 | | |
| PRAIRIE ROSE | 132,379 | 0.6 | 205,449 | 0.9 | | |
| PRAIRIE SPIRIT | 80,298 | 0.3 | 74,062 | 0.3 | | |
| RED RIVER VALLEY | 105,658 | 0.5 | 120,340 | 0.5 | | |
| RIVER EAST TRANSCONA | 376,350 | 0.2 | 595,864 | 0.4 | | |
| ROLLING RIVER | 48,970 | 0.2 | 56,495 | 0.3 | | |
| SEINE RIVER | 93,573 | 0.3 | 173,569 | 0.5 | | |
| SEVEN OAKS | 288,759 | 0.3 | 390,916 | 0.4 | | |
| SOUTHWEST HORIZON | 64,545 | 0.3 | 71,780 | 0.4 | | |
| ST. JAMES-ASSINIBOIA | 436,155 | 0.5 | 217,375 | 0.2 | | |
| SUNRISE | 282,399 | 0.5 | 342,080 | 0.6 | | |
| SWAN VALLEY | 119,825 | 0.6 | 88,758 | 0.5 | | |
| TURTLE MOUNTAIN | 41,828 | 0.4 | 10,244 | 0.1 | | |
| TURTLE RIVER | 53,219 | 0.6 | 26,339 | 0.3 | | |
| WESTERN | 42,184 | 0.3 | 24,697 | 0.2 | | |
| WINNIPEG | 1,792,565 | 0.5 | 806,206 | 0.2 | | |
| PROVINCE | 8,973,496 | 0.5 | 5,880,203 | 0.3 | | |
| WHITESHELL | | | 5,700 | 0.2 | | |
| WPG. TECHNICAL COLLEGE | | | 67,432 | 0.5 | | |

PAGE 17 OF 17

| | FUNCTION 900: FIS | CAL | | | | | |
|------------------------|-------------------|--------------|-----------|-------|----------------|-----|--|
| | INTEREST | AND | BAD | | HEALTH A | ND | |
| | BANK CHAF | BANK CHARGES | | | EDUCATION LEVY | | |
| DIVISION / DISTRICT | AMOUNT | % | AMOUNT | % | AMOUNT | % | |
| BEAUTIFUL PLAINS | 6,863 | 0.0 | | | 234,596 | 1.6 | |
| BORDER LAND | 2,479 | 0.0 | | | 431,785 | 1.6 | |
| BRANDON | 1,271 | 0.0 | | | 1,137,628 | 1.7 | |
| DSFM | 17,089 | 0.0 | 6,772 | 0.0 | 960,649 | 1.5 | |
| EVERGREEN | 2,078 | 0.0 | | | 303,207 | 1.7 | |
| FLIN FLON | 13,487 | 0.1 | | | 183,830 | 1.5 | |
| FORT LA BOSSE | 67,163 | 0.4 | | | 246,261 | 1.6 | |
| FRONTIER | 403,651 | 0.4 | | | 1,605,367 | 1.5 | |
| GARDEN VALLEY | 20,399 | 0.1 | 534 | 0.0 | 595,186 | 1.7 | |
| HANOVER | 73,981 | 0.1 | | | 1,024,433 | 1.7 | |
| INTERLAKE | 8,704 | 0.0 | | | 510,792 | 1.7 | |
| KELSEY | 12,903 | 0.1 | | | 294,932 | 1.6 | |
| LAKESHORE | 4,017 | 0.0 | | | 231,321 | 1.6 | |
| LORD SELKIRK | 23,406 | 0.0 | | | 804,446 | 1.7 | |
| LOUIS RIEL | 86,475 | 0.1 | 306 | 0.0 | 2,375,342 | 1.7 | |
| MOUNTAIN VIEW | 107,032 | 0.3 | 60,883 | 0.2 | 535,496 | 1.5 | |
| MYSTERY LAKE | 2,841 | 0.0 | 33,000 | 0.1 | 573,049 | 1.6 | |
| PARK WEST | 48,590 | 0.2 | (121,474) | (0.5) | 328,482 | 1.5 | |
| PEMBINA TRAILS | 71,259 | 0.1 | | | 2,174,298 | 1.7 | |
| PINE CREEK | 4,956 | 0.0 | | | 181,166 | 1.5 | |
| PORTAGE LA PRAIRIE | 20,664 | 0.1 | | | 518,688 | 1.7 | |
| PRAIRIE ROSE | 23,107 | 0.1 | | | 354,145 | 1.5 | |
| PRAIRIE SPIRIT | 36,006 | 0.2 | | | 375,621 | 1.6 | |
| RED RIVER VALLEY | 28,172 | 0.1 | 167 | 0.0 | 361,524 | 1.6 | |
| RIVER EAST TRANSCONA | 32,485 | 0.0 | | | 2,705,722 | 1.7 | |
| ROLLING RIVER | 31,105 | 0.2 | | | 324,470 | 1.6 | |
| SEINE RIVER | 55,277 | 0.2 | | | 612,978 | 1.7 | |
| SEVEN OAKS | 41,531 | 0.0 | 1,395 | 0.0 | 1,585,169 | 1.6 | |
| SOUTHWEST HORIZON | 98,220 | 0.5 | | | 281,706 | 1.5 | |
| ST. JAMES-ASSINIBOIA | 11,170 | 0.0 | | | 1,414,489 | 1.6 | |
| SUNRISE | 101,441 | 0.2 | 3,152 | 0.0 | 861,142 | 1.6 | |
| SWAN VALLEY | 6 | 0.0 | | | 294,755 | 1.6 | |
| TURTLE MOUNTAIN | 16,243 | 0.1 | | | 178,420 | 1.6 | |
| TURTLE RIVER | 1,528 | 0.0 | | | 141,468 | 1.6 | |
| WESTERN | 19,673 | 0.1 | | | 243,013 | 1.6 | |
| WINNIPEG | 216,708 | 0.1 | | | 5,588,114 | 1.7 | |
| PROVINCE | 1,711,980 | 0.1 | (15,265) | (0.0) | 30,573,690 | 1.6 | |
| WHITESHELL | | | | | 36,609 | 1.2 | |
| WPG. TECHNICAL COLLEGE | 17,513 | 0.1 | | | 106,987 | 0.8 | |

ANALYSIS OF TRANSPORTATION EXPENSES OPERATING FUND 2010/2011 ACTUAL

| | | | REGULAR | TRANSPORTAT | ION | | |
|------------------------|------------|-------------|---------|-------------|---------|------------|---------|
| | | | (PR | OGRAM 720) | | | |
| | | TRANSPORTED | PER | TOTAL KM. | COST | LOADED | COST |
| DIVISION / DISTRICT | AMOUNT | PUPILS | PUPIL | (ROUTES) | PER KM. | KM. | PER KM. |
| BEAUTIFUL PLAINS | 837,587 | 696 | 1,203 | 613,000 | 1.37 | 405,800 | 2.06 |
| BORDER LAND | 1,780,850 | 1,643 | 1,084 | 1,179,801 | 1.51 | 836,210 | 2.13 |
| BRANDON | 1,509,125 | 2,480 | 609 | 794,631 | 1.90 | 492,433 | 3.06 |
| DSFM | 5,941,171 | 3,990 | 1,489 | 2,869,910 | 2.07 | 1,626,218 | 3.65 |
| EVERGREEN | 1,049,306 | 1,068 | 982 | 606,800 | 1.73 | 466,200 | 2.25 |
| FLIN FLON | 249,117 | 256 | 973 | 64,416 | 3.87 | 40,626 | 6.13 |
| FORT LA BOSSE | 1,132,634 | 515 | 2,199 | 910,956 | 1.24 | 598,026 | 1.89 |
| FRONTIER | 5,453,579 | 5,124 | 1,064 | 1,401,650 | 3.89 | 961,143 | 5.67 |
| GARDEN VALLEY | 1,539,053 | 2,768 | 556 | 643,062 | 2.39 | 418,887 | 3.67 |
| HANOVER | 2,544,787 | 5,000 | 509 | 1,268,267 | 2.01 | 757,304 | 3.36 |
| INTERLAKE | 1,698,780 | 1,651 | 1,029 | 993,255 | 1.71 | 617,909 | 2.75 |
| KELSEY | 402,311 | 584 | 689 | 195,444 | 2.06 | 122,976 | 3.27 |
| LAKESHORE | 1,330,469 | 813 | 1,636 | 987,870 | 1.35 | 605,163 | 2.20 |
| LORD SELKIRK | 1,905,462 | 3,023 | 630 | 1,032,193 | 1.85 | 653,713 | 2.91 |
| LOUIS RIEL | 2,449,321 | 2,220 | 1,103 | 760,729 | 3.22 | 369,267 | 6.63 |
| MOUNTAIN VIEW | 2,333,269 | 1,454 | 1,605 | 1,274,723 | 1.83 | 1,068,263 | 2.18 |
| MYSTERY LAKE | 18,200 | 3 | 6,067 | | | | |
| PARK WEST | 1,818,305 | 899 | 2,023 | 1,304,424 | 1.39 | 853,549 | 2.13 |
| PEMBINA TRAILS | 1,519,662 | 1,867 | 814 | 436,626 | 3.48 | 264,344 | 5.75 |
| PINE CREEK | 999,568 | 733 | 1,364 | 731,158 | 1.37 | 462,880 | 2.16 |
| PORTAGE LA PRAIRIE | 798,747 | 1,156 | 691 | 568,504 | 1.40 | 389,718 | 2.05 |
| PRAIRIE ROSE | 1,537,385 | 1,341 | 1,146 | 1,041,282 | 1.48 | 677,664 | 2.27 |
| PRAIRIE SPIRIT | 1,990,879 | 1,185 | 1,680 | 1,439,990 | 1.38 | 938,058 | 2.12 |
| RED RIVER VALLEY | 2,015,727 | 1,411 | 1,429 | 1,272,948 | 1.58 | 819,749 | 2.46 |
| RIVER EAST TRANSCONA | 2,560,589 | 3,348 | 765 | 904,767 | 2.83 | 461,647 | 5.55 |
| ROLLING RIVER | 1,348,099 | 972 | 1,387 | 873,276 | 1.54 | 586,515 | 2.30 |
| SEINE RIVER | 1,956,356 | 2,249 | 870 | 1,172,282 | 1.67 | 700,976 | 2.79 |
| SEVEN OAKS | 2,519,542 | 2,695 | 935 | 561,051 | 4.49 | 412,248 | 6.11 |
| SOUTHWEST HORIZON | 1,573,216 | 878 | 1,792 | 1,279,600 | 1.23 | 807,600 | 1.95 |
| ST. JAMES-ASSINIBOIA | 1,377,181 | 1,888 | 729 | 416,760 | 3.30 | 257,379 | 5.35 |
| SUNRISE | 3,784,663 | 3,662 | 1,033 | 2,603,163 | 1.45 | 1,603,787 | 2.36 |
| SWAN VALLEY | 1,250,890 | 1,404 | 891 | 775,763 | 1.61 | 671,348 | 1.86 |
| TURTLE MOUNTAIN | 877,054 | 539 | 1,627 | 616,326 | 1.42 | 378,096 | 2.32 |
| TURTLE RIVER | 821,245 | 493 | 1,666 | 737,710 | 1.11 | 534,140 | 1.54 |
| WESTERN | 515,792 | 973 | 530 | 286,078 | 1.80 | 183,460 | 2.81 |
| WINNIPEG | 4,498,996 | 2,319 | 1,940 | 1,127,251 | 3.99 | 753,236 | 5.97 |
| PROVINCE | 65,938,917 | 63,300 | 1,042 | 33,745,666 | 1.95 | 21,796,532 | 3.03 |
| WHITESHELL | 10,964 | N/A | | N/A | | N/A | |
| WPG. TECHNICAL COLLEGE | | | | | | | |

ANALYSIS OF TRANSPORTATION EXPENSES (CONT'D) OPERATING FUND 2010/2011 ACTUAL

| | ADMINISTRATION, REGULAR AND OTHER | | | | | | |
|------------------------|-----------------------------------|---------------------|---------|--|--|--|--|
| | | AMS 710, 720 AND 79 | | | | | |
| | | TOTAL KM. | COST | | | | |
| DIVISION / DISTRICT | AMOUNT | (LOG BOOK) | PER KM. | | | | |
| BEAUTIFUL PLAINS | 1,004,187 | 606,200 | 1.66 | | | | |
| BORDER LAND | 2,036,911 | 1,243,398 | 1.64 | | | | |
| BRANDON | 1,711,764 | 812,683 | 2.11 | | | | |
| DSFM | 6,341,379 | N/A | | | | | |
| EVERGREEN | 1,164,339 | 727,177 | 1.60 | | | | |
| FLIN FLON | 292,762 | 64,416 | 4.54 | | | | |
| FORT LA BOSSE | 1,223,607 | 867,686 | 1.41 | | | | |
| FRONTIER | 6,314,978 | 1,550,000 | 4.07 | | | | |
| GARDEN VALLEY | 1,694,664 | 810,373 | 2.09 | | | | |
| HANOVER | 3,093,984 | 1,541,731 | 2.01 | | | | |
| INTERLAKE | 1,963,386 | 939,387 | 2.09 | | | | |
| KELSEY | 530,833 | 206,564 | 2.57 | | | | |
| LAKESHORE | 1,388,316 | 909,659 | 1.53 | | | | |
| LORD SELKIRK | 2,149,422 | 1,083,304 | 1.98 | | | | |
| LOUIS RIEL | 2,819,161 | 763,473 | 3.69 | | | | |
| MOUNTAIN VIEW | 2,700,626 | 1,319,338 | 2.05 | | | | |
| MYSTERY LAKE | 90,747 | N/A | | | | | |
| PARK WEST | 1,931,679 | 1,243,130 | 1.55 | | | | |
| PEMBINA TRAILS | 2,164,563 | 556,131 | 3.89 | | | | |
| PINE CREEK | 1,100,083 | 723,776 | 1.52 | | | | |
| PORTAGE LA PRAIRIE | 904,805 | 562,545 | 1.61 | | | | |
| PRAIRIE ROSE | 1,674,708 | 1,066,610 | 1.57 | | | | |
| PRAIRIE SPIRIT | 2,125,581 | 1,566,515 | 1.36 | | | | |
| RED RIVER VALLEY | 2,220,338 | 1,304,118 | 1.70 | | | | |
| RIVER EAST TRANSCONA | 3,030,470 | 1,112,643 | 2.72 | | | | |
| ROLLING RIVER | 1,479,840 | 922,660 | 1.60 | | | | |
| SEINE RIVER | 2,194,282 | 1,192,282 | 1.84 | | | | |
| SEVEN OAKS | 2,937,536 | 778,049 | 3.78 | | | | |
| SOUTHWEST HORIZON | 1,662,742 | 1,279,600 | 1.30 | | | | |
| ST. JAMES-ASSINIBOIA | 1,522,302 | 492,351 | 3.09 | | | | |
| SUNRISE | 4,222,879 | 2,708,707 | 1.56 | | | | |
| SWAN VALLEY | 1,384,002 | 686,380 | 2.02 | | | | |
| TURTLE MOUNTAIN | 900,899 | 582,859 | 1.55 | | | | |
| TURTLE RIVER | 872,065 | 711,019 | 1.23 | | | | |
| WESTERN | 588,058 | 310,772 | 1.89 | | | | |
| WINNIPEG | 5,159,217 | 1,127,251 | 4.58 | | | | |
| PROVINCE | 74,597,115 | 32,372,787 | 2.30 | | | | |
| WHITESHELL | 26,273 | N/A | | | | | |
| WPG. TECHNICAL COLLEGE | | | | | | | |

ANALYSIS OF OPERATIONS AND MAINTENANCE EXPENSES FOR SCHOOL BUILDINGS OPERATING FUND 2010/2011 ACTUAL

| | | | | | REPAIR | S AND | | |
|------------------------|-------------|-------------------------------|------------------------|-------------------------------|------------|------------------------|--|----------|
| | | MAINTEN | ANCE | | REPLACE | MENTS | | |
| | | COST PER COST PER SQ. FT. PER | | COST PER COST PER SQ. FT. PER | | | | COST PER |
| DIVISION / DISTRICT | AMOUNT | PUPIL | SQ. FT. ⁽¹⁾ | PUPIL ⁽²⁾ | AMOUNT | SQ. FT. ⁽¹⁾ | | |
| BEAUTIFUL PLAINS | 1,240,664 | 856 | 4.92 | 174 | 258,596 | 1.02 | | |
| BORDER LAND | 2,108,270 | 881 | 5.48 | 161 | 440,258 | 1.14 | | |
| BRANDON | 5,202,180 | 704 | 5.03 | 140 | 446,846 | 0.43 | | |
| DSFM | 5,426,533 | 1,107 | 6.05 | 183 | 562,696 | 0.63 | | |
| EVERGREEN | 1,780,723 | 1,136 | 6.18 | 184 | 131,769 | 0.46 | | |
| FLIN FLON | 1,590,688 | 1,550 | 8.08 | 192 | 292,232 | 1.49 | | |
| FORT LA BOSSE | 1,400,467 | 1,048 | 5.12 | 205 | 214,646 | 0.78 | | |
| FRONTIER | 14,015,192 | 2,370 | 10.15 | 233 | 596,484 | 0.43 | | |
| GARDEN VALLEY | 2,588,529 | 624 | 5.66 | 110 | 84,395 | 0.18 | | |
| HANOVER | 5,175,003 | 716 | 6.17 | 116 | 442,404 | 0.53 | | |
| INTERLAKE | 2,540,389 | 881 | 5.60 | 157 | 515,065 | 1.13 | | |
| KELSEY | 1,965,875 | 1,234 | 5.81 | 212 | 408,494 | 1.21 | | |
| LAKESHORE | 1,063,070 | 857 | 4.56 | 188 | 250,584 | 1.07 | | |
| LORD SELKIRK | 4,216,880 | 972 | 5.98 | 163 | 233,478 | 0.33 | | |
| LOUIS RIEL | 14,134,093 | 1,033 | 6.33 | 163 | 549,891 | 0.25 | | |
| MOUNTAIN VIEW | 3,654,746 | 1,164 | 4.75 | 245 | 236,181 | 0.31 | | |
| MYSTERY LAKE | 3,818,914 | 1,338 | 8.29 | 161 | 302,882 | 0.66 | | |
| PARK WEST | 2,279,395 | 1,154 | 5.65 | 204 | 151,165 | 0.38 | | |
| PEMBINA TRAILS | 11,088,925 | 913 | 6.51 | 140 | 1,441,627 | 0.85 | | |
| PINE CREEK | 1,034,241 | 916 | 4.95 | 185 | 186,925 | 0.89 | | |
| PORTAGE LA PRAIRIE | 3,078,845 | 987 | 5.18 | 191 | 133,775 | 0.23 | | |
| PRAIRIE ROSE | 1,935,334 | 948 | 5.06 | 187 | 499,159 | 1.30 | | |
| PRAIRIE SPIRIT | 2,493,040 | 1,188 | 5.05 | 235 | 344,580 | 0.70 | | |
| RED RIVER VALLEY | 1,853,908 | 912 | 5.06 | 180 | 230,158 | 0.63 | | |
| RIVER EAST TRANSCONA | 15,930,498 | 1,006 | 6.52 | 154 | 774,418 | 0.32 | | |
| ROLLING RIVER | 1,879,986 | 1,067 | 5.83 | 183 | 126,972 | 0.39 | | |
| SEINE RIVER | 3,032,366 | 840 | 5.51 | 152 | 209,457 | 0.38 | | |
| SEVEN OAKS | 8,386,920 | 858 | 7.24 | 118 | 614,466 | 0.53 | | |
| SOUTHWEST HORIZON | 1,706,762 | 1,054 | 5.46 | 193 | 167,434 | 0.54 | | |
| ST. JAMES-ASSINIBOIA | 7,313,651 | 892 | 5.15 | 173 | 991,427 | 0.70 | | |
| SUNRISE | 3,866,582 | 840 | 5.35 | 157 | 586,315 | 0.81 | | |
| SWAN VALLEY | 1,541,522 | 994 | 4.78 | 208 | 129,195 | 0.40 | | |
| TURTLE MOUNTAIN | 719,338 | 734 | 3.94 | 186 | 110,337 | 0.60 | | |
| TURTLE RIVER | 742,067 | 1,012 | 4.14 | 244 | 55,086 | 0.31 | | |
| WESTERN | 1,256,596 | 774 | 6.69 | 116 | 99,116 | 0.53 | | |
| WINNIPEG | 33,555,658 | 1,135 | 6.74 | 168 | 3,349,077 | 0.67 | | |
| PROVINCE | 175,617,850 | 1,024 | 6.24 | 164 | 16,167,590 | 0.57 | | |
| WHITESHELL | 454,110 | 2,468 | 6.19 | 399 | | | | |
| WPG. TECHNICAL COLLEGE | 851,388 | 1,371 | N/A | | 61,220 | N/A | | |

Based on area (square footage) of active school buildings as at September 30, 2010. Includes rented and leased space.
 Square footage (as per note above) divided by total F.T.E. enrolment (from page 7).

ANALYSIS OF INFORMATION TECHNOLOGY EXPENSES OPERATING FUND 2010/2011 ACTUAL

| | INFORMATION | | OLOGY EX | PENSES ⁽¹⁾ | | | | | |
|------------------------|-------------|--------|----------|-----------------------|-----|-------|--------------------------|-----|-------|
| | | LARIES | | | | | EQUIPMENT ⁽²⁾ | | |
| | | | PER | | | PER | | | PER |
| DIVISION / DISTRICT | AMOUNT | % | PUPIL | AMOUNT | % | PUPIL | AMOUNT | % | PUPIL |
| BEAUTIFUL PLAINS | 113,646 | 0.8 | 78 | 66,262 | 0.5 | 46 | 214,134 | 1.5 | 148 |
| BORDER LAND | 195,079 | 0.7 | 82 | 106,605 | 0.4 | 45 | 300,694 | 1.1 | 126 |
| BRANDON | 290,816 | 0.4 | 39 | 379,284 | 0.6 | 51 | 690,944 | 1.0 | 93 |
| DSFM | 250,871 | 0.4 | 51 | 176,126 | 0.3 | 36 | 882,521 | 1.4 | 180 |
| EVERGREEN | 54,330 | 0.3 | 35 | 204,961 | 1.2 | 131 | 195,884 | 1.1 | 125 |
| FLIN FLON | 103,482 | 0.8 | 101 | 40,638 | 0.3 | 40 | 105,838 | 0.8 | 103 |
| FORT LA BOSSE | 122,683 | 0.8 | 92 | 65,982 | 0.4 | 49 | 196,964 | 1.3 | 147 |
| FRONTIER | 399,841 | 0.4 | 68 | 268,402 | 0.3 | 45 | 1,086,618 | 1.0 | 184 |
| GARDEN VALLEY | 269,665 | 0.8 | 65 | 140,733 | 0.4 | 34 | 538,765 | 1.5 | 130 |
| HANOVER | 336,635 | 0.6 | 47 | 220,051 | 0.4 | 30 | 663,003 | 1.1 | 92 |
| INTERLAKE | 269,852 | 0.9 | 94 | 184,244 | 0.6 | 64 | 312,743 | 1.0 | 108 |
| KELSEY | 111,559 | 0.6 | 70 | 20,064 | 0.1 | 13 | 154,325 | 0.9 | 97 |
| LAKESHORE | 90,700 | 0.6 | 73 | 53,564 | 0.4 | 43 | 174,930 | 1.2 | 141 |
| LORD SELKIRK | 258,342 | 0.5 | 60 | 179,561 | 0.4 | 41 | 565,896 | 1.2 | 130 |
| LOUIS RIEL | 894,941 | 0.6 | 65 | 624,969 | 0.4 | 46 | 1,009,671 | 0.7 | 74 |
| MOUNTAIN VIEW | 232,895 | 0.7 | 74 | 323,462 | 0.9 | 103 | 654,138 | 1.9 | 208 |
| MYSTERY LAKE | 212,214 | 0.6 | 74 | 132,424 | 0.4 | 46 | 494,799 | 1.4 | 173 |
| PARK WEST | 120,333 | 0.5 | 61 | 122,260 | 0.6 | 62 | 248,053 | 1.1 | 126 |
| PEMBINA TRAILS | 925,216 | 0.7 | 76 | 239,056 | 0.2 | 20 | 1,318,413 | 1.0 | 109 |
| PINE CREEK | 80,405 | 0.7 | 71 | 8,059 | 0.1 | 7 | 125,007 | 1.0 | 111 |
| PORTAGE LA PRAIRIE | 166,112 | 0.5 | 53 | 146,450 | 0.5 | 47 | 435,964 | 1.4 | 140 |
| PRAIRIE ROSE | 202,624 | 0.9 | 99 | 88,168 | 0.4 | 43 | 255,309 | 1.1 | 125 |
| PRAIRIE SPIRIT | 194,812 | 0.8 | 93 | 50,252 | 0.2 | 24 | 301,980 | 1.3 | 144 |
| RED RIVER VALLEY | 116,645 | 0.5 | 57 | 89,509 | 0.4 | 44 | 255,343 | 1.2 | 126 |
| RIVER EAST TRANSCONA | 517,153 | 0.3 | 33 | 239,417 | 0.2 | 15 | 306,837 | 0.2 | 19 |
| ROLLING RIVER | 148,691 | 0.7 | 84 | 100,172 | 0.5 | 57 | 240,606 | 1.2 | 137 |
| SEINE RIVER | 189,896 | 0.5 | 53 | 178,089 | 0.5 | 49 | 349,160 | 1.0 | 97 |
| SEVEN OAKS | 211,198 | 0.2 | 22 | 386,484 | 0.4 | 40 | 1,630,837 | 1.7 | 167 |
| SOUTHWEST HORIZON | 187,924 | 1.0 | 116 | 184,383 | 1.0 | 114 | 98,744 | 0.5 | 61 |
| ST. JAMES-ASSINIBOIA | 650,415 | 0.7 | 79 | 29,720 | 0.0 | 4 | 1,081,545 | 1.2 | 132 |
| SUNRISE | 447,382 | 0.8 | 97 | 458,142 | 0.8 | 99 | 231,235 | 0.4 | 50 |
| SWAN VALLEY | 126,601 | 0.7 | 82 | 82,666 | 0.4 | 53 | 366,433 | 2.0 | 236 |
| TURTLE MOUNTAIN | 39,248 | 0.4 | 40 | 32,273 | 0.3 | 33 | 162,908 | 1.5 | 166 |
| TURTLE RIVER | 89,074 | 1.0 | 122 | 61,818 | 0.7 | 84 | 173,726 | 1.9 | 237 |
| WESTERN | 96,171 | 0.6 | 59 | 26,065 | 0.2 | 16 | 78,571 | 0.5 | 48 |
| WINNIPEG | 1,985,666 | 0.6 | 67 | 988,979 | 0.3 | 33 | 2,572,286 | 0.8 | 87 |
| PROVINCE | 10,703,117 | 0.6 | 62 | 6,699,294 | 0.4 | 39 | 18,474,824 | 1.0 | 108 |
| WHITESHELL | | | | 20,122 | 0.7 | 109 | 14,948 | 0.5 | 81 |
| WPG. TECHNICAL COLLEGE | 65,738 | 0.5 | 106 | 2,001 | 0.0 | 3 | 179,587 | 1.3 | 289 |

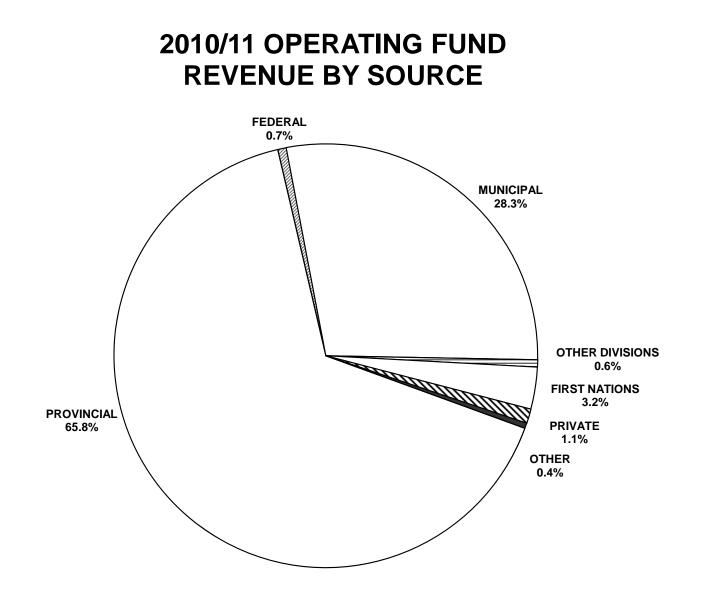
⁽¹⁾ Excludes information technology expenses in Function 300 (Adult Learning Centres), Function 400 (Community Education and Services) and Management Information Services in Function 500. Total expenses for Management Information Services are included on page 39 and form part of Total Information Technology Expenses.

⁽²⁾ Capitalized Information Technology equipment is reported on page 49.

ANALYSIS OF INFORMATION TECHNOLOGY EXPENSES **OPERATING FUND 2010/2011 ACTUAL**

| | INFORMATION TEC | CHNOLOG | Y EXPENSE | S ⁽¹⁾ | | | |
|------------------------|-----------------|---------|-------------------|------------------|-------|-------|--|
| | | GEMENT | | | | | |
| | INFORMATIO | | ES ⁽²⁾ | тс | TOTAL | | |
| | PER | | | | | | |
| DIVISION / DISTRICT | AMOUNT | % | PUPIL | AMOUNT | % | PUPIL | |
| BEAUTIFUL PLAINS | 9,941 | 0.1 | 7 | 403,983 | 2.8 | 279 | |
| BORDER LAND | 34,355 | 0.1 | 14 | 636,733 | 2.3 | 266 | |
| BRANDON | 193,692 | 0.3 | 26 | 1,554,736 | 2.3 | 210 | |
| DSFM | 100,494 | 0.2 | 21 | 1,410,012 | 2.2 | 288 | |
| EVERGREEN | | | | 455,175 | 2.6 | 290 | |
| FLIN FLON | 29,666 | 0.2 | 29 | 279,624 | 2.2 | 273 | |
| FORT LA BOSSE | 91,327 | 0.6 | 68 | 476,956 | 3.1 | 357 | |
| FRONTIER | 353,719 | 0.3 | 60 | 2,108,580 | 2.0 | 357 | |
| GARDEN VALLEY | 66,010 | 0.2 | 16 | 1,015,173 | 2.9 | 245 | |
| HANOVER | 49,583 | 0.1 | 7 | 1,269,272 | 2.1 | 175 | |
| INTERLAKE | 41,542 | 0.1 | 14 | 808,381 | 2.6 | 280 | |
| KELSEY | 37,237 | 0.2 | 23 | 323,185 | 1.8 | 203 | |
| LAKESHORE | | | | 319,194 | 2.2 | 257 | |
| LORD SELKIRK | 133,146 | 0.3 | 31 | 1,136,945 | 2.4 | 262 | |
| LOUIS RIEL | 346,446 | 0.2 | 25 | 2,876,027 | 2.0 | 210 | |
| MOUNTAIN VIEW | 19,520 | 0.1 | 6 | 1,230,015 | 3.5 | 392 | |
| MYSTERY LAKE | 75,160 | 0.2 | 26 | 914,597 | 2.5 | 320 | |
| PARK WEST | 23,094 | 0.1 | 12 | 513,740 | 2.3 | 260 | |
| PEMBINA TRAILS | 717,913 | 0.6 | 59 | 3,200,598 | 2.5 | 264 | |
| PINE CREEK | 13,591 | 0.1 | 12 | 227,062 | 1.9 | 201 | |
| PORTAGE LA PRAIRIE | 122,544 | 0.4 | 39 | 871,070 | 2.9 | 279 | |
| PRAIRIE ROSE | 32,525 | 0.1 | 16 | 578,626 | 2.5 | 283 | |
| PRAIRIE SPIRIT | 23,485 | 0.1 | 11 | 570,529 | 2.4 | 272 | |
| RED RIVER VALLEY | 5,007 | 0.0 | 2 | 466,504 | 2.1 | 229 | |
| RIVER EAST TRANSCONA | 899,090 | 0.6 | 57 | 1,962,497 | 1.3 | 124 | |
| ROLLING RIVER | | | | 489,469 | 2.5 | 278 | |
| SEINE RIVER | 117,042 | 0.3 | 32 | 834,187 | 2.3 | 231 | |
| SEVEN OAKS | 313,435 | 0.3 | 32 | 2,541,954 | 2.6 | 260 | |
| SOUTHWEST HORIZON | 78,489 | 0.4 | 48 | 549,540 | 3.0 | 339 | |
| ST. JAMES-ASSINIBOIA | 212,490 | 0.2 | 26 | 1,974,170 | 2.3 | 241 | |
| SUNRISE | 66,706 | 0.1 | 14 | 1,203,465 | 2.2 | 261 | |
| SWAN VALLEY | 29,301 | 0.2 | 19 | 605,001 | 3.3 | 390 | |
| TURTLE MOUNTAIN | 20,677 | 0.2 | 21 | 255,106 | 2.3 | 260 | |
| TURTLE RIVER | | | | 324,618 | 3.6 | 443 | |
| WESTERN | 36,636 | 0.2 | 23 | 237,443 | 1.6 | 146 | |
| WINNIPEG | 1,114,148 | 0.3 | 38 | 6,661,079 | 2.0 | 225 | |
| PROVINCE | 5,408,011 | 0.3 | 32 | 41,285,246 | 2.2 | 241 | |
| WHITESHELL | 47,648 | 1.6 | 259 | 82,718 | 2.7 | 450 | |
| WPG. TECHNICAL COLLEGE | 241,693 | 1.7 | 389 | 489,019 | 3.5 | 787 | |

Excludes information technology expenses in Function 300 (Adult Learning Centres) and Function 400 (Community Education and Services).
 Total Management Information Services expenses in Function 500 (from page 27).



SUMMARY OF OPERATING FUND REVENUE: 2010/2011 ACTUAL

| | % OF OPERATING FUND REVENUES | | | | | | | | |
|------------------------|------------------------------|------------|-----------|-----------|---------|-------------|-------|--|--|
| | G | OVERNMENTS | 5 | OTHER | | PRIVATE | | | |
| | | | | SCHOOL | FIRST | ORG.'S & | | | |
| DIVISION / DISTRICT | PROVINCIAL ⁽¹⁾ | FEDERAL | MUNICIPAL | DIVISIONS | NATIONS | INDIVIDUALS | OTHER | | |
| BEAUTIFUL PLAINS | 64.3 | | 34.5 | 0.2 | | 0.4 | 0.6 | | |
| BORDER LAND | 67.8 | 1.6 | 26.9 | 1.5 | 0.7 | 0.5 | 1.0 | | |
| BRANDON | 63.4 | 0.1 | 34.4 | 0.3 | 0.4 | 1.2 | 0.1 | | |
| DSFM | 77.0 | 0.1 | 21.3 | 1.5 | | 0.1 | 0.1 | | |
| EVERGREEN | 67.4 | | 30.1 | 0.3 | 0.8 | 0.7 | 0.6 | | |
| FLIN FLON | 73.4 | 0.4 | 22.0 | 1.7 | | 2.0 | 0.5 | | |
| FORT LA BOSSE | 59.3 | | 35.6 | 0.1 | 4.8 | | 0.3 | | |
| FRONTIER | 40.3 | 9.7 | 2.5 | 0.0 | 42.8 | 3.6 | 1.1 | | |
| GARDEN VALLEY | 66.1 | | 32.0 | 0.7 | | 0.1 | 1.1 | | |
| HANOVER | 72.2 | | 27.0 | 0.2 | | 0.5 | 0.1 | | |
| INTERLAKE | 69.5 | 0.0 | 28.7 | 0.2 | 0.0 | 0.9 | 0.7 | | |
| KELSEY | 82.3 | 0.1 | 16.4 | 0.1 | 0.2 | 0.4 | 0.6 | | |
| LAKESHORE | 70.4 | | 19.9 | 0.6 | 6.8 | 1.7 | 0.6 | | |
| LORD SELKIRK | 66.7 | 0.0 | 30.3 | 0.4 | 0.8 | 1.2 | 0.5 | | |
| LOUIS RIEL | 68.5 | | 29.8 | 0.3 | | 1.2 | 0.2 | | |
| MOUNTAIN VIEW | 68.5 | 1.2 | 25.4 | 1.0 | 0.7 | 2.2 | 0.9 | | |
| MYSTERY LAKE | 78.6 | 0.4 | 19.3 | 0.4 | 0.6 | 0.6 | 0.1 | | |
| PARK WEST | 56.4 | | 24.5 | 0.1 | 18.9 | | 0.2 | | |
| PEMBINA TRAILS | 58.4 | 0.0 | 38.6 | 0.5 | 0.0 | 2.0 | 0.5 | | |
| PINE CREEK | 67.0 | | 32.4 | 0.2 | | 0.0 | 0.3 | | |
| PORTAGE LA PRAIRIE | 65.1 | 0.0 | 31.1 | 0.2 | 3.4 | 0.0 | 0.1 | | |
| PRAIRIE ROSE | 66.5 | | 32.6 | 0.3 | | 0.1 | 0.5 | | |
| PRAIRIE SPIRIT | 64.2 | 0.1 | 33.7 | 0.1 | 1.4 | 0.3 | 0.3 | | |
| RED RIVER VALLEY | 61.5 | 0.1 | 34.9 | 2.7 | 0.0 | 0.6 | 0.3 | | |
| RIVER EAST TRANSCONA | 69.9 | 0.0 | 27.5 | 0.5 | 0.0 | 1.9 | 0.1 | | |
| ROLLING RIVER | 61.7 | 0.4 | 31.7 | 0.5 | 5.3 | 0.2 | 0.3 | | |
| SEINE RIVER | 76.3 | 0.1 | 22.7 | 0.6 | 0.1 | 0.1 | 0.2 | | |
| SEVEN OAKS | 71.6 | 0.1 | 26.1 | 1.0 | 0.3 | 0.9 | 0.1 | | |
| SOUTHWEST HORIZON | 62.3 | 0.3 | 35.7 | 0.5 | | 0.0 | 1.1 | | |
| ST. JAMES-ASSINIBOIA | 59.8 | 0.0 | 35.4 | 0.8 | 0.1 | 2.8 | 1.0 | | |
| SUNRISE | 63.3 | 0.0 | 34.7 | 0.2 | 0.7 | 0.2 | 0.9 | | |
| SWAN VALLEY | 73.2 | 0.0 | 23.6 | 0.2 | 1.1 | 1.3 | 0.6 | | |
| TURTLE MOUNTAIN | 64.1 | 0.0 | 34.3 | 0.3 | 0.1 | 0.9 | 0.4 | | |
| TURTLE RIVER | 79.1 | | 20.5 | 0.1 | | 0.2 | 0.1 | | |
| WESTERN | 69.7 | 0.1 | 28.3 | 0.3 | | 1.6 | 0.1 | | |
| WINNIPEG | 67.4 | | 30.8 | 0.7 | 0.6 | 0.3 | 0.2 | | |
| PROVINCE | 65.8 | 0.7 | 28.3 | 0.6 | 3.2 | 1.1 | 0.4 | | |
| WHITESHELL | 42.3 | | 56.2 | 1.3 | | | 0.3 | | |
| WPG. TECHNICAL COLLEGE | 55.0 | | | 15.1 | | 28.6 | 1.3 | | |

⁽¹⁾ The portion shown here is comprised of operating support only. The total provincial contribution to K-12 public school education, which also includes teachers' retirement allowances, capital support and the education property tax credit, is 76.5% in 2010/11. See page i for more information.

ANALYSIS OF OPERATING FUND REVENUE: 2010/2011 ACTUAL

| | PROVINCIAL GOVERNMENT | | | | | | | | |
|----------------------|---|--|--|---------------------------------|---------------|---|--------------------------------|--|--|
| | | | EDUCATION | | | | | | |
| DIVISION / DISTRICT | FUNDING OF SCHOOLS PROGRAM ⁽¹⁾ | EDUCATION PROPERTY TAX CREDIT ⁽²⁾ | TAX INCENTIVE GRANT ⁽³⁾ | OTHER REVENUE ⁽⁴⁾ | TOTAL | OTHER PROVINCIAL REVENUE ⁽⁵⁾ | TOTAL PROVINCIAL REVENUE | % OPERATING FUND REVENUE ⁽⁶⁾ | |
| BEAUTIFUL PLAINS | 7,384,631 | 1,396,587 | 392,619 | 255,045 | 9,428,882 | 924 | 9,429,806 | 64.3 | |
| BORDER LAND | 13,860,455 | 2,127,920 | 2,371,906 | 975,006 | 19,335,287 | 473,013 | 19,808,300 | 67.8 | |
| BRANDON | 33,748,934 | 6,947,587 | 1,835,504 | 1,277,266 | 43,809,291 | 110,010 | 43,809,291 | 63.4 | |
| DSFM | 29,295,458 | 5,395,976 | 1,688,644 | 13,876,879 | 50,256,957 | 860,845 | 51,117,802 | 77.0 | |
| EVERGREEN | 7,981,951 | 2,213,449 | 1,399,879 | 669,320 | 12,264,599 | 1,638 | 12,266,237 | 67.4 | |
| FLIN FLON | 7,094,083 | 810,120 | 743,543 | 434,368 | 9,082,114 | 110,200 | 9,192,314 | 73.4 | |
| FORT LA BOSSE | 7,248,189 | 1,198,642 | 487,785 | 363,731 | 9,298,347 | 207,770 | 9,506,117 | 59.3 | |
| FRONTIER | 34,770,890 | 448,378 | 318,474 | 8,608,151 | 44,145,893 | 1,333,241 | 45,479,134 | 40.3 | |
| GARDEN VALLEY | 21,835,148 | 2,810,576 | 323,087 | 723,118 | 25,691,929 | 18,218 | 25,710,147 | 66.1 | |
| HANOVER | 37,899,302 | 5,277,468 | 1,227,827 | 1,417,592 | 45,822,189 | 55,642 | 45,877,831 | 72.2 | |
| INTERLAKE | 16,744,249 | 3,389,159 | 1,106,167 | 630,007 | 21,869,582 | 5,000 | 21,874,582 | 69.5 | |
| KELSEY | 11,982,948 | 1,022,439 | 214,174 | 785,488 | 14,005,049 | 543,304 | 14,548,353 | 82.3 | |
| LAKESHORE | 8,738,948 | 1,000,210 | 356,773 | 466,846 | 10,562,777 | 305,893 | 10,868,670 | 70.4 | |
| LORD SELKIRK | 23,428,563 | 5,284,874 | 2,446,799 | 844,449 | 32,004,685 | 456,641 | 32,461,326 | 66.7 | |
| LOUIS RIEL | 69,545,956 | 20,012,284 | 5,320,615 | 3,630,744 | 98,509,599 | 287,470 | 98,797,069 | 68.5 | |
| MOUNTAIN VIEW | 19,973,270 | 3,366,669 | 528,822 | 633,728 | 24,502,489 | 1,638 | 24,504,127 | 68.5 | |
| MYSTERY LAKE | 26,014,384 | 1,718,443 | 1,035,975 | 794,737 | 29,563,539 | 44,287 | 29,607,826 | 78.6 | |
| PARK WEST | 10,477,973 | 1,377,087 | 690,890 | 464,067 | 13,010,017 | | 13,010,017 | 56.4 | |
| PEMBINA TRAILS | 52,514,178 | 18,915,792 | 3,967,395 | 2,372,236 | 77,769,601 | 239,519 | 78,009,120 | 58.4 | |
| PINE CREEK | 7,356,831 | 869,873 | 164,446 | 202,486 | 8,593,636 | | 8,593,636 | 67.0 | |
| PORTAGE LA PRAIRIE | 16,658,147 | 2,854,746 | 521,354 | 641,890 | 20,676,137 | | 20,676,137 | 65.1 | |
| PRAIRIE ROSE | 11,974,507 | 2,140,266 | 1,040,514 | 557,962 | 15,713,249 | 242,786 | 15,956,035 | 66.5 | |
| PRAIRIE SPIRIT | 13,827,030 | 1,740,185 | 530,699 | 434,567 | 16,532,481 | 10,301 | 16,542,782 | 64.2 | |
| RED RIVER VALLEY | 11,385,400 | 1,881,359 | 580,402 | 476,395 | 14,323,556 | 10,785 | 14,334,341 | 61.5 | |
| RIVER EAST TRANSCONA | 87,303,307 | 21,898,817 | 1,307,632 | 3,682,019 | 114,191,775 | 1,585,782 | 115,777,557 | 69.9 | |
| ROLLING RIVER | 9,972,588 | 1,849,667 | 761,136 | 334,128 | 12,917,519 | 137,977 | 13,055,496 | 61.7 | |
| SEINE RIVER | 22,144,521 | 3,987,415 | 1,721,862 | 653,421 | 28,507,219 | 324,009 | 28,831,228 | 76.3 | |
| SEVEN OAKS | 55,493,818 | 11,476,286 | 4,036,460 | 2,241,231 | 73,247,795 | 740,629 | 73,988,424 | 71.6 | |
| SOUTHWEST HORIZON | 8,958,048 | 1,414,630 | 758,457 | 467,422 | 11,598,557 | 137,448 | 11,736,005 | 62.3 | |
| ST. JAMES-ASSINIBOIA | 37,864,322 | 12,325,527 | 2,667,332 | 1,838,383 | 54,695,564 | | 54,695,564 | 59.8 | |
| SUNRISE | 25,175,879 | 6,001,218 | 2,745,115 | 1,072,481 | 34,994,693 | 933,173 | 35,927,866 | 63.3 | |
| SWAN VALLEY | 11,268,813 | 1,524,873 | 870,129 | 425,323 | 14,089,138 | 49,308 | 14,138,446 | 73.2 | |
| TURTLE MOUNTAIN | 5,908,704 | 1,088,319 | | 201,290 | 7,198,313 | 198,257 | 7,396,570 | 64.1 | |
| TURTLE RIVER | 6,465,950 | 632,337 | 339,639 | 210,458 | 7,648,384 | | 7,648,384 | 79.1 | |
| WESTERN | 8,238,612 | 1,735,510 | | 262,794 | 10,236,916 | 379,808 | 10,616,724 | 69.7 | |
| WINNIPEG | 170,523,344 | 28,677,110 | 7,853,195 | 12,161,703 | 219,215,352 | 4,532,726 | 223,748,078 | 67.4 | |
| PROVINCE | 951,059,331 | 186,811,798 | 52,355,250 | 65,086,731 | 1,255,313,110 | 14,228,232 | 1,269,541,342 | 65.8 | |
| WHITESHELL | 911,097 | 355,540 | 24,000 | 36,611 | 1,327,248 | | 1,327,248 | 42.3 | |
| WPG. TECH. COLLEGE | 31,637 | | | | 31,637 | 6,145,883 | 6,177,520 | 55.0 | |

(1) See appendix for more detail.

(2) Effective with the 2005 tax year, the Resident Homeowner Advance portion of the Manitoba Education Property Tax Credit (EPTC) is provided directly to school divisions as revenue from the Province of Manitoba to more accurately reflect the amount of provincial funding provided in support of education. Amounts shown here do not include the income tax portion of the EPTC nor the Pensioner's School Tax Assistance (PSTA) because these are not quantifiable on a school division basis. For the income tax portion of the EPTC and the PSTA, see page i.

(3) The Tax Incentive Grant (TIG) is provided to school divisions that maintain their prior year Special Levy amount adjusted for real growth in property assessment. Amounts shown here are the portions of the 2010 and 2011 calendar year grants that are applicable to 2010/2011 revenue.

(4) Includes other miscellaneous support (Institutional Programs, Adult Learning Centres, General Support Grant, etc.).

(5) Includes revenue from other provincial government departments.

(6) Total provincial contribution to public education is 76.5%. See page i for more details.

PAGE 1 OF 3

Т

Т

Г

| | FEDERAL | | MUNICIPA | AL | OTHER SCH | OOL | | |
|------------------------|------------|-----|-------------|-------------------|------------|------|------------|------|
| | GOVERNME | ENT | GOVERNME | NT ⁽¹⁾ | DIVISION | S | FIRST NATI | ONS |
| DIVISION / DISTRICT | REVENUE | % | REVENUE | % | REVENUE | % | REVENUE | % |
| BEAUTIFUL PLAINS | | | 5,053,394 | 34.5 | 30,550 | 0.2 | | |
| BORDER LAND | 474,683 | 1.6 | 7,857,480 | 26.9 | 429,835 | 1.5 | 218,270 | 0.7 |
| BRANDON | 71,007 | 0.1 | 23,796,168 | 34.4 | 228,026 | 0.3 | 304,676 | 0.4 |
| DSFM | 54,703 | 0.1 | 14,123,928 | 21.3 | 992,786 | 1.5 | | |
| EVERGREEN | | | 5,485,411 | 30.1 | 58,246 | 0.3 | 152,638 | 0.8 |
| FLIN FLON | 51,765 | 0.4 | 2,762,969 | 22.0 | 207,039 | 1.7 | | |
| FORT LA BOSSE | | | 5,703,196 | 35.6 | 12,800 | 0.1 | 766,487 | 4.8 |
| FRONTIER | 10,924,266 | 9.7 | 2,766,694 | 2.5 | 20,150 | 0.0 | 48,303,838 | 42.8 |
| GARDEN VALLEY | | | 12,451,337 | 32.0 | 277,598 | 0.7 | | |
| HANOVER | | | 17,127,224 | 27.0 | 99,780 | 0.2 | | |
| INTERLAKE | 10,000 | 0.0 | 9,022,174 | 28.7 | 62,697 | 0.2 | 7,000 | 0.0 |
| KELSEY | 21,919 | 0.1 | 2,901,751 | 16.4 | 11,298 | 0.1 | 27,825 | 0.2 |
| LAKESHORE | | | 3,070,564 | 19.9 | 91,567 | 0.6 | 1,045,231 | 6.8 |
| LORD SELKIRK | 17,925 | 0.0 | 14,735,138 | 30.3 | 214,800 | 0.4 | 408,690 | 0.8 |
| LOUIS RIEL | | | 42,984,252 | 29.8 | 472,530 | 0.3 | | |
| MOUNTAIN VIEW | 443,325 | 1.2 | 9,092,728 | 25.4 | 365,722 | 1.0 | 267,814 | 0.7 |
| MYSTERY LAKE | 164,668 | 0.4 | 7,268,153 | 19.3 | 161,833 | 0.4 | 233,935 | 0.6 |
| PARK WEST | | | 5,642,847 | 24.5 | 11,700 | 0.1 | 4,354,313 | 18.9 |
| PEMBINA TRAILS | 4,887 | 0.0 | 51,595,795 | 38.6 | 694,402 | 0.5 | 5,847 | 0.0 |
| PINE CREEK | | | 4,151,177 | 32.4 | 28,506 | 0.2 | | |
| PORTAGE LA PRAIRIE | 14,716 | 0.0 | 9,875,989 | 31.1 | 59,132 | 0.2 | 1,080,091 | 3.4 |
| PRAIRIE ROSE | | | 7,831,242 | 32.6 | 71,917 | 0.3 | | |
| PRAIRIE SPIRIT | 20,964 | 0.1 | 8,682,257 | 33.7 | 17,550 | 0.1 | 358,465 | 1.4 |
| RED RIVER VALLEY | 21,391 | 0.1 | 8,129,029 | 34.9 | 622,537 | 2.7 | 4,251 | 0.0 |
| RIVER EAST TRANSCONA | 16,453 | 0.0 | 45,631,176 | 27.5 | 885,541 | 0.5 | 69,991 | 0.0 |
| ROLLING RIVER | 78,105 | 0.4 | 6,697,889 | 31.7 | 96,200 | 0.5 | 1,125,084 | 5.3 |
| SEINE RIVER | 26,532 | 0.1 | 8,556,146 | 22.7 | 224,001 | 0.6 | 30,330 | 0.1 |
| SEVEN OAKS | 94,969 | 0.1 | 27,015,658 | 26.1 | 1,011,308 | 1.0 | 269,600 | 0.3 |
| SOUTHWEST HORIZON | 48,573 | 0.3 | 6,726,002 | 35.7 | 99,271 | 0.5 | | |
| ST. JAMES-ASSINIBOIA | 1,140 | 0.0 | 32,401,396 | 35.4 | 705,092 | 0.8 | 102,966 | 0.1 |
| SUNRISE | 20,243 | 0.0 | 19,705,641 | 34.7 | 99,270 | 0.2 | 407,260 | 0.7 |
| SWAN VALLEY | 71 | 0.0 | 4,555,272 | 23.6 | 34,885 | 0.2 | 217,025 | 1.1 |
| TURTLE MOUNTAIN | 175 | 0.0 | 3,955,088 | 34.3 | 33,800 | 0.3 | 9,040 | 0.1 |
| TURTLE RIVER | | | 1,983,665 | 20.5 | 10,400 | 0.1 | | |
| WESTERN | 10,661 | 0.1 | 4,303,288 | 28.3 | 45,500 | 0.3 | | |
| WINNIPEG | | | 102,286,109 | 30.8 | 2,180,654 | 0.7 | 2,127,925 | 0.6 |
| PROVINCE | 12,593,141 | 0.7 | 545,928,227 | 28.3 | 10,668,923 | 0.6 | 61,898,592 | 3.2 |
| WHITESHELL | | | 1,762,989 | 56.2 | 40,459 | 1.3 | | |
| WPG. TECHNICAL COLLEGE | | | | | 1,690,016 | 15.1 | | |

(1) Municipal Government revenue is net of \$186,811,798 in Education Property Tax Credit (EPTC) revenue paid directly to school divisions. See page 42 for EPTC revenue.

T

ANALYSIS OF OPERATING FUND REVENUE: 2010/2011 ACTUAL

| PAGE 3 | OF 3 |
|--------|------|

| | PRIVATE | | | | TOTAL | | TOTAL | |
|------------------------|---------------|------|-----------|-----|----------------|------|-------------|-----|
| | ORGANIZATIONS | | | | NON-PROVINCIAL | | OPERATING | j |
| | & INDIVIDU | ALS | OTHEF | र | REVENU | E | FUND | |
| DIVISION / DISTRICT | REVENUE | % | REVENUE | % | REVENUE | % | REVENUE | |
| BEAUTIFUL PLAINS | 51,386 | 0.4 | 90,989 | 0.6 | 5,226,319 | 35.7 | 14,656,1 | 125 |
| BORDER LAND | 138,294 | 0.5 | 292,088 | 1.0 | 9,410,650 | 32.2 | 29,218,9 | |
| BRANDON | 832,102 | 1.2 | 82,910 | 0.1 | 25,314,889 | 36.6 | 69,124,1 | |
| DSFM | 95,086 | 0.1 | 42,610 | 0.1 | 15,309,113 | 23.0 | 66,426,9 | |
| EVERGREEN | 132,125 | 0.7 | 107,320 | 0.6 | 5,935,740 | 32.6 | 18,201,9 | |
| FLIN FLON | 256,029 | 2.0 | 61,320 | 0.5 | 3,339,122 | 26.6 | 12,531,4 | |
| FORT LA BOSSE | , | - | 47,724 | 0.3 | 6,530,207 | 40.7 | 16,036,3 | |
| FRONTIER | 4,097,144 | 3.6 | 1,293,599 | 1.1 | 67,405,691 | 59.7 | 112,884,8 | |
| GARDEN VALLEY | 25,566 | 0.1 | 445,305 | 1.1 | 13,199,806 | 33.9 | 38,909,9 | |
| HANOVER | 346,584 | 0.5 | 79,890 | 0.1 | 17,653,478 | 27.8 | 63,531,3 | |
| INTERLAKE | 285,845 | 0.9 | 219,969 | 0.7 | 9,607,685 | 30.5 | 31,482,2 | |
| KELSEY | 73,726 | 0.4 | 102,810 | 0.6 | 3,139,329 | 17.7 | 17,687,6 | |
| LAKESHORE | 260,182 | 1.7 | 95,240 | 0.6 | 4,562,784 | 29.6 | 15,431,4 | |
| LORD SELKIRK | 606,923 | 1.2 | 248,964 | 0.5 | 16,232,440 | 33.3 | 48,693,7 | |
| LOUIS RIEL | 1,771,824 | 1.2 | 253,079 | 0.2 | 45,481,685 | 31.5 | 144,278,7 | |
| MOUNTAIN VIEW | 794,441 | 2.2 | 319,627 | 0.9 | 11,283,657 | 31.5 | 35,787,7 | |
| MYSTERY LAKE | 215,465 | 0.6 | 36,798 | 0.1 | 8,080,852 | 21.4 | 37,688,6 | |
| PARK WEST | | | 54,901 | 0.2 | 10,063,761 | 43.6 | 23,073,7 | |
| PEMBINA TRAILS | 2,644,868 | 2.0 | 618,220 | 0.5 | 55,564,019 | 41.6 | 133,573,1 | |
| PINE CREEK | 2,028 | 0.0 | 43,435 | 0.3 | 4,225,146 | 33.0 | 12,818,7 | |
| PORTAGE LA PRAIRIE | 9,200 | 0.0 | 27,385 | 0.1 | 11,066,513 | 34.9 | 31,742,6 | |
| PRAIRIE ROSE | 12,449 | 0.1 | 122,178 | 0.5 | 8,037,786 | 33.5 | 23,993,8 | 821 |
| PRAIRIE SPIRIT | 79,442 | 0.3 | 71,126 | 0.3 | 9,229,804 | 35.8 | 25,772,5 | |
| RED RIVER VALLEY | 144,955 | 0.6 | 60,069 | 0.3 | 8,982,232 | 38.5 | 23,316,5 | 573 |
| RIVER EAST TRANSCONA | 3,098,594 | 1.9 | 199,074 | 0.1 | 49,900,829 | 30.1 | 165,678,3 | 386 |
| ROLLING RIVER | 45,332 | 0.2 | 53,333 | 0.3 | 8,095,943 | 38.3 | 21,151,4 | 439 |
| SEINE RIVER | 28,084 | 0.1 | 69,300 | 0.2 | 8,934,393 | 23.7 | 37,765,6 | 621 |
| SEVEN OAKS | 946,953 | 0.9 | 62,298 | 0.1 | 29,400,786 | 28.4 | 103,389,2 | 210 |
| SOUTHWEST HORIZON | 3,050 | 0.0 | 212,009 | 1.1 | 7,088,905 | 37.7 | 18,824,9 | 910 |
| ST. JAMES-ASSINIBOIA | 2,580,021 | 2.8 | 957,454 | 1.0 | 36,748,069 | 40.2 | 91,443,6 | 633 |
| SUNRISE | 113,983 | 0.2 | 510,273 | 0.9 | 20,856,670 | 36.7 | 56,784,5 | 536 |
| SWAN VALLEY | 256,437 | 1.3 | 125,571 | 0.6 | 5,189,261 | 26.8 | 19,327,7 | 707 |
| TURTLE MOUNTAIN | 101,650 | 0.9 | 43,580 | 0.4 | 4,143,333 | 35.9 | 11,539,9 | 903 |
| TURTLE RIVER | 16,028 | 0.2 | 8,122 | 0.1 | 2,018,215 | 20.9 | 9,666,5 | 599 |
| WESTERN | 238,434 | 1.6 | 8,489 | 0.1 | 4,606,372 | 30.3 | 15,223,0 | 096 |
| WINNIPEG | 906,850 | 0.3 | 653,536 | 0.2 | 108,155,074 | 32.6 | 331,903,1 | 152 |
| PROVINCE | 21,211,080 | 1.1 | 7,720,595 | 0.4 | 660,020,558 | 34.2 | 1,929,561,9 | 900 |
| WHITESHELL | | | 8,320 | 0.3 | 1,811,768 | 57.7 | 3,139,0 | 016 |
| WPG. TECHNICAL COLLEGE | 3,213,047 | 28.6 | 143,860 | 1.3 | 5,046,923 | 45.0 | 11,224,4 | |

OPERATING FUND - ACCUMULATED SURPLUS/(DEFICIT) FOR THE YEAR ENDED JUNE 30, 2011

| | ACCUMULAT | ACCUMULATED SURPLUS / (DEFICIT) AT YEAR END | | | | | | |
|------------------------|---------------------------|---|------------------------|--------------------------------------|--|--|--|--|
| DIVISION / DISTRICT | DESIGNATED ⁽¹⁾ | UNDESIGNATED | TOTAL | OPERATING EXPENSES ⁽²⁾ | | | | |
| BEAUTIFUL PLAINS | 34,295 | 403,852 | 438,147 | 3.1 | | | | |
| BORDER LAND | 1,124,874 | (207,590) | 917,284 | 3.3 | | | | |
| BRANDON | 912,408 | 2,648,952 | 3,561,360 | 5.3 | | | | |
| DSFM | 340,771 | 3,305,040 | 3,645,811 | 5.7 | | | | |
| EVERGREEN | 720,870 | 298,535 | 1,019,405 | 5.9 | | | | |
| FLIN FLON | 145,159 | 300,547 | 445,706 | 3.6 | | | | |
| FORT LA BOSSE | 162,000 | 639,250 | 801,250 | 5.1 | | | | |
| FRONTIER | 102,000 | 4,153,990 | 4,153,990 | 3.7 | | | | |
| GARDEN VALLEY | 487,916 | 1,398,753 | 1,886,669 | 5.3 | | | | |
| HANOVER | 407,910 | 3,363,866 | 3,363,866 | 5.5 | | | | |
| INTERLAKE | | 1,036,985 | 1,036,985 | 3.3 | | | | |
| KELSEY | | 100,240 | 100,240 | 0.6 | | | | |
| LAKESHORE | 61,871 | 684,096 | 745,967 | 5.0 | | | | |
| LORD SELKIRK | 01,071 | 2,139,232 | 2,139,232 | 4.5 | | | | |
| LOUIS RIEL | 938,373 | 1,807,513 | | | | | | |
| MOUNTAIN VIEW | 930,373 | 1,182,122 | 2,745,886 1,182,122 | 1.9 3.4 | | | | |
| MYSTERY LAKE | | 3,268,062 | 3,268,062 | 9.0 | | | | |
| PARK WEST | | | | | | | | |
| PEMBINA TRAILS | 1,123,672 | 616,709 4,029,796 | 616,709 | 2.8 3.9 | | | | |
| PINE CREEK | 353,878 | 738,358 | 5,153,468 | 9.0 | | | | |
| PORTAGE LA PRAIRIE | 555,070 | | 1,092,236 | | | | | |
| PRAIRIE ROSE | | 628,159 900,166 | 628,159 900,166 | 2.1 3.9 | | | | |
| PRAIRIE ROSE | 300,000 | 1,117,834 | 1,417,834 | 5.9 | | | | |
| RED RIVER VALLEY | 336,290 | 1,042,071 | | 6.1 | | | | |
| RIVER EAST TRANSCONA | 1,589,772 | 5,867,352 | 1,378,361 7,457,124 | 4.7 | | | | |
| ROLLING RIVER | 1,009,772 | 937,016 | 937,016 | 4.7 | | | | |
| SEINE RIVER | 153,113 | 857,727 | 1,010,840 | 2.7 | | | | |
| SEVEN OAKS | 5,101,700 | 664,309 | 5,766,009 | 5.9 | | | | |
| SOUTHWEST HORIZON | 5,101,700 | 515,400 | 515,400 | 2.8 | | | | |
| ST. JAMES-ASSINIBOIA | 125,489 | 3,251,813 | | 3.8 | | | | |
| SUNRISE | 125,469 | | 3,377,302 | 3.6 | | | | |
| SWAN VALLEY | 31,614 | 1,840,954 | 1,840,954 | | | | | |
| TURTLE MOUNTAIN | , | 625,819 306,641 | 657,433 | 3.5 5.4 | | | | |
| | 295,696 | | 602,337 | | | | | |
| | 42,346 | 342,671 | 385,017 | 4.2 | | | | |
| WESTERN WINNIPEG | 869,595 | 228,410 4,366,827 | 228,410 5,236,422 | 1.5 1.6 | | | | |
| PROVINCE | 15,251,702 | 55,401,477 | 70,653,179 | 3.8 | | | | |
| WHITESHELL | | 267,856 | 267,856 | 8.9 | | | | |
| WPG. TECHNICAL COLLEGE | 903,620 | 1,023,900 | 1,927,520 | 13.0 | | | | |

(1) Designated Surplus is the amount that school divisions have set aside for specific purposes. For further information, please refer to the school divisions' financial statements.

(2) Operating expenses include transfers to other school divisions, organizations and individuals but not net transfers to capital. See page 3 for Total Expenses.

CAPITAL FUND 2010/2011 ACTUAL **EXPENSES**

| | EXPENSE BY CATE | GORY | | |
|----------------------|-----------------|---------------------------------|---------------------------|-------------------|
| DIVISION / DISTRICT | | DEBT INTEREST ⁽²⁾ | OTHER CAPITAL ITEMS | TOTAL EXPENSES |
| BEAUTIFUL PLAINS | 1,055,029 | 1,093,714 | 27,930 | 2,176,673 |
| BORDER LAND | 1,401,351 | 573,120 | 7,151 | 1,981,622 |
| BRANDON | 1,669,516 | 774,134 | | 2,443,650 |
| DSFM | 1,669,490 | 1,977,326 | 20,728 | 3,667,544 |
| EVERGREEN | 1,070,518 | 986,837 | | 2,057,355 |
| FLIN FLON | 248,978 | 90,110 | 3,211 | 342,299 |
| FORT LA BOSSE | 910,064 | 455,046 | | 1,365,110 |
| FRONTIER | 2,448,985 | 1,787,514 | | 4,236,499 |
| GARDEN VALLEY | 1,873,692 | 1,585,938 | | 3,459,630 |
| HANOVER | 2,427,407 | 1,865,438 | | 4,292,845 |
| INTERLAKE | 1,074,579 | 663,014 | | 1,737,593 |
| KELSEY | 353,221 | 227,193 | | 580,414 |
| LAKESHORE | 821,013 | 724,329 | | 1,545,342 |
| LORD SELKIRK | 2,283,237 | 1,118,889 | 33,020 | 3,435,146 |
| LOUIS RIEL | 3,283,218 | 1,447,443 | 130,982 | 4,861,643 |
| MOUNTAIN VIEW | 1,239,984 | 661,172 | | 1,901,156 |
| MYSTERY LAKE | 716,835 | 378,098 | | 1,094,933 |
| PARK WEST | 753,305 | 446,547 | | 1,199,852 |
| PEMBINA TRAILS | 2,968,971 | 1,154,569 | 43,483 | 4,167,023 |
| PINE CREEK | 486,130 | 149,732 | | 635,862 |
| PORTAGE LA PRAIRIE | 1,166,308 | 608,830 | | 1,775,138 |
| PRAIRIE ROSE | 887,969 | 498,567 | | 1,386,536 |
| PRAIRIE SPIRIT | 1,085,228 | 454,745 | | 1,539,973 |
| RED RIVER VALLEY | 963,850 | 532,000 | | 1,495,850 |
| RIVER EAST TRANSCONA | 5,502,017 | 2,250,228 | 42,039 | 7,794,284 |
| ROLLING RIVER | 785,104 | 443,749 | | 1,228,853 |
| SEINE RIVER | 1,409,984 | 991,591 | | 2,401,575 |
| SEVEN OAKS | 2,899,424 | 2,566,921 | 49,864 | 5,516,209 |
| SOUTHWEST HORIZON | 1,035,950 | 830,603 | | 1,866,553 |

(1) Includes amortization of capital assets over their useful lives as defined in section 8 of the FRAME Manual - available on the Internet at: http://www.edu.gov.mb.ca/k12/finance/frame_manual/index.html

841,443

315,362

207,537

195,854

393,928

4,914,631

35,310,489

6,455

136,690

1,104,337

2,279,722

1,956,938

870,047

431,356

430,038

669,284

6,667,686

57,796,428

86,654

355,081

12,262

48,293

86,619

505,582

3,133,427

3,109,568

1,185,409

638,893

625,892

1,063,212

11,668,936

93,612,499

93,109

491,771

(2) Includes debenture interest payments.

SUNRISE

SWAN VALLEY

TURTLE RIVER

WESTERN

WINNIPEG

PROVINCE

WHITESHELL

WPG. TECHNICAL COLLEGE

TURTLE MOUNTAIN

ST. JAMES-ASSINIBOIA

CAPITAL FUND 2010/2011 ACTUAL REVENUE AND TRANSFERS

| UAL | | | |
|-----|--|--|--|
| S | | | |
| | | | |

PAGE 2 OF 4

| | REVENUE BY CATEGO | DRY | | TRANSFERS |
|------------------------|---------------------------|------------------------|------------|---------------|
| | | | | NET TRANSFERS |
| | PROVINCIAL | OTHER | TOTAL | TO / (FROM) |
| DIVISION / DISTRICT | GOVERNMENT ⁽¹⁾ | SOURCES ⁽²⁾ | REVENUE | CAPITAL |
| BEAUTIFUL PLAINS | 2,232,791 | 12,894 | 2,245,685 | 345,858 |
| BORDER LAND | 1,174,842 | 23,061 | 1,197,903 | 1,222,786 |
| BRANDON | 1,960,497 | 1,201 | 1,961,698 | 503,005 |
| DSFM | 4,087,899 | 949,164 | 5,037,063 | 1,435,900 |
| EVERGREEN | 1,838,033 | | 1,838,033 | 458,801 |
| FLIN FLON | 167,290 | 8,604 | 175,894 | 475,469 |
| FORT LA BOSSE | 1,026,917 | 9,029 | 1,035,946 | 175,705 |
| FRONTIER | 3,147,943 | 616,324 | 3,764,267 | 836,771 |
| GARDEN VALLEY | 2,925,199 | 11,946 | 2,937,145 | 2,049,118 |
| HANOVER | 3,673,827 | 41,460 | 3,715,287 | 1,124,704 |
| INTERLAKE | 1,376,611 | 9,912 | 1,386,523 | 381,457 |
| KELSEY | 500,758 | 261 | 501,019 | 107,379 |
| LAKESHORE | 1,306,067 | | 1,306,067 | 374,610 |
| LORD SELKIRK | 2,226,345 | 21,919 | 2,248,264 | 1,130,740 |
| LOUIS RIEL | 3,358,574 | 151,927 | 3,510,501 | 2,660,007 |
| MOUNTAIN VIEW | 1,172,362 | 5,000 | 1,177,362 | 1,013,332 |
| MYSTERY LAKE | 783,089 | 78,036 | 861,125 | 323,318 |
| PARK WEST | 990,149 | (5,163) | 984,986 | 683,717 |
| PEMBINA TRAILS | 3,009,757 | 169,190 | 3,178,947 | 2,033,085 |
| PINE CREEK | 302,068 | 8,388 | 310,456 | 344,781 |
| PORTAGE LA PRAIRIE | 949,887 | 1,149 | 951,036 | 606,923 |
| PRAIRIE ROSE | 1,201,563 | (186,452) | 1,015,111 | 795,104 |
| PRAIRIE SPIRIT | 950,250 | 31,876 | 982,126 | 498,764 |
| RED RIVER VALLEY | 1,104,335 | 2,173 | 1,106,508 | 642,405 |
| RIVER EAST TRANSCONA | 4,516,841 | 146,898 | 4,663,739 | 6,283,434 |
| ROLLING RIVER | 992,165 | | 992,165 | 1,067,667 |
| SEINE RIVER | 2,434,967 | 8,111 | 2,443,078 | 698,611 |
| SEVEN OAKS | 4,291,074 | 198,481 | 4,489,555 | 2,355,937 |
| SOUTHWEST HORIZON | 1,579,791 | 1,180 | 1,580,971 | 255,172 |
| ST. JAMES-ASSINIBOIA | 1,587,828 | 1,748,310 | 3,336,138 | 3,278,249 |
| SUNRISE | 2,265,607 | (1,602,079) | 663,528 | 2,277,240 |
| SWAN VALLEY | 594,989 | 44,915 | 639,904 | 744,750 |
| TURTLE MOUNTAIN | 490,592 | 2,441 | 493,033 | 182,852 |
| TURTLE RIVER | 478,090 | 4,500 | 482,590 | 497,305 |
| WESTERN | 762,448 | 47,588 | 810,036 | 390,536 |
| WINNIPEG | 11,272,582 | 704,685 | 11,977,267 | 2,167,540 |
| PROVINCE | 72,734,027 | 3,266,929 | 76,000,956 | 40,423,032 |
| WHITESHELL | | | | 344,898 |
| WPG. TECHNICAL COLLEGE | 121,188 | | 121,188 | 170,255 |

(1) Comprised of principal and interest payments for debentures issued to finance asset additions.

(2) Includes other governments, investment income, donations and gain/(loss) on disposal of capital assets. .

PAGE 3 OF 4

CAPITAL FUND 2010/2011 ACTUAL ACCUMULATED SURPLUS / EQUITY

| | CLOSING | COMPRISED OF: | | |
|------------------------|-------------|-----------------------|--------------|--|
| | ACCUMULATED | EQUITY IN | | |
| | SURPLUS / | TANGIBLE | RESERVE | |
| DIVISION / DISTRICT | EQUITY | ASSETS ⁽¹⁾ | ACCOUNTS (2) | |
| BEAUTIFUL PLAINS | 2,336,076 | 1,706,711 | 629,365 | |
| BORDER LAND | 7,491,159 | 3,520,317 | 3,970,842 | |
| BRANDON | 10,322,345 | 8,733,347 | 1,588,998 | |
| DSFM | 17,873,272 | 17,308,272 | 565,000 | |
| EVERGREEN | 3,953,266 | 2,530,440 | 1,422,826 | |
| FLIN FLON | 1,422,266 | 1,372,266 | 50,000 | |
| FORT LA BOSSE | 3,825,517 | 3,503,317 | 322,200 | |
| FRONTIER | 14,186,242 | 12,549,748 | 1,636,494 | |
| GARDEN VALLEY | 13,358,535 | 12,168,298 | 1,190,237 | |
| HANOVER | 9,642,891 | 9,642,891 | | |
| INTERLAKE | 3,594,258 | 3,482,075 | 112,183 | |
| KELSEY | 355,315 | 355,315 | | |
| LAKESHORE | 2,400,288 | 1,696,322 | 703,966 | |
| LORD SELKIRK | 7,909,200 | 7,506,197 | 403,003 | |
| LOUIS RIEL | 20,372,292 | 17,126,205 | 3,246,087 | |
| MOUNTAIN VIEW | 2,756,235 | 2,505,509 | 250,726 | |
| MYSTERY LAKE | 4,699,908 | 4,699,908 | | |
| PARK WEST | 2,175,714 | 1,517,042 | 658,672 | |
| PEMBINA TRAILS | 22,378,785 | 19,772,996 | 2,605,789 | |
| PINE CREEK | 1,914,973 | 1,511,453 | 403,520 | |
| PORTAGE LA PRAIRIE | 4,503,835 | 4,378,835 | 125,000 | |
| PRAIRIE ROSE | 3,790,634 | 2,971,124 | 819,510 | |
| PRAIRIE SPIRIT | 3,971,086 | 3,294,391 | 676,695 | |
| RED RIVER VALLEY | 4,824,098 | 4,265,560 | 558,538 | |
| RIVER EAST TRANSCONA | 24,339,844 | 20,547,420 | 3,792,424 | |
| ROLLING RIVER | 3,074,524 | 1,625,521 | 1,449,003 | |
| SEINE RIVER | 5,784,094 | 5,663,223 | 120,871 | |
| SEVEN OAKS | 28,497,661 | 28,094,163 | 403,498 | |
| SOUTHWEST HORIZON | 1,083,877 | 1,031,515 | 52,362 | |
| ST. JAMES-ASSINIBOIA | 30,014,682 | 23,500,549 | 6,514,133 | |
| SUNRISE | 10,457,251 | 8,159,156 | 2,298,095 | |
| SWAN VALLEY | 3,669,218 | 1,999,073 | 1,670,145 | |
| TURTLE MOUNTAIN | 792,969 | 659,645 | 133,324 | |
| TURTLE RIVER | 1,857,683 | 693,377 | 1,164,306 | |
| WESTERN | 3,731,642 | 3,571,018 | 160,624 | |
| WINNIPEG | 44,291,932 | 44,291,932 | | |
| PROVINCE | 327,653,567 | 287,955,131 | 39,698,436 | |
| WHITESHELL | 1,318,379 | | | |
| WPG. TECHNICAL COLLEGE | 4,574,915 | 4,574,915 | | |

⁽¹⁾ Residual interest (accounting value) in all tangible capital assets (i.e. land, buildings, vehicles and equipment) net of accumulated amortization and liabilities.

⁽²⁾ Internally restricted and held for future capital expense purposes.

CAPITAL FUND 2010/2011 ACTUAL TANGIBLE CAPITAL ASSETS

| | FISCAL YEAR ADDITIONS TO TANGIBLE CAPITAL ASSETS | | | | | | | |
|------------------------|--|--------------------------|-------------|-------------------------|-------------------------|-------------|--|--|
| | | | FURNITURE / | COMPUTER | | | | |
| | | | FIXTURES & | HARDWARE & | | | | |
| DIVISION / DISTRICT | LAND ⁽¹⁾ | BUILDINGS ⁽²⁾ | EQUIPMENT | SOFTWARE ⁽³⁾ | VEHICLES ⁽⁴⁾ | TOTAL | | |
| BEAUTIFUL PLAINS | | 499,216 | | | | 499,216 | | |
| BORDER LAND | 13,201 | 1,146,519 | 262,503 | 18,462 | 37,331 | 1,478,016 | | |
| BRANDON | | 1,181,101 | | | 217,304 | 1,398,405 | | |
| DSFM | 858,717 | 2,121,759 | 243,840 | 93,750 | | 3,318,066 | | |
| EVERGREEN | 70,864 | 319,351 | 116,425 | | | 506,640 | | |
| FLIN FLON | 144,800 | 32,650 | 62,441 | 35,610 | 159,968 | 435,469 | | |
| FORT LA BOSSE | | 2,631,692 | 68,231 | 93,951 | 283,702 | 3,077,576 | | |
| FRONTIER | | 4,420,006 | 87,184 | | 1,184,062 | 5,691,252 | | |
| GARDEN VALLEY | | 18,861,888 | 159,669 | 222,970 | 387,471 | 19,631,998 | | |
| HANOVER | | 6,622,486 | 132,929 | 130,487 | 553,406 | 7,439,308 | | |
| INTERLAKE | | 135,491 | 47,766 | | 247,960 | 431,217 | | |
| KELSEY | | 604,228 | 97,411 | 9,288 | | 710,927 | | |
| LAKESHORE | | 454,444 | 49,031 | | | 503,475 | | |
| LORD SELKIRK | 274,142 | 475,870 | 199,671 | | 522,142 | 1,471,825 | | |
| LOUIS RIEL | | 2,590,191 | 181,238 | 466,883 | 146,782 | 3,385,094 | | |
| MOUNTAIN VIEW | | 2,320,934 | | | 375,524 | 2,696,458 | | |
| MYSTERY LAKE | | 1,315,516 | 45,113 | 38,644 | 30,647 | 1,429,920 | | |
| PARK WEST | | 349,637 | 29,642 | 82,645 | 187,702 | 649,626 | | |
| PEMBINA TRAILS | 768,407 | 4,892,088 | 311,055 | 354,128 | 332,554 | 6,658,232 | | |
| PINE CREEK | | 719,459 | 21,473 | 67,500 | 21,492 | 829,924 | | |
| PORTAGE LA PRAIRIE | | 1,046,330 | 148,888 | | 94,946 | 1,290,164 | | |
| PRAIRIE ROSE | | 924,376 | 45,957 | | 294,622 | 1,264,955 | | |
| PRAIRIE SPIRIT | | 2,637,463 | | | | 2,637,463 | | |
| RED RIVER VALLEY | | 804,685 | 97,106 | 52,281 | 415,970 | 1,370,042 | | |
| RIVER EAST TRANSCONA | | 2,761,280 | 496,593 | 5,580,469 | 369,072 | 9,207,414 | | |
| ROLLING RIVER | | 329,912 | 5,539 | | 216,006 | 551,457 | | |
| SEINE RIVER | | 4,321,823 | 33,544 | 19,403 | 362,316 | 4,737,086 | | |
| SEVEN OAKS | 36,135 | 6,541,896 | 154,388 | 101,964 | 358,422 | 7,192,805 | | |
| SOUTHWEST HORIZON | | 1,041,261 | 19,167 | 22,375 | 207,132 | 1,289,935 | | |
| ST. JAMES-ASSINIBOIA | 173,214 | 1,581,968 | 346,394 | 1,637,951 | 126,857 | 3,866,384 | | |
| SUNRISE | 53,509 | 3,578,958 | 162,779 | 354,133 | 593,805 | 4,743,184 | | |
| SWAN VALLEY | | 867,340 | 202,913 | 63,726 | 237,120 | 1,371,099 | | |
| TURTLE MOUNTAIN | | 948,502 | 44,213 | 33,257 | 94,152 | 1,120,124 | | |
| TURTLE RIVER | | 40,003 | 25,622 | 27,296 | | 92,921 | | |
| WESTERN | | 402,426 | 68,233 | 88,475 | | 559,134 | | |
| WINNIPEG | 358,547 | 10,416,834 | 605,293 | 393,180 | 870,558 | 12,644,412 | | |
| PROVINCE | 2,751,536 | 89,939,583 | 4,572,251 | 9,988,828 | 8,929,025 | 116,181,223 | | |
| WHITESHELL | | 444,053 | | 28,777 | | 472,830 | | |
| WPG. TECHNICAL COLLEGE | | 85,091 | 57,764 | | | 142,855 | | |

(1) Land and improvements.

(4) Includes school buses and other vehicles.

⁽²⁾ Comprised of school and other building new construction and betterments financed primarily through debenture debt. Includes leasehold improvements and assets under construction.

⁽³⁾ For information technology equipment purchased in Operating Fund, see page 38.

SPECIAL PURPOSE FUND 2010/2011 ACTUAL ⁽¹⁾ EXPENSES, REVENUE AND ACCUMULATED SURPLUS

| | | | CLOSING | COMPRISED OF: | |
|------------------------|------------|------------|-------------|---------------|-----------|
| | | | ACCUMULATED | SCHOOL | |
| | TOTAL | TOTAL | SURPLUS / | GENERATED | OTHER |
| DIVISION / DISTRICT | EXPENSES | REVENUE | EQUITY | FUNDS | FUNDS |
| BEAUTIFUL PLAINS | 227,400 | 237,338 | 192,102 | 192,102 | |
| BORDER LAND | 254,819 | 278,921 | 269,839 | 269,839 | |
| BRANDON | 2,147,337 | 2,413,264 | 1,431,830 | 655,085 | 776,745 |
| DSFM | 1,998,263 | 2,190,017 | 590,859 | 491,594 | 99,265 |
| EVERGREEN | 506,176 | 513,367 | 295,993 | 129,292 | 166,701 |
| FLIN FLON | 327,526 | 349,659 | 28,030 | 28,030 | |
| FORT LA BOSSE | 568,049 | 618,474 | 395,720 | 297,644 | 98,076 |
| FRONTIER | 649,560 | 669,089 | 70,323 | 70,323 | |
| GARDEN VALLEY | 242,150 | 257,873 | 88,820 | 88,820 | |
| HANOVER | 1,847,582 | 1,832,928 | 336,666 | 336,666 | |
| INTERLAKE | 493,311 | 418,475 | 78,021 | 78,021 | |
| KELSEY | 617,500 | 585,736 | 193,896 | 193,896 | |
| LAKESHORE | 327,202 | 349,198 | 166,098 | 142,633 | 23,465 |
| LORD SELKIRK | 1,044,729 | 1,055,184 | 352,139 | 352,139 | |
| LOUIS RIEL | 2,280,061 | 2,031,259 | 925,793 | 925,793 | |
| MOUNTAIN VIEW | 749,838 | 759,131 | 229,007 | 229,007 | |
| MYSTERY LAKE | 273,883 | 264,244 | 77,384 | 77,384 | |
| PARK WEST | 1,186,317 | 1,191,166 | 211,476 | 211,476 | |
| PEMBINA TRAILS | 1,439,544 | 1,351,580 | 474,760 | 474,760 | |
| PINE CREEK | 266,299 | 269,412 | 102,438 | 102,438 | |
| PORTAGE LA PRAIRIE | 1,714,251 | 1,589,372 | 386,166 | 386,166 | |
| PRAIRIE ROSE | 515,820 | 514,106 | 114,510 | 92,151 | 22,359 |
| PRAIRIE SPIRIT | 531,866 | 552,492 | 157,984 | 157,984 | |
| RED RIVER VALLEY | 603,866 | 604,896 | 153,668 | 153,668 | |
| RIVER EAST TRANSCONA | 997,788 | 989,454 | 168,185 | 168,185 | |
| ROLLING RIVER | 639,890 | 616,311 | 217,671 | 217,671 | |
| SEINE RIVER | 953,364 | 921,986 | 238,838 | 238,838 | |
| SEVEN OAKS | 178,901 | 117,585 | 85,902 | 85,902 | |
| SOUTHWEST HORIZON | 471,604 | 481,427 | 170,832 | 170,832 | |
| ST. JAMES-ASSINIBOIA | 900,009 | 866,679 | 315,556 | 315,556 | |
| SUNRISE | 1,055,295 | 1,123,015 | 407,499 | 385,156 | 22,343 |
| SWAN VALLEY | 442,903 | 421,663 | 153,056 | 153,056 | |
| TURTLE MOUNTAIN | 297,485 | 314,444 | 84,197 | 84,197 | |
| TURTLE RIVER | 340,352 | 368,015 | 110,640 | 110,640 | |
| WESTERN | 43,481 | 41,836 | 4,781 | 4,781 | |
| WINNIPEG | 545,897 | 278,319 | 3,440,726 | 99,531 | 3,341,195 |
| PROVINCE | 27,680,318 | 27,437,915 | 12,721,405 | 8,171,256 | 4,550,149 |
| WHITESHELL | 57,737 | 58,894 | 15,055 | 15,055 | |
| WPG. TECHNICAL COLLEGE | | 2,000 | 2,583 | | 2,583 |

(1) The Special Purpose Fund reports school generated funds and controlled charitable foundations. School generated funds are those funds which the school has authority to make decisions as to when, how, and on what the funds are to be spent (e.g. Parent council and student council funds are not included).

SPECIAL PURPOSE FUND 2010/11 ACTUAL SCHOOL GENERATED FUNDS

| | | COMPRISED OF: | | |
|------------------------|-----------------|---|--------------------|--|
| | TOTAL SCHOOL | SCHOOL GENERATED FUNDS LIABILITY ⁽²⁾ | | |
| DIVISION / DISTRICT | GENERATED FUNDS | ACCUMULATED SURPLUS ⁽¹⁾ | (DESIGNATED FUNDS) | |
| BEAUTIFUL PLAINS | 233,447 | 192,102 | 41,345 | |
| BORDER LAND | 269,839 | 269,839 | 41,345 | |
| BRANDON | 884,005 | 655,085 | 228,920 | |
| D.S.F.M. | 625,436 | 491,594 | 133,842 | |
| EVERGREEN | 147,502 | 129,292 | 18,210 | |
| FLIN FLON | 173,610 | 28,030 | 145,580 | |
| FORT LA BOSSE | 306,285 | 297,644 | 8,641 | |
| FRONTIER | 454,095 | 70,323 | 383,772 | |
| GARDEN VALLEY | 88,820 | 88,820 | 000,172 | |
| HANOVER | 499,572 | 336,666 | 162,906 | |
| INTERLAKE | 245,830 | 78,021 | 167,809 | |
| KELSEY | 235,098 | 193,896 | 41,202 | |
| LAKESHORE | 142,633 | 142,633 | 11,202 | |
| LORD SELKIRK | 422,606 | 352,139 | 70,467 | |
| LOUIS RIEL | 2,006,042 | 925,793 | 1,080,249 | |
| MOUNTAIN VIEW | 384,683 | 229,007 | 155,676 | |
| MYSTERY LAKE | 325,293 | 77,384 | 247,909 | |
| PARK WEST | 211,476 | 211,476 | 2.1.,000 | |
| PEMBINA TRAILS | 1,284,681 | 474,760 | 809,921 | |
| PINE CREEK | 102,438 | 102,438 | ,- | |
| PORTAGE LA PRAIRIE | 457,451 | 386,166 | 71,285 | |
| PRAIRIE ROSE | 119,660 | 92,151 | 27,509 | |
| PRAIRIE SPIRIT | 232,436 | 157,984 | 74,452 | |
| RED RIVER VALLEY | 179,357 | 153,668 | 25,689 | |
| RIVER EAST TRANSCONA | 1,313,115 | 168,185 | 1,144,930 | |
| ROLLING RIVER | 217,671 | 217,671 | | |
| SEINE RIVER | 283,711 | 238,838 | 44,873 | |
| SEVEN OAKS | 653,394 | 85,902 | 567,492 | |
| SOUTHWEST HORIZON | 170,832 | 170,832 | | |
| ST. JAMES-ASSINIBOIA | 556,101 | 315,556 | 240,545 | |
| SUNRISE | 422,541 | 385,156 | 37,385 | |
| SWAN VALLEY | 154,169 | 153,056 | 1,113 | |
| TURTLE MOUNTAIN | 201,241 | 84,197 | 117,044 | |
| TURTLE RIVER | 110,640 | 110,640 | | |
| WESTERN | 98,655 | 4,781 | 93,874 | |
| WINNIPEG | 2,346,114 | 99,531 | 2,246,583 | |
| PROVINCE | 16,560,479 | 8,171,256 | 8,389,223 | |
| WHITESHELL | 15,055 | 15,055 | | |
| WPG. TECHNICAL COLLEGE | | | | |

⁽¹⁾ From page 50. School Generated Funds Accumulated surplus is money for which schools have authority to make decisions as to when, how, and on what the funds are to be spent.

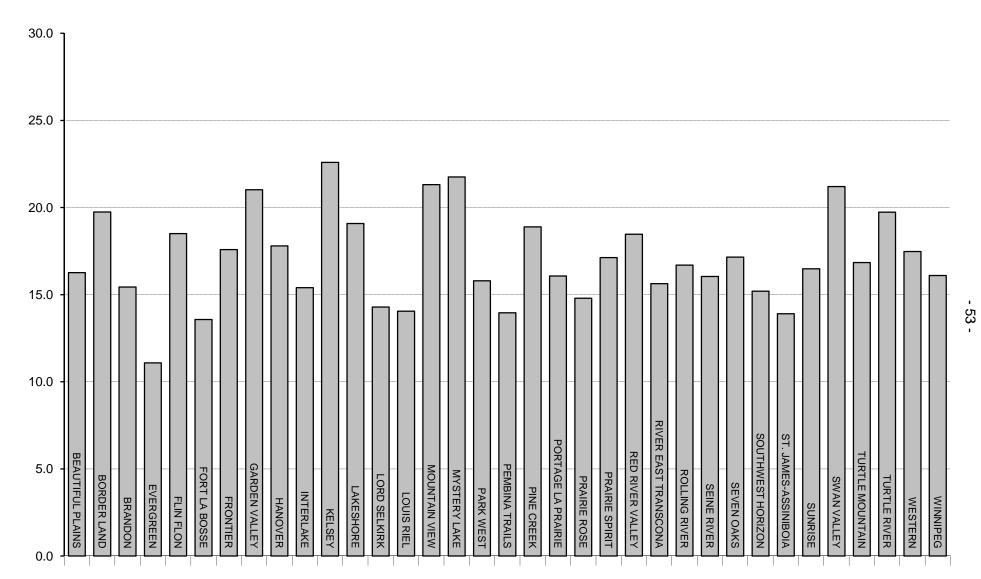
⁽²⁾ The liability is money held for designated projects in school bank accounts for which schools do not have authority to make decisions as to when, how, and on what the funds are to be spent (e.g. Parent council and student council funds).

PORTIONED ASSESSMENT AND EDUCATION SUPPORT LEVY ⁽¹⁾ FOR THE 2010 TAXATION YEAR (2010 IS A REASSESSMENT YEAR)

| | POPTIONED | |
|-------------------------|----------------|--------------|
| | PORTIONED | FRUGATION |
| | ASSESSMENT | EDUCATION |
| DIVISION / DISTRICT | OTHER | SUPPORT LEVY |
| BEAUTIFUL PLAINS | 107,507,100 | 1,325,563 |
| BORDER LAND | 117,099,960 | 1,443,843 |
| BRANDON | 652,970,090 | 8,051,121 |
| DSFM | | |
| EVERGREEN | 96,211,630 | 1,186,289 |
| FLIN FLON | 31,457,810 | 387,875 |
| FORT LA BOSSE | 250,021,450 | 3,082,764 |
| FRONTIER | 55,196,160 | 680,569 |
| GARDEN VALLEY | 172,790,640 | 2,130,509 |
| HANOVER | 261,440,270 | 3,223,559 |
| INTERLAKE | 163,087,860 | 2,010,873 |
| KELSEY | 54,954,740 | 677,592 |
| LAKESHORE | 24,601,660 | 303,338 |
| LORD SELKIRK | 178,121,670 | 2,196,240 |
| LOUIS RIEL | 911,653,020 | 11,240,682 |
| MOUNTAIN VIEW | 102,804,940 | 1,267,585 |
| MYSTERY LAKE | 88,278,500 | 1,088,474 |
| PARK WEST | 145,177,060 | 1,790,033 |
| PEMBINA TRAILS | 951,158,380 | 11,727,783 |
| PINE CREEK | 72,478,170 | 893,656 |
| PORTAGE LA PRAIRIE | 264,951,090 | 3,266,847 |
| PRAIRIE ROSE | 97,562,850 | 1,202,950 |
| PRAIRIE SPIRIT | 120,375,940 | 1,484,235 |
| RED RIVER VALLEY | 163,948,820 | 2,021,489 |
| RIVER EAST TRANSCONA | 732,577,640 | 9,032,682 |
| ROLLING RIVER | 140,199,670 | 1,728,662 |
| SEINE RIVER | 133,780,400 | 1,649,512 |
| SEVEN OAKS | 286,281,340 | 3,529,849 |
| SOUTHWEST HORIZON | 148,199,890 | 1,827,305 |
| ST. JAMES-ASSINIBOIA | 1,119,776,840 | 13,806,848 |
| SUNRISE | 272,807,630 | 3,363,718 |
| SWAN VALLEY | 61,619,140 | 759,764 |
| TURTLE MOUNTAIN | 46,983,060 | 579,301 |
| TURTLE RIVER | 13,166,790 | 162,347 |
| WESTERN | 69,113,060 | 852,164 |
| WINNIPEG | 3,458,288,350 | 42,640,695 |
| DIVISION/DISTRICT TOTAL | 11,566,643,620 | 142,616,716 |
| L.G.D. OF PINAWA | 3,120,490 | |
| NOT IN ANY DIVISION | 42,686,260 | 526,322 |
| PROVINCE | 11,612,450,370 | 143,143,037 |

(1) Effective 2006, the Education Support Levy is no longer raised on residential property. The mill rate for other property in 2010 is 12.33.

2010 SPECIAL LEVY MILL RATES



SCHOOL DIVISIONS

TOTAL PORTIONED ASSESSMENT, SPECIAL LEVY AND MILL RATES FOR THE 2010 TAXATION YEAR (2010 IS A REASSESSMENT YEAR)

| | PORTIONED ASSESSMENT | | | | | | |
|-------------------------|----------------------|---------------|----------------|----------------|-------------|--------------------------|--------------------------|
| | URBAN | FARM | | | | SPECIAL | REVISED |
| | AND FARM | LAND AND | | | SPECIAL | LEVY | SPECIAL LEVY |
| DIVISION / DISTRICT | RESIDENTIAL | BUILDINGS | OTHER | TOTAL | | MILL RATE ⁽²⁾ | MILL RATE ⁽³⁾ |
| BEAUTIFUL PLAINS | 157,077,580 | 133,116,980 | 107,507,100 | 397,701,660 | 6,468,478 | 16.3 | |
| BORDER LAND | 216,136,830 | 170,360,720 | 117,099,960 | 503,597,510 | 9,940,914 | 19.7 | |
| BRANDON | 1,210,100,660 | 44,233,070 | 652,970,090 | 1,907,303,820 | 29,449,154 | 15.4 | |
| DSFM | | | | | | | |
| EVERGREEN | 539,077,550 | 61,445,670 | 96,211,630 | 696,734,850 | 7,722,533 | 11.1 | |
| FLIN FLON | 75,032,290 | | 31,457,810 | 106,490,100 | 3,582,259 | 18.5 | |
| FORT LA BOSSE | 144,234,210 | 103,841,120 | 250,021,450 | 498,096,780 | 6,761,635 | 13.6 | |
| FRONTIER | 97,398,790 | 16,891,370 | 55,196,160 | 169,486,320 | 2,981,388 | 17.6 | |
| GARDEN VALLEY | 383,661,450 | 112,487,620 | 172,790,640 | 668,939,710 | 14,060,000 | 21.0 | |
| HANOVER | 826,037,410 | 157,947,550 | 261,440,270 | 1,245,425,230 | 22,159,967 | 17.8 | |
| INTERLAKE | 493,361,170 | 136,525,450 | 163,087,860 | 792,974,480 | 12,210,418 | 15.4 | |
| KELSEY | 107,196,020 | 11,187,100 | 54,954,740 | 173,337,860 | 3,916,590 | 22.6 | |
| LAKESHORE | 109,645,210 | 75,729,590 | 24,601,660 | 209,976,460 | 4,006,960 | 19.1 | |
| LORD SELKIRK | 1,159,062,310 | 48,819,160 | 178,121,670 | 1,386,003,140 | 19,806,488 | 14.3 | |
| LOUIS RIEL | 4,080,978,260 | 13,219,470 | 911,653,020 | 5,005,850,750 | 70,347,558 | 14.1 | 14.2 |
| MOUNTAIN VIEW | 307,012,750 | 171,022,960 | 102,804,940 | 580,840,650 | 12,377,776 | 21.3 | |
| MYSTERY LAKE | 246,898,280 | | 88,278,500 | 335,176,780 | 7,291,534 | 21.8 | |
| PARK WEST | 144,910,690 | 172,666,350 | 145,177,060 | 462,754,100 | 7,309,478 | 15.8 | |
| PEMBINA TRAILS | 4,052,466,550 | 9,711,990 | 951,158,380 | 5,013,336,920 | 69,990,343 | 14.0 | 14.2 |
| PINE CREEK | 80,177,180 | 107,521,350 | 72,478,170 | 260,176,700 | 4,915,267 | 18.9 | |
| PORTAGE LA PRAIRIE | 350,422,620 | 159,404,990 | 264,951,090 | 774,778,700 | 12,451,352 | 16.1 | |
| PRAIRIE ROSE | 318,677,750 | 262,885,940 | 97,562,850 | 679,126,540 | 10,048,338 | 14.8 | |
| PRAIRIE SPIRIT | 178,630,220 | 339,330,700 | 120,375,940 | 638,336,860 | 10,932,263 | 17.1 | |
| RED RIVER VALLEY | 296,498,460 | 209,746,080 | 163,948,820 | 670,193,360 | 12,379,270 | 18.5 | |
| RIVER EAST TRANSCONA | 3,588,787,120 | 11,123,770 | 732,577,640 | 4,332,488,530 | 67,719,347 | 15.6 | 15.8 |
| ROLLING RIVER | 259,553,160 | 109,522,970 | 140,199,670 | 509,275,800 | 8,504,178 | 16.7 | |
| SEINE RIVER | 774,033,430 | 84,758,410 | 133,780,400 | 992,572,240 | 15,922,565 | 16.0 | |
| SEVEN OAKS | 1,887,007,500 | 8,951,940 | 286,281,340 | 2,182,240,780 | 37,444,565 | 17.2 | 17.3 |
| SOUTHWEST HORIZON | 159,327,100 | 220,587,030 | 148,199,890 | 528,114,020 | 8,026,063 | 15.2 | |
| ST. JAMES-ASSINIBOIA | 2,064,587,360 | 10,550,960 | 1,119,776,840 | 3,194,915,160 | 44,421,153 | 13.9 | 14.1 |
| SUNRISE | 1,143,932,820 | 143,669,340 | 272,807,630 | 1,560,409,790 | 25,723,431 | 16.5 | |
| SWAN VALLEY | 141,183,300 | 82,814,050 | 61,619,140 | 285,616,490 | 6,057,522 | 21.2 | |
| TURTLE MOUNTAIN | 128,227,840 | 113,252,770 | 46,983,060 | 288,463,670 | 4,859,091 | 16.8 | |
| TURTLE RIVER | 64,550,280 | 60,309,020 | 13,166,790 | 138,026,090 | 2,723,492 | 19.7 | |
| WESTERN | 218,788,410 | 41,829,870 | 69,113,060 | 329,731,340 | 5,763,648 | 17.5 | |
| WINNIPEG | 4,743,440,880 | 1,358,320 | 3,458,288,350 | 8,203,087,550 | 132,032,571 | 16.1 | 16.5 |
| DIVISION/DISTRICT TOTAL | 30,748,113,440 | 3,406,823,680 | 11,566,643,620 | 45,721,580,740 | 720,307,589 | 15.8 | 15.9 |
| L.G.D. OF PINAWA | 49,961,190 | 704,860 | 3,120,490 | 53,786,540 | | | |
| NOT IN ANY DIVISION | 14,455,880 | 11,529,120 | 42,686,260 | 68,671,260 | | | |
| PROVINCE | 30,812,530,510 | 3,419,057,660 | 11,612,450,370 | 45,844,038,540 | | | |

⁽¹⁾ Gross special levy requisitioned by school divisions for the 2010 tax year. Actual remittance to school divisions by municipalities is reduced by the EducationProperty Tax Credit. See pages 42 and 43 for more detail.

⁽²⁾ Mill rates for Flin Flon and Mystery Lake are adjusted for mining revenue.

⁽³⁾ School divison mill rates in FRAME are typically calculated using the total school assessment at January. However, in the 2010 reassessment there was a significant reduction in the City of Winnipeg assessment between January and March 2010. The mill rates in the last column reflect the updated city assessment.

NET SPECIAL LEVY

FOR THE 2010 TAXATION YEAR (2010 IS A REASSESSMENT YEAR)

| | GROSS SPECIAL | TAX INCENTIVE | NET SPECIAL |
|----------------------|---------------|----------------------|-------------|
| DIVISION / DISTRICT | LEVY | GRANT ⁽¹⁾ | LEVY |
| | | | |
| BEAUTIFUL PLAINS | 6,740,076 | 271,598 | 6,468,478 |
| BORDER LAND | 11,828,305 | 1,887,391 | 9,940,914 |
| BRANDON | 31,297,167 | 1,848,013 | 29,449,154 |
| DSFM | | | |
| EVERGREEN | 8,863,343 | 1,140,810 | 7,722,533 |
| FLIN FLON | 4,316,632 | 734,373 | 3,582,259 |
| FORT LA BOSSE | 7,249,420 | 487,785 | 6,761,635 |
| FRONTIER | 3,299,862 | 318,474 | 2,981,388 |
| GARDEN VALLEY | 14,060,000 | | 14,060,000 |
| HANOVER | 22,993,140 | 833,173 | 22,159,967 |
| INTERLAKE | 13,117,920 | 907,502 | 12,210,418 |
| KELSEY | 4,035,531 | 118,941 | 3,916,590 |
| LAKESHORE | 4,238,782 | 231,822 | 4,006,960 |
| LORD SELKIRK | 21,884,131 | 2,077,643 | 19,806,488 |
| LOUIS RIEL | 75,491,725 | 5,144,167 | 70,347,558 |
| MOUNTAIN VIEW | 12,664,386 | 286,610 | 12,377,776 |
| MYSTERY LAKE | 8,290,764 | 999,230 | 7,291,534 |
| PARK WEST | 7,928,813 | 619,335 | 7,309,478 |
| PEMBINA TRAILS | 72,687,916 | 2,697,573 | 69,990,343 |
| PINE CREEK | 4,915,267 | | 4,915,267 |
| PORTAGE LA PRAIRIE | 12,974,388 | 523,036 | 12,451,352 |
| PRAIRIE ROSE | 11,029,704 | 981,366 | 10,048,338 |
| PRAIRIE SPIRIT | 11,101,360 | 169,097 | 10,932,263 |
| RED RIVER VALLEY | 12,897,607 | 518,337 | 12,379,270 |
| RIVER EAST TRANSCONA | 68,784,870 | 1,065,523 | 67,719,347 |
| ROLLING RIVER | 9,268,069 | 763,891 | 8,504,178 |
| SEINE RIVER | 17,628,345 | 1,705,780 | 15,922,565 |
| SEVEN OAKS | 39,501,732 | 2,057,167 | 37,444,565 |
| SOUTHWEST HORIZON | 8,784,519 | 758,456 | 8,026,063 |
| ST. JAMES-ASSINIBOIA | 46,159,881 | 1,738,728 | 44,421,153 |
| SUNRISE | 28,250,589 | 2,527,158 | 25,723,431 |
| SWAN VALLEY | 6,699,867 | 642,345 | 6,057,522 |
| | 4,859,091 | 0.2,010 | 4,859,091 |
| TURTLE RIVER | 2,946,943 | 223,451 | 2,723,492 |
| WESTERN | 5,763,648 | 220,101 | 5,763,648 |
| WINNIPEG | 137,468,169 | 5,435,598 | 132,032,571 |
| PROVINCE | 760,021,962 | 39,714,373 | 720,307,589 |

(1) For 2010/11 a Tax Incentive Grant (TIG) was offered to school divisions that maintained their prior year Special Levy amount adjusted for real growth in property assessment. Divisions that received a TIG in 2009/10 and declined the 2010/11 TIG continued to receive the 2009/10 TIG amount.

LOCAL TAXATION AND ASSESSMENT PER RESIDENT PUPIL FOR THE 2010 TAXATION YEAR (2010 IS A REASSESSMENT YEAR)

| | EDUCATION | | | ASSESSMENT |
|----------------------|-------------|--------------|-------------|-------------------------------|
| | SUPPORT | | | PER |
| DIVISION / DISTRICT | LEVY | SPECIAL LEVY | TOTAL | RESIDENT PUPIL ⁽¹⁾ |
| BEAUTIFUL PLAINS | 1,325,563 | 6,468,478 | 7,794,041 | 282,358 |
| BORDER LAND | 1,443,843 | 9,940,914 | 11,384,757 | 219,028 |
| BRANDON | 8,051,121 | 29,449,154 | 37,500,275 | 269,793 |
| DSFM | | | | 278,754 |
| EVERGREEN | 1,186,289 | 7,722,533 | 8,908,822 | 435,922 |
| FLIN FLON | 387,875 | 3,582,259 | 3,970,134 | 138,456 |
| FORT LA BOSSE | 3,082,764 | 6,761,635 | 9,844,399 | 378,925 |
| FRONTIER | 680,569 | 2,981,388 | 3,661,957 | 63,192 |
| GARDEN VALLEY | 2,130,509 | 14,060,000 | 16,190,509 | 165,146 |
| HANOVER | 3,223,559 | 22,159,967 | 25,383,526 | 170,478 |
| INTERLAKE | 2,010,873 | 12,210,418 | 14,221,291 | 256,934 |
| KELSEY | 677,592 | 3,916,590 | 4,594,182 | 108,492 |
| LAKESHORE | 303,338 | 4,006,960 | 4,310,298 | 181,703 |
| LORD SELKIRK | 2,196,240 | 19,806,488 | 22,002,728 | 314,465 |
| LOUIS RIEL | 11,240,682 | 70,347,558 | 81,588,240 | 317,923 |
| MOUNTAIN VIEW | 1,267,585 | 12,377,776 | 13,645,361 | 196,802 |
| MYSTERY LAKE | 1,088,474 | 7,291,534 | 8,380,008 | 129,523 |
| PARK WEST | 1,790,033 | 7,309,478 | 9,099,511 | 266,480 |
| PEMBINA TRAILS | 11,727,783 | 69,990,343 | 81,718,126 | 404,892 |
| PINE CREEK | 893,656 | 4,915,267 | 5,808,923 | 224,001 |
| PORTAGE LA PRAIRIE | 3,266,847 | 12,451,352 | 15,718,199 | 248,907 |
| PRAIRIE ROSE | 1,202,950 | 10,048,338 | 11,251,288 | 295,171 |
| PRAIRIE SPIRIT | 1,484,235 | 10,932,263 | 12,416,498 | 262,393 |
| RED RIVER VALLEY | 2,021,489 | 12,379,270 | 14,400,759 | 291,853 |
| RIVER EAST TRANSCONA | 9,032,682 | 67,719,347 | 76,752,029 | 270,262 |
| ROLLING RIVER | 1,728,662 | 8,504,178 | 10,232,840 | 291,216 |
| SEINE RIVER | 1,649,512 | 15,922,565 | 17,572,077 | 201,088 |
| SEVEN OAKS | 3,529,849 | 37,444,565 | 40,974,414 | 236,878 |
| SOUTHWEST HORIZON | 1,827,305 | 8,026,063 | 9,853,368 | 332,880 |
| ST. JAMES-ASSINIBOIA | 13,806,848 | 44,421,153 | 58,228,001 | 391,733 |
| SUNRISE | 3,363,718 | 25,723,431 | 29,087,149 | 317,210 |
| SWAN VALLEY | 759,764 | 6,057,522 | 6,817,286 | 185,924 |
| TURTLE MOUNTAIN | 579,301 | 4,859,091 | 5,438,392 | 287,114 |
| TURTLE RIVER | 162,347 | 2,723,492 | 2,885,839 | 166,642 |
| WESTERN | 852,164 | 5,763,648 | 6,615,812 | 208,955 |
| WINNIPEG | 42,640,695 | 132,032,571 | 174,673,266 | 286,382 |
| PROVINCE | 142,616,716 | 720,307,589 | 862,924,305 | 275,519 |

(1) Assessment per resident pupil is based on total portioned assessment adjusted for allocations to the DSFM and corresponds to data provided in the calculation of support to school divisions. Assessment per resident pupil for Flin Flon, Frontier and Mystery Lake reflects non-assessed mining properties. DSFM assessment per resident pupil is derived on a pro rata basis according to enrolment within DSFM boundaries.

\$450,000 \$400,000 \$350,000 \$300,000 \$250,000 \$200,000 \$150,000 RIVER EAST TRANSCO ST. JAMES-ASSINIBOIA SOUTHWEST HORIZON PORTAGE LA PRAIRIE \$100,000 **BEAUTIFUL PLAINS** RED RIVER VALLE TURTLE MOUNTAIN GARDEN VALLE PEMBINA TRAILS MOUNTAIN VIEW MYSTERY LAKE FORT LA BOSS PRAIRIE SPIRIT ROLLING RIVE BORDER LAND LORD SELKIRK PRAIRIE ROSE SWAN VALLEY TURTLE RIVER SEVEN OAKS EVERGREEN PINE CREEK SEINE RIVI LAKESHORE PARK WES FRONTIEF LOUIS RIEL INTERLAKE WESTERN HANOVER WINNIPEG BRANDON FLIN FLOM \$50,000 SUNRISE KELSEY DSFM \$0 (1) SCHOOL DIVISIONS

2010 ASSESSMENT PER RESIDENT PUPIL

(1) DSFM assessment per resident pupil is derived on a pro rata basis according to enrolment within DSFM boundaries.

APPENDIX

| | | | EDUCAT | ION | | |
|------------------------|---|---|------------------------------------|-------------------------|---------------------------|---------------------|
| | | FUN | DING OF SCHO | OLS PROGRAM | | |
| | | | BASE SUP | PORT | | |
| DIVISION / DISTRICT | INSTRUCTIONAL SUPPORT ⁽¹⁾ | ADDITIONAL INSTRUCTIONAL SUPPORT FOR SMALL SCHOOLS | SPARSITY SUPPORT ⁽²⁾ | CURRICULAR MATERIALS | INFORMATION TECHNOLOGY | LIBRARY SERVICES |
| | | | | | | |
| BEAUTIFUL PLAINS | 2,752,720 | 91,701 | 159,970 | 85,710 | 64,283 | 131,422 |
| BORDER LAND | 4,335,943 | 4,230 | 398,192 | 135,006 | 101,255 | 207,009 |
| BRANDON | 13,495,715 | 1 10 000 | 91,523 | 420,390 | 315,293 | 644,598 |
| DSFM | 8,979,627 | 142,820 | 760,331 | 279,594 | 209,696 | 428,711 |
| EVERGREEN | 3,058,727 | 10.100 | 237,681 | 95,238 | 71,429 | 146,032 |
| FLIN FLON | 1,898,673 | 19,400 | | 59,118 | 44,339 | 90,648 |
| FORT LA BOSSE | 2,509,918 | | 290,359 | 78,150 | 58,613 | 119,830 |
| FRONTIER | 4,840,817 | | 1,090,095 | 150,726 | 113,045 | 231,113 |
| GARDEN VALLEY | 7,847,129 | 2,263 | 196,002 | 244,332 | 183,249 | 374,642 |
| HANOVER | 13,824,105 | | 244,829 | 430,434 | 322,826 | 659,999 |
| INTERLAKE | 5,645,147 | 76,817 | 451,547 | 175,770 | 131,828 | 269,514 |
| KELSEY | 3,095,340 | | 37,169 | 96,378 | 72,284 | 147,780 |
| LAKESHORE | 2,204,681 | | 402,078 | 68,646 | 51,485 | 105,257 |
| LORD SELKIRK | 8,404,611 | | 375,351 | 261,690 | 196,268 | 401,258 |
| LOUIS RIEL | 26,605,704 | | | 814,650 | 621,306 | 1,270,229 |
| MOUNTAIN VIEW | 5,785,432 | | 587,965 | 180,138 | 135,104 | 276,212 |
| MYSTERY LAKE | 5,398,491 | | | 168,090 | 126,068 | 257,738 |
| PARK WEST | 3,063,930 | 111,449 | 537,818 | 95,400 | 71,550 | 146,280 |
| PEMBINA TRAILS | 23,329,226 | | | 726,390 | 544,793 | 1,113,798 |
| PINE CREEK | 2,201,983 | 40,662 | 301,082 | 60,546 | 51,422 | 105,128 |
| PORTAGE LA PRAIRIE | 5,785,625 | | 181,814 | 204,665 | 135,108 | 276,221 |
| PRAIRIE ROSE | 3,972,125 | 97,971 | 602,022 | 123,678 | 92,759 | 189,640 |
| PRAIRIE SPIRIT | 4,049,976 | 49,543 | 843,883 | 126,102 | 94,577 | 193,356 |
| RED RIVER VALLEY | 3,874,234 | 71,184 | 549,511 | 120,630 | 90,473 | 184,966 |
| RIVER EAST TRANSCONA | 30,650,284 | | | 954,342 | 715,757 | 1,463,324 |
| ROLLING RIVER | 3,298,253 | 76,567 | 407,707 | 102,696 | 77,022 | 157,467 |
| SEINE RIVER | 6,881,895 | | 480,840 | 214,278 | 160,709 | 328,560 |
| SEVEN OAKS | 17,834,578 | | | 555,306 | 416,480 | 851,469 |
| SOUTHWEST HORIZON | 3,109,600 | | 507,455 | 96,822 | 72,617 | 148,460 |
| ST. JAMES-ASSINIBOIA | 15,669,786 | | | 487,902 | 365,927 | 748,116 |
| SUNRISE | 8,777,100 | 53,291 | 530,105 | 273,288 | 204,966 | 419,042 |
| SWAN VALLEY | 2,907,650 | , - | 305,246 | 90,534 | 67,901 | 138,819 |
| TURTLE MOUNTAIN | 1,894,819 | 26,953 | 236,791 | 58,998 | 44,249 | 90,464 |
| TURTLE RIVER | 1,461,630 | 12,479 | 315,193 | 45,510 | 34,133 | 69,782 |
| WESTERN | 3,101,314 | ,• | 11,486 | 96,564 | 72,423 | 148,065 |
| WINNIPEG | 56,332,762 | | , | 1,532,235 | | 2,689,473 |
| PROVINCE | 318,879,550 | 877,330 | 11,134,045 | 9,709,946 | 7,446,740 | 15,224,422 |
| WHITESHELL | 183,689 | 66,311 | | 12,252 | 9,189 | 18,786 |
| WPG. TECHNICAL COLLEGE | | | | | | |

(1) Based on a grant per eligible pupil at September 30, 2009(2) Provided in recognition of the higher costs associated with sparsely populated rural and northern divisions.

| PAGE | 2 | OF | 5 |
|------|---|----|---|
|------|---|----|---|

| | | | EDUCAT | | | |
|------------------------|-------------------------|--------------|------------------------------|-----------|------------|-------------|
| | | FUND | ING OF SCHOOLS I BASE SUP | • | T'D) | |
| | | | BASE SUP | PURI | | TOTAL |
| | STUDENT | COUNSELLING | PROFESSIONAL | PHYSICAL | | BASE |
| | SERVICES ⁽¹⁾ | | | | | |
| DIVISION / DISTRICT | | AND GUIDANCE | DEVELOPMENT | EDUCATION | OCCUPANCY | SUPPORT |
| BEAUTIFUL PLAINS | 448,634 | 117,137 | 65,711 | 29,375 | 837,900 | 4,784,563 |
| BORDER LAND | 722,786 | 184,508 | 103,505 | 42,438 | 1,213,245 | 7,448,117 |
| BRANDON | 2,402,239 | 574,533 | 343,433 | 164,125 | 3,049,785 | 21,501,634 |
| DSFM | 1,481,875 | 382,112 | 181,736 | 79,625 | 2,524,815 | 15,450,942 |
| EVERGREEN | 519,732 | 130,159 | 64,905 | 36,500 | 863,550 | 5,223,953 |
| FLIN FLON | 332,936 | 80,795 | 52,463 | 30,875 | 562,590 | 3,171,837 |
| FORT LA BOSSE | 416,397 | 106,805 | 59,915 | 31,625 | 927,675 | 4,599,287 |
| FRONTIER | 1,325,889 | 205,992 | 97,972 | 27,875 | 4,217,715 | 12,301,239 |
| GARDEN VALLEY | 1,306,541 | 333,920 | 197,321 | 78,875 | 1,281,645 | 12,045,919 |
| HANOVER | 2,313,028 | 588,260 | 279,782 | 140,125 | 2,363,220 | 21,166,608 |
| INTERLAKE | 919,530 | 240,219 | 114,251 | 64,125 | 1,550,970 | 9,639,718 |
| KELSEY | 592,095 | 131,717 | 86,886 | 27,250 | 965,295 | 5,252,194 |
| LAKESHORE | 395,980 | 93,816 | 52,629 | 23,750 | 796,869 | 4,195,191 |
| LORD SELKIRK | 1,417,005 | 357,643 | 176,499 | 105,250 | 2,058,840 | 13,754,415 |
| LOUIS RIEL | 4,660,411 | 1,132,159 | 538,462 | 323,501 | 6,523,650 | 42,490,072 |
| MOUNTAIN VIEW | 1,019,598 | 246,189 | 138,106 | 61,375 | 2,344,410 | 10,774,529 |
| MYSTERY LAKE | 1,140,445 | 229,723 | 142,877 | 53,750 | 1,320,975 | 8,838,157 |
| PARK WEST | 512,098 | 130,380 | 73,140 | 36,125 | 1,373,985 | 6,152,155 |
| PEMBINA TRAILS | 3,843,636 | 992,733 | 472,154 | 292,375 | 5,027,400 | 36,342,505 |
| PINE CREEK | 371,366 | 93,701 | 52,564 | 23,875 | 812,250 | 4,114,579 |
| PORTAGE LA PRAIRIE | 1,040,042 | 246,197 | 117,094 | 53,875 | 1,799,775 | 9,840,416 |
| PRAIRIE ROSE | 655,689 | 169,027 | 80,391 | 39,625 | 1,479,150 | 7,502,077 |
| PRAIRIE SPIRIT | 678,665 | 172,339 | 96,678 | 46,375 | 1,751,040 | 8,102,534 |
| RED RIVER VALLEY | 656,754 | 164,861 | 78,410 | 45,500 | 1,246,590 | 7,083,113 |
| RIVER EAST TRANSCONA | 5,207,321 | 1,304,267 | 628,183 | 386,875 | 7,066,575 | 48,376,928 |
| ROLLING RIVER | 572,875 | 140,351 | 78,734 | 41,750 | 1,178,190 | 6,131,612 |
| SEINE RIVER | 1,195,011 | 292,847 | 153,489 | 67,500 | 1,675,800 | 11,450,929 |
| SEVEN OAKS | 3,184,359 | 758,918 | 360,949 | 195,000 | 3,332,790 | 27,489,849 |
| SOUTHWEST HORIZON | 506,386 | 132,323 | 76,530 | 33,750 | 1,042,245 | 5,726,188 |
| ST. JAMES-ASSINIBOIA | 2,711,648 | 666,799 | 317,136 | 199,750 | 4,281,840 | 25,448,904 |
| SUNRISE | 1,474,694 | 373,494 | 209,521 | 93,875 | 2,180,250 | 14,589,626 |
| SWAN VALLEY | 510,468 | 123,730 | 78,257 | 36,188 | 1,060,200 | 5,318,993 |
| TURTLE MOUNTAIN | 312,878 | 80,631 | 45,232 | 21,750 | 597,258 | 3,410,023 |
| TURTLE RIVER | 377,002 | 62,197 | 34,891 | 11,750 | 610,117 | 3,034,684 |
| WESTERN | 509,568 | 131,971 | 74,032 | 41,500 | 556,605 | 4,743,528 |
| WINNIPEG | 15,939,777 | | 1,159,412 | 698,625 | 14,747,895 | 96,812,821 |
| PROVINCE | 61,675,358 | 13,569,592 | 6,883,250 | 3,686,502 | 85,223,104 | 534,309,839 |
| WHITESHELL | 64,621 | 16,744 | 9,393 | 5,125 | 243,675 | 629,785 |
| WPG. TECHNICAL COLLEGE | | | | | | |

(1) Support for Function 200 Student Support Services expenses less Counselling and Guidance and Categorical support for Special Needs.

PAGE 3 OF 5

| | | | EDUCATION | | |
|------------------------|-------------------------------|----------------------|-----------------|--------------|-------------|
| | | FUNDING C | OF SCHOOLS PROG | RAM (CONT'D) | |
| | | C | ATEGORICAL SUP | PORT | |
| | | | ENGLISH AS AN | SENIOR YEARS | ABORIGINAL |
| | TRANSPORTATION ⁽¹⁾ | SPECIAL | ADDITIONAL | TECHNOLOGY | ACADEMIC |
| DIVISION / DISTRICT | | NEEDS ⁽²⁾ | LANGUAGE | EDUCATION | ACHIEVEMENT |
| | | | | | |
| BEAUTIFUL PLAINS | 687,327 | 673,517 | 98,000 | 44,551 | 13,000 |
| BORDER LAND | 1,364,433 | 1,262,601 | 154,675 | 218,185 | 39,000 |
| BRANDON | 960,578 | 3,551,561 | 724,525 | 579,425 | 293,000 |
| DSFM | 3,054,232 | 2,046,835 | 221,375 | 29,260 | 251,000 |
| EVERGREEN | 908,992 | 1,038,671 | 13,700 | 78,266 | 85,000 |
| FLIN FLON | 115,707 | 586,789 | 750 | 47,603 | 77,500 |
| FORT LA BOSSE | 839,256 | 687,081 | 26,000 | 90,750 | 13,000 |
| FRONTIER | 1,481,494 | 2,047,217 | 5,300 | 107,553 | 645,024 |
| GARDEN VALLEY | 1,445,069 | 1,758,122 | 713,800 | 320,705 | 6,500 |
| HANOVER | 2,510,211 | 3,390,690 | 798,325 | 563,833 | 78,000 |
| INTERLAKE | 1,325,893 | 1,711,651 | 47,600 | 135,658 | 91,000 |
| KELSEY | 321,340 | 1,268,230 | 1,600 | 59,840 | 130,000 |
| LAKESHORE | 1,031,446 | 964,077 | 17,400 | 52,470 | 71,500 |
| LORD SELKIRK | 1,799,790 | 3,060,185 | 14,050 | 446,435 | 255,000 |
| LOUIS RIEL | 1,116,709 | 7,762,813 | 640,304 | 785,300 | 514,000 |
| MOUNTAIN VIEW | 1,681,105 | 1,678,392 | 7,600 | 203,060 | 143,500 |
| MYSTERY LAKE | 47,156 | 1,568,921 | 44,275 | 263,561 | 306,000 |
| PARK WEST | 1,391,904 | 728,919 | 32,250 | 69,080 | 64,500 |
| PEMBINA TRAILS | 771,307 | 6,745,722 | 869,150 | 238,261 | 201,500 |
| PINE CREEK | 783,050 | 713,099 | 48,600 | 35,805 | 39,500 |
| PORTAGE LA PRAIRIE | 834,779 | 2,017,296 | 87,370 | 168,025 | 232,000 |
| PRAIRIE ROSE | 1,249,611 | 950,210 | 105,200 | 127,078 | 84,500 |
| PRAIRIE SPIRIT | 1,490,851 | 823,675 | 107,150 | 77,138 | 32,500 |
| RED RIVER VALLEY | 1,365,407 | 1,076,204 | 72,375 | 103,098 | 65,000 |
| RIVER EAST TRANSCONA | 1,705,199 | 8,794,157 | 522,650 | 1,015,355 | 520,000 |
| ROLLING RIVER | 1,003,756 | 858,906 | 55,900 | 33,578 | 59,000 |
| SEINE RIVER | 1,528,631 | 2,852,616 | 149,400 | 131,753 | 169,000 |
| SEVEN OAKS | 1,039,558 | 6,318,693 | 768,075 | 368,940 | 267,000 |
| SOUTHWEST HORIZON | 1,224,691 | 671,015 | 50,600 | 33,880 | 13,000 |
| ST. JAMES-ASSINIBOIA | 603,354 | 4,983,143 | 268,775 | 752,290 | 271,200 |
| SUNRISE | 3,002,534 | 3,105,212 | 122,150 | 192,088 | 175,000 |
| SWAN VALLEY | 1,093,380 | 1,046,644 | 13,050 | 201,410 | 124,000 |
| TURTLE MOUNTAIN | 581,365 | 566,499 | 40,400 | 25,300 | 13,000 |
| TURTLE RIVER | 830,883 | 577,565 | 14,350 | 19,856 | 91,000 |
| WESTERN | 498,579 | 856,484 | 156,450 | 95,920 | 13,000 |
| WINNIPEG | 1,492,363 | 17,154,029 | | 1,614,278 | 2,079,300 |
| PROVINCE | 43,181,940 | 95,897,441 | 10,095,349 | 9,329,588 | 7,526,024 |
| WHITESHELL | 1,471 | 171,445 | 1,900 | 7,150 | 6,500 |
| WPG. TECHNICAL COLLEGE | | | | | |

(2) Includes support for coordinators, clinicians and level 2 and 3 pupils. Note: total special needs support is \$157,572,799 (Student Services, page 59 and Special Needs).

⁽¹⁾ Includes vehicle support for school buses.

PAGE 4 OF 5

| | | | EDUCATION | | |
|------------------------|-----------|------------------|----------------|----------------------------|-------------|
| | | FUNDING OF | SCHOOLS PROGRA | M (CONT'D) | |
| | | CAT | EGORICAL SUPPO | RT | |
| | FRENCH | EARLY | EARLY | | TOTAL |
| | LANGUAGE | CHILDHOOD | LITERACY | OTHER | CATEGORICAL |
| DIVISION / DISTRICT | PROGRAMS | DEVELOPMENT | INTERVENTION | CATEGORICAL ⁽¹⁾ | SUPPORT |
| BEAUTIFUL PLAINS | 3,234 | 16,950 | 50,850 | 158,142 | 1,745,571 |
| BORDER LAND | 21,922 | 24,600 | 73,800 | 147,788 | 3,307,004 |
| BRANDON | 155,077 | 83,250 | 305,750 | 973,016 | 7,626,182 |
| DSFM | 1,330,981 | 61,200 | 183,600 | 373,275 | 7,551,758 |
| EVERGREEN | 6,136 | 15,000 | 45,000 | 72,579 | 2,263,344 |
| FLIN FLON | 21,462 | 11,700 | 35,100 | 667,102 | 1,563,713 |
| FORT LA BOSSE | 2,864 | 13,650 | 39,600 | 109,711 | 1,821,912 |
| FRONTIER | 503 | 32,700 | 159,150 | 2,362,677 | 6,841,618 |
| GARDEN VALLEY | 3,988 | 45,750 | 137,250 | 199,459 | 4,630,643 |
| HANOVER | 32,633 | 81,900 | 245,700 | 238,728 | 7,940,020 |
| INTERLAKE | 26,049 | 30,000 | 90,000 | 440,789 | 3,898,640 |
| KELSEY | 44,236 | 19,650 | 58,950 | 916,270 | 2,820,116 |
| LAKESHORE | 5,460 | 10,800 | 32,400 | 192,775 | 2,378,328 |
| LORD SELKIRK | 112,430 | 40,950 | 182,850 | 220,288 | 6,131,978 |
| LOUIS RIEL | 1,022,659 | 139,650 | 418,950 | 466,786 | 12,867,171 |
| MOUNTAIN VIEW | | | | | |
| MYSTERY LAKE | 59,057 | 30,150 33,450 | 158,450 | 164,081 | 4,125,395 |
| | 71,995 | | 112,350 | 1,877,672 | 4,325,380 |
| PARK WEST | 6,957 | 14,100 | 42,300 | 314,402 | 2,664,412 |
| | 582,511 | 124,050 | 372,150 | 281,814 | 10,186,465 |
| | 4,045 | 10,950 | 32,850 | 135,717 | 1,803,616 |
| | 63,905 | 32,700 | 98,100 | 365,515 | 3,899,690 |
| PRAIRIE ROSE | 34,677 | 22,050 | 66,150 | 452,187 | 3,091,663 |
| PRAIRIE SPIRIT | 27,889 | 23,700 | 71,100 | 518,467 | 3,172,470 |
| RED RIVER VALLEY | 68,960 | 19,050 | 57,150 | 203,996 | 3,031,240 |
| RIVER EAST TRANSCONA | 680,119 | 148,950 | 563,850 | 719,911 | 14,670,191 |
| ROLLING RIVER | 5,443 | 16,200 | 48,600 | 155,137 | 2,236,520 |
| SEINE RIVER | 285,725 | 42,600 | 127,800 | 169,824 | 5,457,349 |
| SEVEN OAKS | 330,888 | 94,500 | 283,500 | 1,305,583 | 10,776,737 |
| SOUTHWEST HORIZON | 5,072 | 17,550 | 52,650 | 190,880 | 2,259,338 |
| ST. JAMES-ASSINIBOIA | 306,900 | 78,300 | 357,400 | 467,917 | 8,089,279 |
| SUNRISE | 142,229 | 46,500 | 139,500 | 344,530 | 7,269,743 |
| SWAN VALLEY | 21,925 | 16,200 | 49,050 | 155,906 | 2,721,565 |
| TURTLE MOUNTAIN | 663 | 12,900 | 38,700 | 163,601 | 1,442,428 |
| TURTLE RIVER | 13,396 | 8,550 | 25,650 | 147,981 | 1,729,231 |
| WESTERN | 46,299 | 19,050 | 57,150 | 15,798 | 1,758,730 |
| WINNIPEG | 788,465 | 312,000 | 1,465,000 | 399,249 | 28,386,859 |
| PROVINCE | 6,336,754 | 1,751,250 | 6,278,400 | 16,089,553 | 196,486,299 |
| WHITESHELL | 849 | 5,500 | 3,550 | 28,558 | 226,923 |
| WPG. TECHNICAL COLLEGE | | | | | |

(1) All other categorical support not shown elsewhere (eg. Heritage Language, Northern Allowance, etc.).

| | | 5 10 | | | | | |
|------------------------|------------------------|------------------------|--------------------------|--------------------------|------------------------|------------------------|--|
| | | | IDING OF SCHOOLS | PROGRAM (CON | T'D) | | |
| | | ADDITIONAL | AMALGAMATED | | OTHER | TOTAL FUNDING | |
| | EQUALIZATION | EQUALIZATION | SCHOOL DIVISION | FORMULA | PROGRAM | OF SCHOOLS | |
| DIVISION / DISTRICT | SUPPORT ⁽¹⁾ | SUPPORT ⁽²⁾ | GUARANTEE ⁽³⁾ | GUARANTEE ⁽⁴⁾ | SUPPORT ⁽⁵⁾ | PROGRAM ⁽⁶⁾ | |
| BEAUTIFUL PLAINS | 765,737 | | | | 88,760 | 7,384,631 | |
| BORDER LAND | 2,714,430 | 65,684 | | 137,840 | 187,380 | 13,860,455 | |
| BRANDON | 4,277,845 | | | | 343,273 | 33,748,934 | |
| DSFM | 6,062,344 | | | | 230,414 | 29,295,458 | |
| EVERGREEN | | | | 410,834 | 83,820 | 7,981,951 | |
| FLIN FLON | 2,091,991 | 208,582 | | | 57,960 | 7,094,083 | |
| FORT LA BOSSE | 29,491 | | | 688,994 | 108,505 | 7,248,189 | |
| FRONTIER | 10,267,232 | 4,917,064 | | | 443,737 | 34,770,890 | |
| GARDEN VALLEY | 5,058,626 | | | | 99,960 | 21,835,148 | |
| HANOVER | 8,506,218 | | | | 286,456 | 37,899,302 | |
| INTERLAKE | 2,645,566 | | | 402,365 | 157,960 | 16,744,249 | |
| KELSEY | 2,864,607 | 970,692 | | | 75,339 | 11,982,948 | |
| LAKESHORE | 1,647,456 | 419,953 | | | 98,020 | 8,738,948 | |
| LORD SELKIRK | 2,792,020 | | | 483,961 | 266,189 | 23,428,563 | |
| LOUIS RIEL | 12,483,928 | | | 1,261,005 | 443,780 | 69,545,956 | |
| MOUNTAIN VIEW | 3,946,669 | 719,357 | 45,821 | , - , | 361,499 | 19,973,270 | |
| MYSTERY LAKE | 7,740,961 | 3,841,201 | | 1,118,453 | 150,232 | 26,014,384 | |
| PARK WEST | 1,120,118 | -,- , - | | 393,648 | 147,640 | 10,477,973 | |
| PEMBINA TRAILS | 2,885,713 | | | 2,684,775 | 414,720 | 52,514,178 | |
| PINE CREEK | 1,102,602 | | | 240,574 | 95,460 | 7,356,831 | |
| PORTAGE LA PRAIRIE | 2,672,644 | | | 18,437 | 226,960 | 16,658,147 | |
| PRAIRIE ROSE | 1,001,382 | | | 189,785 | 189,600 | 11,974,507 | |
| PRAIRIE SPIRIT | 1,575,334 | | | 786,672 | 190,020 | 13,827,030 | |
| RED RIVER VALLEY | 970,100 | | | 160,704 | 140,243 | 11,385,400 | |
| RIVER EAST TRANSCONA | 18,755,393 | 3,036,165 | | 1,751,319 | 713,311 | 87,303,307 | |
| ROLLING RIVER | 926,487 | 0,000,000 | | 509,222 | 168,747 | 9,972,588 | |
| SEINE RIVER | 5,089,363 | | | 000,222 | 146,880 | 22,144,521 | |
| SEVEN OAKS | 12,833,700 | 4,111,702 | | | 281,830 | 55,493,818 | |
| SOUTHWEST HORIZON | 186,462 | 1,111,102 | | 674,780 | 111,280 | 8,958,048 | |
| ST. JAMES-ASSINIBOIA | 2,067,685 | | | 1,767,054 | 491,400 | 37,864,322 | |
| SUNRISE | 2,691,314 | | | 191,152 | 434,044 | 25,175,879 | |
| SWAN VALLEY | 2,398,980 | 557,431 | | 81,886 | 189,958 | 11,268,813 | |
| TURTLE MOUNTAIN | 484,136 | 661,101 | | 503,269 | 68,848 | 5,908,704 | |
| TURTLE RIVER | 1,197,056 | 434,059 | | 000,200 | 70,920 | 6,465,950 | |
| WESTERN | 1,693,453 | 10 1,000 | | | 42,901 | 8,238,612 | |
| WINNIPEG | 35,849,247 | 4,863,665 | | 3,123,782 | | 170,523,344 | |
| PROVINCE | 169,396,290 | 24,145,555 | 45,821 | 17,580,511 | 9,095,016 | 951,059,331 | |
| WHITESHELL | ,, | ,, | , | | -,,-,-,- | · · · | |
| WPG. TECHNICAL COLLEGE | | | | 54,389 | 31,637 | 911,097 31,637 | |
| WEG. TECHNICAL COLLEGE | | | | | 31,037 | 31,037 | |

(1) Equalization is provided to recognize the varying ability of school divisions to meet the cost of unsupported program requirements through the property tax base of the school division.

(6) Includes adjustment for days schools are closed (not shown).

⁽²⁾ Additional Equalization is provided to specifically assist school divisions or districts that have both higher than average tax effort and lower than average assessment per pupil.

⁽³⁾ A guarantee is provided to ensure amalgamated divisions receive no less funding than they would have received if they were unamalgamated.

⁽⁴⁾ Formula Guarantee is provided to ensure that every school division will receive at least a 2% increase in funding.

⁽⁵⁾ Includes School Buildings "D" Support, Technology Education Equipment and other minor capital support.

| | | ADMINISTR | ATION EXPENSES ⁽¹⁾ | 2010/11 ACTUAL | | PAGE 1 OF 2 |
|----------------------|-----------------------------------|---|--------------------------------------|---|--|-----------------------------|
| | | тот | AL DEFINED ADMINI | STRATION EXPENS | SES | |
| DIVISION / DISTRICT | DIVISIONAL FUNCTION 500 (2) | CURRICULUM CONSULTING / DEVELOPMENT PROGRAM 605 (3) | TRANSPORTATION PROGRAM 710 (4) | OPERATIONS & MAINTENANCE PROGRAM 810 (5) | LESS: LIABILITY INSURANCE & ADMIN. PORTION OF SELF-FUNDED EXPENSES | TOTAL ADMIN. EXPENSES |
| BEAUTIFUL PLAINS | 568,358 | | 51,941 | 54,054 | (15,026) | 659,327 |
| BORDER LAND | 803,856 | | 79,816 | 74,371 | (27,459) | 930,584 |
| BRANDON | 1,975,542 | | 172,828 | 202,972 | (40,983) | 2,310,359 |
| DSFM | | 142,017 | | | | |
| EVERGREEN | 783,467 | | 72,039 | 64,093 | (22,824) | 896,775 |
| FLIN FLON | 651,585 | | | 68,794 | (13,901) | 706,478 |
| FORT LA BOSSE | 727,334 | | 48,129 | 65,684 | (21,561) | 819,586 |
| FRONTIER | | | | | | |
| GARDEN VALLEY | 1,236,401 | | 46,220 | 114,622 | (28,599) | 1,368,644 |
| HANOVER | 1,695,990 | 17,713 | 195,221 | 161,297 | (54,332) | 2,015,889 |
| INTERLAKE | 1,151,529 | | 131,680 | 149,638 | (31,227) | 1,401,620 |
| KELSEY | 679,318 | 18,110 | 79,472 | 83,098 | (24,814) | 835,184 |
| LAKESHORE | 564,101 | | 57,847 | 56,538 | (24,145) | 654,341 |
| LORD SELKIRK | 1,610,644 | | 146,854 | 194,448 | (42,533) | 1,909,413 |
| LOUIS RIEL | 4,794,899 | 130,233 | 256,948 | 557,063 | (412,168) | 5,326,975 |
| MOUNTAIN VIEW | 1,139,018 | 13,204 | 163,664 | 148,504 | (25,093) | 1,439,297 |
| MYSTERY LAKE | 1,810,485 | 90,966 | | 188,844 | (69,152) | 2,021,143 |
| PARK WEST | 974,305 | | 36,681 | 37,274 | (14,274) | 1,033,986 |
| PEMBINA TRAILS | 4,372,189 | 350,428 | 245,062 | 803,838 | (706,633) | 5,064,884 |
| PINE CREEK | 496,120 | | 49,619 | 48,290 | (17,113) | 576,916 |
| PORTAGE LA PRAIRIE | 1,087,545 | | 73,523 | 121,427 | (36,269) | 1,246,226 |
| PRAIRIE ROSE | 932,809 | | 74,795 | 74,737 | (24,625) | 1,057,716 |
| PRAIRIE SPIRIT | 975,410 | 33,554 | 50,733 | 73,054 | (85,947) | 1,046,804 |
| RED RIVER VALLEY | 900,852 | 6,962 | 78,427 | 54,743 | (33,733) | 1,007,251 |
| RIVER EAST TRANSCONA | 4,844,038 | 344,976 | 319,188 | 716,802 | (505,155) | 5,719,849 |
| ROLLING RIVER | 852,768 | 38,178 | 57,091 | 58,071 | (25,469) | 980,639 |
| SEINE RIVER | 1,400,777 | 39,885 | 146,167 | 103,707 | (35,770) | 1,654,766 |
| SEVEN OAKS | 3,033,596 | 76,691 | 224,179 | 456,491 | (47,239) | 3,743,718 |
| SOUTHWEST HORIZON | 809,025 | | 66,910 | 59,654 | (23,145) | 912,444 |
| ST. JAMES-ASSINIBOIA | 3,177,786 | | 102,535 | 421,682 | (274,237) | 3,427,766 |
| SUNRISE | 1,972,436 | 37,635 | 314,883 | 175,816 | (41,612) | 2,459,158 |
| SWAN VALLEY | 738,521 | | 87,297 | 46,724 | (25,184) | 847,358 |
| TURTLE MOUNTAIN | 608,054 | | 10,140 | 20,900 | (17,576) | 621,518 |
| TURTLE RIVER | 327,715 | | 19,143 | 19,237 | (12,938) | 353,157 |
| WESTERN | 546,631 | 27,242 | 22,126 | 67,262 | (17,239) | 646,022 |
| WINNIPEG | 8,596,258 | 211,367 | 242,179 | 1,006,608 | (180,684) | 9,875,728 |
| PROVINCE | 56,839,362 | 1,579,161 | 3,723,337 | 6,550,337 | (2,978,659) | 65,571,521 |
| WHITESHELL | 298,743 | | | | (2,155) | 296,588 |

(5) Administration of Operations and Maintenance. For a definition of Operations and Maintenance, see expense definitions, page iii.

⁽¹⁾ School divisions are required to limit the proportion of the budget spent on administration expenditures in defined categories to 4% (urban school divisions), 4.5% (rural school divisions) and 5.0% (northern school divisions). Frontier School Division, DSFM and the Winnipeg Technical College are exempt from these limits and are not reflected in the above totals. The defined administration categories exclude administration at the school level (Function 100 - Regular Instruction, Program 110) and special needs administration (Function 200 - Exceptional, Program 210). This appendix provides an analysis of the defined administration expenditures as a percentage of the adjusted operating expenditure base. Expenditures shown for Function 500, Programs 605 or 710 may differ from corresponding amounts shown elsewhere in this report owing to the inclusion of operating transfers for the purpose of calculating administration costs.

⁽²⁾ For a definition of Divisional Administration, see expense definitions, page iii.

⁽³⁾ Administration, supervision and coordination of Curriculum Consulting and Development (Function 600, Program 605).

⁽⁴⁾ Administration of Pupil Transportation. For a definition of Transportation of Pupils, see expense definitions, page iii.

ADMINISTRATION EXPENSES 2010/2011 ACTUAL

| PAGE | 2 | OF | 2 |
|------|---|----|---|
| | | | |

| | C | ALCULATION OF | EXPENDITURE BAS | E AND ADMINIST | RATION PERCENTA | GE |
|------------------------------|---|------------------------------------|--|---------------------------------|---|---|
| DIVISION / DISTRICT | TOTAL OPERATING EXPENSES (from page 3) | PLUS TRANSFERS TO CAPITAL | LESS ADULT LEARNING CENTRES FUNCTION 300 ⁽¹⁾ | ADJUSTED EXPENDITURE BASE | TOTAL ADMIN. EXPENSES (from page 63) | TOTAL ADMIN. EXPENDITURES AS % OF EXPENDITURE BASE |
| BEAUTIFUL PLAINS | 14,346,646 | 345,858 | | 14,692,504 | 659,327 | 4.5 |
| BORDER LAND | 27,490,165 | 1,222,786 | (515,068) | 28,197,883 | 930,584 | 3.3 |
| BRANDON | 67,583,555 | 503,005 | (,, | 68,086,560 | 2,310,359 | 3.4 |
| DSFM | | | | | | N/A |
| EVERGREEN | 17,394,079 | 458,801 | | 17,852,880 | 896,775 | 5.0 |
| FLIN FLON | 12,454,292 | 475,469 | (94,377) | 12,835,384 | 706,478 | 5.5 |
| FORT LA BOSSE | 15,768,335 | 175,705 | | 15,944,040 | 819,586 | 5.1 |
| FRONTIER | | | | | | N/A |
| GARDEN VALLEY | 35,338,719 | 2,049,118 | | 37,387,837 | 1,368,644 | 3.7 |
| HANOVER | 61,342,406 | 1,190,327 | | 62,532,733 | 2,015,889 | 3.2 |
| INTERLAKE | 31,140,540 | 381,757 | | 31,522,297 | 1,401,620 | 4.4 |
| KELSEY | 17,953,613 | 107,474 | (573,477) | 17,487,610 | 835,184 | 4.8 |
| LAKESHORE | 14,858,671 | 374,610 | (243,272) | 14,990,009 | 654,341 | 4.4 |
| LORD SELKIRK | 47,300,683 | 1,130,740 | (329,081) | 48,102,342 | 1,909,413 | 4.0 |
| LOUIS RIEL | 142,187,801 | 2,660,007 | | 144,847,808 | 5,326,975 | 3.7 |
| MOUNTAIN VIEW | 34,770,346 | 1,013,332 | | 35,783,678 | 1,439,297 | 4.0 |
| MYSTERY LAKE | 36,151,638 | 323,318 | | 36,474,956 | 2,021,143 | 5.5 |
| PARK WEST | 22,264,258 | 693,717 | (74,083) | 22,883,892 | 1,033,986 | 4.5 |
| PEMBINA TRAILS | 131,541,535 | 2,055,635 | | 133,597,170 | 5,064,884 | 3.8 |
| PINE CREEK | 12,092,485 | 344,781 | | 12,437,266 | 576,916 | 4.6 |
| PORTAGE LA PRAIRIE | 30,609,168 | 846,923 | (2,688) | 31,453,403 | 1,246,226 | 4.0 |
| PRAIRIE ROSE | 23,183,876 | 819,556 | (244,202) | 23,759,230 | 1,057,716 | 4.5 |
| | 24,027,284 | 498,764 | | 24,526,048 | 1,046,804 | 4.3 |
| RED RIVER VALLEY | 22,440,818 | 643,255 | (007 500) | 23,084,073 | 1,007,251 | 4.4 |
| RIVER EAST TRANSCONA | 157,221,451 | 6,283,434 | (967,520) | 162,537,365 | 5,719,849 | 3.5 4.7 |
| ROLLING RIVER SEINE RIVER | 20,020,505 37,217,188 | 1,067,877 698,611 | (137,393) (290,172) | 20,950,989 37,625,627 | 980,639 1,654,766 | 4.7 |
| SEVEN OAKS | 97,989,372 | 2,355,937 | (519,067) | 99,826,242 | 3,743,718 | 3.8 |
| SOUTHWEST HORIZON | 18,585,207 | 255,872 | (313,007) | 18,841,079 | 912,444 | 4.8 |
| ST. JAMES-ASSINIBOIA | 87,873,304 | 3,279,749 | | 91,153,053 | 3,427,766 | 3.8 |
| SUNRISE | 54,778,824 | 2,277,240 | (982,957) | 56,073,107 | 2,459,158 | 4.4 |
| SWAN VALLEY | 18,584,587 | 744,750 | (002,007) | 19,329,337 | 847,358 | 4.4 |
| TURTLE MOUNTAIN | 11,090,397 | 182,852 | (228,573) | 11,044,676 | 621,518 | 5.6 |
| TURTLE RIVER | 9,141,340 | 497,305 | (220,010) | 9,638,645 | 353,157 | 3.7 |
| WESTERN | 14,970,435 | 390,536 | (360,000) | 15,000,971 | 646,022 | 4.3 |
| WINNIPEG | 329,825,102 | 2,167,540 | (723,536) | | 9,875,728 | 3.0 |
| PROVINCE | 1,699,538,625 | 38,516,641 | (6,285,466) | 1,731,769,800 | 65,571,521 | 3.8 |
| WHITESHELL | 3,014,283 | 344,898 | | 3,359,181 | 296,588 | 8.8 |

(1) For a definition of Adult Learning Centres, see expense definitions, page iii. Expenses shown here may differ from those shown for Adult Learning Centres on page 15 owing to the inclusion of operating transfers for the purpose of calculating administration costs.

FULL TIME EQUIVALENT (FTE) PERSONNEL EMPLOYED⁽¹⁾ 2010/11 ACTUAL

| | EXECUTIVE, MANAGERIAL AND | INSTRUC | TIONAL | TECHNICAL, SPECIALIZED | SECRETARIAL CLERICAL | | | TOTAL |
|----------------------|---------------------------------|----------|---------|---------------------------|-------------------------|--------------------------|-------------------|----------|
| DIVISION/DISTRICT | SUPERVISORY | TEACHING | OTHER | AND SERVICE | AND OTHER | CLINICIAN ⁽²⁾ | IT ⁽³⁾ | FTE |
| BEAUTIFUL PLAINS | 10.0 | 98.3 | 48.2 | 40.1 | 8.5 | 1.0 | 2.3 | 208.2 |
| BORDER LAND | 21.5 | 175.1 | 107.3 | 73.9 | 21.0 | 4.7 | 3.9 | 407.4 |
| BRANDON | 37.0 | 504.8 | 241.0 | 118.8 | 41.9 | 11.3 | 6.0 | 960.7 |
| DSFM | 48.9 | 348.6 | 256.0 | 69.1 | 51.3 | 9.2 | 5.0 | 788.2 |
| EVERGREEN | 14.3 | 100.4 | 71.2 | 35.2 | 16.5 | 2.1 | 1.0 | 240.6 |
| FLIN FLON | 9.9 | 69.2 | 41.3 | 18.3 | 9.7 | 0.9 | 2.0 | 151.3 |
| FORT LA BOSSE | 11.3 | 98.4 | 57.9 | 50.0 | 12.7 | 2.7 | 3.0 | 235.9 |
| FRONTIER | 64.0 | 500.2 | 435.3 | 252.8 | 64.4 | 11.9 | 9.0 | 1,337.7 |
| GARDEN VALLEY | 18.8 | 263.7 | 153.6 | 83.7 | 17.0 | 6.6 | 6.0 | 549.4 |
| HANOVER | 37.6 | 423.2 | 205.1 | 175.5 | 59.9 | 12.8 | 6.3 | 920.4 |
| INTERLAKE | 24.4 | 224.4 | 143.0 | 79.5 | 23.3 | 6.0 | 5.0 | 505.6 |
| KELSEY | 11.3 | 114.6 | 56.5 | 33.9 | 17.3 | 2.0 | 2.0 | 237.5 |
| LAKESHORE | 11.5 | 95.8 | 84.0 | 35.2 | 10.7 | 3.0 | 2.0 | 242.2 |
| LORD SELKIRK | 30.2 | 302.4 | 188.5 | 133.6 | 32.5 | 8.5 | 6.0 | 701.6 |
| LOUIS RIEL | 83.8 | 898.0 | 520.1 | 171.9 | 127.5 | 32.6 | 14.5 | 1,848.3 |
| MOUNTAIN VIEW | 28.0 | 212.1 | 135.5 | 110.9 | 24.9 | 5.9 | 6.0 | 523.3 |
| MYSTERY LAKE | 19.8 | 222.0 | 75.0 | 37.5 | 24.0 | 10.8 | 4.0 | 393.0 |
| PARK WEST | 14.1 | 147.5 | 81.7 | 50.2 | 16.4 | 3.5 | 2.8 | 316.1 |
| PEMBINA TRAILS | 72.7 | 821.2 | 474.9 | 150.5 | 103.2 | 28.7 | 18.0 | 1,669.2 |
| PINE CREEK | 9.2 | 75.0 | 46.4 | 40.5 | 8.7 | 2.2 | 2.0 | 184.0 |
| PORTAGE LA PRAIRIE | 20.1 | 221.6 | 158.5 | 71.2 | 20.4 | 5.2 | 5.0 | 502.0 |
| PRAIRIE ROSE | 14.5 | 149.2 | 86.0 | 70.8 | 18.3 | 3.0 | 5.0 | 346.8 |
| PRAIRIE SPIRIT | 19.6 | 140.9 | 102.2 | 101.5 | 18.9 | 4.3 | 4.0 | 391.4 |
| RED RIVER VALLEY | 15.8 | 134.7 | 77.7 | 77.5 | 18.6 | 3.1 | 3.0 | 330.3 |
| RIVER EAST TRANSCONA | 97.4 | 1,064.2 | 449.2 | 280.9 | 125.4 | 26.5 | 14.0 | 2,057.6 |
| ROLLING RIVER | 14.4 | 124.2 | 94.9 | 65.3 | 14.5 | 2.1 | 2.4 | 317.7 |
| SEINE RIVER | 27.3 | 229.6 | 161.6 | 104.8 | 29.3 | 7.5 | 4.0 | 563.9 |
| SEVEN OAKS | 65.2 | 612.0 | 279.3 | 117.0 | 65.9 | 24.1 | 7.0 | 1,170.4 |
| SOUTHWEST HORIZON | 11.6 | 114.1 | 60.3 | 71.2 | 20.3 | 2.8 | 3.5 | 283.7 |
| ST. JAMES-ASSINIBOIA | 58.8 | 540.4 | 307.9 | 100.4 | 93.8 | 21.1 | 12.0 | 1,134.3 |
| SUNRISE | 31.4 | 338.7 | 149.4 | 143.5 | 45.5 | 10.6 | 5.8 | 724.7 |
| SWAN VALLEY | 11.3 | 110.2 | 74.8 | 61.1 | 19.1 | 2.0 | 3.0 | 281.5 |
| TURTLE MOUNTAIN | 6.8 | 71.1 | 48.9 | 35.1 | 6.8 | 2.6 | 1.0 | 172.3 |
| TURTLE RIVER | 4.8 | 60.6 | 49.5 | 33.0 | 7.0 | 0.5 | 2.0 | 157.3 |
| WESTERN | 10.5 | 101.1 | 80.0 | 32.5 | 10.7 | 1.7 | 2.0 | 238.5 |
| WINNIPEG | 139.5 | 2,095.7 | 1,131.0 | 578.8 | 278.6 | 85.5 | 43.5 | 4,352.6 |
| PROVINCE | 1,126.8 | 11,803.0 | 6,733.7 | 3,705.3 | 1,484.0 | 368.7 | 223.8 | 25,445.3 |
| WHITESHELL | 2.0 | 20.4 | 7.5 | 3.8 | 3.3 | | | 36.9 |
| W.T.C. | 11.0 | 102.0 | 8.0 | 52.0 | 22.0 | | 3.0 | 198.0 |

Includes all personnel in all functions. See FRAME Manual at http://www.edu.gov.mb.ca/k12/finance/frame_manual/index.html for definitions.
 Includes clinicians contracted/outsourced/private or employed by other divisions on a full time equivalent basis.

(3) Information Technology.

DIRECT SUPPORT TO PUPILS 2009/10 AND 2010/11 ACTUAL

| [| FU | DIRECT S TO PL NCTIONS 10 | | | DIRECT SUPPORT TO PUPILS PER PUPIL | | |
|----------------------|---------------|---------------------------------|---------------|------------------------|--|---------|--|
| | | % of K-12 | | % of K-12 | | | |
| DIVISION / DISTRICT | 2009/10 | Expense ⁽²⁾ | 2010/11 | Expense ⁽²⁾ | 2009/10 | 2010/11 | |
| BEAUTIFUL PLAINS | 10,523,484 | 76.5 | 10,833,893 | 75.8 | 7,341 | 7,477 | |
| BORDER LAND | 19,039,672 | 76.1 | 20,437,740 | 76.7 | 7,951 | 8,540 | |
| BRANDON | 52,089,342 | 82.8 | 56,159,725 | 83.6 | 7,382 | 7,596 | |
| DSFM | 42,810,130 | 72.9 | 46,346,248 | 73.7 | 8,785 | 9,456 | |
| EVERGREEN | 12,425,782 | 74.8 | 12,676,554 | 74.2 | 7,666 | 8,085 | |
| FLIN FLON | 8,890,939 | 75.3 | 9,231,440 | 74.8 | 8,615 | 8,998 | |
| FORT LA BOSSE | 10,787,854 | 73.4 | 11,185,541 | 73.3 | 7,938 | 8,372 | |
| FRONTIER | 66,094,523 | 66.8 | 68,986,691 | 67.1 | 11,435 | 11,664 | |
| GARDEN VALLEY | 27,446,591 | 81.7 | 28,451,496 | 81.6 | 6,684 | 6,857 | |
| HANOVER | 46,385,253 | 79.6 | 48,382,887 | 79.9 | 6,456 | 6,690 | |
| INTERLAKE | 22,530,305 | 76.4 | 23,471,468 | 76.6 | 7,679 | 8,137 | |
| KELSEY | 12,623,255 | 77.4 | 13,261,211 | 76.6 | 7,818 | 8,322 | |
| LAKESHORE | 10,595,701 | 76.5 | 10,687,710 | 74.7 | 8,330 | 8,619 | |
| LORD SELKIRK | 35,864,988 | 79.6 | 36,727,278 | 79.3 | 8,069 | 8,470 | |
| LOUIS RIEL | 114,518,611 | 81.8 | 113,960,102 | 81.5 | 8,234 | 8,327 | |
| MOUNTAIN VIEW | 24,728,708 | 75.1 | 25,820,129 | 74.5 | 7,933 | 8,224 | |
| MYSTERY LAKE | 27,825,464 | 79.4 | 28,863,922 | 79.9 | 9,826 | 10,112 | |
| PARK WEST | 13,697,386 | 72.9 | 16,300,260 | 73.9 | 7,973 | 8,253 | |
| PEMBINA TRAILS | 103,371,879 | 82.9 | 105,289,960 | 81.9 | 8,454 | 8,673 | |
| PINE CREEK | 8,731,890 | 75.8 | 8,928,285 | 74.1 | 7,643 | 7,905 | |
| PORTAGE LA PRAIRIE | 25,470,050 | 80.4 | 24,520,072 | 80.3 | 8,078 | 7,860 | |
| PRAIRIE ROSE | 16,761,015 | 76.2 | 16,838,232 | 74.2 | 8,115 | 8,246 | |
| PRAIRIE SPIRIT | 17,076,508 | 72.6 | 17,307,296 | 72.5 | 7,973 | 8,248 | |
| RED RIVER VALLEY | 15,820,744 | 73.8 | 16,215,027 | 73.4 | 7,840 | 7,974 | |
| RIVER EAST TRANSCONA | 124,783,943 | 81.4 | 125,570,290 | 81.2 | 7,748 | 7,929 | |
| ROLLING RIVER | 14,790,498 | 76.2 | 14,809,187 | 75.3 | 8,120 | 8,405 | |
| SEINE RIVER | 27,197,041 | 78.0 | 28,425,989 | 78.3 | 7,601 | 7,874 | |
| SEVEN OAKS | 71,941,009 | 80.9 | 77,497,683 | 81.3 | 7,724 | 7,924 | |
| SOUTHWEST HORIZON | 13,284,950 | 74.4 | 13,503,125 | 73.3 | 8,233 | 8,337 | |
| ST. JAMES-ASSINIBOIA | 67,622,364 | 81.0 | 71,063,868 | 82.1 | 8,214 | 8,666 | |
| SUNRISE | 39,572,019 | 76.7 | 40,566,069 | 76.6 | 8,595 | 8,809 | |
| SWAN VALLEY | 13,684,448 | 76.4 | 14,154,217 | 76.5 | 8,789 | 9,128 | |
| TURTLE MOUNTAIN | 7,829,364 | 75.5 | 8,212,999 | 75.9 | 7,962 | 8,385 | |
| TURTLE RIVER | 6,438,736 | 74.1 | 6,783,296 | 75.2 | 8,478 | 9,254 | |
| WESTERN | 11,012,947 | 80.0 | 11,577,194 | 80.0 | 6,730 | 7,129 | |
| WINNIPEG | 252,722,330 | 80.5 | 258,535,011 | | 8,553 | 8,742 | |
| PROVINCE | 1,396,989,723 | 78.7 | 1,441,582,095 | 78.8 | 8,161 | 8,405 | |

(1) Total of Regular Instruction, Student Support Services and Instructional and Other Support Services. See pages 15 and 16 for details. (2) Expenses net of transfers (page 3).

STATISTICAL SUMMARY 2009/10 AND 2010/11 ACTUAL

| | OPER | TING | | | ASSES | SMENT | | |
|------------------------|---------|---------|-----------|------------------------|---------|---------------------|--------------|---------------------|
| | CO | ST | PUPIL / E | DUCATOR | PER RE | SIDENT | SPECIAL LEVY | |
| | PER PL | | | TIO | PUPIL | | MILL RATE | |
| DIVISION / DISTRICT | 2009/10 | 2010/11 | 2009/10 | 2010/11 ⁽²⁾ | 2009 | 2010 ⁽³⁾ | 2009 | 2010 ⁽⁴⁾ |
| BEAUTIFUL PLAINS | 9,601 | 9,859 | 14.0 | | 212,261 | | 21.5 | 16.3 |
| | | | | 13.8 | | 282,358 | | |
| BORDER LAND | 10,444 | 11,131 | 13.0 | 12.6 | 167,160 | 219,028 | 25.5 | 19.7 |
| BRANDON | 8,920 | 9,092 | 13.8 | 13.9 | 197,259 | 269,793 | 21.0 | 15.4 |
| DSFM | 12,058 | 12,837 | 12.7 | 12.7 | 175,102 | 278,754 | 40.0 | 11.4 |
| | 10,250 | 10,891 | 14.5 | 14.2 | 289,616 | 435,922 | 16.3 | 11.1 |
| FLIN FLON | 11,436 | 12,035 | 13.1 | 13.5 | 110,188 | 138,456 | 22.9 | 18.5 |
| FORT LA BOSSE | 10,811 | 11,415 | 13.2 | 12.8 | 245,223 | 378,925 | 20.1 | 13.6 |
| FRONTIER | 17,118 | 17,394 | 11.7 | 11.7 | 47,584 | 63,192 | 26.0 | 17.6 |
| | 8,177 | 8,403 | 14.9 | 14.9 | 122,830 | 165,146 | 24.7 | 21.0 |
| HANOVER | 8,110 | 8,369 | 15.9 | 16.0 | 120,263 | 170,478 | 24.2 | 17.8 |
| INTERLAKE | 10,047 | 10,621 | 13.5 | 13.3 | 175,506 | 256,934 | 21.7 | 15.4 |
| KELSEY | 10,095 | 10,860 | 14.0 | 13.5 | 95,652 | 108,492 | 26.8 | 22.6 |
| LAKESHORE | 10,892 | 11,531 | 12.8 | 12.2 | 137,143 | 181,703 | 24.6 | 19.1 |
| LORD SELKIRK | 10,134 | 10,676 | 13.9 | 13.4 | 198,924 | 314,465 | 21.9 | 14.3 |
| LOUIS RIEL | 10,062 | 10,220 | 14.2 | 14.2 | 182,813 | 317,923 | 23.5 | 14.2 |
| MOUNTAIN VIEW | 10,564 | 11,044 | 12.3 | 13.5 | 155,027 | 196,802 | 26.6 | 21.3 |
| MYSTERY LAKE | 12,379 | 12,650 | 11.5 | 12.0 | 83,253 | 129,523 | 33.4 | 21.8 |
| PARK WEST | 10,932 | 11,163 | 13.0 | 12.7 | 198,976 | 266,480 | 20.2 | 15.8 |
| PEMBINA TRAILS | 10,195 | 10,595 | 13.9 | 13.9 | 230,807 | 404,892 | 23.8 | 14.2 |
| PINE CREEK | 10,086 | 10,674 | 13.4 | 13.9 | 166,171 | 224,001 | 22.7 | 18.9 |
| PORTAGE LA PRAIRIE | 10,050 | 9,787 | 13.3 | 13.2 | 185,243 | 248,907 | 20.3 | 16.1 |
| PRAIRIE ROSE | 10,656 | 11,107 | 12.9 | 12.9 | 217,014 | 295,171 | 19.1 | 14.8 |
| PRAIRIE SPIRIT | 10,981 | 11,382 | 13.3 | 13.4 | 192,760 | 262,393 | 21.5 | 17.1 |
| RED RIVER VALLEY | 10,617 | 10,863 | 13.7 | 13.8 | 208,623 | 291,853 | 23.8 | 18.5 |
| RIVER EAST TRANSCONA | 9,515 | 9,763 | 14.0 | 13.9 | 156,834 | 270,262 | 26.2 | 15.8 |
| ROLLING RIVER | 10,661 | 11,164 | 13.3 | 13.2 | 205,979 | 291,216 | 22.6 | 16.7 |
| SEINE RIVER | 9,747 | 10,056 | 14.4 | 14.6 | 130,235 | 201,088 | 24.4 | 16.0 |
| SEVEN OAKS | 9,546 | 9,751 | 15.1 | 14.8 | 140,772 | 236,878 | 29.2 | 17.3 |
| SOUTHWEST HORIZON | 11,069 | 11,377 | 13.1 | 13.2 | 240,576 | 332,880 | 20.5 | 15.2 |
| ST. JAMES-ASSINIBOIA | 10,145 | 10,558 | 14.0 | 14.1 | 228,416 | 391,733 | 22.7 | 14.1 |
| SUNRISE | 11,210 | 11,503 | 13.3 | 13.0 | 208,650 | 317,210 | 24.2 | 16.5 |
| SWAN VALLEY | 11,503 | 11,929 | 13.0 | 13.1 | 151,852 | 185,924 | 25.1 | 21.2 |
| TURTLE MOUNTAIN | 10,552 | 11,050 | 12.1 | 13.3 | 215,736 | 287,114 | 20.3 | 16.8 |
| TURTLE RIVER | 11,437 | 12,308 | 12.1 | 11.6 | 129,337 | 166,642 | 25.0 | 19.7 |
| WESTERN | 8,409 | 8,913 | 15.8 | 15.3 | 151,601 | 208,955 | 22.7 | 17.5 |
| WINNIPEG | 10,623 | 10,773 | 13.6 | 13.6 | 161,505 | 286,382 | 28.3 | 16.5 |
| PROVINCE | 10,367 | 10,672 | 13.7 | 13.7 | 172,904 | 275,519 | 24.4 | 15.9 |
| WHITESHELL | 13,674 | 16,322 | 9.3 | 8.5 | | | | |
| WPG. TECHNICAL COLLEGE | 11,768 | 13,281 | 18.3 | 17.3 | | | | |

(1) From page 4 (for more information, see page 4).

(2) From page 9 (for more information, see page 9).

(3) From page 56 (for more information, see page 56).

(4) From page 54 (for more information, see page 54). Mill rates for Louis Riel, Pembina Trails, River East Transcona, St. James Assiniboia, Winnipeg and the provincial average reflect updated City of Winnipeg assessment.