



Schools' Finance Branch Robert Fletcher Building 511-1181 Portage Avenue Winnipeg, Manitoba, CANADA R3G 0T3 (PH) (204) 945-6910 November, 2007

Ce document existe également en français

This document is available on the Internet in both PDF and Excel formats at: www.edu.gov.mb.ca/k12/finance/frame_report/index.htm

TABLE OF CONTENTS

| PROVINCIAL CONTRIBUTION TO PUBLIC EDUCATION | i |
|---|-----|
| FORWARD AND INTRODUCTION | ii |
| EXPENDITURE DEFINITIONS | iii |
| GLOSSARY OF TERMS | iv |
| EXPLANATORY NOTES | vi |

HISTORICAL STATISTICS AND RECONCILIATION OF EXPENDITURES

| Public Schools in Manitoba Enrolment 1967-2006 (graph) | 1 |
|---|---|
| Operating Fund Expenditure Current and Constant Dollars 1997/98-2007/08 (graph) | |
| By Division - Reconciliation of Expenditures | |
| Operating Fund Expenditure per Pupil 2006/07, 2007/08 | |
| By Division - Operating Fund Expenditure per Pupil 2007/08 (graph) | |

PUPIL STATISTICS

| FRAME Student Statistics - September 30, 2007 | 6 |
|---|---|
| Enrolments - Headcount, FRAME and Eligible - actual and estimates at September 30 | 8 |
| FRAME Pupil/Teacher Ratios - September 30, 2007 | 9 |

OPERATING FUND ANALYSIS

| Consolidated Expenditures by Function and Object | 10 |
|---|----|
| Expenditure by Object (graph) | 11 |
| Consolidated Expenditures by 2nd Level Object | 12 |
| Expenditure by Function (graph) | |
| By Division - Analysis of Expenditure by Function | |
| By Division - Analysis of Expenditure by Program | 18 |
| By Division - Analysis of Transportation Expenditures | 35 |
| By Division - Analysis of Operations and Maintenance | |
| Expenditures for School Buildings | 37 |
| By Division - Analysis of Information Technology Expenditures | 38 |
| Revenue by Source (graph) | 40 |
| By Division - Summary of Operating Fund Revenue | 41 |
| By Division - Analysis of Operating Fund Revenue | 42 |
| | |

CAPITAL FUND ANALYSIS

| Consolidated Finances Acquired and Applied (graphs) | 45 |
|---|----|
| By Division - Finances Acquired and Applied | 47 |

ASSESSMENTS AND LEVIES

| By Division - Portioned Assessment and Education Support Levy | 50 |
|---|----|
| By Division - Special Levy Mill Rates (graph) | |
| By Division - Total Portioned Assessment, Special Levy and Mill Rates | |
| By Division - Assessment per Resident Pupil (graph) | |
| By Division - Local Taxation and Assessment per Resident Pupil | |
| _, | |

APPENDIX

| By Division - Schools Finance Program Detail | 55 |
|--|----|
| By Division - Administration Costs | |
| By Division – Statistical Summary | |
| -, -, -, -, -, -, -, -, -, -, -, -, -, - | |

PROVINCIAL CONTRIBUTION TO PUBLIC EDUCATION

The total cost of public education in Manitoba includes direct expenditures for the operation of schools (e.g. educator and administrator salaries, teaching supplies, pupil transportation, utilities, building maintenance) and capital expenditures for school building construction and major building repairs and renovations. Also included are provincial summary expenses for teachers' pensions and the provincial education tax credit programs for homeowners, tenants and farmers which results in reduced property tax bills. The total provincial contribution to public education accounts for 73.9% of the total of these expenditures.

2007/2008 (\$ millions)

| | Total Expenditure on Public Education | Provincial Contribution | Provincial Contribution as % |
|---|---------------------------------------|----------------------------|---------------------------------|
| 1 FRAME Operating Fund | \$1,659.3 | \$1,045.0 | 63.0% |
| 2 School division capital (transfers to capital fund) | 14.4 | - | - |
| 3 Provincial Capital Grant Funding and Other | 77.4 | 77.4 | 100.0% |
| 4 Manitoba Education Property Tax Credit ⁽¹⁾ | n/a | 82.5 | 100.0% |
| 5 Farmland School Tax Rebate | n/a | 28.8 | 100.0% |
| 6 Pensioners' School Tax Assistance | n/a | 2.3 | 100.0% |
| 7 Teachers' Pensions | 221.0 | 221.0 | 100.0% |
| Adjusted Total | \$1,972.1 | \$1,457.0 | 73.9% |

(1) Balance of the Education Property Tax Credit (EPTC) delivered through the income tax system. Total EPTC is \$222.9 million. See page 42 for more information.

Source:

- 1 FRAME 2007/2008 Budget page 3, page 42
- 2 FRAME 2007/2008 Budget page 47
- 3 2007/2008 Funding Announcement January 2007
- 4 Manitoba 2007 Estimates of Expenditure for the fiscal year ending March 31, 2008
- 5 Manitoba 2007 Estimates of Expenditure for the fiscal year ending March 31, 2008
- 6 Manitoba 2007 Estimates of Expenditure for the fiscal year ending March 31, 2008
- 7 Department of Finance

FORWARD

The Financial Reporting and Accounting in Manitoba Education system, more commonly known as FRAME, provides school divisions with a standardized method of accounting and financial reporting. This, in turn, provides province-wide data which can be used by school division management, Manitoba Education, Citizenship and Youth, or interested third parties.

The analysis contained in this report is based upon financial and statistical information submitted by school divisions. While verification procedures have resulted in some correcting adjustments to the data, the Schools' Finance Branch of Manitoba Education, Citizenship and Youth cannot guarantee complete accuracy.

INTRODUCTION

FRAME uses a multidimensional accounting coded structure, which allows expenditures to be reported by two main funds: Operating and Capital. Within the Operating Fund, expenditures are further sub-divided into 9 Functions, which cover everything from Regular Instruction to Operations and Maintenance. Inside individual functions, expenditures can be analysed by either Program or Object. Programs refer to the different sub-sets of programs offered within a function, for example the English Language section of Regular Instruction. Objects refer to those items that make up a program such as Salaries or Employee Benefits. This same structure is used in the design of the summaries included in this report.

For more information, refer to the definitions of expenditures by function, the glossary of other terms used in this report and the additional explanatory notes that follow.

EXPENDITURE DEFINITIONS

Operating Fund – consists of the nine functions defined below:

Function 100 - Regular Instruction - Consists of costs related directly to the K - 12 classroom, e.g. teachers, educational assistants, textbooks, related supplies, services, and equipment such as desks, chairs, tables, audio visual equipment and computers. Also includes school based administration costs including principals, vice-principals, and support staff. Summer school costs are also included.

Function 200 - Student Support Services - Consists of costs specifically related to students who have exceptional learning needs, as well as counselling and guidance and resource costs for all students. Students with exceptional learning needs are students who have physical, cognitive, sensory or emotional/behavioural disabilities or are identified as gifted. Costs include special education and resource teachers, special needs educational assistants, counsellors, clinicians, and related and appropriate services (e.g. occupational therapists), supplies, textbooks, materials, equipment, and software. Special education coordinators or student services administrators and clerical staff are also included.

Function 300 - Adult Learning Centres - Consists of costs related to Adult Learning Centres (ALC) owned and operated by school divisions. ALC's offer adult centred programs in which adult education principles and practices are applied to curriculum and program delivery. Does not include costs associated with adults in the regular classroom. Also, does not include costs associated with ALC's that are governed by their own board of directors.

Function 400 - Community Education and Services - Consists of costs related to providing services (such as community use of facilities and gym rentals) and non-credit courses to community groups and individuals. Includes pre-kindergarten education.

Function 500 - Divisional Administration - Consists of costs related to the administration of the school division including the board of trustees and the superintendent's and secretary-treasurer's departments.

Function 600 - Instructional and Pupil Support Services - Consists of costs related to support services for students, teaching staff, and the educational process, such as libraries/media centres, professional development, and curriculum consulting and development.

Function 700 - Transportation - Consists of all costs, including supervisory and clerical personnel, related to the transportation of pupils. Does not include the purchase of school buses over \$20,000 per unit as they are recorded in the capital fund.

Function 800 - Operations and Maintenance - Consists of all costs, including supervisory and clerical personnel, related to the upkeep, maintenance, and minor repair of all school division buildings and grounds. Includes utilities, taxes, insurance, and supplies. Does not include capital costs.

Function 900 - Fiscal - Consists of short-term loan interest, bank charges and the Health and Education Levy.

Note: Capital costs are not included in Operating Fund functions. See definition of Capital Fund.

Capital Fund - Consists of land, buildings, equipment which has a value of \$20,000 or more and a useful life of more than 3 years, and projects which have a dollar value of \$20,000 or more and are considered to be betterments.

GLOSSARY OF TERMS

Change in Working Capital – increase or decrease in bank accounts, accounts receivable, accounts payable, short-term investments and short-term loans.

CPI – consumer price index as determined by Statistics Canada. The CPI is a measure of the average percentage change over time in the cost of a fixed basket of goods and services purchased by Canadian consumers.

Dual Track – Refers to schools in which more than one language program (English, Français, French Immersion or Other Bilingual) is offered, and where none of the programs alone comprise 90% or more of the total Regular Instruction enrolment. Includes cost of Regular Instruction for all students in these schools.

Education Support Levy (ESL) – the provincial levy collected on other (mainly commercial) property for education funding purposes. The Education Support Levy, combined with funds from general revenues, comprises total provincial funding to public schools.

Expenditure Classifications

<u>Function</u> - (why an object was purchased) - describes very broadly the services provided in the main business areas of school divisions.

<u>Object</u> - (what was purchased) - a service or commodity obtained as the result of a specific expenditure. An object of expenditure is that upon which money is spent.

<u>Program</u> - Each function is comprised of a number of programs which relate the principal operations to the main business areas.

FTE - full time equivalent means pupils are counted on the basis of time attending school (i.e. kindergarten students are counted as one half and adults are counted according to percentage of time attending).

Information Technology Equipment – expenditures, including rentals and leases, for computer hardware, operating system software and software bundled with the computer, and computer related peripherals such as printers, scanners, CD ROM writers/players, monitors, modems, routers, Local and Wide Area Network components. Also includes equipment that is part of a one or two-way multi-site video delivery system such as TV, VCR, microwave transmitter, satellite receiver, switching controls and video/audio equipment.

Information Technology Salaries - salaries of all personnel who are responsible for the coordination, installation, and maintenance and repair of computers and computer systems and data, video and/or multi-media networks such as computer technicians, programmers and network administrators. Also includes personnel whose main function is to train other personnel (not students) in the use of computers and computer software.

Information Technology Services - services not provided by division personnel respecting the installation and maintenance of computers, computer systems, and data, video and/or multi-media networks, including contracts and maintenance agreements, as well as software licences, upgrades and annual charges not related to educational software. Also includes dedicated line charges and long distance charges related to the electronic transfer of data and educational programming (e.g. distance education), and Internet access charges.

K – 12 - kindergarten to grade 12

Mill Rate – the rate of taxation applied per \$1,000 of portioned assessment. For example, on a Residential 1 property assessed at \$100,000 with a mill rate of 20 mills, the amount of tax payable would be:

 $100,000 \div 1,000 \times 45\%$ (portioned assessment rate) x 20 mills = \$900.

N – 12 - nursery to grade 12

Portioned Assessment - the percentage of total assessed market value that is subject to taxation. The Province sets the portion percentages for different property classes through the Municipal Assessment Act regulations. For example, a Residential 1 property has a portioned assessment for taxation purposes of 45% (2002) of its market value assessment

Single Track - Refers to schools in which 90% or more of Regular Instruction students are enrolled in one language program (either English, Français, French Immersion or Other Bilingual). Other language programs may be offered, but students enrolled in those programs comprise, in total, less than 10% of the total enrolment. Includes cost of Regular Instruction for all students in these schools.

Special Levy – an amount of tax levied on a calendar year basis by school divisions on all eligible, taxable property, including farmland, within each school division's boundaries.

Total KM (Log Book) - <u>all</u> kilometres travelled by buses. The figures are taken from the Daily Inspection Logs for school buses and therefore include kilometres for regular transportation to and from school in the morning, at lunch time and after school, transportation to other schools, transportation to other facilities for school sponsored activities, and transportation for field trips, etc.

Total KM (Routes) - all kilometres travelled by buses on regular bus routes. Includes only kilometres related to transportation starting from the bus garage in the morning to the school and back to the bus garage after school (i.e. field trips, lunch hour transportation, etc. are not included).

Loaded KM - all kilometres travelled by buses on regular bus routes while loaded with students. Includes only kilometres related to transportation on regular routes (see description of regular bus routes above) starting from when the first student is picked up until the last student is dropped off.

EXPLANATORY NOTES

1. EDUCATION SUPPORT LEVY (ESL) MILL RATES FOR 2006 AND 2007 ARE AS FOLLOWS:

Farm and Residential Property Other Property Farm and Residential Property Other Property 0.00 mills (2006) 16.08 mills (2006) 0.00 mills (2007) 16.08 mills (2007)

2. ESTIMATED SEPTEMBER 30, 2007 FRAME STUDENT STATISTICS ARE USED FOR 2007/08.

3. ANALYSIS OF EXPENDITURE BY FUNCTION (PAGES 15-17) UTILIZES THE FOLLOWING FRAME STUDENT STATISTICS IN THE PER PUPIL ANALYSIS:

| Regular Instruction | Accumulated enrolment for all programs in Regular Instruction |
|--|---|
| Student Support Services | Accumulated K-12 enrolment |
| Divisional Administration | Accumulated K-12 enrolment |
| Instructional and Pupil Support Services | Accumulated K-12 enrolment |
| Transportation of Pupils | Accumulated K-12 enrolment |
| Operations and Maintenance | Accumulated K-12 enrolment |
| Fiscal | Accumulated K-12 enrolment |

4. ANALYSIS OF EXPENDITURE BY PROGRAM (PAGES 18-34) UTILIZES THE FOLLOWING FRAME STUDENT STATISTICS IN THE PER PUPIL ANALYSIS:

| Regular Instruction: | |
|-----------------------------------|--|
| Administration | Accumulated enrolment for all programs in Regular Instruction |
| Senior Years Technology Education | Enrolment in Senior Years Technology Education |
| Single Track Schools: | |
| English Language | Regular Instruction enrolment in English Language Schools |
| Français | Regular Instruction enrolment in Français Schools |
| French Immersion | Regular Instruction enrolment in French Immersion Schools |
| Dual Track Schools | Regular Instruction enrolment in schools with more than one language program |

Student Support Services:

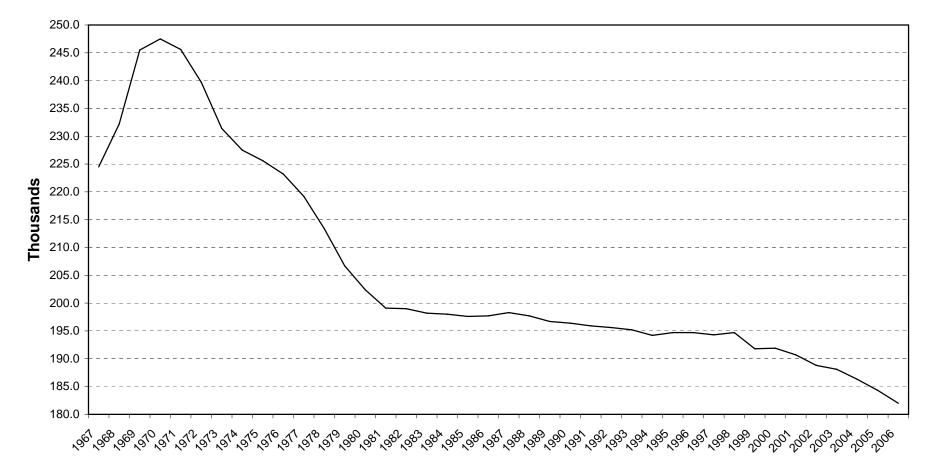
Other

| Administration/Co-ordination | Accumulated K-12 enrolment | |
|---|------------------------------------|--|
| Gifted Education | Accumulated K-12 enrolment | |
| Clinical and Related Services | Accumulated K-12 enrolment | |
| Special Placement | Enrolment in Special Needs Classes | |
| Regular Placement | Accumulated K-12 enrolment | |
| Other Resource Services | Accumulated K-12 enrolment | |
| Counselling and Guidance | Accumulated K-12 enrolment | |
| Divisional Administration: | | |
| Board of Trustees | | |
| Instructional Management and Administration | Accumulated K-12 enrolment | |
| Business and Administrative Services | | |
| Management Information Services | | |
| Instructional and Pupil Support Services: | | |
| Curriculum Consulting and Development Administration | | |
| Curriculum Consulting and Development | | |
| Library/Media Centre | Accumulated K-12 enrolment | |
| Professional and Staff Development | | |
| Health Services and Attendance | | |
| Food Services | | |

- 5. OPERATING FUND TRANSFERS HAVE BEEN DELETED IN FUNCTIONS 100 TO 700 IN ORDER TO PROVIDE MORE ACCURATE TOTAL AND PER PUPIL COSTS FOR THE VARIOUS PROGRAMS. HOWEVER, RECHARGES IN FUNCTION 700 HAVE BEEN INCLUDED TO CORRECTLY REPRESENT COSTS BY PROGRAM IN TRANSPORTATION.
- 6. THE SENIOR YEARS TECHNOLOGY EDUCATION ENROLMENT FOR THOSE DIVISIONS INCLUDED IN THE RED RIVER TECHNICAL VOCATIONAL AREA (BORDER LAND, D.S.F.M., GARDEN VALLEY, RED RIVER VALLEY AND WESTERN) INCLUDES THE STUDENTS FROM BOTH THE HOME DIVISION AND THE SENDING DIVISIONS.
- 7. EXPENDITURES AND ENROLMENT IN ADULT LEARNING CENTRES (FUNCTION 300) AND COMMUNITY EDUCATION AND SERVICES (FUNCTION 400) ARE EXCLUDED FROM ALL CALCULATIONS OF K-12 PER PUPIL COSTS IN THIS REPORT.

- 8. N/A STANDS FOR "NOT AVAILABLE".
- 9. PERCENTAGES MAY NOT ADD TO 100% DUE TO ROUNDING.
- 10. D.S.F.M. STANDS FOR "Division scolaire franco-manitobaine".

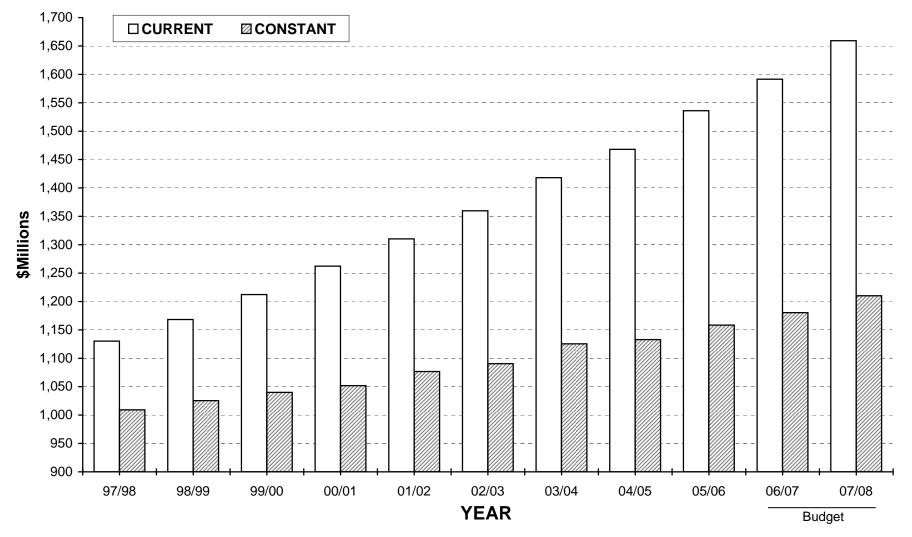
MANITOBA PUBLIC SCHOOLS ENROLMENT ⁽¹⁾ 1967 - 2006 ⁽²⁾



(1) N - 12 headcount enrolment. Whiteshell excluded.

(2) 2007 estimate of headcount enrolment not available.

OPERATING FUND EXPENDITURE 1997/98-2007/08⁽¹⁾ CURRENT AND CONSTANT⁽²⁾ DOLLARS



(1) Whiteshell and Winnipeg Technical College excluded .

(2) Deflated using the Manitoba CPI - all items (1992=100). 2007/08 uses forecasted CPI.

RECONCILIATION OF EXPENDITURES OPERATING FUND 2007/2008 BUDGET

| | | LESS OPERATING | | LESS NON K-12 | TOTAL EXPENDITURES |
|------------------------|----------------------------------|----------------------------------|---|--|---------------------------------------|
| DIVISION / DISTRICT | TOTAL EXPENSES ⁽¹⁾ | FUND TRANSFERS ⁽²⁾ | CONSOLIDATED EXPENDITURES ⁽³⁾ | EDUCATION & SERVICES ⁽⁴⁾ | FOR PER PUPIL COSTS ⁽⁵⁾ |
| BEAUTIFUL PLAINS | 12,629,233 | (39,426) | 12,589,807 | (14,240) | 12,575,567 |
| BORDER LAND | 23,809,068 | (182,600) | 23,626,468 | (478,815) | 23,147,653 |
| BRANDON | 55,685,400 | (131,500) | 55,553,900 | (106,500) | 55,447,400 |
| D.S.F.M. | 53,159,082 | (235,100) | 52,923,982 | (163,544) | 52,760,438 |
| EVERGREEN | 15,323,653 | (75,500) | 15,248,153 | (233,375) | 15,014,778 |
| FLIN FLON | 10,881,839 | | 10,881,839 | (91,738) | 10,790,101 |
| FORT LA BOSSE | 14,064,782 | (133,000) | 13,931,782 | (108,586) | 13,823,196 |
| FRONTIER | 97,043,381 | (4,113,843) | 92,929,538 | (3,103,485) | 89,826,053 |
| GARDEN VALLEY | 25,777,985 | (147,000) | 25,630,985 | (31,400) | 25,599,585 |
| HANOVER | 50,268,938 | (388,000) | 49,880,938 | (157,300) | 49,723,638 |
| INTERLAKE | 28,041,000 | (416,100) | 27,624,900 | (108,000) | 27,516,900 |
| KELSEY | 15,343,918 | (20,000) | 15,323,918 | (491,880) | 14,832,038 |
| LAKESHORE | 12,819,675 | (43,100) | 12,776,575 | (397,000) | 12,379,575 |
| LORD SELKIRK | 42,528,305 | (245,800) | 42,282,505 | (614,920) | 41,667,585 |
| LOUIS RIEL | 129,985,216 | (1,411,000) | 128,574,216 | (842,876) | 127,731,340 |
| MOUNTAIN VIEW | 31,005,854 | (5,400) | 31,000,454 | (236,560) | 30,763,894 |
| MYSTERY LAKE | 33,135,462 | (1,400) | 33,134,062 | (340,811) | 32,793,251 |
| PARK WEST | 17,895,308 | (89,800) | 17,805,508 | (13,750) | 17,791,758 |
| PEMBINA TRAILS | 120,468,759 | (1,756,000) | 118,712,759 | (111,584) | 118,601,175 |
| PINE CREEK | 10,995,601 | (32,000) | 10,963,601 | (9,075) | 10,954,526 |
| PORTAGE LA PRAIRIE | 28,642,500 | (242,000) | 28,400,500 | (198,241) | 28,202,259 |
| PRAIRIE ROSE | 21,226,433 | (203,700) | 21,022,733 | (253,325) | 20,769,408 |
| PRAIRIE SPIRIT | 22,699,500 | (142,000) | 22,557,500 | (21,200) | 22,536,300 |
| RED RIVER VALLEY | 20,107,014 | (297,200) | 19,809,814 | (22,248) | 19,787,566 |
| RIVER EAST TRANSCONA | 145,437,300 | (209,400) | 145,227,900 | (572,493) | 144,655,407 |
| ROLLING RIVER | 18,747,320 | (169,000) | 18,578,320 | (15,900) | 18,562,420 |
| SEINE RIVER | 31,341,216 | (629,350) | 30,711,866 | (10,000) | 30,701,866 |
| SEVEN OAKS | 78,667,876 | (1,032,505) | 77,635,371 | (1,121,189) | 76,514,182 |
| SOUTHWEST HORIZON | 16,920,890 | (107,000) | 16,813,890 | (69,363) | 16,744,527 |
| ST. JAMES-ASSINIBOIA | 79,767,012 | (656,929) | 79,110,083 | (706,125) | 78,403,958 |
| SUNRISE | 49,445,802 | (579,668) | 48,866,134 | (1,085,282) | 47,780,852 |
| SWAN VALLEY | 17,170,616 | (2,600) | 17,168,016 | (59,151) | 17,108,865 |
| TURTLE MOUNTAIN | 10,211,321 | (27,000) | 10,184,321 | (145,000) | 10,039,321 |
| TURTLE RIVER | 8,120,919 | (176,800) | 7,944,119 | (9,213) | 7,934,906 |
| WESTERN | 12,374,343 | (154,850) | 12,219,493 | (430,096) | 11,789,397 |
| WINNIPEG | 297,510,700 | (2,170,900) | 295,339,800 | (6,809,400) | 288,530,400 |
| PROVINCE | 1,659,253,221 | (16,267,471) | 1,642,985,750 | (19,183,665) | 1,623,802,085 |
| WHITESHELL | 2,745,591 | (2,700) | 2,742,891 | (5,500) | 2,737,391 |
| WPG. TECHNICAL COLLEGE | 11,157,289 | (2,627,406) | 8,529,883 | (930,709) | 7,599,174 |

(1) Total operating expenditures as reported on the Statement of Revenues and Expenditures in each school division's budget.

(2) Operating fund transfers are payments to other school divisions, organizations and individuals. These are removed to provide more accurate per pupil costs.

(3) As reported on pages 10 and 13 (on a provincial basis).

(4) Expenditures for Adult Learning Centres and Community Education and Services (Functions 300 and 400).

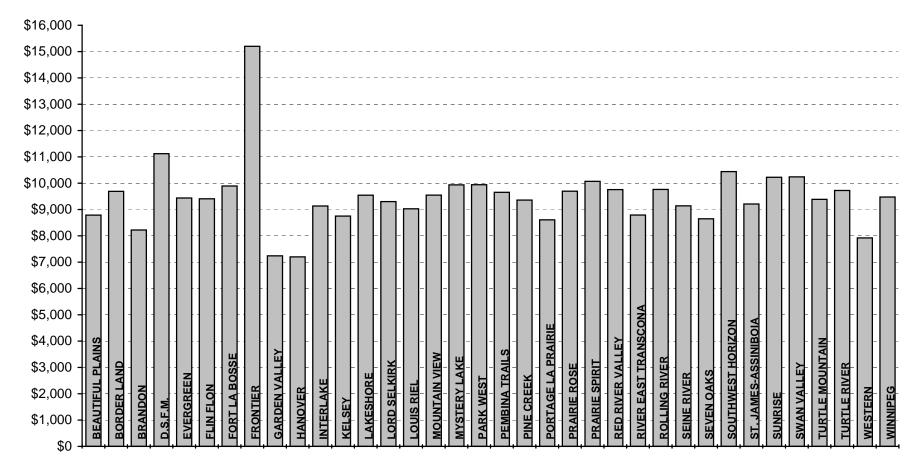
(5) As reported on page 4.

OPERATING FUND EXPENDITURE PER PUPIL

| | 2006/2007 BUD | OGET | 2007/2008 BUD | GET |
|------------------------|------------------|-----------|-----------------------------|-----------|
| | TOTAL | | TOTAL | |
| DIVISION / DISTRICT | EXPENDITURES (1) | PER PUPIL | EXPENDITURES ⁽¹⁾ | PER PUPIL |
| BEAUTIFUL PLAINS | 12,365,660 | 8,358 | 12,575,567 | 8,788 |
| BORDER LAND | 21,902,192 | 9,315 | 23,147,653 | 9,689 |
| BRANDON | 53,426,400 | 7,764 | 55,447,400 | 8,222 |
| D.S.F.M. | 48,622,534 | 11,037 | 52,760,438 | 11,122 |
| EVERGREEN | 14,159,841 | 8,993 | 15,014,778 | 9,437 |
| FLIN FLON | 10,815,122 | 9,031 | 10,790,101 | 9,407 |
| FORT LA BOSSE | 13,277,829 | 9,240 | 13,823,196 | 9,895 |
| FRONTIER | 85,130,105 | 13,959 | 89,826,053 | 15,200 |
| GARDEN VALLEY | 24,346,840 | 7,269 | 25,599,585 | 7,241 |
| HANOVER | 46,664,043 | 6,962 | 49,723,638 | 7,201 |
| INTERLAKE | 26,598,700 | 8,550 | 27,516,900 | 9,134 |
| KELSEY | 13,926,432 | 8,369 | 14,832,038 | 8,750 |
| LAKESHORE | 11,884,595 | 9,065 | 12,379,575 | 9,545 |
| LORD SELKIRK | 39,500,340 | 8,595 | 41,667,585 | 9,302 |
| LOUIS RIEL | 121,557,848 | 8,480 | 127,731,340 | 9,028 |
| MOUNTAIN VIEW | 29,558,696 | 9,016 | 30,763,894 | 9,547 |
| MYSTERY LAKE | 31,506,561 | 9,308 | 32,793,251 | 9,936 |
| PARK WEST | 17,700,055 | 9,243 | 17,791,758 | 9,942 |
| PEMBINA TRAILS | 115,511,321 | 8,995 | 118,601,175 | 9,655 |
| PINE CREEK | 10,660,890 | 8,822 | 10,954,526 | 9,359 |
| PORTAGE LA PRAIRIE | 27,058,193 | 8,092 | 28,202,259 | 8,609 |
| PRAIRIE ROSE | 20,502,763 | 9,405 | 20,769,408 | 9,696 |
| PRAIRIE SPIRIT | 22,422,900 | 9,841 | 22,536,300 | 10,070 |
| RED RIVER VALLEY | 19,751,924 | 9,287 | 19,787,566 | 9,757 |
| RIVER EAST TRANSCONA | 139,313,452 | 8,122 | 144,655,407 | 8,790 |
| ROLLING RIVER | 17,770,465 | 9,193 | 18,562,420 | 9,762 |
| SEINE RIVER | 28,991,174 | 8,548 | 30,701,866 | 9,139 |
| SEVEN OAKS | 73,198,973 | 8,386 | 76,514,182 | 8,648 |
| SOUTHWEST HORIZON | 15,986,630 | 9,587 | 16,744,527 | 10,442 |
| ST. JAMES-ASSINIBOIA | 75,375,447 | 8,572 | 78,403,958 | 9,210 |
| SUNRISE | 45,436,361 | 9,739 | 47,780,852 | 10,226 |
| SWAN VALLEY | 16,597,232 | 9,856 | 17,108,865 | 10,239 |
| TURTLE MOUNTAIN | 9,682,325 | 8,858 | 10,039,321 | 9,387 |
| TURTLE RIVER | 7,583,437 | 9,581 | 7,934,906 | 9,724 |
| WESTERN | 11,203,157 | 7,721 | 11,789,397 | 7,922 |
| WINNIPEG | 279,177,600 | 9,057 | 288,530,400 | 9,474 |
| PROVINCE | 1,559,168,037 | 8,898 | 1,623,802,085 | 9,401 |
| WHITESHELL | 2,552,080 | 11,179 | 2,737,391 | 11,980 |
| WPG. TECHNICAL COLLEGE | 7,220,782 | 11,058 | 7,599,174 | 10,974 |

⁽¹⁾ Operating fund transfers (i.e. payments to other school divisions, organizations and individuals) are excluded to provide more accurate per pupil costs. Also excluded are expenditures on educational services not provided to K-12 pupils: Function 300 (Adult Learning Centres) and Function 400 (Community Education and Services).

2007/08 OPERATING FUND EXPENDITURE PER PUPIL



SCHOOL DIVISIONS

FRAME STUDENT STATISTICS ESTIMATE SEPTEMBER 30, 2007

| PAGE | 1 (| OF | 2 |
|------|-----|----------|---|
| | | <u> </u> | - |

| | | | REG | ULAR INSTRUC | TION | | |
|------------------------|-----------|-------------|-----------|--------------|----------|---------------------|-----------|
| | S | INGLE TRACK | 1) | | DUAL T | RACK ⁽²⁾ | |
| | ENGLISH | | FRENCH | ENGLISH | | FRENCH | OTHER |
| DIVISION / DISTRICT | LANGUAGE | FRANÇAIS | IMMERSION | LANGUAGE | FRANÇAIS | IMMERSION | BILINGUAL |
| BEAUTIFUL PLAINS | 1,400.0 | | | | | | |
| BORDER LAND | 2,295.0 | | 16.0 | | | | |
| BRANDON | 5,033.1 | | | 672.3 | | 424.7 | |
| D.S.F.M. | | 4,642.0 | | | | | |
| EVERGREEN | 1,591.0 | | | | | | |
| FLIN FLON | 689.0 | | | 341.0 | | 100.0 | |
| FORT LA BOSSE | 1,367.0 | | | | | | |
| FRONTIER | 5,909.6 | | | | | | |
| GARDEN VALLEY | 3,325.5 | | | | | | |
| HANOVER | 6,506.5 | | | | | | |
| INTERLAKE | 2,967.5 | | | | | | |
| KELSEY | 854.0 | | | 592.5 | | 151.5 | |
| LAKESHORE | 1,263.0 | | | | | | |
| LORD SELKIRK | 3,131.5 | | 249.0 | 573.5 | | 78.0 | 73.5 |
| LOUIS RIEL | 10,126.5 | 269.0 | 3,391.5 | | | | |
| MOUNTAIN VIEW | 2,538.3 | | 118.5 | 226.0 | | 40.0 | 108.0 |
| MYSTERY LAKE | 2,536.9 | | | 219.0 | | 270.0 | |
| PARK WEST | 1,789.5 | | | | | | |
| PEMBINA TRAILS | 7,844.0 | | 1,347.0 | 2,271.0 | | 757.5 | |
| PINE CREEK | 1,170.5 | | | | | | |
| PORTAGE LA PRAIRIE | 2,430.0 | | | 449.0 | | 193.0 | |
| PRAIRIE ROSE | 1,827.0 | | 108.0 | 127.0 | | 80.0 | |
| PRAIRIE SPIRIT | 1,869.5 | | | 150.0 | 130.0 | 79.5 | |
| RED RIVER VALLEY | 1,666.0 | | 193.0 | 51.5 | 78.5 | | |
| RIVER EAST TRANSCONA | 9,391.5 | | 1,065.5 | 2,991.0 | | 1,335.0 | 493.5 |
| ROLLING RIVER | 1,876.1 | | | | | | |
| SEINE RIVER | 1,595.6 | | 593.0 | 772.0 | | 399.0 | |
| SEVEN OAKS | 4,693.0 | | 202.0 | 2,811.0 | | 839.0 | 162.0 |
| SOUTHWEST HORIZON | 1,603.5 | | | | | | |
| ST. JAMES-ASSINIBOIA | 5,666.0 | | 658.5 | 884.0 | | 554.0 | |
| SUNRISE | 3,170.0 | | | 950.0 | | 455.5 | 69.0 |
| SWAN VALLEY | 1,260.0 | | | 194.3 | | 72.7 | |
| TURTLE MOUNTAIN | 1,069.5 | | | | | | |
| TURTLE RIVER | 766.0 | 50.0 | | | | | |
| WESTERN | 689.2 | | | 646.0 | | 127.0 | |
| WINNIPEG | 22,166.5 | | 893.5 | 3,486.5 | | 1,787.0 | 256.5 |
| PROVINCE | 124,077.8 | 4,961.0 | 8,835.5 | 18,407.6 | 208.5 | 7,743.4 | 1,162.5 |
| WHITESHELL | 228.5 | | | | | | |
| WPG. TECHNICAL COLLEGE | 37.3 | | | | | | |

(1) 90% or more of Regular Instruction enrolment is in one language program.

(2) No one language program comprises 90% or more of Regular Instruction enrolment.

FRAME STUDENT STATISTICS ESTIMATE SEPTEMBER 30, 2007

| | | | STUDENT SUPPORT | |
|------------------------|--------------|-----------|-----------------|-------------|
| | REGULAR IN | STRUCTION | SERVICES | TOTAL |
| | SENIOR YEARS | | SPECIAL | K-12 F.T.E. |
| DIVISION / DISTRICT | TECHNOLOGY | TOTAL | PLACEMENT | ENROLMENT |
| BEAUTIFUL PLAINS | | 1,400.0 | 31.0 | 1,431.0 |
| BORDER LAND | 78.0 | 2,389.0 | 01.0 | 2,389.0 |
| BRANDON | 394.4 | 6,524.5 | 219.0 | 6,743.5 |
| D.S.F.M. | | 4,642.0 | 102.0 | 4,744.0 |
| EVERGREEN | | 1,591.0 | 102.0 | 1,591.0 |
| FLIN FLON | 12.0 | 1,142.0 | 5.0 | 1,147.0 |
| FORT LA BOSSE | 30.0 | 1,397.0 | 010 | 1,397.0 |
| FRONTIER | | 5,909.6 | | 5,909.6 |
| GARDEN VALLEY | 115.0 | 3,440.5 | 95.0 | 3,535.5 |
| HANOVER | 360.0 | 6,866.5 | 39.0 | 6,905.5 |
| INTERLAKE | | 2,967.5 | 45.0 | 3,012.5 |
| KELSEY | | 1,598.0 | 97.0 | 1,695.0 |
| LAKESHORE | 34.0 | 1,297.0 | | 1,297.0 |
| LORD SELKIRK | 349.0 | 4,454.5 | 25.0 | 4,479.5 |
| LOUIS RIEL | 182.0 | 13,969.0 | 179.0 | 14,148.0 |
| MOUNTAIN VIEW | 172.7 | 3,203.5 | 19.0 | 3,222.5 |
| MYSTERY LAKE | 172.1 | 3,198.0 | 102.5 | 3,300.5 |
| PARK WEST | | 1,789.5 | | 1,789.5 |
| PEMBINA TRAILS | | 12,219.5 | 64.0 | 12,283.5 |
| PINE CREEK | | 1,170.5 | | 1,170.5 |
| PORTAGE LA PRAIRIE | 75.0 | 3,147.0 | 129.0 | 3,276.0 |
| PRAIRIE ROSE | | 2,142.0 | | 2,142.0 |
| PRAIRIE SPIRIT | 9.0 | 2,238.0 | | 2,238.0 |
| RED RIVER VALLEY | 30.0 | 2,019.0 | 9.0 | 2,028.0 |
| RIVER EAST TRANSCONA | 1,008.0 | 16,284.5 | 173.0 | 16,457.5 |
| ROLLING RIVER | 17.1 | 1,893.2 | 8.3 | 1,901.5 |
| SEINE RIVER | | 3,359.6 | | 3,359.6 |
| SEVEN OAKS | 124.0 | 8,831.0 | 17.0 | 8,848.0 |
| SOUTHWEST HORIZON | | 1,603.5 | | 1,603.5 |
| ST. JAMES-ASSINIBOIA | 616.4 | 8,378.9 | 134.0 | 8,512.9 |
| SUNRISE | | 4,644.5 | 28.0 | 4,672.5 |
| SWAN VALLEY | 144.0 | 1,671.0 | | 1,671.0 |
| TURTLE MOUNTAIN | | 1,069.5 | | 1,069.5 |
| TURTLE RIVER | | 816.0 | | 816.0 |
| WESTERN | 20.0 | 1,482.2 | 6.0 | 1,488.2 |
| WINNIPEG | 623.5 | 29,213.5 | 1,242.0 | 30,455.5 |
| PROVINCE | 4,566.2 | 169,962.5 | 2,768.8 | 172,731.3 |
| WHITESHELL | | 228.5 | | 228.5 |
| WPG. TECHNICAL COLLEGE | 655.2 | 692.5 | | 692.5 |

ENROLMENTS - HEADCOUNT, FRAME AND ELIGIBLE ACTUAL AND ESTIMATES AS OF SEPTEMBER 30

| | | HEADCOUNT ⁽¹⁾ | | FRAME (2) | ELIGIBLE ⁽³⁾ | ELIGIBLE ⁽³⁾ |
|------------------------|-----------|--------------------------|-----------|---------------|-------------------------|-------------------------|
| | | ACTUAL | | ESTIMATE | ACTUAL | ACTUAL |
| | | SEP. 30, 2006 | | SEP. 30, 2007 | SEP. 30, 2006 | SEP. 30, 2005 |
| | N-12 | NURSERY | K-12 | K-12 F.T.E. | K-12 | K-12 |
| DIVISION / DISTRICT | ENROLMENT | ENROLMENT | ENROLMENT | ENROLMENT | ENROLMENT | ENROLMENT |
| BEAUTIFUL PLAINS | 1,507 | | 1,507 | 1,431.0 | 1,453.6 | 1,498.3 |
| BORDER LAND | 2,472 | | 2,472 | 2,389.0 | 2,279.4 | 2,247.4 |
| BRANDON | 6,972 | | 6,972 | 6,743.5 | 6,672.6 | 6,856.6 |
| D.S.F.M. | 4,681 | | 4,681 | 4,744.0 | 4,460.7 | 4,367.6 |
| EVERGREEN | 1,678 | | 1,678 | 1,591.0 | 1,588.7 | 1,583.3 |
| FLIN FLON | 1,148 | | 1,148 | 1,147.0 | 1,070.0 | 1,133.6 |
| FORT LA BOSSE | 1,480 | | 1,480 | 1,397.0 | 1,366.8 | 1,398.1 |
| FRONTIER | 6,330 | 379 | 5,951 | 5,909.6 | 2,566.2 | 2,679.1 |
| GARDEN VALLEY | 3,535 | | 3,535 | 3,535.5 | 3,403.2 | 3,217.1 |
| HANOVER | 7,059 | | 7,059 | 6,905.5 | 6,783.9 | 6,643.4 |
| INTERLAKE | 3,221 | | 3,221 | 3,012.5 | 3,107.9 | 3,224.5 |
| KELSEY | 1,698 | | 1,698 | 1,695.0 | 1,614.7 | 1,653.0 |
| LAKESHORE | 1,337 | | 1,337 | 1,297.0 | 1,214.7 | 1,259.2 |
| LORD SELKIRK | 4,686 | | 4,686 | 4,479.5 | 4,463.8 | 4,522.2 |
| LOUIS RIEL | 14,913 | | 14,913 | 14,148.0 | 14,352.6 | 14,598.2 |
| MOUNTAIN VIEW | 3,296 | | 3,296 | 3,222.5 | 3,086.8 | 3,162.7 |
| MYSTERY LAKE | 3,430 | | 3,430 | 3,300.5 | 3,230.9 | 3,340.8 |
| PARK WEST | 1,950 | | 1,950 | 1,789.5 | 1,774.0 | 1,810.6 |
| PEMBINA TRAILS | 13,054 | | 13,054 | 12,283.5 | 12,497.7 | 12,779.6 |
| PINE CREEK | 1,232 | | 1,232 | 1,170.5 | 1,196.3 | 1,230.5 |
| PORTAGE LA PRAIRIE | 3,454 | | 3,454 | 3,276.0 | 3,187.8 | 3,245.0 |
| PRAIRIE ROSE | 2,256 | | 2,256 | 2,142.0 | 2,158.4 | 2,196.6 |
| PRAIRIE SPIRIT | 2,387 | | 2,387 | 2,238.0 | 2,265.2 | 2,348.4 |
| RED RIVER VALLEY | 2,095 | | 2,095 | 2,028.0 | 2,021.0 | 2,121.8 |
| RIVER EAST TRANSCONA | 17,323 | | 17,323 | 16,457.5 | 16,603.8 | 16,990.5 |
| ROLLING RIVER | 2,000 | | 2,000 | 1,901.5 | 1,830.6 | 1,857.6 |
| SEINE RIVER | 3,496 | | 3,496 | 3,359.6 | 3,359.6 | 3,375.5 |
| SEVEN OAKS | 9,049 | | 9,049 | 8,848.0 | 8,685.2 | 8,592.7 |
| SOUTHWEST HORIZON | 1,708 | | 1,708 | 1,603.5 | 1,657.0 | 1,729.2 |
| ST. JAMES-ASSINIBOIA | 9,036 | | 9,036 | 8,512.9 | 8,616.3 | 8,790.9 |
| SUNRISE | 4,844 | | 4,844 | 4,672.5 | 4,618.8 | |
| SWAN VALLEY | 1,788 | | 1,788 | 1,671.0 | 1,668.1 | 1,692.3 |
| TURTLE MOUNTAIN | 1,124 | | 1,124 | 1,069.5 | 1,089.5 | 1,118.7 |
| TURTLE RIVER | 851 | | 851 | 816.0 | 792.6 | 769.0 |
| WESTERN | 1,545 | | 1,545 | 1,488.2 | 1,478.2 | 1,464.1 |
| WINNIPEG | 33,316 | 1,763 | 31,553 | 30,455.5 | 29,796.9 | 30,101.6 |
| PROVINCE | 181,951 | 2,142 | 179,809 | 172,731.3 | 168,013.5 | 170,246.5 |
| WHITESHELL | 234 | | 234 | 228.5 | 228.5 | 228.3 |
| WPG. TECHNICAL COLLEGE | | | | 692.5 | | |

⁽¹⁾ Pupils taught in schools, whether or not they are counted for grant purposes.

⁽²⁾ The total number of pupils enrolled in schools adjusted for full time equivalence (F.T.E.). Full time equivalent means pupils are counted on the basis of time attending school - eg. Kindergarten as 1/2. This total is the same as reported on page 7.

⁽³⁾ Provincially supported pupils (actual September 30, 2006 for 2007/08 and actual September 30, 2005 for 2006/07).

PUPIL / TEACHER RATIOS ESTIMATE SEPTEMBER 30, 2007

| | FRAME PUPIL / T | EACHER RATIOS |
|------------------------|-----------------|---------------|
| | REGULAR | |
| DIVISION / DISTRICT | INSTRUCTION (1) | EDUCATOR (2) |
| BEAUTIFUL PLAINS | 16.9 | 14.4 |
| BORDER LAND | 17.3 | 14.0 |
| BRANDON | 18.7 | 14.7 |
| D.S.F.M. | 16.2 | 13.1 |
| EVERGREEN | 18.1 | 14.5 |
| FLIN FLON | 18.3 | 15.1 |
| FORT LA BOSSE | 17.1 | 14.1 |
| FRONTIER | 15.8 | 12.6 |
| GARDEN VALLEY | 17.1 | 14.7 |
| HANOVER | 19.7 | 16.9 |
| INTERLAKE | 18.1 | 14.1 |
| KELSEY | 17.7 | 14.7 |
| LAKESHORE | 17.3 | 13.8 |
| LORD SELKIRK | 17.5 | 14.2 |
| LOUIS RIEL | 19.1 | 14.6 |
| MOUNTAIN VIEW | 16.1 | 13.2 |
| MYSTERY LAKE | 14.9 | 11.7 |
| PARK WEST | 16.6 | 13.7 |
| PEMBINA TRAILS | 17.0 | 13.7 |
| PINE CREEK | 17.1 | 14.3 |
| PORTAGE LA PRAIRIE | 17.4 | 14.2 |
| PRAIRIE ROSE | 16.4 | 13.8 |
| PRAIRIE SPIRIT | 16.2 | 13.5 |
| RED RIVER VALLEY | 18.2 | 14.3 |
| RIVER EAST TRANSCONA | 17.4 | 14.0 |
| ROLLING RIVER | 16.7 | 13.8 |
| SEINE RIVER | 18.5 | 14.4 |
| SEVEN OAKS | 18.0 | 15.2 |
| SOUTHWEST HORIZON | 15.7 | 13.5 |
| ST. JAMES-ASSINIBOIA | 17.2 | 13.8 |
| SUNRISE | 17.3 | 13.6 |
| SWAN VALLEY | 16.7 | 13.8 |
| TURTLE MOUNTAIN | 15.0 | 12.9 |
| TURTLE RIVER | 18.4 | 14.9 |
| WESTERN | 19.2 | 16.0 |
| WINNIPEG | 17.9 | 13.8 |
| PROVINCE | 17.5 | 14.0 |
| WHITESHELL | 12.3 | 10.1 |
| WPG. TECHNICAL COLLEGE | 20.2 | 19.1 |

⁽¹⁾ Based on object code 330 instructional-teaching personnel and F.T.E. students in Function 100. Included are teachers in physical education, music, ESL, etc. in addition to regular classroom teachers. School-based administrative personnel are excluded.

⁽²⁾ Based on total instructional-teaching (excluding Community Education and Adult Learning Centres) as well as school-based administrative staff - eg. department heads, coordinators, principals and vice-principals - and K-12 F.T.E. enrolment. Division administrators (Function 500) are excluded. While this definition is consistent with Statistics Canada's, the provincial ratio may not agree exactly due to different data sources.

OPERATING FUND 2007/2008 BUDGET

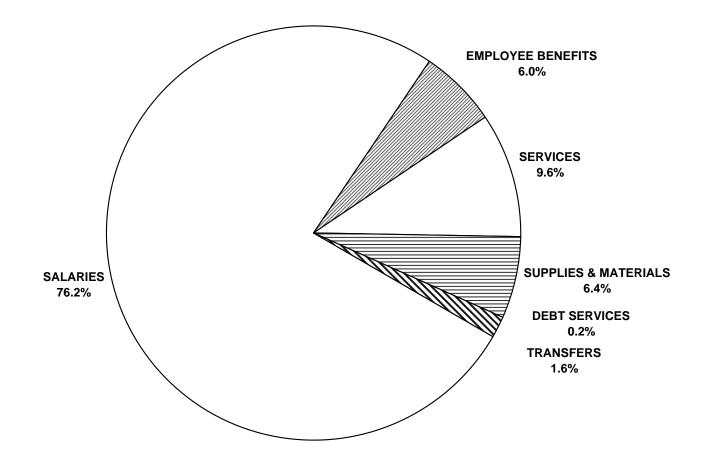
CONSOLIDATED EXPENDITURES BY FUNCTION AND OBJECT

| | | | OB | JECT | | | |
|---|---------------|------------|-------------|--------------|-----------|---------------------------|---------------|
| | | EMPLOYEE | | SUPPLIES AND | DEBT | | |
| FUNCTION | SALARIES | BENEFITS | SERVICES | MATERIALS | SERVICES | TRANSFERS | TOTALS |
| 100 REGULAR INSTRUCTION | 793,664,934 | 48,092,163 | 21,679,299 | 59,495,291 | | | 922,931,687 |
| 200 STUDENT SUPPORT SERVICES | 254,217,406 | 23,453,698 | 8,505,709 | 4,237,363 | | | 290,414,176 |
| 300 ADULT LEARNING CENTRES | 4,386,025 | 317,113 | 673,970 | 282,699 | | 82,136 (1) | 5,741,943 |
| 400 COMMUNITY EDUCATION & SERVICES | 10,340,867 | 842,405 | 1,268,438 | 990,012 | | | 13,441,722 |
| 500 DIVISIONAL ADMINISTRATION | 36,956,429 | 5,015,089 | 12,807,567 | 2,881,519 | | (39,485) (1) | 57,621,119 |
| 600 INSTRUCTIONAL AND PUPIL SUPPORT SERVICES | 38,793,851 | 3,514,207 | 10,896,691 | 6,497,272 | | | 59,702,021 |
| 700 TRANSPORTATION OF PUPILS | 30,293,034 | 4,253,609 | 19,808,126 | 13,070,313 | | | 67,425,082 |
| 800 OPERATIONS AND MAINTENANCE | 83,835,258 | 12,764,215 | 82,555,381 | 17,506,219 | | (42,651) (2) | 196,618,422 |
| 900 FISCAL | | | | | 2,519,785 | 26,569,793 ⁽³⁾ | 29,089,578 |
| 1 | I I | | | I | | I I | |
| TOTALS | 1,252,487,804 | 98,252,499 | 158,195,181 | 104,960,688 | 2,519,785 | 26,569,793 | 1,642,985,750 |

(1) Reallocation of administration costs associated with Adult Learning Centre operations from Function 500 to Function 300.(2) Reallocation of school building costs associated with Adult Learning Centre operations to Function 300

(3) Health and Education Support Levy.

2007/08 OPERATING FUND EXPENDITURE BY OBJECT



- 12 -

CONSOLIDATED EXPENDITURES BY 2ND LEVEL OBJECT AS A PERCENTAGE OF TOTAL OPERATING FUND EXPENDITURES

| ł | | | | | FUNCTIO | N | | | | |
|---------------------------------------|--------------------|------|------------------------|------|------------|-----|---------------------|-----|-------------------------|-----|
| | REGULA INSTRUCT | | STUDENT SUP SERVICE | - | ADULT LEAR | - | COMMUNI EDUCATIO | | DIVISIONA ADMINISTRA | |
| OBJECT | AMOUNT | % | AMOUNT | % | AMOUNT | % | AMOUNT | % | AMOUNT | % |
| SALARIES | | | | | | | | | | |
| TRUSTEES REMUNERATION | | | | | | | | | 3,355,827 | |
| EXECUTIVE MANAGERIAL, & SUPERVISORY | 66,772,097 | 4.1 | 5,935,925 | 0.4 | 560,284 | 0.0 | 637,665 | 0.0 | 16,275,228 | 1.0 |
| INSTRUCTIONAL - TEACHING | 665,307,170 | 40.5 | 106,267,929 | 6.5 | 3,219,417 | 0.2 | 6,635,575 | 0.4 | | |
| INSTRUCTIONAL - OTHER | 20,371,658 | 1.2 | 116,582,778 | 7.1 | 223,932 | 0.0 | 1,610,659 | 0.1 | | |
| TECHNICAL, SPECIALIZED AND SERVICE | 3,242,906 | 0.2 | 1,012,455 | 0.1 | 176,082 | 0.0 | 592,606 | 0.0 | 3,733,093 | 0.2 |
| SECRETARIAL, CLERICAL AND OTHER | 30,022,961 | 1.8 | 2,380,890 | 0.1 | 202,769 | 0.0 | 679,691 | 0.0 | 12,616,795 | 0.8 |
| CLINICIAN | | | 22,018,189 | 1.3 | | | 156,071 | | | |
| INFORMATION TECHNOLOGY | 7,948,142 | 0.5 | 19,240 | 0.0 | 3,541 | 0.0 | 28,600 | 0.0 | 975,486 | 0.1 |
| TOTAL SALARIES | 793,664,934 | 48.3 | 254,217,406 | 15.5 | 4,386,025 | 0.3 | 10,340,867 | 0.6 | 36,956,429 | 2.2 |
| EMPLOYEE BENEFITS AND ALLOWANCES | 48,092,163 | 2.9 | 23,453,698 | 1.4 | 317,113 | 0.0 | 842,405 | 0.1 | 5,015,089 | 0.3 |
| SERVICES | | | | | | | | | | |
| PROFESSIONAL, TECHNICAL & SPECIALIZED | 3,857,241 | 0.2 | 5,771,552 | 0.4 | 41,940 | 0.0 | 851,496 | 0.1 | 2,800,646 | 0.2 |
| COMMUNICATIONS | 3,703,758 | 0.2 | 284,576 | 0.0 | 42,209 | 0.0 | 38,465 | 0.0 | 1,255,825 | 0.1 |
| UTILITY SERVICES | | | | | 29,783 | 0.0 | | | | |
| TRAVEL AND MEETINGS | 1,651,719 | 0.1 | 1,671,102 | 0.1 | 98,452 | 0.0 | 95,058 | 0.0 | 2,171,424 | 0.1 |
| TRANSPORTATION OF PUPILS | | | | | | | | | | |
| TUITION | 342,650 | 0.0 | 200,500 | 0.0 | | | | | | |
| PRINTING AND BINDING | 572,898 | 0.0 | 41,903 | 0.0 | | | 110,939 | 0.0 | 335,913 | 0.0 |
| INSURANCE AND BOND PREMIUMS | | | | | 1,345 | 0.0 | | | 1,177,963 | 0.1 |
| MAINTENANCE AND REPAIR SERVICES | 3,088,403 | 0.2 | 25,901 | 0.0 | 56,068 | 0.0 | 6,003 | 0.0 | 153,274 | 0.0 |
| RENTALS | 2,771,130 | 0.2 | 161,247 | 0.0 | 339,900 | 0.0 | 31,600 | 0.0 | 517,796 | 0.0 |
| TAXES | | | | | 2,400 | 0.0 | | | | |
| ADVERTISING | 258,175 | 0.0 | 25,130 | 0.0 | 6,400 | 0.0 | 85,430 | 0.0 | 473,205 | 0.0 |
| DUES AND FEES | 545,285 | 0.0 | 66,419 | 0.0 | 175 | 0.0 | 300 | 0.0 | 1,907,268 | 0.1 |
| PROFESSIONAL AND STAFF DEVELOPMENT | 774,191 | 0.0 | 242,915 | 0.0 | 22,519 | 0.0 | 43,247 | 0.0 | 1,040,236 | 0.1 |
| INFORMATION TECHNOLOGY SERVICES | 4,113,849 | 0.3 | 14,464 | 0.0 | 32,779 | 0.0 | 5,900 | 0.0 | 974,017 | 0.1 |
| TOTAL SERVICES | 21,679,299 | 1.3 | 8,505,709 | 0.5 | 673,970 | 0.0 | 1,268,438 | 0.1 | 12,807,567 | 0.8 |
| SUPPLIES AND EQUIPMENT | | | | | | | | | | |
| SUPPLIES | 25,814,175 | 1.6 | 2,792,870 | 0.2 | 73,626 | 0.0 | 739,821 | 0.0 | 1,557,772 | 0.1 |
| CURRICULAR AND MEDIA MATERIALS | 10,846,579 | 0.7 | 577,165 | 0.0 | 77,400 | 0.0 | 149,742 | 0.0 | 124,273 | 0.0 |
| MINOR EQUIPMENT | 8,933,967 | 0.5 | 402,662 | 0.0 | 45,170 | 0.0 | 43,609 | 0.0 | 294,914 | 0.0 |
| INFORMATION TECHNOLOGY EQUIPMENT | 13,900,570 | 0.8 | 464,666 | 0.0 | 86,503 | 0.0 | 56,840 | 0.0 | 904,560 | 0.1 |
| TOTAL SUPPLIES AND EQUIPMENT | 59,495,291 | 3.6 | 4,237,363 | 0.3 | 282,699 | 0.0 | 990,012 | 0.1 | 2,881,519 | 0.2 |
| TRANSFERS | | | | | | T | | T | | |
| RECHARGE ⁽¹⁾ | | | | | 82,136 | | | | (39,485) | |
| TOTAL TRANSFERS | | | | | 82,136 | | | | (39,485) | |
| PROVINCE | 922,931,687 | 56.2 | 290,414,176 | 17.7 | 5,741,943 | 0.3 | 13,441,722 | 0.8 | 57,621,119 | 3.5 |

(1) Reallocation of administration costs associated with Adult Learning Centre operations from Function 500 to Function 300.

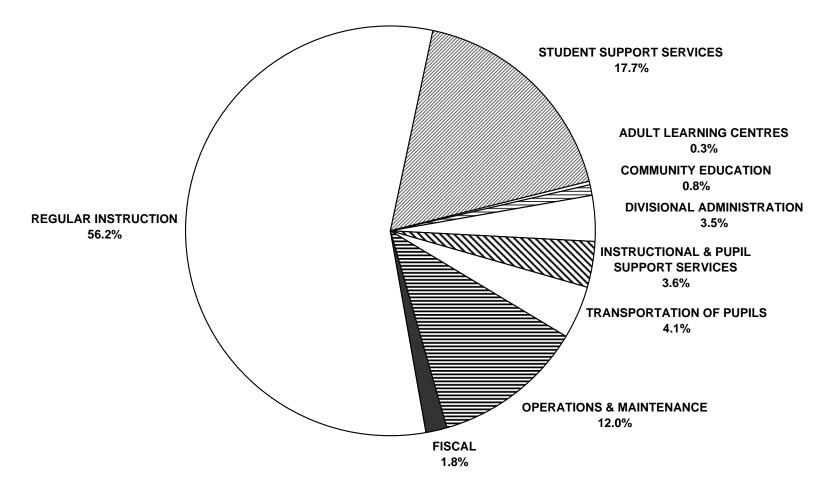
CONSOLIDATED EXPENDITURES BY 2ND LEVEL OBJECT AS A PERCENTAGE OF TOTAL OPERATING FUND EXPENDITURES

| | | FUNCTION | | | | | | | | |
|---------------------------------------|-----------------|----------|------------|------|-------------|------|------------|-----|---------------|-------|
| | INSTRUCTIONAL & | PUPIL | TRANSPORTA | TION | OPERATIONS | AND | | | | |
| 00/507 | SUPPORT SERVIC | | OF PUPILS | | MAINTENAN | | FISCA | | TOTAL | 0/ |
| OBJECT | AMOUNT | % | AMOUNT | % | AMOUNT | % | AMOUNT | % | AMOUNT | % |
| SALARIES | | | | | | | | | | |
| TRUSTEES REMUNERATION | | | | | | | | | 3,355,827 | 0.2 |
| EXECUTIVE MANAGERIAL, & SUPERVISORY | 2,477,441 | 0.2 | 1,853,909 | 0.1 | 3,258,268 | 0.2 | | | 97,770,817 | 6.0 |
| INSTRUCTIONAL - TEACHING | 19,669,098 | 1.2 | | | | | | | 801,099,189 | 48.8 |
| INSTRUCTIONAL - OTHER | 9,158,697 | 0.6 | 211,870 | 0.0 | | | | | 148,159,594 | 9.0 |
| TECHNICAL, SPECIALIZED AND SERVICE | 4,716,077 | 0.3 | 27,232,684 | 1.7 | 79,271,595 | 4.8 | | | 119,977,498 | 7.3 |
| SECRETARIAL, CLERICAL AND OTHER | 2,430,653 | 0.1 | 994,571 | 0.1 | 1,248,627 | 0.1 | | | 50,576,957 | 3.1 |
| CLINICIAN | | | | | | | | | 22,174,260 | 1.3 |
| INFORMATION TECHNOLOGY | 341,885 | 0.0 | | | 56,768 | 0.0 | | | 9,373,662 | 0.6 |
| TOTAL SALARIES | 38,793,851 | 2.4 | 30,293,034 | 1.8 | 83,835,258 | 5.1 | | | 1,252,487,804 | 76.2 |
| EMPLOYEE BENEFITS AND ALLOWANCES | 3,514,207 | 0.2 | 4,253,609 | 0.3 | 12,764,215 | 0.8 | | | 98,252,499 | 6.0 |
| SERVICES | | | | | | | | | | |
| PROFESSIONAL, TECHNICAL & SPECIALIZED | 1,836,753 | 0.1 | 153,300 | 0.0 | 4,168,662 | 0.3 | | | 19,481,590 | 1.2 |
| COMMUNICATIONS | 108,590 | 0.0 | 266,130 | 0.0 | 718,399 | 0.0 | | | 6,417,952 | 0.4 |
| UTILITY SERVICES | | | | | 44,190,063 | 2.7 | | | 44,219,846 | 2.7 |
| TRAVEL AND MEETINGS | 777,579 | 0.0 | 773,085 | 0.0 | 686,844 | 0.0 | | | 7,925,263 | 0.5 |
| TRANSPORTATION OF PUPILS | | | 15,650,238 | 1.0 | | | | | 15,650,238 | 1.0 |
| TUITION | | | | | | | | | 543,150 | 0.0 |
| PRINTING AND BINDING | 58,018 | 0.0 | | | | | | | 1,119,671 | 0.1 |
| INSURANCE AND BOND PREMIUMS | 41,225 | 0.0 | 1,023,611 | 0.1 | 5,611,593 | 0.3 | | | 7,855,737 | 0.5 |
| MAINTENANCE AND REPAIR SERVICES | 170,695 | 0.0 | 1,174,100 | 0.1 | 19,908,658 | 1.2 | | | 24,583,102 | 1.5 |
| RENTALS | 88,759 | 0.0 | 436,382 | 0.0 | 2,353,354 | 0.1 | | | 6,700,168 | 0.4 |
| TAXES | , | | | | 4,437,570 | 0.3 | | | 4,439,970 | 0.3 |
| ADVERTISING | 200 | 0.0 | 23,250 | 0.0 | 52,300 | 0.0 | | | 924,090 | 0.1 |
| DUES AND FEES | 102,026 | 0.0 | 39,665 | 0.0 | 42,250 | 0.0 | | | 2,703,388 | 0.2 |
| PROFESSIONAL AND STAFF DEVELOPMENT | 7,434,144 | 0.5 | 203,985 | 0.0 | 303,615 | 0.0 | | | 10,064,852 | 0.6 |
| INFORMATION TECHNOLOGY SERVICES | 278,702 | 0.0 | 64,380 | 0.0 | 82,073 | 0.0 | | | 5,566,164 | 0.3 |
| TOTAL SERVICES | 10,896,691 | 0.7 | 19,808,126 | 1.2 | 82,555,381 | 5.0 | | | 158,195,181 | 9.6 |
| SUPPLIES AND EQUIPMENT | , , | | , , | | , , | | | | , , | |
| SUPPLIES | 3,000,335 | 0.2 | 12,739,263 | 0.8 | 15,149,312 | 0.9 | | | 61,867,174 | 3.8 |
| CURRICULAR AND MEDIA MATERIALS | 2,886,141 | 0.2 | 12,300 | 0.0 | 12,150 | 0.0 | | | 14,685,750 | 0.9 |
| MINOR EQUIPMENT | 180,177 | 0.0 | 266,350 | 0.0 | 2,271,107 | 0.1 | | | 12,437,956 | 0.8 |
| INFORMATION TECHNOLOGY EQUIPMENT | 430,619 | 0.0 | 52,400 | 0.0 | 73,650 | 0.0 | | | 15,969,808 | 1.0 |
| TOTAL SUPPLIES AND EQUIPMENT | 6,497,272 | 0.4 | 13,070,313 | 0.8 | 17,506,219 | 1.1 | | | 104,960,688 | 6.4 |
| TRANSFERS | | | | | | | | | | |
| RECHARGE ⁽¹⁾ | | | | | (42,651) | | | | | |
| DEBT SERVICES | | | | | | | 2,519,785 | 0.2 | 2,519,785 | 0.2 |
| OTHER GOVERNMENT AUTHORITIES | | | | | | | 26,569,793 | 1.6 | 26,569,793 | 1.6 |
| TOTAL TRANSFERS | | | | | (42,651) | | 29,089,578 | 1.8 | 29,089,578 | 1.8 |
| PROVINCE | 59,702,021 | 3.6 | 67,425,082 | 4.1 | 196,618,422 | 12.0 | 29,089,578 | 1.8 | 1,642,985,750 | 100.0 |
| FROVINCE | 59,702,021 | 3.0 | 07,425,002 | 4.1 | 190,010,422 | 12.0 | 23,003,070 | 1.0 | 1,042,905,750 | 100.0 |

(1) Reallocation of school building costs associated with Adult Learning Centre operations to Function 300

- 13 -

2007/08 OPERATING FUND EXPENDITURE BY FUNCTION



| | PAGE 1 |
|--|--------|
| | |
| | |

OF 3

| | | | | | | | ADULT LEARN | |
|------------------------|-------------|---------|-------|--------------|----------|--------|-------------|-----|
| | REGULAR IN | ISTRUCT | | STUDENT SUPP | PORT SEF | RVICES | CENTRES | |
| | | | PER | | | PER | | |
| DIVISION / DISTRICT | AMOUNT | % | PUPIL | AMOUNT | % | PUPIL | AMOUNT | % |
| BEAUTIFUL PLAINS | 7,503,809 | 59.6 | 5,360 | 1,708,145 | 13.6 | 1,194 | | |
| BORDER LAND | 13,075,125 | 55.3 | 5,473 | 3,679,323 | 15.6 | 1,540 | 454,615 | 1.9 |
| BRANDON | 32,573,700 | 58.6 | 4,993 | 10,911,200 | 19.6 | 1,618 | | |
| D.S.F.M. | 29,016,970 | 54.8 | 6,251 | 7,347,440 | 13.9 | 1,549 | | |
| EVERGREEN | 8,413,383 | 55.2 | 5,288 | 2,391,550 | 15.7 | 1,503 | | |
| FLIN FLON | 6,044,244 | 55.5 | 5,293 | 1,659,298 | 15.2 | 1,447 | 85,000 | 0.8 |
| FORT LA BOSSE | 7,794,512 | 55.9 | 5,579 | 1,802,515 | 12.9 | 1,290 | | |
| FRONTIER | 38,623,698 | 41.6 | 6,536 | 16,418,173 | 17.7 | 2,778 | 1,638,947 | 1.8 |
| GARDEN VALLEY | 16,106,700 | 62.8 | 4,681 | 4,363,350 | 17.0 | 1,234 | | |
| HANOVER | 30,165,763 | 60.5 | 4,393 | 6,887,184 | 13.8 | 997 | | |
| INTERLAKE | 15,476,500 | 56.0 | 5,215 | 4,368,000 | 15.8 | 1,450 | | |
| KELSEY | 8,161,040 | 53.3 | 5,107 | 2,937,446 | 19.2 | 1,733 | 422,500 | 2.8 |
| LAKESHORE | 6,859,363 | 53.7 | 5,289 | 2,092,625 | 16.4 | 1,613 | 205,000 | 1.6 |
| LORD SELKIRK | 24,766,285 | 58.6 | 5,560 | 6,726,800 | 15.9 | 1,502 | 309,915 | 0.7 |
| LOUIS RIEL | 71,824,347 | 55.9 | 5,142 | 24,987,570 | 19.4 | 1,766 | | |
| MOUNTAIN VIEW | 17,665,202 | 57.0 | 5,514 | 4,576,448 | 14.8 | 1,420 | 150,572 | 0.5 |
| MYSTERY LAKE | 19,417,589 | 58.6 | 6,072 | 5,575,797 | 16.8 | 1,689 | | |
| PARK WEST | 10,048,938 | 56.4 | 5,616 | 2,511,177 | 14.1 | 1,403 | | |
| PEMBINA TRAILS | 70,173,394 | 59.1 | 5,743 | 23,456,896 | 19.8 | 1,910 | | |
| PINE CREEK | 6,371,939 | 58.1 | 5,444 | 1,309,740 | 11.9 | 1,119 | | |
| PORTAGE LA PRAIRIE | 16,385,634 | 57.7 | 5,207 | 5,093,973 | 17.9 | 1,555 | 169,752 | 0.6 |
| PRAIRIE ROSE | 12,404,148 | 59.0 | 5,791 | 2,825,835 | 13.4 | 1,319 | 228,575 | 1.1 |
| PRAIRIE SPIRIT | 13,031,200 | 57.8 | 5,823 | 2,952,400 | 13.1 | 1,319 | | |
| RED RIVER VALLEY | 11,355,388 | 57.3 | 5,624 | 2,481,260 | 12.5 | 1,224 | | |
| RIVER EAST TRANSCONA | 84,411,347 | 58.1 | 5,184 | 25,701,972 | 17.7 | 1,562 | | |
| ROLLING RIVER | 10,775,300 | 58.0 | 5,692 | 2,616,880 | 14.1 | 1,376 | | |
| SEINE RIVER | 17,376,906 | 56.6 | 5,172 | 5,647,054 | 18.4 | 1,681 | | |
| SEVEN OAKS | 48,699,771 | 62.7 | 5,515 | 10,049,833 | 12.9 | 1,136 | 306,000 | 0.4 |
| SOUTHWEST HORIZON | 9,767,218 | 58.1 | 6,091 | 2,337,590 | 13.9 | 1,458 | | |
| ST. JAMES-ASSINIBOIA | 48,375,140 | 61.1 | 5,773 | 12,320,373 | 15.6 | 1,447 | | |
| SUNRISE | 26,398,709 | 54.0 | 5,684 | 9,395,617 | 19.2 | 2,011 | 970,132 | 2.0 |
| SWAN VALLEY | 9,570,785 | 55.7 | 5,728 | 3,000,834 | 17.5 | 1,796 | | |
| TURTLE MOUNTAIN | 5,469,606 | 53.7 | | 1,905,343 | 18.7 | 1,782 | 140,000 | 1.4 |
| TURTLE RIVER | 4,330,398 | 54.5 | 5,307 | 1,315,091 | 16.6 | 1,612 | | |
| WESTERN | 7,281,136 | 59.6 | 4,912 | 1,672,944 | 13.7 | 1,124 | 385,935 | 3.2 |
| WINNIPEG | 157,216,500 | 53.2 | | 65,386,500 | 22.1 | 2,147 | 275,000 | 0.1 |
| PROVINCE | 922,931,687 | 56.2 | 5,430 | 290,414,176 | 17.7 | 1,681 | 5,741,943 | 0.3 |
| WHITESHELL | 1,728,330 | 63.0 | 7,564 | 450,217 | 16.4 | 1,970 | | |
| WPG. TECHNICAL COLLEGE | 4,602,397 | 54.0 | 6,646 | 840,271 | 9.9 | 1,213 | 29,737 | 0.3 |

| | COMMUNITY EDUC | - | | SIONAL | | INSTRUCTIONAL & PUPIL | | |
|------------------------|----------------|------|------------|---------|-------|-----------------------|--------|-------|
| | AND SERVICE | S | ADMINIS | STRATIO | N | SUPPORT | SERVIC | ES |
| | | | | | PER | | | PER |
| DIVISION / DISTRICT | AMOUNT | % | AMOUNT | % | PUPIL | AMOUNT | % | PUPIL |
| BEAUTIFUL PLAINS | 14,240 | 0.1 | 492,618 | 3.9 | 344 | 283,020 | 2.2 | 198 |
| BORDER LAND | 24,200 | 0.1 | 781,404 | 3.3 | 327 | 548,202 | 2.3 | 229 |
| BRANDON | 106,500 | 0.2 | 1,883,800 | 3.4 | 279 | 1,736,000 | 3.1 | 257 |
| D.S.F.M. | 163,544 | 0.3 | 2,087,559 | 3.9 | 440 | 1,940,795 | 3.7 | 409 |
| EVERGREEN | 233,375 | 1.5 | 583,250 | 3.8 | 367 | 461,145 | 3.0 | 290 |
| FLIN FLON | 6,738 | 0.1 | 538,470 | 4.9 | 469 | 271,310 | 2.5 | 237 |
| FORT LA BOSSE | 108,586 | 0.8 | 551,340 | 4.0 | 395 | 374,671 | 2.7 | 268 |
| FRONTIER | 1,464,538 | 1.6 | 5,567,359 | 6.0 | 942 | 5,131,536 | 5.5 | 868 |
| GARDEN VALLEY | 31,400 | 0.1 | 798,910 | 3.1 | 226 | 686,250 | 2.7 | 194 |
| HANOVER | 157,300 | 0.3 | 1,479,000 | 3.0 | 214 | 1,601,691 | 3.2 | 232 |
| INTERLAKE | 108,000 | 0.4 | 1,018,500 | 3.7 | 338 | 1,088,900 | 3.9 | 361 |
| KELSEY | 69,380 | 0.5 | 613,792 | 4.0 | 362 | 361,675 | 2.4 | 213 |
| LAKESHORE | 192,000 | 1.5 | 426,425 | 3.3 | 329 | 356,040 | 2.8 | 275 |
| LORD SELKIRK | 305,005 | 0.7 | 1,285,095 | 3.0 | 287 | 1,203,145 | 2.8 | 269 |
| LOUIS RIEL | 842,876 | 0.7 | 4,284,390 | 3.3 | 303 | 7,222,323 | 5.6 | 510 |
| MOUNTAIN VIEW | 85,988 | 0.3 | 961,407 | 3.1 | 298 | 1,079,398 | 3.5 | 335 |
| MYSTERY LAKE | 340,811 | 1.0 | 1,288,511 | 3.9 | 390 | 1,512,639 | 4.6 | 458 |
| PARK WEST | 13,750 | 0.1 | 688,245 | 3.9 | 385 | 404,848 | 2.3 | 226 |
| PEMBINA TRAILS | 111,584 | 0.1 | 3,757,440 | 3.2 | 306 | 5,029,862 | 4.2 | 409 |
| PINE CREEK | 9,075 | 0.1 | 431,775 | 3.9 | 369 | 368,938 | 3.4 | 315 |
| PORTAGE LA PRAIRIE | 28,489 | 0.1 | 872,329 | 3.1 | 266 | 860,494 | 3.0 | 263 |
| PRAIRIE ROSE | 24,750 | 0.1 | 898,625 | 4.3 | 420 | 372,250 | 1.8 | 174 |
| PRAIRIE SPIRIT | 21,200 | 0.1 | 838,700 | 3.7 | 375 | 559,400 | 2.5 | 250 |
| RED RIVER VALLEY | 22,248 | 0.1 | 880,460 | 4.4 | 434 | 416,673 | 2.1 | 205 |
| RIVER EAST TRANSCONA | 572,493 | 0.4 | 4,467,645 | 3.1 | 271 | 6,727,514 | 4.6 | 409 |
| ROLLING RIVER | 15,900 | 0.1 | 727,620 | 3.9 | 383 | 585,120 | 3.1 | 308 |
| SEINE RIVER | 10,000 | 0.0 | 1,176,458 | 3.8 | 350 | 723,170 | 2.4 | 215 |
| SEVEN OAKS | 815,189 | 1.1 | 2,374,909 | 3.1 | 268 | 2,318,965 | 3.0 | 262 |
| SOUTHWEST HORIZON | 69,363 | 0.4 | 664,075 | 3.9 | 414 | 352,354 | 2.1 | 220 |
| ST. JAMES-ASSINIBOIA | 706,125 | 0.9 | 2,824,741 | 3.6 | 332 | 3,152,715 | 4.0 | 370 |
| SUNRISE | 115,150 | 0.2 | 1,804,528 | 3.7 | 386 | 1,300,795 | 2.7 | 278 |
| SWAN VALLEY | 59,151 | 0.3 | 680,220 | 4.0 | 407 | 364,846 | 2.1 | 218 |
| TURTLE MOUNTAIN | 5,000 | 0.0 | 489,928 | 4.8 | 458 | 320,581 | 3.1 | 300 |
| TURTLE RIVER | 9,213 | 0.1 | 350,320 | 4.4 | 429 | 173,654 | 2.2 | 213 |
| WESTERN | 44,161 | 0.4 | 447,571 | 3.7 | 301 | 435,202 | 3.6 | 292 |
| WINNIPEG | 6,534,400 | 2.2 | 8,603,700 | 2.9 | 283 | 9,375,900 | 3.2 | 308 |
| PROVINCE | 13,441,722 | 0.8 | 57,621,119 | 3.5 | 334 | 59,702,021 | 3.6 | 346 |
| WHITESHELL | 5,500 | 0.2 | 110,148 | 4.0 | 482 | 42,675 | 1.6 | 187 |
| WPG. TECHNICAL COLLEGE | 900,972 | 10.6 | 801,617 | 9.4 | 1,158 | 296,398 | 3.5 | 428 |

| | TRANSP | ORTATIO | N | OPERAT | IONS A | ND | | | | |
|------------------------|------------|---------|-------|-------------|--------|-------|------------|------|-------|--|
| | OF P | UPILS | | MAINT | ENANCE | | FIS | SCAL | | |
| | | | PER | | | PER | | | PER | |
| DIVISION / DISTRICT | AMOUNT | % | PUPIL | AMOUNT | % | PUPIL | AMOUNT | % | PUPIL | |
| BEAUTIFUL PLAINS | 972,299 | 7.7 | 679 | 1,390,676 | 11.0 | 972 | 225,000 | 1.8 | 157 | |
| BORDER LAND | 1,867,565 | 7.9 | 782 | 2,764,089 | 11.7 | 1,157 | 431,945 | 1.8 | 181 | |
| BRANDON | 1,628,400 | 2.9 | 241 | 5,762,700 | 10.4 | 855 | 951,600 | 1.7 | 141 | |
| D.S.F.M. | 5,375,564 | 10.2 | 1,133 | 6,112,110 | 11.5 | 1,288 | 880,000 | 1.7 | 185 | |
| EVERGREEN | 1,006,820 | 6.6 | 633 | 1,898,630 | 12.5 | 1,193 | 260,000 | 1.7 | 163 | |
| FLIN FLON | 309,039 | 2.8 | 269 | 1,757,740 | 16.2 | 1,532 | 210,000 | 1.9 | 183 | |
| FORT LA BOSSE | 1,187,468 | 8.5 | 850 | 1,794,690 | 12.9 | 1,285 | 318,000 | 2.3 | 228 | |
| FRONTIER | 6,489,566 | 7.0 | 1,098 | 15,995,721 | 17.2 | 2,707 | 1,600,000 | 1.7 | 271 | |
| GARDEN VALLEY | 1,007,650 | 3.9 | 285 | 2,244,725 | 8.8 | 635 | 392,000 | 1.5 | 111 | |
| HANOVER | 2,906,000 | 5.8 | 421 | 5,659,000 | 11.3 | 819 | 1,025,000 | 2.1 | 148 | |
| INTERLAKE | 1,905,000 | 6.9 | 632 | 3,110,000 | 11.3 | 1,032 | 550,000 | 2.0 | 183 | |
| KELSEY | 535,540 | 3.5 | 316 | 1,937,545 | 12.6 | 1,143 | 285,000 | 1.9 | 168 | |
| LAKESHORE | 1,317,936 | 10.3 | 1,016 | 1,102,186 | 8.6 | 850 | 225,000 | 1.8 | 173 | |
| LORD SELKIRK | 2,180,270 | 5.2 | 487 | 4,733,485 | 11.2 | 1,057 | 772,505 | 1.8 | 172 | |
| LOUIS RIEL | 2,612,059 | 2.0 | 185 | 14,494,313 | 11.3 | 1,024 | 2,306,338 | 1.8 | 163 | |
| MOUNTAIN VIEW | 2,309,790 | 7.5 | 717 | 3,614,840 | 11.7 | 1,122 | 556,809 | 1.8 | 173 | |
| MYSTERY LAKE | 157,990 | 0.5 | 48 | 4,297,725 | 13.0 | 1,302 | 543,000 | 1.6 | 165 | |
| PARK WEST | 1,804,289 | 10.1 | 1,008 | 2,009,261 | 11.3 | 1,123 | 325,000 | 1.8 | 182 | |
| PEMBINA TRAILS | 1,644,358 | 1.4 | 134 | 12,319,225 | 10.4 | 1,003 | 2,220,000 | 1.9 | 181 | |
| PINE CREEK | 1,025,950 | 9.4 | 877 | 1,272,407 | 11.6 | 1,087 | 173,777 | 1.6 | 148 | |
| PORTAGE LA PRAIRIE | 939,090 | 3.3 | 287 | 3,562,312 | 12.5 | 1,087 | 488,427 | 1.7 | 149 | |
| PRAIRIE ROSE | 1,681,300 | 8.0 | 785 | 2,231,250 | 10.6 | 1,042 | 356,000 | 1.7 | 166 | |
| PRAIRIE SPIRIT | 2,007,800 | 8.9 | 897 | 2,756,800 | 12.2 | 1,232 | 390,000 | 1.7 | 174 | |
| RED RIVER VALLEY | 2,005,485 | 10.1 | 989 | 2,288,274 | 11.6 | 1,128 | 360,026 | 1.8 | 178 | |
| RIVER EAST TRANSCONA | 2,692,400 | 1.9 | 164 | 18,185,529 | 12.5 | 1,105 | 2,469,000 | 1.7 | 150 | |
| ROLLING RIVER | 1,344,150 | 7.2 | 707 | 2,137,350 | 11.5 | 1,124 | 376,000 | 2.0 | 198 | |
| SEINE RIVER | 1,836,786 | 6.0 | 547 | 3,446,476 | 11.2 | 1,026 | 495,016 | 1.6 | 147 | |
| SEVEN OAKS | 2,386,664 | 3.1 | 270 | 9,284,587 | 12.0 | 1,049 | 1,399,453 | 1.8 | 158 | |
| SOUTHWEST HORIZON | 1,522,790 | 9.1 | 950 | 1,785,500 | 10.6 | 1,114 | 315,000 | 1.9 | 196 | |
| ST. JAMES-ASSINIBOIA | 1,327,661 | 1.7 | 156 | 9,078,169 | 11.5 | 1,066 | 1,325,159 | 1.7 | 156 | |
| SUNRISE | 3,672,150 | 7.5 | 786 | 4,306,253 | 8.8 | 922 | 902,800 | 1.8 | 193 | |
| SWAN VALLEY | 1,345,544 | 7.8 | 805 | 1,871,636 | 10.9 | 1,120 | 275,000 | 1.6 | 165 | |
| TURTLE MOUNTAIN | 764,633 | 7.5 | 715 | 929,230 | 9.1 | 869 | 160,000 | 1.6 | 150 | |
| TURTLE RIVER | 751,029 | 9.5 | 920 | 891,310 | 11.2 | 1,092 | 123,104 | 1.5 | 151 | |
| WESTERN | 480,547 | 3.9 | 323 | 1,237,878 | 10.1 | 832 | 234,119 | 1.9 | 157 | |
| WINNIPEG | 4,423,500 | 1.5 | 145 | 38,354,800 | 13.0 | 1,259 | 5,169,500 | 1.8 | 170 | |
| PROVINCE | 67,425,082 | 4.1 | 390 | 196,618,422 | 12.0 | 1,138 | 29,089,578 | 1.8 | 168 | |
| WHITESHELL | 37,000 | 1.3 | 162 | 351,521 | 12.8 | 1,538 | 17,500 | 0.6 | 77 | |
| WPG. TECHNICAL COLLEGE | | | | 922,899 | 10.8 | 1,333 | 135,592 | 1.6 | 196 | |

| | FUNCTION 100: REG | ULAR INSTRU | | | | |
|------------------------|-------------------|-------------|-------|------------|------------|-------|
| | | | | SEN | IOR YEARS | |
| | ADMI | NISTRATION | | TECHNOL | OGY EDUCAT | ION |
| | | | PER | | | PER |
| DIVISION / DISTRICT | AMOUNT | % | PUPIL | AMOUNT | % | PUPIL |
| BEAUTIFUL PLAINS | 725,321 | 5.8 | 518 | | | |
| BORDER LAND | 1,562,760 | 6.6 | 654 | 713,041 | 3.0 | 9,142 |
| BRANDON | 3,385,300 | 6.1 | 519 | 2,138,100 | 3.8 | 5,421 |
| D.S.F.M. | 3,825,044 | 7.2 | 824 | | | |
| EVERGREEN | 1,040,520 | 6.8 | 654 | | | |
| FLIN FLON | 941,293 | 8.7 | 824 | 80,256 | 0.7 | 6,688 |
| FORT LA BOSSE | 947,089 | 6.8 | 678 | 156,720 | 1.1 | 5,224 |
| FRONTIER | 5,143,361 | 5.5 | 870 | | | |
| GARDEN VALLEY | 1,488,000 | 5.8 | 432 | 687,300 | 2.7 | 5,977 |
| HANOVER | 3,039,873 | 6.1 | 443 | 1,679,035 | 3.4 | 4,664 |
| INTERLAKE | 2,066,000 | 7.5 | 696 | | | |
| KELSEY | 1,010,220 | 6.6 | 632 | | | |
| LAKESHORE | 729,300 | 5.7 | 562 | 192,000 | 1.5 | 5,647 |
| LORD SELKIRK | 2,799,760 | 6.6 | 629 | 1,514,310 | 3.6 | 4,339 |
| LOUIS RIEL | 9,609,323 | 7.5 | 688 | 1,273,345 | 1.0 | 6,996 |
| MOUNTAIN VIEW | 2,209,418 | 7.1 | 690 | 905,694 | 2.9 | 5,244 |
| MYSTERY LAKE | 1,957,439 | 5.9 | 612 | 783,736 | 2.4 | 4,553 |
| PARK WEST | 1,022,021 | 5.7 | 571 | | | |
| PEMBINA TRAILS | 8,220,825 | 6.9 | 673 | | | |
| PINE CREEK | 698,250 | 6.4 | 597 | | | |
| PORTAGE LA PRAIRIE | 2,008,085 | 7.1 | 638 | 608,782 | 2.1 | 8,117 |
| PRAIRIE ROSE | 1,322,615 | 6.3 | 617 | | | |
| PRAIRIE SPIRIT | 1,490,300 | 6.6 | 666 | 80,000 | 0.4 | 8,889 |
| RED RIVER VALLEY | 1,647,053 | 8.3 | 816 | 195,586 | 1.0 | 6,520 |
| RIVER EAST TRANSCONA | 10,878,200 | 7.5 | 668 | 3,123,765 | 2.2 | 3,099 |
| ROLLING RIVER | 1,169,950 | 6.3 | 618 | 117,995 | 0.6 | 6,900 |
| SEINE RIVER | 2,376,520 | 7.7 | 707 | | | |
| SEVEN OAKS | 6,561,143 | 8.5 | 743 | 526,550 | 0.7 | 4,246 |
| SOUTHWEST HORIZON | 821,000 | 4.9 | 512 | | | |
| ST. JAMES-ASSINIBOIA | 5,663,650 | 7.2 | 676 | 3,130,653 | 4.0 | 5,079 |
| SUNRISE | 2,994,187 | 6.1 | 645 | | | |
| SWAN VALLEY | 1,091,402 | 6.4 | 653 | 855,690 | 5.0 | 5,942 |
| TURTLE MOUNTAIN | 481,577 | 4.7 | 450 | | | |
| TURTLE RIVER | 472,636 | 5.9 | 579 | | | |
| WESTERN | 774,542 | 6.3 | 523 | 154,329 | 1.3 | 7,716 |
| WINNIPEG | 23,853,800 | 8.1 | 817 | 4,459,000 | 1.5 | 7,152 |
| PROVINCE | 116,027,777 | 7.1 | 683 | 23,375,887 | 1.4 | 5,119 |
| WHITESHELL | 236,220 | 8.6 | 1,034 | | | |
| WPG. TECHNICAL COLLEGE | 593,032 | 7.0 | 856 | 3,808,485 | 44.6 | 5,813 |

PAGE 1 OF 17

| PAGE | 2 | OF | 17 |
|------|---|----|----|
| | | | |

| | FUNCTION 100: | REGUL | AR INSTRU | ICTION (CONT'D) |) | | | | |
|------------------------|---------------|--------|-----------|-----------------|-------|---------------------|------------|-------|--------|
| | | | | SINGLE TRAC | · | OOLS ⁽¹⁾ | | | |
| | ENGLISH | LANGUA | AGE | | NÇAIS | | FRENCH | MMERS | ON |
| | | | PER | PER | | | | PER | |
| DIVISION / DISTRICT | AMOUNT | % | PUPIL | AMOUNT | % | PUPIL | AMOUNT | % | PUPIL |
| BEAUTIFUL PLAINS | 6,778,488 | 53.8 | 4,842 | | | | | | |
| BORDER LAND | 10,608,693 | 44.9 | 4,623 | | | | 190,631 | 0.8 | 11,914 |
| BRANDON | 22,592,200 | 40.7 | 4,489 | | | | | | |
| D.S.F.M. | | | | 25,191,926 | 47.6 | 5,427 | | | |
| EVERGREEN | 7,372,863 | 48.4 | 4,634 | | | | | | |
| FLIN FLON | 3,298,776 | 30.3 | 4,788 | | | | | | |
| FORT LA BOSSE | 6,690,703 | 48.0 | 4,894 | | | | | | |
| FRONTIER | 33,480,337 | 36.0 | 5,665 | | | | | | |
| GARDEN VALLEY | 13,931,400 | 54.4 | 4,189 | | | | | | |
| HANOVER | 25,446,855 | 51.0 | 3,911 | | | | | | |
| INTERLAKE | 13,410,500 | 48.5 | 4,519 | | | | | | |
| KELSEY | 3,850,383 | 25.1 | 4,509 | | | | | | |
| LAKESHORE | 5,938,063 | 46.5 | 4,702 | | | | | | |
| LORD SELKIRK | 15,925,210 | 37.7 | 5,085 | | | | 1,134,905 | 2.7 | 4,558 |
| LOUIS RIEL | 46,981,704 | 36.5 | 4,639 | 1,117,395 | 0.9 | 4,154 | 12,842,580 | 10.0 | 3,787 |
| MOUNTAIN VIEW | 12,419,715 | 40.1 | 4,893 | , , | 0.0 | , - | 436,762 | 1.4 | 3,686 |
| MYSTERY LAKE | 14,861,401 | 44.9 | 5,858 | | | | | | -, |
| PARK WEST | 9,026,917 | 50.7 | 5,044 | | | | | | |
| PEMBINA TRAILS | 41,063,611 | 34.6 | 5,235 | | | | 6,556,338 | 5.5 | 4,867 |
| PINE CREEK | 5,673,689 | 51.8 | 4,847 | | | | -,, | 0.0 | ., |
| PORTAGE LA PRAIRIE | 11,390,834 | 40.1 | 4,688 | | | | | | |
| PRAIRIE ROSE | 9,474,122 | 45.1 | 5,186 | | | | 536,303 | 2.6 | 4,966 |
| PRAIRIE SPIRIT | 9,507,900 | 42.1 | 5,086 | | | | | 2.0 | ., |
| RED RIVER VALLEY | 7,692,037 | 38.8 | 4,617 | | | | 1,128,678 | 5.7 | 5,848 |
| RIVER EAST TRANSCONA | 45,101,907 | 31.1 | 4,802 | | | | 4,230,900 | 2.9 | 3,971 |
| ROLLING RIVER | 9,487,355 | 51.1 | 5,057 | | | | .,_00,000 | 2.5 | 0,011 |
| SEINE RIVER | 6,991,063 | 22.8 | 4,381 | | | | 2,694,975 | 8.8 | 4,545 |
| SEVEN OAKS | 22,471,796 | 28.9 | 4,788 | | | | 923,932 | 1.2 | 4,574 |
| SOUTHWEST HORIZON | 8,946,218 | 53.2 | 5,579 | | | | 020,002 | 1.2 | 1,011 |
| ST. JAMES-ASSINIBOIA | 29,484,068 | 37.3 | 5,204 | | | | 3,191,019 | 4.0 | 4,846 |
| SUNRISE | 15,887,731 | 32.5 | 5,012 | | | | 0,101,010 | 4.0 | 7,040 |
| SWAN VALLEY | 6,427,313 | 37.4 | 5,101 | | | | | | |
| TURTLE MOUNTAIN | 4,988,029 | 49.0 | 4,664 | | | | | | |
| TURTLE RIVER | 3,591,166 | 45.2 | 4,688 | 266,596 | 3.4 | 5,332 | | | |
| WESTERN | 3,159,555 | 25.9 | 4,584 | 200,000 | 5.4 | 0,002 | | | |
| WINNIPEG | 103,207,800 | 34.9 | 4,656 | | | | 4,249,800 | 1.4 | 4,756 |
| PROVINCE | 597,160,402 | 36.3 | 4,813 | 26,575,917 | 1.6 | 5,357 | 38,116,823 | 2.3 | 4,314 |
| WHITESHELL | 1,492,110 | 54.4 | 6,530 | | | | | | |
| WPG. TECHNICAL COLLEGE | 200,880 | 2.4 | 5,386 | | | | | | |

(1) 90% or more of Regular Instruction enrolment is in one language.

| PAGE 3 OF 17 | PAC | GE 3 | OF | 17 |
|--------------|-----|------|----|----|
|--------------|-----|------|----|----|

| | FUNCTION 100: REGULAR INSTRUCTION (CONT'D) | | | | | | | | | | |
|------------------------|--|------|-------|----------|------------|--------------------|--------------|-------|--|--|--|
| | | | | | TRACK SCHO | OLS ⁽¹⁾ | | | | | |
| | | | | NO. OF | | | RACK SCHOOLS | | | | |
| | | | PER | F.T.E. | | | FRENCH | | | | |
| DIVISION / DISTRICT | AMOUNT | % | PUPIL | PUPILS | ENGLISH | FRANÇAIS | IMMERSION | OTHER | | | |
| BEAUTIFUL PLAINS | | | | | | | | | | | |
| BORDER LAND | | | | | | | | | | | |
| BRANDON | 4,458,100 | 8.0 | 4,064 | 1,097.0 | 61.3 | | 38.7 | | | | |
| D.S.F.M. | ., | 0.0 | ., | 1,00110 | 01.0 | | 00.1 | | | | |
| EVERGREEN | | | | | | | | | | | |
| FLIN FLON | 1,723,919 | 15.8 | 3,909 | 441.0 | 77.3 | | 22.7 | | | | |
| FORT LA BOSSE | .,. 20,010 | 10.0 | 0,000 | | 11.0 | | 22.1 | | | | |
| FRONTIER | | | | | | | | | | | |
| GARDEN VALLEY | | | | | | | | | | | |
| HANOVER | | | | | | | | | | | |
| INTERLAKE | | | | | | | | | | | |
| KELSEY | 3,300,437 | 21.5 | 4,436 | 744.0 | 79.6 | | 20.4 | | | | |
| LAKESHORE | 0,000,101 | 21.0 | 1,100 | 1110 | 70.0 | | 20.4 | | | | |
| LORD SELKIRK | 3,392,100 | 8.0 | 4,679 | 725.0 | 79.1 | | 10.8 | 10.1 | | | |
| LOUIS RIEL | 0,002,100 | 0.0 | 1,010 | 120.0 | 75.1 | | 10.0 | 10.1 | | | |
| MOUNTAIN VIEW | 1,693,613 | 5.5 | 4,528 | 374.0 | 60.4 | | 10.7 | 28.9 | | | |
| MYSTERY LAKE | 1,815,013 | 5.5 | 3,712 | 489.0 | 44.8 | | 55.2 | 20.0 | | | |
| PARK WEST | 1,010,010 | 0.0 | 0,712 | 400.0 | | | 55.2 | | | | |
| PEMBINA TRAILS | 14,332,620 | 12.1 | 4,733 | 3,028.5 | 75.0 | | 25.0 | | | | |
| PINE CREEK | 11,002,020 | 12.1 | 1,100 | 0,020.0 | 75.0 | | 20.0 | | | | |
| PORTAGE LA PRAIRIE | 2,377,933 | 8.4 | 3,704 | 642.0 | 69.9 | | 30.1 | | | | |
| PRAIRIE ROSE | 1,071,108 | 5.1 | 5,174 | 207.0 | 61.4 | | 38.6 | | | | |
| PRAIRIE SPIRIT | 1,953,000 | 8.7 | 5,433 | 359.5 | 41.7 | 36.2 | 22.1 | | | | |
| RED RIVER VALLEY | 692,034 | 3.5 | 5,323 | 130.0 | 39.6 | 60.4 | 22.1 | | | | |
| RIVER EAST TRANSCONA | 21,076,575 | 14.5 | 4,373 | 4,819.5 | 62.1 | 00.4 | 27.7 | 10.2 | | | |
| ROLLING RIVER | 21,010,010 | 14.5 | 4,070 | 4,010.0 | 02.1 | | 21.1 | 10.2 | | | |
| SEINE RIVER | 5,314,348 | 17.3 | 4,538 | 1,171.0 | 65.9 | | 34.1 | | | | |
| SEVEN OAKS | 18,216,350 | 23.5 | 4,779 | 3,812.0 | 73.7 | | 22.0 | 4.2 | | | |
| SOUTHWEST HORIZON | | 20.0 | 1,110 | 0,01210 | 10.1 | | 22.0 | ۲.2 | | | |
| ST. JAMES-ASSINIBOIA | 6,905,750 | 8.7 | 4,802 | 1,438.0 | 61.5 | | 38.5 | | | | |
| SUNRISE | 7,516,791 | 15.4 | 5,098 | 1,474.5 | 64.4 | | 30.9 | 4.7 | | | |
| SWAN VALLEY | 1,196,380 | 7.0 | 4,481 | | 72.8 | | 27.2 | -1.1 | | | |
| TURTLE MOUNTAIN | .,, | 1.0 | ., | 10.10 | . 2.0 | | 21.2 | | | | |
| TURTLE RIVER | | | | | | | | | | | |
| WESTERN | 3,192,710 | 26.1 | 4,130 | 773.0 | 83.6 | | 16.4 | | | | |
| WINNIPEG | 21,446,100 | 7.3 | 3,878 | | 63.0 | | 32.3 | 4.6 | | | |
| PROVINCE | 121,674,881 | 7.4 | 4,421 | 27,522.0 | 66.9 | 0.8 | 28.1 | 4.2 | | | |
| WHITESHELL | | | | | | | | | | | |
| WPG. TECHNICAL COLLEGE | | | | | | | | | | | |

(1) No one language program comprises 90% or more of Regular Instruction enrolment.

| | FUNCTION 200: S | STUDEN | T SUPPOR | T SERVICES | | | | | | |
|------------------------|-----------------|---------|----------|------------|--------|-------------------|------------|--------|-------|--|
| | ADMINIS | TRATION | ۱/ | | | | CLINIC | AL AND |) | |
| | COORD | | 1 | GIFTED ED | UCATIC | ON ⁽¹⁾ | RELATED | SERVIC | ES | |
| | | | PER | | | PER | | | PER | |
| DIVISION / DISTRICT | AMOUNT | % | PUPIL | AMOUNT | % | PUPIL | AMOUNT | % | PUPIL | |
| BEAUTIFUL PLAINS | 107,492 | 0.9 | 75 | | | | 171,734 | 1.4 | 120 | |
| BORDER LAND | 233,201 | 1.0 | 98 | | | | 438,489 | 1.9 | 184 | |
| BRANDON | 196,500 | 0.4 | 29 | | | | 887,400 | 1.6 | 132 | |
| D.S.F.M. | 231,485 | 0.4 | 49 | | | | 707,687 | 1.3 | 149 | |
| EVERGREEN | 186,500 | 1.2 | 117 | | | | 219,210 | 1.4 | 138 | |
| FLIN FLON | 132,599 | 1.2 | 116 | | | | 81,941 | 0.8 | 71 | |
| FORT LA BOSSE | 107,510 | 0.8 | 77 | | | | 269,086 | 1.9 | 193 | |
| FRONTIER | | | | | | | 2,661,219 | 2.9 | 450 | |
| GARDEN VALLEY | 119,250 | 0.5 | 34 | | | | 368,500 | 1.4 | 104 | |
| HANOVER | 267,526 | 0.5 | 39 | 6,000 | 0.0 | 1 | 594,326 | 1.2 | 86 | |
| INTERLAKE | 116,000 | 0.4 | 39 | | | | 432,000 | 1.6 | 143 | |
| KELSEY | 109,250 | 0.7 | 64 | | | | 164,500 | 1.1 | 97 | |
| LAKESHORE | 97,300 | 0.8 | 75 | | | | 179,500 | 1.4 | 138 | |
| LORD SELKIRK | 166,765 | 0.4 | 37 | 15,000 | 0.0 | 3 | 931,285 | 2.2 | 208 | |
| LOUIS RIEL | 1,348,703 | 1.0 | 95 | | | | 2,287,012 | 1.8 | 162 | |
| MOUNTAIN VIEW | 240,350 | 0.8 | 75 | 6,600 | 0.0 | 2 | 423,728 | 1.4 | 131 | |
| MYSTERY LAKE | 228,761 | 0.7 | 69 | 62,058 | 0.2 | 19 | 238,781 | 0.7 | 72 | |
| PARK WEST | 115,227 | 0.6 | 64 | | | | 232,683 | 1.3 | 130 | |
| PEMBINA TRAILS | 471,980 | 0.4 | 38 | | | | 2,390,053 | 2.0 | 195 | |
| PINE CREEK | 117,927 | 1.1 | 101 | | | | 88,198 | 0.8 | 75 | |
| PORTAGE LA PRAIRIE | 112,698 | 0.4 | 34 | 6,000 | 0.0 | 2 | 517,602 | 1.8 | 158 | |
| PRAIRIE ROSE | 104,575 | 0.5 | 49 | | | | 276,015 | 1.3 | 129 | |
| PRAIRIE SPIRIT | 154,500 | 0.7 | 69 | | | | 310,100 | 1.4 | 139 | |
| RED RIVER VALLEY | 137,118 | 0.7 | 68 | | | | 288,058 | 1.5 | 142 | |
| RIVER EAST TRANSCONA | 636,100 | 0.4 | 39 | | | | 2,416,850 | 1.7 | 147 | |
| ROLLING RIVER | 141,455 | 0.8 | 74 | | | | 180,050 | 1.0 | 95 | |
| SEINE RIVER | 180,858 | 0.6 | 54 | | | | 412,216 | 1.3 | 123 | |
| SEVEN OAKS | 357,166 | 0.5 | 40 | | | | 1,204,386 | 1.6 | 136 | |
| SOUTHWEST HORIZON | 218,800 | 1.3 | 136 | 7,600 | 0.0 | 5 | 249,200 | 1.5 | 155 | |
| ST. JAMES-ASSINIBOIA | 313,762 | 0.4 | 37 | 193,350 | 0.2 | 23 | 1,565,800 | 2.0 | 184 | |
| SUNRISE | 250,031 | 0.5 | 54 | 71,852 | 0.1 | 15 | 935,008 | 1.9 | 200 | |
| SWAN VALLEY | 125,321 | 0.7 | 75 | | | | 221,158 | 1.3 | 132 | |
| TURTLE MOUNTAIN | 117,617 | 1.2 | 110 | 2,000 | 0.0 | 2 | 184,518 | 1.8 | 173 | |
| TURTLE RIVER | 69,090 | 0.9 | 85 | | | | 91,025 | 1.1 | 112 | |
| WESTERN | 80,780 | 0.7 | 54 | | | | 145,188 | 1.2 | 98 | |
| WINNIPEG | 575,700 | 0.2 | 19 | 105,000 | 0.0 | 3 | 8,313,900 | 2.8 | 273 | |
| PROVINCE | 8,169,897 | 0.5 | 47 | 475,460 | 0.0 | 3 | 31,078,406 | 1.9 | 180 | |
| WHITESHELL | 50,212 | 1.8 | 220 | | | | 5,000 | 0.2 | 22 | |
| WPG. TECHNICAL COLLEGE | | | | | | | | | | |

(1) All expenditures related to gifted programming may not be included due to the difficulty of costing certain programming. Contact your school division for more information. Does not include costs related to generalized enrichment activities undertaken by school divisions, or International Baccalaureate and Advanced Placement classes.

| PAGE | 5 | OF | 17 |
|------|---|----|----|
| 1,00 | v | 0. | |

| | FUNCTION 200: | STUDEN | T SUPPOR | T SERVICES (COI | NT'D) | | | | |
|------------------------|-----------------|---------------------|----------|-----------------|-------|-------|------------|-------|-------|
| | SPECIAL REGULAR | | | | | | OTHER R | ESOUR | CE |
| | PLACE | MENT ⁽¹⁾ | | PLAC | EMENT | | SER | | |
| | | | PER | PER | | | | PER | |
| DIVISION / DISTRICT | AMOUNT | % | PUPIL | AMOUNT | % | PUPIL | AMOUNT | % | PUPIL |
| BEAUTIFUL PLAINS | 458,408 | 3.6 | 14,787 | 523,979 | 4.2 | 366 | 234,312 | 1.9 | 164 |
| BORDER LAND | | | | 1,834,447 | 7.8 | 768 | 918,136 | 3.9 | 384 |
| BRANDON | 2,644,200 | 4.8 | 12,074 | 3,202,200 | 5.8 | 475 | 2,624,600 | 4.7 | 389 |
| D.S.F.M. | 855,024 | 1.6 | 8,383 | 2,864,128 | 5.4 | 604 | 1,833,927 | 3.5 | 387 |
| EVERGREEN | | | | 890,900 | 5.8 | 560 | 783,920 | 5.1 | 493 |
| FLIN FLON | 141,270 | 1.3 | 28,254 | 764,193 | 7.0 | 666 | 188,483 | 1.7 | 164 |
| FORT LA BOSSE | | | | 681,803 | 4.9 | 488 | 613,728 | 4.4 | 439 |
| FRONTIER | | | | 9,675,653 | 10.4 | 1,637 | 2,754,723 | 3.0 | 466 |
| GARDEN VALLEY | 994,500 | 3.9 | 10,468 | 1,548,900 | 6.0 | 438 | 963,600 | 3.8 | 273 |
| HANOVER | 322,805 | 0.6 | 8,277 | 2,150,724 | 4.3 | 311 | 2,983,019 | 6.0 | 432 |
| INTERLAKE | 879,000 | 3.2 | 19,533 | 830,000 | 3.0 | 276 | 1,580,000 | 5.7 | 524 |
| KELSEY | 913,275 | 6.0 | 9,415 | 613,321 | 4.0 | 362 | 802,375 | 5.2 | 473 |
| LAKESHORE | | | | 1,060,000 | 8.3 | 817 | 480,000 | 3.8 | 370 |
| LORD SELKIRK | 603,020 | 1.4 | 24,121 | 2,721,080 | 6.4 | 607 | 1,800,725 | 4.3 | 402 |
| LOUIS RIEL | 5,298,268 | 4.1 | 29,599 | 8,096,452 | 6.3 | 572 | 5,688,824 | 4.4 | 402 |
| MOUNTAIN VIEW | 209,349 | 0.7 | 11,018 | 1,391,725 | 4.5 | 432 | 1,550,944 | 5.0 | 481 |
| MYSTERY LAKE | 1,660,475 | 5.0 | 16,200 | 1,304,312 | 3.9 | 395 | 1,180,991 | 3.6 | 358 |
| PARK WEST | | | | 1,231,285 | 6.9 | 688 | 644,624 | 3.6 | 360 |
| PEMBINA TRAILS | 1,842,732 | 1.6 | 28,793 | 10,082,789 | 8.5 | 821 | 6,430,233 | 5.4 | 523 |
| PINE CREEK | | | | 480,550 | 4.4 | 411 | 498,000 | 4.5 | 425 |
| PORTAGE LA PRAIRIE | 1,196,200 | 4.2 | 9,273 | 1,821,902 | 6.4 | 556 | 944,623 | 3.3 | 288 |
| PRAIRIE ROSE | | | | 883,865 | 4.2 | 413 | 1,339,355 | 6.4 | 625 |
| PRAIRIE SPIRIT | | | | 1,267,800 | 5.6 | 566 | 1,020,500 | 4.5 | 456 |
| RED RIVER VALLEY | 211,989 | 1.1 | 23,554 | 627,144 | 3.2 | 309 | 804,955 | 4.1 | 397 |
| RIVER EAST TRANSCONA | 4,092,500 | 2.8 | 23,656 | 8,718,823 | 6.0 | 530 | 7,900,699 | 5.4 | 480 |
| ROLLING RIVER | 155,895 | 0.8 | 18,783 | 1,150,200 | 6.2 | 605 | 633,750 | 3.4 | 333 |
| SEINE RIVER | | | | 3,502,654 | 11.4 | 1,043 | 1,020,202 | 3.3 | 304 |
| SEVEN OAKS | 839,826 | 1.1 | 49,402 | 4,961,095 | 6.4 | 561 | 1,396,071 | 1.8 | 158 |
| SOUTHWEST HORIZON | | | | 1,191,400 | 7.1 | 743 | 557,500 | 3.3 | 348 |
| ST. JAMES-ASSINIBOIA | 5,166,734 | 6.5 | 38,558 | 3,416,439 | 4.3 | 401 | 190,202 | 0.2 | 22 |
| SUNRISE | 343,582 | 0.7 | 12,271 | 4,966,827 | 10.2 | 1,063 | 1,909,925 | 3.9 | 409 |
| SWAN VALLEY | | | | 1,695,645 | 9.9 | 1,015 | 727,865 | 4.2 | 436 |
| TURTLE MOUNTAIN | | | | 541,853 | 5.3 | 507 | 885,831 | 8.7 | 828 |
| TURTLE RIVER | | | | 688,790 | 8.7 | 844 | 386,707 | 4.9 | 474 |
| WESTERN | 107,329 | 0.9 | 17,888 | 575,270 | 4.7 | 387 | 494,796 | 4.0 | 332 |
| WINNIPEG | 24,219,300 | 8.2 | 19,500 | 12,315,500 | 4.2 | 404 | 15,693,900 | 5.3 | 515 |
| PROVINCE | 53,155,681 | 3.2 | 19,198 | 100,273,648 | 6.1 | 581 | 70,462,045 | 4.3 | 408 |
| WHITESHELL | | | | 270,847 | 9.9 | 1,185 | 32,808 | 1.2 | 144 |
| WPG. TECHNICAL COLLEGE | | | | 112,368 | 1.3 | 162 | 169,261 | 2.0 | 244 |

(1) Expenditures shown are extra costs associated with special needs students in regular classes, not the total cost of educating those students.

- 23 -

PAGE 6 OF 17

| | FUNCTION 200: STUDENT SUPPORT SERVICES (CONT'D) | | | | | | | |
|--------------------------------------|---|-------------|------------|--|--|--|--|--|
| | COUN | SELLING AND | | | | | | |
| | G | UIDANCE | | | | | | |
| | | | PER | | | | | |
| DIVISION / DISTRICT | AMOUNT | % | PUPIL | | | | | |
| BEAUTIFUL PLAINS | 212,220 | 1.7 | 148 | | | | | |
| BORDER LAND | 255,050 | 1.1 | 107 | | | | | |
| BRANDON | 1,356,300 | 2.4 | 201 | | | | | |
| D.S.F.M. | 855,189 | 1.6 | 180 | | | | | |
| EVERGREEN | 311,020 | 2.0 | 195 | | | | | |
| FLIN FLON | 350,812 | 3.2 | 306 | | | | | |
| FORT LA BOSSE | 130,388 | 0.9 | 93 | | | | | |
| FRONTIER | 1,326,578 | 1.4 | 224 | | | | | |
| GARDEN VALLEY | 368,600 | 1.4 | 104 | | | | | |
| HANOVER | 562,784 | 1.1 | 81 | | | | | |
| INTERLAKE | 531,000 | 1.9 | 176 | | | | | |
| KELSEY | 334,725 | 2.2 | 197 | | | | | |
| LAKESHORE | 275,825 | 2.2 | 213 | | | | | |
| LORD SELKIRK | 488,925 | 1.2 | 109 | | | | | |
| LOUIS RIEL | 2,268,311 | 1.8 | 160 | | | | | |
| MOUNTAIN VIEW | 753,752 | 2.4 | 234 | | | | | |
| MYSTERY LAKE | 900,419 | 2.7 | 273 | | | | | |
| PARK WEST | 287,358 | 1.6 | 161 | | | | | |
| PEMBINA TRAILS | 2,239,109 | 1.9 | 182 | | | | | |
| PINE CREEK | 125,065 | 1.1 | 107 | | | | | |
| PORTAGE LA PRAIRIE | 494,948 | 1.7 | 151 | | | | | |
| PRAIRIE ROSE | 222,025 | 1.1 | 104 | | | | | |
| PRAIRIE SPIRIT | 199,500 | 0.9 | 89 | | | | | |
| RED RIVER VALLEY | 411,996 | 2.1 | 203 | | | | | |
| RIVER EAST TRANSCONA | 1,937,000 | 1.3 | 118 | | | | | |
| ROLLING RIVER | 355,530 | 1.9 | 187 | | | | | |
| SEINE RIVER | 531,124 | 1.7 | 158 | | | | | |
| SEVEN OAKS | 1,291,289 | 1.7 | 146 | | | | | |
| SOUTHWEST HORIZON | 113,090 | 0.7 | 71 | | | | | |
| ST. JAMES-ASSINIBOIA | 1,474,086 | 1.9 | 173 | | | | | |
| SUNRISE | 918,392 | 1.9 | 197 | | | | | |
| SWAN VALLEY | 230,845 | 1.3 | 137 | | | | | |
| | 173,524 | 1.5 | 162 | | | | | |
| TURTLE RIVER | 79,479 | 1.7 | 97 | | | | | |
| WESTERN | 269,581 | 2.2 | 181 | | | | | |
| WINNIPEG | 4,163,200 | 1.4 | 137 | | | | | |
| PROVINCE | 26,799,039 | | 155 | | | | | |
| WHITESHELL | 91,350 | 1.6 | 400 | | | | | |
| WHITESHELL WPG. TECHNICAL COLLEGE | 91,350 558,642 | 3.3 | 400 807 | | | | | |
| WEG. TECHNICAL CULLEGE | 558,642 | 6.5 | 807 | | | | | |

- 24 -

| | ENTRES | | | | | | | |
|------------------------|-------------|----------------|-------------|-----|--|--|--|--|
| | ADMINISTRAT | ADMINISTRATION | | | | | | |
| | AND OTHER | 2 | INSTRUCTION | | | | | |
| | | | | | | | | |
| DIVISION / DISTRICT | AMOUNT | % | AMOUNT | % | | | | |
| BEAUTIFUL PLAINS | | | | | | | | |
| BORDER LAND | 118,165 | 0.5 | 336,450 | 1.4 | | | | |
| BRANDON | | | | | | | | |
| D.S.F.M. | | | | | | | | |
| EVERGREEN | | | | | | | | |
| FLIN FLON | 30,574 | 0.3 | 54,426 | 0.5 | | | | |
| FORT LA BOSSE | | | | | | | | |
| FRONTIER | 231,774 | 0.2 | 1,407,173 | 1.5 | | | | |
| GARDEN VALLEY | | | | | | | | |
| HANOVER | | | | | | | | |
| INTERLAKE | | | | | | | | |
| KELSEY | 108,920 | 0.7 | 313,580 | 2.0 | | | | |
| LAKESHORE | 8,698 | 0.1 | 196,302 | 1.5 | | | | |
| LORD SELKIRK | 123,520 | 0.3 | 186,395 | 0.4 | | | | |
| LOUIS RIEL | 120,020 | 0.0 | 100,000 | 0.4 | | | | |
| MOUNTAIN VIEW | 23,334 | 0.1 | 127,238 | 0.4 | | | | |
| MYSTERY LAKE | 20,004 | 0.1 | 121,200 | 0.4 | | | | |
| PARK WEST | | | | | | | | |
| PEMBINA TRAILS | | | | | | | | |
| PINE CREEK | | | | | | | | |
| PORTAGE LA PRAIRIE | 26,704 | 0.1 | 143,048 | 0.5 | | | | |
| PRAIRIE ROSE | 62,925 | - | 145,650 | | | | | |
| PRAIRIE SPIRIT | 02,925 | 0.3 | 105,050 | 0.8 | | | | |
| RED RIVER VALLEY | | | | | | | | |
| | | | | | | | | |
| RIVER EAST TRANSCONA | | | | | | | | |
| | | | | | | | | |
| | 100,100 | | 000 507 | | | | | |
| SEVEN OAKS | 102,403 | 0.1 | 203,597 | 0.3 | | | | |
| SOUTHWEST HORIZON | | | | | | | | |
| ST. JAMES-ASSINIBOIA | | _ | | | | | | |
| SUNRISE | 382,716 | 0.8 | 587,416 | 1.2 | | | | |
| SWAN VALLEY | | | | | | | | |
| | 2,000 | 0.0 | 138,000 | 1.4 | | | | |
| | | | | | | | | |
| WESTERN | 181,660 | 1.5 | 204,275 | 1.7 | | | | |
| WINNIPEG | 64,700 | 0.0 | 210,300 | 0.1 | | | | |
| PROVINCE | 1,468,093 | 0.1 | 4,273,850 | 0.3 | | | | |
| WHITESHELL | | | | | | | | |
| WPG. TECHNICAL COLLEGE | 29,737 | 0.3 | | | | | | |

PAGE 8 OF 17

| | FUNCTION 400: COMMUNITY EDUCATION AND SERVICES | | | | | | | | |
|------------------------|--|-----|---------------------|-------|---------------|--------|------------------|-----|--|
| | CONTINUI | NG | ENGLISH AS A S | ECOND | COMMUNITY SEF | RVICES | | | |
| | EDUCATI | ON | LANGUAGE FOR ADULTS | | & RECREATION | | PRE-KINDERGARTEN | | |
| DIVISION / DISTRICT | AMOUNT | % | AMOUNT | % | AMOUNT | % | AMOUNT | % | |
| BEAUTIFUL PLAINS | | | | | | | 14,240 | 0.1 | |
| BORDER LAND | | | | | | | 24,200 | 0.1 | |
| BRANDON | | | | | 43,700 | 0.1 | 62,800 | 0.1 | |
| D.S.F.M. | | | | | | | 163,544 | 0.3 | |
| EVERGREEN | 218,800 | 1.4 | | | | | 14,575 | 0.1 | |
| FLIN FLON | | | | | | | 6,738 | 0.1 | |
| FORT LA BOSSE | | | | | | | 108,586 | 0.8 | |
| FRONTIER | | | | | 360,249 | 0.4 | 1,104,289 | 1.2 | |
| GARDEN VALLEY | | | | | 7 | | 31,400 | 0.1 | |
| HANOVER | | | | | | | 157,300 | 0.3 | |
| INTERLAKE | 80,087 | 0.3 | | | | | 27,913 | 0.1 | |
| KELSEY | | | | | 69,380 | 0.5 | | | |
| LAKESHORE | 102,000 | 0.8 | | | 80,000 | 0.6 | 10,000 | 0.1 | |
| LORD SELKIRK | 158,095 | 0.4 | | | 146,910 | 0.3 | , | | |
| LOUIS RIEL | 309,068 | 0.2 | 600 | 0.0 | 160,000 | 0.1 | 373,208 | 0.3 | |
| MOUNTAIN VIEW | | | | | , | | 85,988 | 0.3 | |
| MYSTERY LAKE | 64,920 | 0.2 | | | 221,782 | 0.7 | 54,109 | 0.2 | |
| PARK WEST | - , | | | | , - | | 13,750 | 0.1 | |
| PEMBINA TRAILS | | | | | | | 111,584 | 0.1 | |
| PINE CREEK | | | | | | | 9,075 | 0.1 | |
| PORTAGE LA PRAIRIE | | | | | | | 28,489 | 0.1 | |
| PRAIRIE ROSE | | | | | | | 24,750 | 0.1 | |
| PRAIRIE SPIRIT | | | | | | | 21,200 | 0.1 | |
| RED RIVER VALLEY | | | | | | | 22,248 | 0.1 | |
| RIVER EAST TRANSCONA | 465,443 | 0.3 | | | 15,500 | 0.0 | 91,550 | 0.1 | |
| ROLLING RIVER | | | | | | | 15,900 | 0.1 | |
| SEINE RIVER | | | | | 5,000 | 0.0 | 5,000 | 0.0 | |
| SEVEN OAKS | 71,953 | 0.1 | | | 87,942 | 0.1 | 655,294 | 0.8 | |
| SOUTHWEST HORIZON | | - | | | | | 69,363 | 0.4 | |
| ST. JAMES-ASSINIBOIA | 428,439 | 0.5 | 24,772 | 0.0 | 148,381 | 0.2 | 104,533 | 0.1 | |
| SUNRISE | | | | | | | 115,150 | 0.2 | |
| SWAN VALLEY | 4,000 | 0.0 | | | | | 55,151 | 0.3 | |
| TURTLE MOUNTAIN | | | | | | | 5,000 | 0.0 | |
| TURTLE RIVER | | | | | | | 9,213 | 0.1 | |
| WESTERN | | | | | 21,976 | 0.2 | 22,185 | 0.2 | |
| WINNIPEG | | | 2,050,000 | 0.7 | 165,000 | 0.1 | 4,319,400 | 1.5 | |
| PROVINCE | 1,902,805 | 0.1 | 2,075,372 | 0.1 | 1,525,820 | 0.1 | 7,937,725 | 0.5 | |
| WHITESHELL | | | | | | | 5,500 | 0.2 | |
| WPG. TECHNICAL COLLEGE | 282,098 | 3.3 | | | 618,874 | 7.3 | | | |

PAGE 9 OF 17

| | FUNCTION 500: DIVISIONAL ADMINISTRATION | | | | | | | | |
|------------------------|---|-----|------------|--------------------|--------------|-------|-----------------|-----|-------|
| | | | INSTRUCTIO | GMT. | BUSINESS AND | | | | |
| | BOARD OF TRUSTEES | | | AND ADMINISTRATION | | | ADMIN. SERVICES | | |
| | | | PER | | | PER | | | PER |
| DIVISION / DISTRICT | AMOUNT | % | PUPIL | AMOUNT | % | PUPIL | AMOUNT | % | PUPIL |
| BEAUTIFUL PLAINS | 101,792 | 0.8 | 71 | 117,503 | 0.9 | 82 | 273,323 | 2.2 | 191 |
| BORDER LAND | 167,550 | 0.7 | 70 | 118,441 | 0.5 | 50 | 474,488 | 2.0 | 199 |
| BRANDON | 245,400 | 0.4 | 36 | 545,200 | 1.0 | 81 | 994,900 | 1.8 | 148 |
| D.S.F.M. | 647,837 | 1.2 | 137 | 564,429 | 1.1 | 119 | 769,688 | 1.5 | 162 |
| EVERGREEN | 122,500 | 0.8 | 77 | 123,600 | 0.8 | 78 | 337,150 | 2.2 | 212 |
| FLIN FLON | 106,550 | 1.0 | 93 | 161,424 | 1.5 | 141 | 261,996 | 2.4 | 228 |
| FORT LA BOSSE | 158,300 | 1.1 | 113 | 118,540 | 0.9 | 85 | 235,090 | 1.7 | 168 |
| FRONTIER | 806,429 | 0.9 | 136 | 1,635,357 | 1.8 | 277 | 2,775,423 | 3.0 | 470 |
| GARDEN VALLEY | 136,835 | 0.5 | 39 | 284,150 | 1.1 | 80 | 340,925 | 1.3 | 96 |
| HANOVER | 206,638 | 0.4 | 30 | 425,433 | 0.9 | 62 | 837,729 | 1.7 | 121 |
| INTERLAKE | 181,500 | 0.7 | 60 | 335,625 | 1.2 | 111 | 492,375 | 1.8 | 163 |
| KELSEY | 84,400 | 0.6 | 50 | 109,542 | 0.7 | 65 | 419,850 | 2.7 | 248 |
| LAKESHORE | 95,525 | 0.7 | 74 | 112,700 | 0.9 | 87 | 218,200 | 1.7 | 168 |
| LORD SELKIRK | 263,650 | 0.6 | 59 | 275,455 | 0.7 | 61 | 715,890 | 1.7 | 160 |
| LOUIS RIEL | 405,926 | 0.3 | 29 | 723,290 | 0.6 | 51 | 3,066,226 | 2.4 | 217 |
| MOUNTAIN VIEW | 163,079 | 0.5 | 51 | 287,913 | 0.9 | 89 | 490,415 | 1.6 | 152 |
| MYSTERY LAKE | 180,351 | 0.5 | 55 | 294,694 | 0.9 | 89 | 669,088 | 2.0 | 203 |
| PARK WEST | 141,033 | 0.8 | 79 | 230,032 | 1.3 | 129 | 308,180 | 1.7 | 172 |
| PEMBINA TRAILS | 357,417 | 0.3 | 29 | 1,375,757 | 1.2 | 112 | 1,500,042 | 1.3 | 122 |
| PINE CREEK | 92,892 | 0.8 | 79 | 108,365 | 1.0 | 93 | 219,868 | 2.0 | 188 |
| PORTAGE LA PRAIRIE | 134,648 | 0.5 | 41 | 292,945 | 1.0 | 89 | 437,736 | 1.5 | 134 |
| PRAIRIE ROSE | 159,675 | 0.8 | 75 | 213,350 | 1.0 | 100 | 505,700 | 2.4 | 236 |
| PRAIRIE SPIRIT | 166,000 | 0.7 | 74 | 383,600 | 1.7 | 171 | 283,100 | 1.3 | 126 |
| RED RIVER VALLEY | 149,500 | 0.8 | 74 | 245,536 | 1.2 | 121 | 465,424 | 2.3 | 229 |
| RIVER EAST TRANSCONA | 352,000 | 0.2 | 21 | 1,297,405 | 0.9 | 79 | 1,960,740 | 1.4 | 119 |
| ROLLING RIVER | 175,500 | 0.9 | 92 | 174,670 | 0.9 | 92 | 377,450 | 2.0 | 199 |
| SEINE RIVER | 163,527 | 0.5 | 49 | 349,912 | 1.1 | 104 | 596,044 | 1.9 | 177 |
| SEVEN OAKS | 267,614 | 0.3 | 30 | 723,769 | 0.9 | 82 | 1,127,204 | 1.5 | 127 |
| SOUTHWEST HORIZON | 161,050 | 1.0 | 100 | 168,950 | 1.0 | 105 | 321,175 | 1.9 | 200 |
| ST. JAMES-ASSINIBOIA | 325,834 | 0.4 | 38 | 960,231 | 1.2 | 113 | 1,416,272 | 1.8 | 166 |
| SUNRISE | 220,140 | 0.5 | 47 | 468,220 | 1.0 | 100 | 1,050,878 | 2.2 | 225 |
| SWAN VALLEY | 155,410 | 0.9 | 93 | 179,638 | 1.0 | 108 | 319,172 | 1.9 | 191 |
| TURTLE MOUNTAIN | 87,500 | 0.9 | 82 | 116,451 | 1.1 | 109 | 285,977 | 2.8 | 267 |
| TURTLE RIVER | 76,950 | 1.0 | 94 | 45,787 | 0.6 | 56 | 226,583 | 2.9 | 278 |
| WESTERN | 103,540 | 0.8 | 70 | 115,311 | 0.9 | 77 | 212,251 | 1.7 | 143 |
| WINNIPEG | 702,700 | 0.2 | 23 | 1,685,900 | 0.6 | 55 | 5,195,400 | 1.8 | 171 |
| PROVINCE | 8,067,192 | 0.5 | 47 | 15,369,125 | 0.9 | 89 | 30,181,952 | 1.8 | 175 |
| WHITESHELL | 39,500 | 1.4 | 173 | 25,625 | 0.9 | 112 | 38,823 | 1.4 | 170 |
| WPG. TECHNICAL COLLEGE | 18,575 | 0.2 | 27 | 144,400 | 1.7 | 209 | 341,408 | 4.0 | 493 |

PAGE 10 OF 17

| | FUNCTION 500: (CONT'D) | | | | | | |
|------------------------|------------------------|-----|-------|--|--|--|--|
| | MANAGEMENT | | | | | | |
| | | | FS | | | | |
| | | | PER | | | | |
| DIVISION / DISTRICT | AMOUNT | % | PUPIL | | | | |
| | AMOONT | 78 | FOFIL | | | | |
| BEAUTIFUL PLAINS | | | | | | | |
| BORDER LAND | 20,925 | 0.1 | 9 | | | | |
| BRANDON | 98,300 | 0.2 | 15 | | | | |
| D.S.F.M. | 105,605 | 0.2 | 22 | | | | |
| EVERGREEN | | | _ | | | | |
| FLIN FLON | 8,500 | 0.1 | 7 | | | | |
| FORT LA BOSSE | 39,410 | 0.3 | 28 | | | | |
| FRONTIER | 350,150 | 0.4 | 59 | | | | |
| GARDEN VALLEY | 37,000 | 0.1 | 10 | | | | |
| HANOVER | 9,200 | 0.0 | 1 | | | | |
| INTERLAKE | 9,000 | 0.0 | 3 | | | | |
| KELSEY | | | | | | | |
| LAKESHORE | | | | | | | |
| LORD SELKIRK | 30,100 | 0.1 | 7 | | | | |
| LOUIS RIEL | 88,948 | 0.1 | 6 | | | | |
| MOUNTAIN VIEW | 20,000 | 0.1 | 6 | | | | |
| MYSTERY LAKE | 144,378 | 0.4 | 44 | | | | |
| PARK WEST | 9,000 | 0.1 | 5 | | | | |
| PEMBINA TRAILS | 524,224 | 0.4 | 43 | | | | |
| PINE CREEK | 10,650 | 0.1 | 9 | | | | |
| PORTAGE LA PRAIRIE | 7,000 | 0.0 | 2 | | | | |
| PRAIRIE ROSE | 19,900 | 0.1 | 9 | | | | |
| PRAIRIE SPIRIT | 6,000 | 0.0 | 3 | | | | |
| RED RIVER VALLEY | 20,000 | 0.1 | 10 | | | | |
| RIVER EAST TRANSCONA | 857,500 | 0.6 | 52 | | | | |
| ROLLING RIVER | | | | | | | |
| SEINE RIVER | 66,975 | 0.2 | 20 | | | | |
| SEVEN OAKS | 256,322 | 0.3 | 29 | | | | |
| SOUTHWEST HORIZON | 12,900 | 0.1 | 8 | | | | |
| ST. JAMES-ASSINIBOIA | 122,404 | 0.2 | 14 | | | | |
| SUNRISE | 65,290 | 0.1 | 14 | | | | |
| SWAN VALLEY | 26,000 | 0.2 | 16 | | | | |
| TURTLE MOUNTAIN | | | | | | | |
| TURTLE RIVER | 1,000 | 0.0 | 1 | | | | |
| WESTERN | 16,469 | 0.1 | 11 | | | | |
| WINNIPEG | 1,019,700 | 0.3 | 33 | | | | |
| PROVINCE | 4,002,850 | 0.2 | 23 | | | | |
| WHITESHELL | 6,200 | 0.2 | 27 | | | | |
| WPG. TECHNICAL COLLEGE | 297,234 | 3.5 | 429 | | | | |

| PAGE 11 OF 17 |
|---------------|
|---------------|

| | FUNCTION 600: INSTRUCTIONAL & PUPIL SUPPORT SERVICES | | | | | | | | |
|------------------------|--|-----|---------|-----------------------|-----|-------|------------|------------|------------|
| | CURRICULUM CONSULTING AND | | | CURRICULUM CONSULTING | | LIB | RARY/ | | |
| | DEVELOPMENT | | TRATION | AND DEVELOPMENT | | MEDIA | CENTR | E | |
| | | | PER | | | PER | | | PER |
| DIVISION / DISTRICT | AMOUNT | % | PUPIL | AMOUNT | % | PUPIL | AMOUNT | % | PUPIL |
| BEAUTIFUL PLAINS | | | | | | | 168,141 | 1.3 | 117 |
| BORDER LAND | | | | | | | 230,765 | 1.0 | 97 |
| BRANDON | | | | 123,400 | 0.2 | 18 | 899,000 | 1.6 | 133 |
| D.S.F.M. | 113,968 | 0.2 | 25 | 608,345 | 1.1 | 128 | 875,606 | 1.7 | 185 |
| EVERGREEN | -, | | - | 127,210 | 0.8 | 80 | 168,850 | 1.1 | 106 |
| FLIN FLON | | | | , - | 0.0 | | 131,295 | 1.2 | 114 |
| FORT LA BOSSE | | | | 65,430 | 0.5 | 47 | 194,501 | 1.4 | 139 |
| FRONTIER | | | | 1,536,816 | 1.7 | 260 | 1,583,130 | 1.7 | 268 |
| GARDEN VALLEY | | | | 123,000 | 0.5 | 35 | 350,750 | 1.4 | 99 |
| HANOVER | 13,693 | 0.0 | 2 | 210,599 | 0.4 | 30 | 742,619 | 1.5 | 108 |
| INTERLAKE | 10,000 | 0.0 | 2 | 78,715 | 0.4 | 26 | 479,528 | 1.7 | 159 |
| KELSEY | 10,000 | 0.1 | 6 | 42,400 | 0.3 | 25 | 187,090 | 1.2 | 100 |
| LAKESHORE | 10,000 | 0.1 | Ũ | 42,400 | 0.5 | 20 | 149,540 | 1.2 | 115 |
| LORD SELKIRK | | | | 90,900 | 0.2 | 20 | 602,830 | 1.4 | 135 |
| LOUIS RIEL | 105,908 | 0.1 | 8 | 1,349,515 | 1.0 | 95 | 3,418,913 | 2.7 | 242 |
| MOUNTAIN VIEW | 12,119 | 0.1 | 4 | 174,381 | 0.6 | 54 | 422.137 | 2.7 1.4 | 131 |
| MYSTERY LAKE | 38,886 | | 12 | 289,310 | | 88 | , - | 2.5 | 248 |
| PARK WEST | 30,000 | 0.1 | 12 | 54,379 | 0.9 | 30 | 817,438 | | 240 124 |
| PEMBINA TRAILS | 288,918 | 0.0 | 24 | | 0.3 | 30 | 221,365 | 1.2 | |
| | 200,910 | 0.2 | 24 | 465,611 | 0.4 | 30 | 2,676,154 | 2.3 | 218 |
| PINE CREEK | | | | 405.045 | 0.5 | 44 | 276,978 | 2.5 | 237 |
| PORTAGE LA PRAIRIE | | | | 135,215 | 0.5 | 41 | 470,852 | 1.7 | 144 |
| PRAIRIE ROSE | 04,000 | 0.4 | | 05 000 | | 00 | 242,350 | 1.2 | 113 |
| | 31,600 | 0.1 | 14 | 65,300 | 0.3 | 29 | 302,500 | 1.3 | 135 |
| RED RIVER VALLEY | 5,583 | 0.0 | 3 | 72,276 | 0.4 | 36 | 224,101 | 1.1 | 111 |
| RIVER EAST TRANSCONA | 241,800 | 0.2 | 15 | 617,490 | 0.4 | 38 | 3,679,420 | 2.5 | 224 |
| ROLLING RIVER | 35,370 | 0.2 | 19 | 133,725 | 0.7 | 70 | 215,825 | 1.2 | 114 |
| SEINE RIVER | | | _ | 40,125 | 0.1 | 12 | 357,870 | 1.2 | 107 |
| SEVEN OAKS | 62,608 | 0.1 | 7 | 181,644 | 0.2 | 21 | 1,410,685 | 1.8 | 159 |
| SOUTHWEST HORIZON | | | | | | | 207,587 | 1.2 | 129 |
| ST. JAMES-ASSINIBOIA | | | | 1,285,912 | 1.6 | 151 | 1,152,577 | 1.5 | 135 |
| SUNRISE | 33,036 | 0.1 | 7 | 414,589 | 0.8 | 89 | 545,656 | 1.1 | 117 |
| SWAN VALLEY | 11,464 | 0.1 | 7 | | | | 249,882 | 1.5 | 150 |
| TURTLE MOUNTAIN | | | | 8,000 | 0.1 | 7 | 132,664 | 1.3 | 124 |
| TURTLE RIVER | | | | | | | 119,694 | 1.5 | 147 |
| WESTERN | | | | 22,844 | 0.2 | 15 | 184,258 | 1.5 | 124 |
| WINNIPEG | 164,300 | 0.1 | 6 | 750,900 | 0.3 | 25 | 2,939,300 | 1.0 | 97 |
| PROVINCE | 1,169,253 | 0.1 | 7 | 9,068,031 | 0.6 | 52 | 27,031,851 | 1.6 | 156 |
| WHITESHELL | | | | 15,000 | 0.5 | 66 | 13,775 | 0.5 | 60 |
| WPG. TECHNICAL COLLEGE | | | | 194,924 | 2.3 | 281 | 62,744 | 0.7 | 91 |

| | FUNCTION 600: INST | RUCTIONAL & | | RT SERVICES (CONT'I |) | | | |
|------------------------|--------------------|-------------------|-------|---------------------|-------|-------|--|--|
| | | PROFESSIONAL AND | | | | | | |
| | | STAFF DEVELOPMENT | | | OTHER | | | |
| | | PER | | | | PER | | |
| DIVISION / DISTRICT | AMOUNT | % | PUPIL | AMOUNT | % | PUPIL | | |
| BEAUTIFUL PLAINS | 106,848 | 0.8 | 75 | 8,031 | 0.1 | 6 | | |
| BORDER LAND | 246,743 | 1.0 | 103 | 70,694 | 0.3 | 30 | | |
| BRANDON | 657,200 | 1.2 | 97 | 56,400 | 0.1 | 8 | | |
| D.S.F.M. | 330,132 | 0.6 | 70 | 12,744 | 0.0 | 3 | | |
| EVERGREEN | 161,585 | 1.1 | 102 | 3,500 | 0.0 | 2 | | |
| FLIN FLON | 69,574 | 0.6 | 61 | 70,441 | 0.6 | 61 | | |
| FORT LA BOSSE | 103,240 | 0.7 | 74 | 11,500 | 0.0 | 8 | | |
| FRONTIER | 591,358 | 0.6 | 100 | 1,420,232 | 1.5 | 240 | | |
| GARDEN VALLEY | 181,700 | 0.7 | 51 | 30,800 | 0.1 | 9 | | |
| HANOVER | 384,423 | 0.8 | 56 | 250,357 | 0.5 | 36 | | |
| INTERLAKE | 462,101 | 1.7 | 153 | 68,556 | 0.2 | 23 | | |
| KELSEY | 100,000 | 0.7 | 59 | 22,185 | 0.1 | 13 | | |
| LAKESHORE | 206.500 | 1.6 | 159 | | 0.1 | 10 | | |
| LORD SELKIRK | 435.350 | 1.0 | 97 | 74,065 | 0.2 | 17 | | |
| LOUIS RIEL | 2,212,663 | 1.7 | 156 | 135,324 | 0.2 | 10 | | |
| MOUNTAIN VIEW | 239,300 | 0.8 | 74 | 231,461 | 0.7 | 72 | | |
| MYSTERY LAKE | 283,702 | 0.9 | 86 | 83,303 | 0.3 | 25 | | |
| PARK WEST | 128,604 | 0.0 | 72 | 500 | 0.0 | 0 | | |
| PEMBINA TRAILS | 1,334,774 | 1.1 | 109 | 264,405 | 0.0 | 22 | | |
| PINE CREEK | 89,760 | 0.8 | 77 | 2,200 | 0.2 | 2 | | |
| PORTAGE LA PRAIRIE | 145,339 | 0.5 | 44 | 109,088 | 0.4 | 33 | | |
| PRAIRIE ROSE | 124,250 | 0.6 | 58 | 5,650 | 0.0 | 3 | | |
| PRAIRIE SPIRIT | 140,000 | 0.6 | 63 | 20,000 | 0.0 | 9 | | |
| RED RIVER VALLEY | 114,713 | 0.6 | 57 | 20,000 | 0.1 | 5 | | |
| RIVER EAST TRANSCONA | 1,820,804 | 1.3 | 111 | 368,000 | 0.3 | 22 | | |
| ROLLING RIVER | 184,200 | 1.0 | 97 | 16,000 | 0.0 | 8 | | |
| SEINE RIVER | 318,208 | 1.0 | 95 | 6,967 | 0.0 | 2 | | |
| SEVEN OAKS | 522,310 | 0.7 | 59 | 141,718 | 0.0 | 16 | | |
| SOUTHWEST HORIZON | 144,767 | 0.7 | 90 | 141,710 | 0.2 | 10 | | |
| ST. JAMES-ASSINIBOIA | 460,798 | 0.9 | 54 | 253,428 | 0.3 | 30 | | |
| SUNRISE | 243,360 | 0.5 | 52 | 64,154 | 0.3 | 14 | | |
| SWAN VALLEY | 103,500 | 0.6 | 62 | 01,101 | 0.1 | | | |
| | 71,117 | 0.0 | 66 | 108,800 | 1.1 | 102 | | |
| TURTLE RIVER | 51,460 | 0.6 | 63 | 2,500 | 0.0 | 3 | | |
| WESTERN | 91,119 | 0.0 | 61 | 136,981 | 1.1 | 92 | | |
| WINNIPEG | 2,345,100 | 0.7 | 77 | 3,176,300 | 1.1 | 104 | | |
| PROVINCE | 15,206,602 | 0.9 | 88 | 7,226,284 | 0.4 | 42 | | |
| WHITESHELL | 13,900 | 0.5 | 61 | | | | | |
| WPG. TECHNICAL COLLEGE | 38,730 | 0.5 | 56 | | | | | |

| | FUNCTION 700: 1 | TRANSPORTATIO | ON OF PUPILS | | | |
|------------------------|-----------------|---------------|--------------|------|-----------|------------|
| | | | | | ALLOWANC | ES IN LIEU |
| | ADMINIST | RATION | REGULAR | | OF TRANSP | ORTATION |
| DIVISION / DISTRICT | AMOUNT | % | AMOUNT | % | AMOUNT | % |
| BEAUTIFUL PLAINS | 48,422 | 0.4 | 817,477 | 6.5 | 2,600 | 0.0 |
| BORDER LAND | 70,737 | 0.3 | 1,626,328 | 6.9 | | |
| BRANDON | 106,000 | 0.2 | 1,489,000 | 2.7 | | |
| D.S.F.M. | 144,998 | 0.3 | 4,740,338 | 9.0 | 319,879 | 0.6 |
| EVERGREEN | 56,820 | 0.4 | 919,000 | 6.0 | 7,000 | 0.0 |
| FLIN FLON | | | 256,063 | 2.4 | 255 | 0.0 |
| FORT LA BOSSE | 45,610 | 0.3 | 1,109,358 | 8.0 | | |
| FRONTIER | 167,567 | 0.2 | 3,794,524 | 4.1 | 77,433 | 0.1 |
| GARDEN VALLEY | 32,000 | 0.1 | 903,200 | 3.5 | 22,450 | 0.1 |
| HANOVER | 175,143 | 0.4 | 2,506,211 | 5.0 | 20,250 | 0.0 |
| INTERLAKE | 125,000 | 0.5 | 1,681,000 | 6.1 | 9,000 | 0.0 |
| KELSEY | 66,910 | 0.4 | 415,850 | 2.7 | 4,200 | 0.0 |
| LAKESHORE | 46,536 | 0.4 | 1,271,400 | 10.0 | | |
| LORD SELKIRK | 136,800 | 0.3 | 1,964,670 | 4.6 | 13,000 | 0.0 |
| LOUIS RIEL | 252,224 | 0.2 | 2,334,835 | 1.8 | 10,000 | 0.0 |
| MOUNTAIN VIEW | 136,193 | 0.4 | 2,055,512 | 6.6 | 7,500 | 0.0 |
| MYSTERY LAKE | | | 2,600 | 0.0 | 91,500 | 0.3 |
| PARK WEST | 49,372 | 0.3 | 1,684,337 | 9.5 | 6,000 | 0.0 |
| PEMBINA TRAILS | 163,289 | 0.1 | 1,381,069 | 1.2 | 55,000 | 0.0 |
| PINE CREEK | 46,850 | 0.4 | 956,100 | 8.7 | | |
| PORTAGE LA PRAIRIE | 63,434 | 0.2 | 834,656 | 2.9 | | |
| PRAIRIE ROSE | 50,750 | 0.2 | 1,619,550 | 7.7 | 3,000 | 0.0 |
| PRAIRIE SPIRIT | 43,300 | 0.2 | 1,919,500 | 8.5 | | |
| RED RIVER VALLEY | 47,646 | 0.2 | 1,880,548 | 9.5 | | |
| RIVER EAST TRANSCONA | 297,400 | 0.2 | 2,346,300 | 1.6 | 48,700 | 0.0 |
| ROLLING RIVER | 48,310 | 0.3 | 1,243,590 | 6.7 | 9,250 | 0.0 |
| SEINE RIVER | 131,354 | 0.4 | 1,646,412 | 5.4 | 8,000 | 0.0 |
| SEVEN OAKS | 217,483 | 0.3 | 1,971,181 | 2.5 | 20,000 | 0.0 |
| SOUTHWEST HORIZON | 59,590 | 0.4 | 1,448,700 | 8.6 | 5,000 | 0.0 |
| ST. JAMES-ASSINIBOIA | 91,104 | 0.1 | 1,156,963 | 1.5 | 21,000 | 0.0 |
| SUNRISE | 310,915 | 0.6 | 3,267,131 | 6.7 | 10,000 | 0.0 |
| SWAN VALLEY | 69,155 | 0.4 | 1,236,458 | 7.2 | | |
| TURTLE MOUNTAIN | 12,482 | 0.1 | 743,151 | 7.3 | | |
| TURTLE RIVER | 22,892 | 0.3 | 693,711 | 8.7 | 4,000 | 0.1 |
| WESTERN | 16,942 | 0.1 | 433,156 | 3.5 | 9,650 | 0.1 |
| WINNIPEG | 216,500 | 0.1 | 3,911,000 | 1.3 | | |
| PROVINCE | 3,569,728 | 0.2 | 58,260,879 | 3.5 | 784,667 | 0.0 |
| WHITESHELL | | | 14,000 | 0.5 | | |
| WPG. TECHNICAL COLLEGE | | | | | | |

| | FUNCTION 700: TRANSPORTATION (CONT'D) | | | | | | | |
|------------------------|---------------------------------------|-------|-------------|-----|--|--|--|--|
| | BOARDIN | IG OF | FIELD TRIPS | | | | | |
| | STUDE | NTS | AND OT | HER | | | | |
| DIVISION / DISTRICT | AMOUNT | % | AMOUNT | % | | | | |
| BEAUTIFUL PLAINS | | | 103,800 | 0.8 | | | | |
| BORDER LAND | | | 170,500 | 0.7 | | | | |
| BRANDON | | | 33,400 | 0.1 | | | | |
| D.S.F.M. | 19,200 | 0.0 | 151,149 | 0.3 | | | | |
| EVERGREEN | | | 24,000 | 0.2 | | | | |
| FLIN FLON | | | 52,721 | 0.5 | | | | |
| FORT LA BOSSE | 1,500 | 0.0 | 31,000 | 0.2 | | | | |
| FRONTIER | 1,938,441 | 2.1 | 511,601 | 0.6 | | | | |
| GARDEN VALLEY | | | 50,000 | 0.2 | | | | |
| HANOVER | | | 204,396 | 0.4 | | | | |
| INTERLAKE | | | 90,000 | 0.3 | | | | |
| KELSEY | | | 48,580 | 0.3 | | | | |
| LAKESHORE | | | | | | | | |
| LORD SELKIRK | | | 65,800 | 0.2 | | | | |
| LOUIS RIEL | | | 15,000 | 0.0 | | | | |
| MOUNTAIN VIEW | | | 110,585 | 0.4 | | | | |
| MYSTERY LAKE | | | 63,890 | 0.2 | | | | |
| PARK WEST | | | 64,580 | 0.4 | | | | |
| PEMBINA TRAILS | | | 45,000 | 0.0 | | | | |
| PINE CREEK | | | 23,000 | 0.2 | | | | |
| PORTAGE LA PRAIRIE | | | 41,000 | 0.1 | | | | |
| PRAIRIE ROSE | | | 8,000 | 0.0 | | | | |
| PRAIRIE SPIRIT | | | 45,000 | 0.2 | | | | |
| RED RIVER VALLEY | | | 77,291 | 0.4 | | | | |
| RIVER EAST TRANSCONA | | | | | | | | |
| ROLLING RIVER | | | 43,000 | 0.2 | | | | |
| SEINE RIVER | | | 51,020 | 0.2 | | | | |
| SEVEN OAKS | | | 178,000 | 0.2 | | | | |
| SOUTHWEST HORIZON | | | 9,500 | 0.1 | | | | |
| ST. JAMES-ASSINIBOIA | | | 58,594 | 0.1 | | | | |
| SUNRISE | | | 84,104 | 0.2 | | | | |
| SWAN VALLEY | | | 39,931 | 0.2 | | | | |
| TURTLE MOUNTAIN | | | 9,000 | 0.1 | | | | |
| TURTLE RIVER | | | 30,426 | 0.4 | | | | |
| WESTERN | | | 20,799 | 0.2 | | | | |
| WINNIPEG | | | 296,000 | 0.1 | | | | |
| PROVINCE | 1,959,141 | 0.1 | 2,850,667 | 0.2 | | | | |
| WHITESHELL | | | 23,000 | 0.8 | | | | |
| WPG. TECHNICAL COLLEGE | | | | | | | | |

| | FUNCTION 800: OPERATIONS AND MAINTENANCE | | | | | | | |
|------------------------|--|--------|------------------|-------|------------|-----|--|--|
| | | | SCHOOL BUILDINGS | | | | | |
| | ADMINIST | RATION | MAINTEI | NANCE | REPA | IRS | | |
| DIVISION / DISTRICT | AMOUNT | % | AMOUNT | % | AMOUNT | % | | |
| BEAUTIFUL PLAINS | 51,221 | 0.4 | 1,119,534 | 8.9 | 154,000 | 1.2 | | |
| BORDER LAND | 63,351 | 0.3 | 1,998,956 | 8.5 | 447,500 | 1.9 | | |
| BRANDON | 181,200 | 0.3 | 4,944,300 | 8.9 | 316,800 | 0.6 | | |
| D.S.F.M. | 245,571 | 0.5 | 4,975,369 | 9.4 | 550,000 | 1.0 | | |
| EVERGREEN | 57,020 | 0.4 | 1,513,660 | 9.9 | 174,000 | 1.1 | | |
| FLIN FLON | 56,171 | 0.5 | 1,572,694 | 14.5 | 100,000 | 0.9 | | |
| FORT LA BOSSE | 60,770 | 0.4 | 1,354,120 | 9.7 | 267,000 | 1.9 | | |
| FRONTIER | 225,907 | 0.2 | 12,646,111 | 13.6 | 725,000 | 0.8 | | |
| GARDEN VALLEY | 73,525 | 0.3 | 2,054,800 | 8.0 | 75,000 | 0.3 | | |
| HANOVER | 107,138 | 0.2 | 4,602,141 | 9.2 | 578,923 | 1.2 | | |
| INTERLAKE | 153,000 | 0.6 | 2,269,000 | 8.2 | 430,000 | 1.6 | | |
| KELSEY | 66,910 | 0.4 | 1,713,600 | 11.2 | 111,700 | 0.7 | | |
| LAKESHORE | 42,736 | 0.3 | 918,050 | 7.2 | 95,000 | 0.7 | | |
| LORD SELKIRK | 173,230 | 0.4 | 4,024,345 | 9.5 | 268,500 | 0.6 | | |
| LOUIS RIEL | 602,242 | 0.5 | 12,745,351 | 9.9 | 506,720 | 0.4 | | |
| MOUNTAIN VIEW | 135,616 | 0.4 | 3,075,723 | 9.9 | 175,560 | 0.6 | | |
| MYSTERY LAKE | 162,613 | 0.5 | 3,437,015 | 10.4 | 355,634 | 1.1 | | |
| PARK WEST | 50,847 | 0.3 | 1,718,245 | 9.7 | 153,660 | 0.9 | | |
| PEMBINA TRAILS | 635,539 | 0.5 | 10,019,998 | 8.4 | 957,500 | 0.8 | | |
| PINE CREEK | 46,850 | 0.4 | 929,650 | 8.5 | 216,000 | 2.0 | | |
| PORTAGE LA PRAIRIE | 191,577 | 0.7 | 3,134,225 | 11.0 | 152,435 | 0.5 | | |
| PRAIRIE ROSE | 50,900 | 0.2 | 1,779,975 | 8.5 | 225,900 | 1.1 | | |
| PRAIRIE SPIRIT | 59,800 | 0.3 | 2,294,700 | 10.2 | 216,600 | 1.0 | | |
| RED RIVER VALLEY | 57,230 | 0.3 | 1,785,672 | 9.0 | 266,976 | 1.3 | | |
| RIVER EAST TRANSCONA | 639,550 | 0.4 | 16,706,379 | 11.5 | 492,650 | 0.3 | | |
| ROLLING RIVER | 49,000 | 0.3 | 1,873,500 | 10.1 | 100,000 | 0.5 | | |
| SEINE RIVER | 98,388 | 0.3 | 2,871,198 | 9.3 | 201,486 | 0.7 | | |
| SEVEN OAKS | 355,765 | 0.5 | 7,540,344 | 9.7 | 791,365 | 1.0 | | |
| SOUTHWEST HORIZON | 57,500 | 0.3 | 1,497,800 | 8.9 | 180,200 | 1.1 | | |
| ST. JAMES-ASSINIBOIA | 262,315 | 0.3 | 7,211,339 | 9.1 | 895,373 | 1.1 | | |
| SUNRISE | 212,643 | 0.4 | 3,680,309 | 7.5 | 127,500 | 0.3 | | |
| SWAN VALLEY | 53,981 | 0.3 | 1,540,041 | 9.0 | 96,799 | 0.6 | | |
| TURTLE MOUNTAIN | 42,112 | 0.4 | 736,318 | 7.2 | 93,900 | 0.9 | | |
| TURTLE RIVER | 21,092 | 0.3 | 767,588 | 9.7 | 52,980 | 0.7 | | |
| WESTERN | 49,818 | 0.4 | 1,027,260 | 8.4 | 137,620 | 1.1 | | |
| WINNIPEG | 1,011,700 | 0.3 | 31,302,300 | 10.6 | 3,631,000 | 1.2 | | |
| PROVINCE | 6,404,828 | 0.4 | 163,381,610 | 9.9 | 14,321,281 | 0.9 | | |
| WHITESHELL | 4,781 | 0.2 | 342,540 | 12.5 | | | | |
| WPG. TECHNICAL COLLEGE | 11,809 | 0.1 | 827,418 | 9.7 | 55,372 | 0.6 | | |

ANAL OPE

| YSIS OF EXPENDITURE BY PROGRAM | |
|--------------------------------|--|
| ERATING FUND 2007/2008 BUDGET | |

| | FUNCTION 800: (CONT'D) | | | | | | | |
|------------------------|------------------------|-----|---------------------|-----|--|--|--|--|
| | | | | | | | | |
| | | | GROUNDS AMOUNT % | | | | | |
| DIVISION / DISTRICT | AMOUNT | % | AMOUNT | | | | | |
| BEAUTIFUL PLAINS | 47,721 | 0.4 | 18,200 | 0.1 | | | | |
| BORDER LAND | 186,832 | 0.8 | 67,450 | 0.3 | | | | |
| BRANDON | 219,100 | 0.4 | 101,300 | 0.2 | | | | |
| D.S.F.M. | 171,170 | 0.3 | 170,000 | 0.3 | | | | |
| EVERGREEN | 108,950 | 0.7 | 45,000 | 0.3 | | | | |
| FLIN FLON | 4,875 | 0.0 | 24,000 | 0.2 | | | | |
| FORT LA BOSSE | 69,800 | 0.5 | 43,000 | 0.3 | | | | |
| FRONTIER | 2,326,403 | 2.5 | 72,300 | 0.1 | | | | |
| GARDEN VALLEY | 19,400 | 0.1 | 22,000 | 0.1 | | | | |
| HANOVER | 178,721 | 0.4 | 192,077 | 0.4 | | | | |
| INTERLAKE | 139,000 | 0.5 | 119,000 | 0.4 | | | | |
| KELSEY | 42,835 | 0.3 | 2,500 | 0.0 | | | | |
| LAKESHORE | 37,400 | 0.3 | 9,000 | 0.1 | | | | |
| LORD SELKIRK | 153,610 | 0.4 | 113,800 | 0.3 | | | | |
| LOUIS RIEL | 325,000 | 0.3 | 315,000 | 0.2 | | | | |
| MOUNTAIN VIEW | 186,241 | 0.6 | 41,700 | 0.1 | | | | |
| MYSTERY LAKE | 149,099 | 0.4 | 193,364 | 0.6 | | | | |
| PARK WEST | 48,009 | 0.3 | 38,500 | 0.2 | | | | |
| PEMBINA TRAILS | 424,047 | 0.4 | 282,141 | 0.2 | | | | |
| PINE CREEK | 59,772 | 0.5 | 20,135 | 0.2 | | | | |
| PORTAGE LA PRAIRIE | 37,575 | 0.1 | 46,500 | 0.2 | | | | |
| PRAIRIE ROSE | 125,075 | 0.6 | 49,400 | 0.2 | | | | |
| PRAIRIE SPIRIT | 95,700 | 0.4 | 90,000 | 0.4 | | | | |
| RED RIVER VALLEY | 88,996 | 0.4 | 89,400 | 0.5 | | | | |
| RIVER EAST TRANSCONA | 247,700 | 0.2 | 99,250 | 0.1 | | | | |
| ROLLING RIVER | 53,650 | 0.3 | 61,200 | 0.3 | | | | |
| SEINE RIVER | 123,511 | 0.4 | 151,893 | 0.5 | | | | |
| SEVEN OAKS | 414,772 | 0.5 | 182,341 | 0.2 | | | | |
| SOUTHWEST HORIZON | 20,000 | 0.1 | 30,000 | 0.2 | | | | |
| ST. JAMES-ASSINIBOIA | 368,423 | 0.5 | 340,719 | 0.4 | | | | |
| SUNRISE | 171,801 | 0.4 | 114,000 | 0.2 | | | | |
| SWAN VALLEY | 97,706 | 0.6 | 83,109 | 0.5 | | | | |
| TURTLE MOUNTAIN | 50,900 | 0.5 | 6,000 | 0.1 | | | | |
| TURTLE RIVER | 31,150 | 0.4 | 18,500 | 0.2 | | | | |
| WESTERN | 14,180 | 0.1 | 9,000 | 0.1 | | | | |
| WINNIPEG | 1,813,800 | 0.6 | 596,000 | 0.2 | | | | |
| PROVINCE | 8,652,924 | 0.5 | 3,857,779 | 0.2 | | | | |
| WHITESHELL | | | 4,200 | 0.2 | | | | |
| WPG. TECHNICAL COLLEGE | | | 28,300 | 0.3 | | | | |

ANALYSIS OF **OPERATING FUND 2007/2008 BUDGET**

- 34 -

| EXPENDITURE BY PROGRAM | |
|------------------------|--|
| | |

| | FUNCTION 900: FISCAL | | | | | | | | |
|------------------------|----------------------|-------|----------------|-----|--|--|--|--|--|
| | | | HEALTH AND | | | | | | |
| | DEBT SEF | VICES | EDUCATION LEVY | | | | | | |
| DIVISION / DISTRICT | AMOUNT | % | AMOUNT | % | | | | | |
| BEAUTIFUL PLAINS | 23,000 | 0.2 | 202,000 | 1.6 | | | | | |
| BORDER LAND | 60,000 | 0.3 | 371,945 | 1.6 | | | | | |
| BRANDON | 15,000 | 0.0 | 936,600 | 1.7 | | | | | |
| D.S.F.M. | 100,000 | 0.2 | 780,000 | 1.5 | | | | | |
| EVERGREEN | 40,000 | 0.3 | 220,000 | 1.4 | | | | | |
| FLIN FLON | 35,000 | 0.3 | 175,000 | 1.6 | | | | | |
| FORT LA BOSSE | 102,000 | 0.7 | 216,000 | 1.6 | | | | | |
| FRONTIER | 300,000 | 0.3 | 1,300,000 | 1.4 | | | | | |
| GARDEN VALLEY | 36,000 | 0.1 | 356,000 | 1.4 | | | | | |
| HANOVER | 225,000 | 0.5 | 800,000 | 1.6 | | | | | |
| INTERLAKE | 90,000 | 0.3 | 460,000 | 1.7 | | | | | |
| KELSEY | 40,000 | 0.3 | 245,000 | 1.6 | | | | | |
| LAKESHORE | 25,000 | 0.2 | 200,000 | 1.6 | | | | | |
| LORD SELKIRK | 75,000 | 0.2 | 697,505 | 1.6 | | | | | |
| LOUIS RIEL | 150,000 | 0.1 | 2,156,338 | 1.7 | | | | | |
| MOUNTAIN VIEW | 90,000 | 0.3 | 466,809 | 1.5 | | | | | |
| MYSTERY LAKE | 68,000 | 0.2 | 475,000 | 1.4 | | | | | |
| PARK WEST | 35,000 | 0.2 | 290,000 | 1.6 | | | | | |
| PEMBINA TRAILS | 210,000 | 0.2 | 2,010,000 | 1.7 | | | | | |
| PINE CREEK | 1,500 | 0.0 | 172,277 | 1.6 | | | | | |
| PORTAGE LA PRAIRIE | 25,000 | 0.1 | 463,427 | 1.6 | | | | | |
| PRAIRIE ROSE | 15,000 | 0.1 | 341,000 | 1.6 | | | | | |
| PRAIRIE SPIRIT | 40,000 | 0.2 | 350,000 | 1.6 | | | | | |
| RED RIVER VALLEY | 45,000 | 0.2 | 315,026 | 1.6 | | | | | |
| RIVER EAST TRANSCONA | 50,000 | 0.0 | 2,419,000 | 1.7 | | | | | |
| ROLLING RIVER | 70,000 | 0.4 | 306,000 | 1.6 | | | | | |
| SEINE RIVER | 12,000 | 0.0 | 483,016 | 1.6 | | | | | |
| SEVEN OAKS | 100,000 | 0.1 | 1,299,453 | 1.7 | | | | | |
| SOUTHWEST HORIZON | 65,000 | 0.4 | 250,000 | 1.5 | | | | | |
| ST. JAMES-ASSINIBOIA | 30,000 | 0.0 | 1,295,159 | 1.6 | | | | | |
| SUNRISE | 120,000 | 0.2 | 782,800 | 1.6 | | | | | |
| SWAN VALLEY | 4,000 | 0.0 | 271,000 | 1.6 | | | | | |
| TURTLE MOUNTAIN | 25,000 | 0.2 | 135,000 | 1.3 | | | | | |
| TURTLE RIVER | 5,000 | 0.1 | 118,104 | 1.5 | | | | | |
| WESTERN | 43,285 | 0.4 | 190,834 | 1.6 | | | | | |
| WINNIPEG | 150,000 | 0.1 | 5,019,500 | 1.7 | | | | | |
| PROVINCE | 2,519,785 | 0.2 | 26,569,793 | 1.6 | | | | | |
| WHITESHELL | | | 17,500 | 0.6 | | | | | |
| WPG. TECHNICAL COLLEGE | 30,000 | 0.4 | 105,592 | 1.2 | | | | | |

ANALYSIS OF TRANSPORTATION EXPENDITURES OPERATING FUND 2007/2008 BUDGET

| | REGULAR TRANSPORTATION | | | | | | | | | | |
|------------------------|------------------------|-------------|-------|------------|---------|------------|---------|--|--|--|--|
| | | | (PR | OGRAM 720) | | | | | | | |
| | | TRANSPORTED | PER | TOTAL KM. | COST | LOADED | COST | | | | |
| DIVISION / DISTRICT | AMOUNT | PUPILS | PUPIL | (ROUTES) | PER KM. | KM. | PER KM. | | | | |
| BEAUTIFUL PLAINS | 817,477 | 720 | 1,135 | 660,000 | 1.24 | 470,000 | 1.74 | | | | |
| BORDER LAND | 1,626,328 | 1,413 | 1,151 | 1,172,339 | 1.39 | 739,052 | 2.20 | | | | |
| BRANDON | 1,489,000 | 1,737 | 857 | 743,628 | 2.00 | 446,958 | 3.33 | | | | |
| D.S.F.M. | 4,740,338 | 3,749 | 1,264 | 1,431,642 | 3.31 | 1,413,042 | 3.35 | | | | |
| EVERGREEN | 919,000 | 1,037 | 886 | 635,000 | 1.45 | 470,000 | 1.96 | | | | |
| FLIN FLON | 256,063 | 242 | 1,058 | 69,920 | 3.66 | 48,576 | 5.27 | | | | |
| FORT LA BOSSE | 1,109,358 | 608 | 1,825 | 1,005,000 | 1.10 | 645,000 | 1.72 | | | | |
| FRONTIER | 3,794,524 | 4,630 | 820 | 1,100,892 | 3.45 | 761,130 | 4.99 | | | | |
| GARDEN VALLEY | 903,200 | 2,166 | 417 | 539,000 | 1.68 | 360,000 | 2.51 | | | | |
| HANOVER | 2,506,211 | 4,600 | 545 | 1,221,870 | 2.05 | 810,960 | 3.09 | | | | |
| INTERLAKE | 1,681,000 | 1,711 | 982 | 1,020,000 | 1.65 | 610,000 | 2.76 | | | | |
| KELSEY | 415,850 | 496 | 838 | 198,320 | 2.10 | 119,510 | 3.48 | | | | |
| LAKESHORE | 1,271,400 | 932 | 1,364 | 1,100,000 | 1.16 | 677,000 | 1.88 | | | | |
| LORD SELKIRK | 1,964,670 | 3,135 | 627 | 1,099,605 | 1.79 | 687,800 | 2.86 | | | | |
| LOUIS RIEL | 2,334,835 | 2,000 | 1,167 | 666,030 | 3.51 | 363,611 | 6.42 | | | | |
| MOUNTAIN VIEW | 2,055,512 | 1,456 | 1,101 | 1,246,646 | 1.65 | 1,089,737 | 1.89 | | | | |
| MYSTERY LAKE | 2,600 | N/A | ., | N/A | | N/A | | | | | |
| PARK WEST | 1,684,337 | 1.037 | 1,624 | 1,200,000 | 1.40 | 931,040 | 1.81 | | | | |
| PEMBINA TRAILS | 1,381,069 | 1,725 | 801 | 390,000 | 3.54 | 260,000 | 5.31 | | | | |
| PINE CREEK | 956,100 | 800 | 1,195 | 874,125 | 1.09 | 545,984 | 1.75 | | | | |
| PORTAGE LA PRAIRIE | 834,656 | 940 | 888 | 430,000 | 1.94 | 425,000 | 1.96 | | | | |
| PRAIRIE ROSE | 1,619,550 | 1,292 | 1,254 | 1,128,500 | 1.44 | 743,625 | 2.18 | | | | |
| PRAIRIE SPIRIT | 1,919,500 | 1,313 | 1,462 | 1,673,495 | 1.15 | 1,086,882 | 1.77 | | | | |
| RED RIVER VALLEY | 1,880,548 | 1,334 | 1,410 | 1,314,387 | 1.43 | 865,644 | 2.17 | | | | |
| RIVER EAST TRANSCONA | 2,346,300 | 3,300 | 711 | 910,000 | 2.58 | 475,000 | 4.94 | | | | |
| ROLLING RIVER | 1,243,590 | 1,040 | 1,196 | 1,004,400 | 1.24 | 651,000 | 1.91 | | | | |
| SEINE RIVER | 1,646,412 | 2,100 | 784 | 1,063,520 | 1.55 | 705,000 | 2.34 | | | | |
| SEVEN OAKS | 1,971,181 | 2,770 | 712 | 506,688 | 3.89 | 384,192 | 5.13 | | | | |
| SOUTHWEST HORIZON | 1,448,700 | 925 | 1,566 | 1,305,200 | 1.11 | 816,800 | 1.77 | | | | |
| ST. JAMES-ASSINIBOIA | 1,156,963 | 2,205 | 525 | 395,525 | 2.93 | 256,500 | 4.51 | | | | |
| SUNRISE | 3,267,131 | 3,639 | 898 | 2,301,192 | 1.42 | 1,469,400 | 2.22 | | | | |
| SWAN VALLEY | 1,236,458 | 1,400 | 883 | 840,559 | 1.47 | 725,684 | 1.70 | | | | |
| TURTLE MOUNTAIN | 743,151 | 533 | 1,394 | 729,105 | 1.02 | 451,425 | 1.65 | | | | |
| TURTLE RIVER | 693,711 | 532 | 1,304 | 757,000 | 0.92 | 534,192 | 1.30 | | | | |
| WESTERN | 433,156 | 725 | 597 | 271,000 | 1.60 | 168,000 | 2.58 | | | | |
| WINNIPEG | 3,911,000 | 2,164 | 1,807 | 1,048,012 | 3.73 | 677,376 | 5.77 | | | | |
| PROVINCE | 58,260,879 | 60,406 | 964 | 32,052,600 | 1.82 | 21,885,120 | 2.66 | | | | |
| WHITESHELL | 14,000 | N/A | | N/A | | N/A | | | | | |
| WPG. TECHNICAL COLLEGE | | | | | | | | | | | |

ANALYSIS OF TRANSPORTATION EXPENDITURES (CONT'D) OPERATING FUND 2007/2008 BUDGET

| | ADMINISTRATION, REGULAR AND OTHER | | | | | | | |
|------------------------|-----------------------------------|------------|---------|--|--|--|--|--|
| | (PROGRAMS 710, 720 AND 790) | | | | | | | |
| | (| TOTAL KM. | cost | | | | | |
| DIVISION / DISTRICT | AMOUNT | (LOG BOOK) | PER KM. | | | | | |
| BEAUTIFUL PLAINS | 969,699 | 680,000 | 1.43 | | | | | |
| BORDER LAND | 1,867,565 | 1,172,339 | 1.43 | | | | | |
| BRANDON | 1,628,400 | 743,628 | 2.19 | | | | | |
| D.S.F.M. | 5,036,485 | N/A | 2.19 | | | | | |
| EVERGREEN | 999,820 | 700.000 | 1.43 | | | | | |
| FLIN FLON | 308,784 | 69,920 | 4.42 | | | | | |
| FORT LA BOSSE | 1,185,968 | 959,270 | 1.24 | | | | | |
| FRONTIER | 4,473,692 | 1,423,000 | 3.14 | | | | | |
| GARDEN VALLEY | 985,200 | 643,000 | 1.53 | | | | | |
| HANOVER | 2,885,750 | 1,545,497 | 1.87 | | | | | |
| INTERLAKE | 1,896,000 | 930,000 | 2.04 | | | | | |
| KELSEY | 531,340 | 210,046 | 2.53 | | | | | |
| LAKESHORE | 1,317,936 | 1,000,000 | 1.32 | | | | | |
| LORD SELKIRK | 2,167,270 | 1,149,605 | 1.89 | | | | | |
| LOUIS RIEL | 2,602,059 | 701,000 | 3.71 | | | | | |
| MOUNTAIN VIEW | 2,302,290 | 1,282,647 | 1.79 | | | | | |
| MYSTERY LAKE | 66,490 | N/A | | | | | | |
| PARK WEST | 1,798,289 | 1,400,000 | 1.28 | | | | | |
| PEMBINA TRAILS | 1,589,358 | 500,000 | 3.18 | | | | | |
| PINE CREEK | 1,025,950 | 914,125 | 1.12 | | | | | |
| PORTAGE LA PRAIRIE | 939,090 | 650,000 | 1.44 | | | | | |
| PRAIRIE ROSE | 1,678,300 | 1,150,000 | 1.46 | | | | | |
| PRAIRIE SPIRIT | 2,007,800 | 1,871,053 | 1.07 | | | | | |
| RED RIVER VALLEY | 2,005,485 | 1,300,000 | 1.54 | | | | | |
| RIVER EAST TRANSCONA | 2,643,700 | 1,100,000 | 2.40 | | | | | |
| ROLLING RIVER | 1,334,900 | 1,022,480 | 1.31 | | | | | |
| SEINE RIVER | 1,828,786 | 1,100,000 | 1.66 | | | | | |
| SEVEN OAKS | 2,366,664 | 728,731 | 3.25 | | | | | |
| SOUTHWEST HORIZON | 1,517,790 | 1,305,200 | 1.16 | | | | | |
| ST. JAMES-ASSINIBOIA | 1,306,661 | 470,000 | 2.78 | | | | | |
| SUNRISE | 3,662,150 | 2,800,000 | 1.31 | | | | | |
| SWAN VALLEY | 1,345,544 | 811,000 | 1.66 | | | | | |
| TURTLE MOUNTAIN | 764,633 | 749,105 | 1.02 | | | | | |
| TURTLE RIVER | 747,029 | 763,000 | 0.98 | | | | | |
| WESTERN | 470,897 | 275,000 | 1.71 | | | | | |
| WINNIPEG | 4,423,500 | 1,048,012 | 4.22 | | | | | |
| PROVINCE | 64,681,274 | 33,167,658 | 1.95 | | | | | |
| WHITESHELL | 37,000 | N/A | | | | | | |
| WPG. TECHNICAL COLLEGE | | | | | | | | |

ANALYSIS OF OPERATIONS AND MAINTENANCE EXPENDITURES FOR SCHOOL BUILDINGS OPERATING FUND 2007/2008 BUDGET

| | | | REPAIR | S AND | | |
|------------------------|------------------------|--------------|------------------------|----------------------|------------|------------------------|
| | | MAINTEN | ANCE | | REPLACE | MENTS |
| | | COST PER | COST PER | SQ. FT. PER | | COST PER |
| DIVISION / DISTRICT | AMOUNT | PUPIL | SQ. FT. ⁽¹⁾ | PUPIL ⁽²⁾ | AMOUNT | SQ. FT. ⁽¹⁾ |
| BEAUTIFUL PLAINS | 1,119,534 | 782 | 4.48 | 175 | 154,000 | 0.62 |
| BORDER LAND | 1,998,956 | 837 | 4.40 5.32 | 175 | 447,500 | 1.19 |
| BRANDON | 4,944,300 | 733 | 4.79 | 157 | 316,800 | 0.31 |
| D.S.F.M. | 4,944,300 | 1,049 | 4.79 5.84 | 153 | 550,000 | 0.31 |
| EVERGREEN | 1,513,660 | 951 | 5.29 | 180 | 174,000 | 0.65 |
| FLIN FLON | | | 5.29 7.61 | 180 | 100,000 | |
| FORT LA BOSSE | 1,572,694 1,354,120 | 1,371 969 | 5.39 | 180 | 267,000 | 0.48 1.06 |
| FRONTIER | | | 5.39 8.86 | 242 | | |
| GARDEN VALLEY | 12,646,111 | 2,140 581 | 6.80 4.67 | 125 | 725,000 | 0.51 |
| HANOVER | 2,054,800 | 581 666 | | 125 | 75,000 | 0.17 0.71 |
| INTERLAKE | 4,602,141 | | 5.66 | | 578,923 | |
| KELSEY | 2,269,000 | 753 | 5.05 | 149 | 430,000 | 0.96 |
| LAKESHORE | 1,713,600 | 1,011 | 5.06 | 200 | 111,700 | 0.33 |
| LORD SELKIRK | 918,050 | 708 | 3.98 | 178 | 95,000 | 0.41 |
| LOUIS RIEL | 4,024,345 | 898 | 6.16 | 146 | 268,500 | 0.41 |
| | 12,745,351 | 901 | 5.73 | 157 | 506,720 | 0.23 |
| | 3,075,723 | 954 | 3.49 | 273 | 175,560 | 0.20 |
| | 3,437,015 | 1,041 | 7.46 | 140 | 355,634 | 0.77 |
| PARK WEST | 1,718,245 | 960 | 4.26 | 225 | 153,660 | 0.38 |
| PEMBINA TRAILS | 10,019,998 | 816 | 5.88 | 139 | 957,500 | 0.56 |
| | 929,650 | 794 | 4.45 | 179 | 216,000 | 1.03 |
| PORTAGE LA PRAIRIE | 3,134,225 | 957 | 5.27 | 181 | 152,435 | 0.26 |
| PRAIRIE ROSE | 1,779,975 | 831 | 4.40 | 189 | 225,900 | 0.56 |
| PRAIRIE SPIRIT | 2,294,700 | 1,025 | 4.54 | 226 | 216,600 | 0.43 |
| RED RIVER VALLEY | 1,785,672 | 881 | 4.90 | 180 | 266,976 | 0.73 |
| RIVER EAST TRANSCONA | 16,706,379 | 1,015 | 6.92 | 147 | 492,650 | 0.20 |
| ROLLING RIVER | 1,873,500 | 985 | 5.80 | 170 | 100,000 | 0.31 |
| SEINE RIVER | 2,871,198 | 855 | 5.29 | 161 | 201,486 | 0.37 |
| SEVEN OAKS | 7,540,344 | 852 | 6.94 | 123 | 791,365 | 0.73 |
| SOUTHWEST HORIZON | 1,497,800 | 934 | 4.79 | 195 | 180,200 | 0.58 |
| ST. JAMES-ASSINIBOIA | 7,211,339 | 847 | 5.08 | 167 | 895,373 | 0.63 |
| SUNRISE | 3,680,309 | 788 | 5.02 | 157 | 127,500 | 0.17 |
| SWAN VALLEY | 1,540,041 | 922 | 4.77 | 193 | 96,799 | 0.30 |
| TURTLE MOUNTAIN | 736,318 | 688 | 4.03 | 171 | 93,900 | 0.51 |
| TURTLE RIVER | 767,588 | 941 | 4.31 | 218 | 52,980 | 0.30 |
| WESTERN | 1,027,260 | 690 | 4.94 | 140 | 137,620 | 0.66 |
| WINNIPEG | 31,302,300 | 1,028 | 6.37 | 161 | 3,631,000 | 0.74 |
| PROVINCE | 163,381,610 | 946 | 5.84 | 162 | 14,321,281 | 0.51 |
| WHITESHELL | 342,540 | 1,499 | 4.90 | 306 | | N/A |
| WPG. TECHNICAL COLLEGE | 827,418 | 1,195 | N/A | N/A | 55,372 | N/A |

(1) Based on area (square footage) of active school buildings as at June 30, 2007. Includes rented and leased space.

(2) Square footage (as per note above) divided by total F.T.E. enrolment (from page 7).

| | INFORMATION TECHNOLOGY EXPENDITURES (1) | | | | | | | | | | | | |
|------------------------|---|-----|-------|-----------|-------|-------|------------|-----|-------|--|--|--|--|
| | SALARIES | | | SER | VICES | | EQUIPMENT | | | | | | |
| | | | PER | | | PER | | | PER | | | | |
| DIVISION / DISTRICT | AMOUNT | % | PUPIL | AMOUNT | % | PUPIL | AMOUNT | % | PUPIL | | | | |
| BEAUTIFUL PLAINS | 103,701 | 0.8 | 72 | 59,848 | 0.5 | 42 | 167,577 | 1.3 | 117 | | | | |
| BORDER LAND | 157,749 | 0.0 | 66 | 72,185 | 0.0 | 30 | 288,793 | 0.0 | 121 | | | | |
| BRANDON | 258,700 | 0.0 | 38 | 159,900 | 0.0 | 24 | 499,600 | 0.0 | 74 | | | | |
| D.S.F.M. | 193,276 | 0.0 | 41 | 22,700 | 0.0 | 5 | 589,200 | 0.0 | 124 | | | | |
| EVERGREEN | 47,500 | 0.0 | 30 | 65,500 | 0.0 | 41 | 173,772 | 0.0 | 109 | | | | |
| FLIN FLON | 93,539 | 0.0 | 82 | 20,148 | 0.0 | 18 | 109,956 | 0.0 | 96 | | | | |
| FORT LA BOSSE | 91,800 | 0.0 | 66 | 54,377 | 0.0 | 39 | 249,465 | 0.0 | 179 | | | | |
| FRONTIER | 299,809 | 0.0 | 51 | 501,600 | 0.0 | 85 | 522,550 | 0.0 | 88 | | | | |
| GARDEN VALLEY | 173,000 | 0.0 | 49 | 55,560 | 0.0 | 16 | 326,100 | 0.0 | 92 | | | | |
| HANOVER | 255,805 | 0.0 | 37 | 62,196 | 0.0 | 9 | 645,656 | 0.0 | 93 | | | | |
| INTERLAKE | 255,600 | 0.0 | 85 | 145,218 | 0.0 | 48 | 252,539 | 0.0 | 84 | | | | |
| KELSEY | 56,700 | 0.0 | 33 | 19,575 | 0.0 | 12 | 84,500 | 0.0 | 50 | | | | |
| LAKESHORE | 49,173 | 0.0 | 38 | | | | 229,000 | 0.0 | 177 | | | | |
| LORD SELKIRK | 174,850 | 0.0 | 39 | 96,280 | 0.0 | 21 | 742,000 | 0.0 | 166 | | | | |
| LOUIS RIEL | 653,701 | 0.0 | 46 | 920,610 | 0.0 | 65 | 441,850 | 0.0 | 31 | | | | |
| MOUNTAIN VIEW | 227,071 | 0.0 | 70 | 53,893 | 0.0 | 17 | 363,633 | 0.0 | 113 | | | | |
| MYSTERY LAKE | 75,351 | 0.0 | 23 | 17,915 | 0.0 | 5 | 461,382 | 0.0 | 140 | | | | |
| PARK WEST | 161,741 | 0.0 | 90 | 22,500 | 0.0 | 13 | 274,247 | 0.0 | 153 | | | | |
| PEMBINA TRAILS | 1,022,142 | 0.0 | 83 | 222,400 | 0.0 | 18 | 1,105,400 | 0.0 | 90 | | | | |
| PINE CREEK | 94,073 | 0.0 | 80 | 9,850 | 0.0 | 8 | 95,700 | 0.0 | 82 | | | | |
| PORTAGE LA PRAIRIE | 62,322 | 0.0 | 19 | 60,300 | 0.0 | 18 | 178,309 | 0.0 | 54 | | | | |
| PRAIRIE ROSE | 190,850 | 0.0 | 89 | 74,400 | 0.0 | 35 | 163,700 | 0.0 | 76 | | | | |
| PRAIRIE SPIRIT | 127,400 | 0.0 | 57 | 51,000 | 0.0 | 23 | 233,500 | 0.0 | 104 | | | | |
| RED RIVER VALLEY | 105,442 | 0.0 | 52 | 88,742 | 0.0 | 44 | 196,452 | 0.0 | 97 | | | | |
| RIVER EAST TRANSCONA | 615,000 | 0.0 | 37 | 152,025 | 0.0 | 9 | 1,728,075 | 0.0 | 105 | | | | |
| ROLLING RIVER | 167,675 | 0.0 | 88 | 90,200 | 0.0 | 47 | 202,100 | 0.0 | 106 | | | | |
| SEINE RIVER | 132,031 | 0.0 | 39 | 48,599 | 0.0 | 14 | 618,549 | 0.0 | 184 | | | | |
| SEVEN OAKS | 167,680 | 0.0 | 19 | 175,276 | 0.0 | 20 | 819,253 | 0.0 | 93 | | | | |
| SOUTHWEST HORIZON | 341,000 | 0.0 | 213 | 60,750 | 0.0 | 38 | 150,000 | 0.0 | 94 | | | | |
| ST. JAMES-ASSINIBOIA | 662,201 | 0.0 | 78 | 110,017 | 0.0 | 13 | 685,739 | 0.0 | 81 | | | | |
| SUNRISE | 359,627 | 0.0 | 77 | 369,695 | 0.0 | 79 | 352,271 | 0.0 | 75 | | | | |
| SWAN VALLEY | 117,222 | 0.0 | 70 | 78,623 | 0.0 | 47 | 152,552 | 0.0 | 91 | | | | |
| TURTLE MOUNTAIN | 34,127 | 0.0 | 32 | 13,000 | 0.0 | 12 | 115,300 | 0.0 | 108 | | | | |
| TURTLE RIVER | 44,624 | 0.0 | 55 | 43,588 | 0.0 | 53 | 155,335 | 0.0 | 190 | | | | |
| WESTERN | 138,253 | 0.0 | 93 | 6,250 | 0.0 | 4 | 147,337 | 0.0 | 99 | | | | |
| WINNIPEG | 655,300 | 0.0 | 22 | 679,800 | 0.0 | 22 | 1,702,100 | 0.0 | 56 | | | | |
| PROVINCE | 8,366,035 | 0.0 | 48 | 4,684,520 | 0.0 | 27 | 15,223,492 | 0.0 | 88 | | | | |
| WHITESHELL | | | | 5,000 | 0.0 | 22 | 21,500 | 0.0 | 94 | | | | |
| WPG. TECHNICAL COLLEGE | 42,342 | 0.0 | 61 | 2,250 | 0.0 | 3 | 171,330 | 0.0 | 247 | | | | |

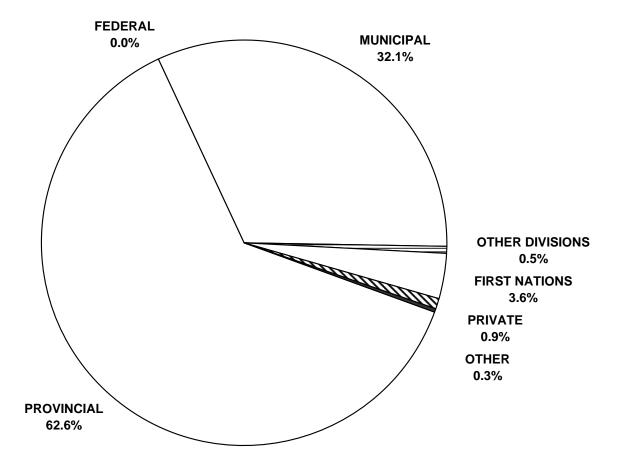
(1) Excludes information technology expenditures in Function 300 (Adult Learning Centres) and Function 400 (Community Education and Services).

| | INFORMATION TECHNOLOGY EXPENDITURES ⁽¹⁾ | | | | | | | | | |
|------------------------|--|--------|-------------------|------------|-------|-----|--|--|--|--|
| | | GEMENT | | | | | | | | |
| | INFORMATIO | - | ES ⁽²⁾ | тс | TAL | | | | | |
| | | | PER | | | | | | | |
| DIVISION / DISTRICT | AMOUNT | % | PER PUPIL | AMOUNT | PUPIL | | | | | |
| | | | | | % | | | | | |
| BEAUTIFUL PLAINS | 0 | 0.0 | 0 | 331,126 | 0.0 | 231 | | | | |
| BORDER LAND | 20,925 | 0.1 | 9 | 539,652 | 0.0 | 226 | | | | |
| BRANDON | 98,300 | 0.2 | 15 | 1,016,500 | 0.0 | 151 | | | | |
| D.S.F.M. | 105,605 | 0.2 | 22 | 910,781 | 0.0 | 192 | | | | |
| EVERGREEN | 0 | 0.0 | 0 | 286,772 | 0.0 | 180 | | | | |
| FLIN FLON | 8,500 | 0.1 | 7 | 232,143 | 0.0 | 202 | | | | |
| FORT LA BOSSE | 39,410 | 0.3 | 28 | 435,052 | 0.0 | 311 | | | | |
| FRONTIER | 350,150 | 0.4 | 59 | 1,674,109 | 0.0 | 283 | | | | |
| GARDEN VALLEY | 37,000 | 0.1 | 10 | 591,660 | 0.0 | 167 | | | | |
| HANOVER | 9,200 | 0.0 | 1 | 972,857 | 0.0 | 141 | | | | |
| INTERLAKE | 9,000 | 0.0 | 3 | 662,357 | 0.0 | 220 | | | | |
| KELSEY | 0 | 0.0 | 0 | 160,775 | 0.0 | 95 | | | | |
| LAKESHORE | 0 | 0.0 | 0 | 278,173 | 0.0 | 214 | | | | |
| LORD SELKIRK | 30,100 | 0.1 | 7 | 1,043,230 | 0.0 | 233 | | | | |
| LOUIS RIEL | 88,948 | 0.1 | 6 | 2,105,109 | 0.0 | 149 | | | | |
| MOUNTAIN VIEW | 20,000 | 0.1 | 6 | 664,597 | 0.0 | 206 | | | | |
| MYSTERY LAKE | 144,378 | 0.4 | 44 | 699,026 | 0.0 | 212 | | | | |
| PARK WEST | 9,000 | 0.1 | 5 | 467,488 | 0.0 | 261 | | | | |
| PEMBINA TRAILS | 524,224 | 0.4 | 43 | 2,874,166 | 0.0 | 234 | | | | |
| PINE CREEK | 10,650 | 0.1 | 9 | 210,273 | 0.0 | 180 | | | | |
| PORTAGE LA PRAIRIE | 7,000 | 0.0 | 2 | 307,931 | 0.0 | 94 | | | | |
| PRAIRIE ROSE | 19,900 | 0.1 | 9 | 448,850 | 0.0 | 210 | | | | |
| PRAIRIE SPIRIT | 6,000 | 0.0 | 3 | 417,900 | 0.0 | 187 | | | | |
| RED RIVER VALLEY | 20,000 | 0.1 | 10 | 410,636 | 0.0 | 202 | | | | |
| RIVER EAST TRANSCONA | 857,500 | 0.6 | 52 | 3,352,600 | 0.0 | 204 | | | | |
| ROLLING RIVER | 0 | 0.0 | 0 | 459,975 | 0.0 | 242 | | | | |
| SEINE RIVER | 66,975 | 0.2 | 20 | 866,154 | 0.0 | 258 | | | | |
| SEVEN OAKS | 256,322 | 0.3 | 29 | 1,418,531 | 0.0 | 160 | | | | |
| SOUTHWEST HORIZON | 12,900 | 0.1 | 8 | 564,650 | 0.0 | 352 | | | | |
| ST. JAMES-ASSINIBOIA | 122,404 | 0.2 | 14 | 1,580,361 | 0.0 | 186 | | | | |
| SUNRISE | 65,290 | 0.1 | 14 | 1,146,883 | 0.0 | 245 | | | | |
| SWAN VALLEY | 26,000 | 0.2 | 16 | 374,397 | 0.0 | 224 | | | | |
| TURTLE MOUNTAIN | 0 | 0.0 | 0 | 162,427 | 0.0 | 152 | | | | |
| TURTLE RIVER | 1,000 | 0.0 | 1 | 244,547 | 0.0 | 300 | | | | |
| WESTERN | 16,469 | 0.1 | 11 | 308,309 | 0.0 | 207 | | | | |
| WINNIPEG | 1,019,700 | 0.3 | 33 | 4,056,900 | 0.0 | 133 | | | | |
| PROVINCE | 4,002,850 | 0.2 | 23 | 32,276,897 | 0.0 | 187 | | | | |
| WHITESHELL | 6,200 | 0.2 | 27 | 32,700 | 0.0 | 143 | | | | |
| WPG. TECHNICAL COLLEGE | 297,234 | 3.5 | 429 | 513,156 | 0.1 | 741 | | | | |

(1) Excludes information technology expenditures in Function 300 (Adult Learning Centres) and Function 400 (Community Education and Services).

(2) Total Management Information Services expenditures in Function 500 (from page 27).

2007/08 OPERATING FUND REVENUE BY SOURCE



SUMMARY OF OPERATING FUND REVENUE: 2007/2008 BUDGET

| | | | % OF OPER | ATING FUND RE | VENUES | | |
|------------------------|------------|-----------|-----------|---------------|---------|-------------|-------|
| | G | OVERNMENT | 6 | OTHER | | PRIVATE | |
| | | | | SCHOOL | FIRST | ORG.'S & | |
| DIVISION / DISTRICT | PROVINCIAL | FEDERAL | MUNICIPAL | DIVISIONS | NATIONS | INDIVIDUALS | OTHER |
| BEAUTIFUL PLAINS | 62.9 | | 35.6 | 0.4 | | 0.4 | 0.6 |
| BORDER LAND | 62.2 | | 35.2 | 0.4 1.1 | 0.4 | 1.0 | 0.0 |
| BRANDON | 63.1 | 0.0 | 34.9 | 0.3 | 0.5 | 0.9 | 0.3 |
| D.S.F.M. | 72.9 | 0.2 | 25.3 | 1.3 | 0.0 | 0.0 | 0.0 |
| EVERGREEN | 60.2 | 0.1 | 37.9 | 0.3 | 1.3 | 0.2 | 0.1 |
| FLIN FLON | 69.2 | | 26.2 | 2.0 | | 2.2 | 0.5 |
| FORT LA BOSSE | 58.5 | | 35.1 | 0.1 | 6.1 | 0.1 | 0.1 |
| FRONTIER | 40.5 | | 3.1 | | 52.2 | 3.8 | 0.4 |
| GARDEN VALLEY | 72.3 | | 26.5 | 0.7 | - | | 0.5 |
| HANOVER | 71.7 | | 26.7 | 0.5 | | 0.8 | 0.4 |
| INTERLAKE | 66.4 | | 32.6 | 0.1 | | 0.6 | 0.2 |
| KELSEY | 76.6 | 0.1 | 21.8 | 0.0 | 1.0 | | 0.5 |
| LAKESHORE | 71.2 | | 22.7 | 0.7 | 3.7 | 1.4 | 0.2 |
| LORD SELKIRK | 62.3 | 0.0 | 35.2 | 0.4 | 0.8 | 1.0 | 0.2 |
| LOUIS RIEL | 63.6 | 0.0 | 35.0 | 0.3 | | 0.9 | 0.2 |
| MOUNTAIN VIEW | 68.0 | 0.2 | 27.7 | 1.1 | 2.0 | 0.8 | 0.2 |
| MYSTERY LAKE | 75.7 | 0.1 | 22.3 | 0.3 | 1.4 | 0.0 | 0.3 |
| PARK WEST | 64.0 | | 31.4 | 0.1 | 4.3 | | 0.2 |
| PEMBINA TRAILS | 54.3 | 0.0 | 43.2 | 0.6 | | 1.5 | 0.4 |
| PINE CREEK | 70.1 | | 29.0 | 0.4 | | 0.2 | 0.3 |
| PORTAGE LA PRAIRIE | 64.7 | 0.1 | 32.7 | 0.1 | 2.4 | 0.0 | 0.1 |
| PRAIRIE ROSE | 62.1 | | 37.2 | 0.5 | | 0.0 | 0.2 |
| PRAIRIE SPIRIT | 65.4 | | 33.1 | 0.1 | 0.9 | 0.4 | 0.2 |
| RED RIVER VALLEY | 61.2 | 0.1 | 35.4 | 2.6 | | 0.4 | 0.3 |
| RIVER EAST TRANSCONA | 67.5 | 0.0 | 31.8 | 0.1 | | 0.4 | 0.1 |
| ROLLING RIVER | 59.9 | 0.1 | 33.8 | 0.5 | 5.4 | 0.1 | 0.3 |
| SEINE RIVER | 69.7 | 0.0 | 29.4 | 0.5 | | 0.0 | 0.2 |
| SEVEN OAKS | 68.0 | 0.0 | 29.8 | 1.0 | 0.3 | 0.8 | 0.1 |
| SOUTHWEST HORIZON | 59.2 | | 40.1 | 0.3 | | | 0.4 |
| ST. JAMES-ASSINIBOIA | 57.3 | 0.0 | 38.4 | 0.9 | 0.0 | 2.7 | 0.6 |
| SUNRISE | 58.5 | | 39.7 | 0.2 | 0.5 | 0.7 | 0.3 |
| SWAN VALLEY | 69.3 | 0.1 | 26.8 | 0.3 | 1.3 | 1.3 | 0.9 |
| TURTLE MOUNTAIN | 64.0 | | 34.6 | 0.3 | | 1.0 | 0.2 |
| TURTLE RIVER | 75.5 | 0.1 | 23.1 | 0.4 | 0.7 | 0.1 | 0.1 |
| WESTERN | 67.3 | 0.1 | 30.1 | 0.2 | | 1.9 | 0.4 |
| WINNIPEG | 61.1 | 0.0 | 36.7 | 0.7 | 0.8 | 0.3 | 0.4 |
| PROVINCE | 62.6 | 0.0 | 32.1 | 0.5 | 3.6 | 0.9 | 0.3 |
| WHITESHELL | 38.7 | | 57.4 | 1.6 | | | 2.3 |
| WPG. TECHNICAL COLLEGE | 58.2 | | | 15.9 | 0.2 | 24.7 | 1.0 |

| | PROVINCIAL GOVERNMENT | | | | | | | | | | |
|----------------------|---|--|---------------------------------|---------------|---|--------------------------------|--|--|--|--|--|
| | EDI | UCATION, CITIZE | NSHIP AND YO | UTH | | | | | | | |
| DIVISION / DISTRICT | FUNDING OF SCHOOLS PROGRAM ⁽¹⁾ | EDUCATION PROPERTY TAX CREDIT ⁽²⁾ | OTHER REVENUE ⁽³⁾ | TOTAL | OTHER PROVINCIAL REVENUE ⁽⁴⁾ | TOTAL PROVINCIAL REVENUE | % OPERATING FUND REVENUE ⁽⁵⁾ | | | | |
| BEAUTIFUL PLAINS | 6,794,327 | 1,072,416 | 302,656 | 8,169,399 | | 8,169,399 | 62.9 | | | | |
| BORDER LAND | 12,478,879 | 1,642,335 | 753,265 | 14,874,479 | 82,455 | 14,956,934 | 62.2 | | | | |
| BRANDON | 28,772,400 | 5,077,930 | 1,506,000 | 35,356,330 | 02,100 | 35,356,330 | 63.1 | | | | |
| D.S.F.M. | 25,428,711 | 3,748,959 | 10,052,592 | 39,230,262 | 25,000 | 39,255,262 | 72.9 | | | | |
| EVERGREEN | 7,096,045 | 1,782,351 | 247,800 | 9,126,196 | 236,400 | 9,362,596 | 60.2 | | | | |
| FLIN FLON | 6,396,368 | 651,736 | 290,800 | 7,338,904 | 85,000 | 7,423,904 | 69.2 | | | | |
| FORT LA BOSSE | 6,811,809 | 977,682 | 328,900 | 8,118,391 | 102,986 | 8,221,377 | 58.5 | | | | |
| FRONTIER | 29,894,482 | 425,915 | 7,889,186 | 38,209,583 | 1,204,100 | 39,413,683 | 40.5 | | | | |
| GARDEN VALLEY | 16,188,977 | 1,953,892 | 368,000 | 18,510,869 | | 18,510,869 | 72.3 | | | | |
| HANOVER | 32,290,973 | 3,501,489 | 827,000 | 36,619,462 | 128,000 | 36,747,462 | 71.7 | | | | |
| INTERLAKE | 15,812,838 | 2,500,397 | 514,000 | 18,827,235 | | 18,827,235 | 66.4 | | | | |
| KELSEY | 9,980,073 | 851,560 | 504,224 | 11,335,857 | 422,500 | 11,758,357 | 76.6 | | | | |
| LAKESHORE | 7,851,858 | 854,031 | 222,000 | 8,927,889 | 205,000 | 9,132,889 | 71.2 | | | | |
| LORD SELKIRK | 21,422,244 | 3,962,956 | 700,000 | 26,085,200 | 272,000 | 26,357,200 | 62.3 | | | | |
| LOUIS RIEL | 64,578,482 | 14,816,782 | 3,317,355 | 82,712,619 | 242,000 | 82,954,619 | 63.6 | | | | |
| MOUNTAIN VIEW | 17,887,951 | 2,679,092 | 584,384 | 21,151,427 | 247,572 | 21,398,999 | 68.0 | | | | |
| MYSTERY LAKE | 23,134,015 | 1,322,764 | 628,900 | 25,085,679 | | 25,085,679 | 75.7 | | | | |
| PARK WEST | 9,858,513 | 1,210,967 | 373,600 | 11,443,080 | | 11,443,080 | 64.0 | | | | |
| PEMBINA TRAILS | 49,046,908 | 14,151,765 | 2,405,000 | 65,603,673 | | 65,603,673 | 54.3 | | | | |
| PINE CREEK | 6,855,506 | 666,365 | 169,562 | 7,691,433 | | 7,691,433 | 70.1 | | | | |
| PORTAGE LA PRAIRIE | 15,592,086 | 2,283,029 | 566,742 | 18,441,857 | 369,752 | 18,811,609 | 64.7 | | | | |
| PRAIRIE ROSE | 10,888,317 | 1,649,666 | 363,500 | 12,901,483 | 231,875 | 13,133,358 | 62.1 | | | | |
| PRAIRIE SPIRIT | 12,984,758 | 1,485,839 | 609,923 | 15,080,520 | 10,000 | 15,090,520 | 65.4 | | | | |
| RED RIVER VALLEY | 10,654,026 | 1,371,444 | 536,336 | 12,561,806 | | 12,561,806 | 61.2 | | | | |
| RIVER EAST TRANSCONA | 80,178,807 | 16,503,139 | 2,707,300 | 99,389,246 | | 99,389,246 | 67.5 | | | | |
| ROLLING RIVER | 9,355,575 | 1,441,600 | 486,723 | 11,283,898 | | 11,283,898 | 59.9 | | | | |
| SEINE RIVER | 18,880,114 | 2,863,268 | 483,016 | 22,226,398 | | 22,226,398 | 69.7 | | | | |
| SEVEN OAKS | 44,016,116 | 8,414,028 | 1,432,997 | 53,863,141 | 406,750 | 54,269,891 | 68.0 | | | | |
| SOUTHWEST HORIZON | 8,424,782 | 1,174,307 | 415,500 | 10,014,589 | 55,700 | 10,070,289 | 59.2 | | | | |
| ST. JAMES-ASSINIBOIA | 35,300,664 | 9,487,361 | 1,550,259 | 46,338,284 | 16,000 | 46,354,284 | 57.3 | | | | |
| SUNRISE | 22,891,415 | 4,529,089 | 700,000 | 28,120,504 | 975,450 | 29,095,954 | 58.5 | | | | |
| SWAN VALLEY | 10,054,181 | 1,226,200 | 461,727 | 11,742,108 | 40,000 | 11,782,108 | 69.3 | | | | |
| TURTLE MOUNTAIN | 5,519,067 | 844,264 | 135,000 | 6,498,331 | 140,640 | 6,638,971 | 64.0 | | | | |
| TURTLE RIVER | 5,368,815 | 529,174 | 118,104 | 6,016,093 | | 6,016,093 | 75.5 | | | | |
| WESTERN | 6,689,616 | 1,187,468 | 209,834 | 8,086,918 | 369,450 | 8,456,368 | 67.3 | | | | |
| WINNIPEG | 147,647,900 | 21,510,786 | 10,328,800 | 179,487,486 | 2,690,000 | 182,177,486 | 61.1 | | | | |
| PROVINCE | 843,027,598 | 140,352,046 | 53,090,985 | 1,036,470,629 | 8,558,630 | 1,045,029,259 | 62.6 | | | | |
| WHITESHELL | 799,271 | 257,583 | 45,619 | 1,102,473 | | 1,102,473 | 38.7 | | | | |
| WPG. TECH. COLLEGE | | | 3,639,438 | 3,639,438 | 2,830,143 | 6,469,581 | 58.2 | | | | |

(1) See appendix for more detail.

⁽²⁾ Effective from the 2005 tax year, the Resident Homeowner Advance portion of the Manitoba Education Property Tax Credit (EPTC) is provided directly to school divisions as revenue from the Province of Manitoba to more accurately reflect the amount of provincial funding provided in support of education. Amounts shown here do not include the Farmland School Tax Rebate nor the income tax portion of the EPTC nor the Pensioner's School Tax Assistance (PSTA) because these are not quantifiable on a school division basis. For these amounts shown on a provincial basis, see page i.

⁽³⁾ Includes other miscellaneous support (Institutional Programs, Adult Learning Centres, General Support Grant, etc.).

⁽⁴⁾ Includes revenue from other provincial government departments.

⁽⁵⁾ Total provincial contribution to public education is 73.9%. See page i for more details.

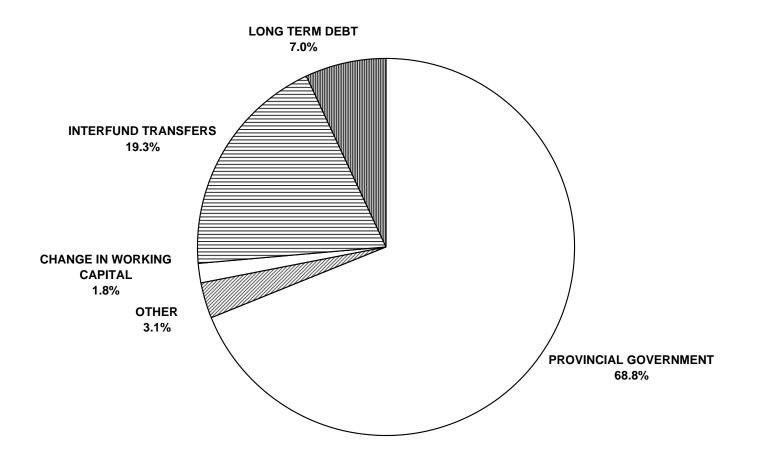
| DIVISION / DISTRICTREVENBEAUTIFUL PLAINS9BORDER LAND1BRANDON1D.S.F.M.9EVERGREEN1FLIN FLON7FORT LA BOSSE7FRONTIER3GARDEN VALLEY1HANOVER1INTERLAKE1LORD SELKIRK22MOUNTAIN VIEW55MYSTERY LAKE1PARK WEST7PEMBINA TRAILS1PINE CREEK22PRAIRIE SPIRIT22PRAIRIE SPIRIT21RIVER VALLEY1RIVER EAST TRANSCONA1ROLLING RIVER22SEINE RIVER1 | 3,600),000 3,500 4,800),000 2,500 2,600 | 0.0 0.2 0.1 0.0 0.0 0.2 0.1 0.0 | GOVERNME REVENUE 4,627,584 8,461,509 19,524,170 13,604,079 5,885,622 2,812,412 4,937,825 3,002,085 6,784,108 13,666,568 9,235,603 3,342,129 2,909,786 14,910,755 45,579,495 8,713,146 7,401,638 5,611,128 5,2,181,686 2,404,400 | % 35.6 35.2 34.9 25.3 37.9 26.2 35.1 3.1 26.5 26.7 32.6 21.8 22.7 35.2 35.0 27.7 22.3 31.4 43.2 | DIVISION REVENUE 52,000 264,785 175,100 707,164 50,000 215,475 11,700 262,000 40,000 5,000 90,000 179,075 445,000 341,600 86,000 20,000 726,000 | % 0.4 1.1 0.3 1.3 0.3 2.0 0.1 0.5 0.1 0.7 0.5 0.1 0.7 0.4 0.3 1.1 0.3 1.1 0.3 0.1 | FIRST NATIO REVENUE 100,000 260,500 200,000 858,780 50,735,275 480,000 353,775 625,900 450,000 764,100 | % 0.4 0.5 1.3 6.1 52.2 1.0 3.7 0.8 2.0 1.4 4.3 |
|---|---|--|--|---|---|---|--|--|
| BEAUTIFUL PLAINSBORDER LANDBRANDOND.S.F.M.EVERGREENFLIN FLONFORT LA BOSSEFRONTIERGARDEN VALLEYHANOVERINTERLAKEKELSEYLAKESHORELORD SELKIRKLOUIS RIELPARK WESTPEMBINA TRAILSPINE CREEKPORTAGE LA PRAIRIE22PRAIRIE ROSEPRAIRIE SPIRITRED RIVER VALLEY1RIVER VALLEY1ROUNTAIN VIEW1PEMBINA TRAILS1PINE CREEKPORTAGE LA PRAIRIE22PRAIRIE SPIRITRED RIVER VALLEY11RIVER EAST TRANSCONA11ROLLING RIVER22SEINE RIVER11 | 3,600),000 3,500 4,800),000 2,500 2,600 | 0.0 0.2 0.1 0.0 0.0 0.2 0.1 | 4,627,584 8,461,509 19,524,170 13,604,079 5,885,622 2,812,412 4,937,825 3,002,085 6,784,108 13,666,568 9,235,603 3,342,129 2,909,786 14,910,755 45,579,495 8,713,146 7,401,638 5,611,128 52,181,686 | 35.6 35.2 34.9 25.3 37.9 26.2 35.1 3.1 26.5 26.7 32.6 21.8 22.7 35.2 35.0 27.7 22.3 31.4 | 52,000 264,785 175,100 707,164 50,000 215,475 11,700 262,000 40,000 5,000 90,000 179,075 445,000 341,600 86,000 20,000 | 0.4 1.1 0.3 1.3 0.3 2.0 0.1 0.7 0.5 0.1 0.0 0.7 0.4 0.3 1.1 0.3 0.1 | 100,000 260,500 200,000 858,780 50,735,275 147,932 480,000 353,775 625,900 450,000 | 0.4 0.5 1.3 6.1 52.2 1.0 3.7 0.8 2.0 1.4 |
| BORDER LANDImage: scalar s | 3,500 4,800 0,000 2,500 9,745 2,600 | 0.2 0.1 0.0 0.2 0.1 | 8,461,509 19,524,170 13,604,079 5,885,622 2,812,412 4,937,825 3,002,085 6,784,108 13,666,568 9,235,603 3,342,129 2,909,786 14,910,755 45,579,495 8,713,146 7,401,638 5,611,128 52,181,686 | 35.2 34.9 25.3 37.9 26.2 35.1 3.1 26.5 26.7 32.6 21.8 22.7 35.2 35.0 27.7 22.3 31.4 | 264,785 175,100 707,164 50,000 215,475 11,700 175,000 262,000 40,000 5,000 90,000 179,075 445,000 341,600 86,000 20,000 | 1.1 0.3 1.3 0.3 2.0 0.1 0.7 0.5 0.1 0.0 0.7 0.4 0.3 1.1 0.3 0.1 | 260,500 200,000 858,780 50,735,275 147,932 480,000 353,775 625,900 450,000 | 0.5 1.3 6.1 52.2 1.0 3.7 0.8 2.0 1.4 |
| BRANDON1D.S.F.M.99EVERGREEN9FLIN FLON9FORT LA BOSSE9FRONTIER9GARDEN VALLEY9HANOVER10INTERLAKE10KELSEY11LAKESHORE22MOUNTAIN VIEW55MYSTERY LAKE11PARK WEST9PEMBINA TRAILS11PINE CREEK9PRAIRIE ROSE9PRAIRIE SPIRIT11RIVER VALLEY11ROLLING RIVER22SEINE RIVER11 | 3,500 4,800 0,000 2,500 9,745 2,600 | 0.2 0.1 0.0 0.2 0.1 | 19,524,170 13,604,079 5,885,622 2,812,412 4,937,825 3,002,085 6,784,108 13,666,568 9,235,603 3,342,129 2,909,786 14,910,755 45,579,495 8,713,146 7,401,638 5,611,128 52,181,686 | 34.9 25.3 37.9 26.2 35.1 3.1 26.5 26.7 32.6 21.8 22.7 35.2 35.0 27.7 22.3 31.4 | 175,100 707,164 50,000 215,475 11,700 262,000 40,000 5,000 90,000 179,075 445,000 341,600 86,000 20,000 | 0.3 1.3 0.3 2.0 0.1 0.7 0.5 0.1 0.0 0.7 0.4 0.3 1.1 0.3 0.1 | 260,500 200,000 858,780 50,735,275 147,932 480,000 353,775 625,900 450,000 | 0.5 1.3 6.1 52.2 1.0 3.7 0.8 2.0 1.4 |
| D.S.F.M.99EVERGREEN1FLIN FLON1FORT LA BOSSE1FRONTIER1GARDEN VALLEY1HANOVER1INTERLAKE1KELSEY1LAKESHORE2MOUNTAIN VIEW55MYSTERY LAKE1PARK WEST1PINE CREEK2PORTAGE LA PRAIRIE2PRAIRIE ROSE2PRAIRIE SPIRIT2RED RIVER VALLEY1ROLLING RIVER2SEINE RIVER1 | 3,500 4,800 0,000 2,500 9,745 2,600 | 0.2 0.1 0.0 0.2 0.1 | 13,604,079 5,885,622 2,812,412 4,937,825 3,002,085 6,784,108 13,666,568 9,235,603 3,342,129 2,909,786 14,910,755 45,579,495 8,713,146 7,401,638 5,611,128 5,2,181,686 | 25.3 37.9 26.2 35.1 3.1 26.5 26.7 32.6 21.8 22.7 35.2 35.0 27.7 22.3 31.4 | 707,164 50,000 215,475 11,700 262,000 262,000 40,000 5,000 90,000 179,075 445,000 341,600 86,000 20,000 | 1.3 0.3 2.0 0.1 0.7 0.5 0.1 0.0 0.7 0.4 0.3 1.1 0.3 0.1 | 200,000 858,780 50,735,275 147,932 480,000 353,775 625,900 450,000 | 1.3 6.1 52.2 1.0 3.7 0.8 2.0 1.4 |
| EVERGREENFLIN FLONFORT LA BOSSEFRONTIERGARDEN VALLEYHANOVERINTERLAKEKELSEYLAKESHORELORD SELKIRKLOUIS RIELPARK WESTPEMBINA TRAILSPINE CREEKPORTAGE LA PRAIRIEPRAIRIE SPIRITRED RIVER VALLEY11RIVER EAST TRANSCONA11ROLLING RIVER2SEINE RIVER11 | 3,500 4,800 0,000 2,500 9,745 2,600 | 0.1 0.0 0.0 0.2 0.1 | 5,885,622 2,812,412 4,937,825 3,002,085 6,784,108 13,666,568 9,235,603 3,342,129 2,909,786 14,910,755 45,579,495 8,713,146 7,401,638 5,611,128 52,181,686 | 37.9 26.2 35.1 3.1 26.5 26.7 32.6 21.8 22.7 35.2 35.0 27.7 22.3 31.4 | 50,000 215,475 11,700 175,000 262,000 40,000 5,000 90,000 179,075 445,000 341,600 86,000 20,000 | 0.3 2.0 0.1 0.7 0.5 0.1 0.0 0.7 0.4 0.3 1.1 0.3 0.1 | 858,780 50,735,275 147,932 480,000 353,775 625,900 450,000 | 6.1 52.2 1.0 3.7 0.8 2.0 1.4 |
| FLIN FLONFIN FLONFORT LA BOSSEFRONTIERGARDEN VALLEYINTERLAKEHANOVERINTERLAKEINTERLAKEINTERLAKEKELSEY1LAKESHORE2MOUNTAIN VIEW55MYSTERY LAKE1PARK WEST1PINE CREEK2PORTAGE LA PRAIRIE2PRAIRIE ROSE2PRAIRIE SPIRIT1RED RIVER VALLEY1ROLLING RIVER2SEINE RIVER1 | 4,800 0,000 2,500 9,745 2,600 | 0.0 0.0 0.2 0.1 | 2,812,412 4,937,825 3,002,085 6,784,108 13,666,568 9,235,603 3,342,129 2,909,786 14,910,755 45,579,495 8,713,146 7,401,638 5,611,128 5,611,128 | 26.2 35.1 3.1 26.5 26.7 32.6 21.8 22.7 35.2 35.0 27.7 22.3 31.4 | 215,475 11,700 175,000 262,000 40,000 5,000 90,000 179,075 445,000 341,600 86,000 20,000 | 2.0 0.1 0.7 0.5 0.1 0.0 0.7 0.4 0.3 1.1 0.3 0.1 | 858,780 50,735,275 147,932 480,000 353,775 625,900 450,000 | 6.1 52.2 1.0 3.7 0.8 2.0 1.4 |
| FORT LA BOSSEFRONTIERGARDEN VALLEYHANOVERINTERLAKEKELSEYLAKESHORELORD SELKIRKLOUIS RIELMOUNTAIN VIEWMYSTERY LAKEPEMBINA TRAILSPORTAGE LA PRAIRIEPRAIRIE ROSEPRAIRIE SPIRITRED RIVER VALLEYRIVER EAST TRANSCONAROLLING RIVERSEINE RIVER | 4,800 0,000 2,500 9,745 2,600 | 0.0 0.0 0.2 0.1 | 4,937,825 3,002,085 6,784,108 13,666,568 9,235,603 3,342,129 2,909,786 14,910,755 45,579,495 8,713,146 7,401,638 5,611,128 52,181,686 | 35.1 3.1 26.5 26.7 32.6 21.8 22.7 35.2 35.0 27.7 22.3 31.4 | 11,700 262,000 40,000 5,000 90,000 179,075 445,000 341,600 86,000 20,000 | 0.1 0.7 0.5 0.1 0.0 0.7 0.4 0.3 1.1 0.3 0.1 | 50,735,275 147,932 480,000 353,775 625,900 450,000 | 52.2 1.0 3.7 0.8 2.0 1.4 |
| FRONTIERGARDEN VALLEYHANOVERINTERLAKEKELSEYLAKESHORELORD SELKIRKLOUIS RIELPORTAGE LA PRAIRIEPRAIRIE ROSEPRAIRIE SPIRITRED RIVER VALLEYRIVER EAST TRANSCONARIVER RIVERSEINE RIVER | 4,800 0,000 2,500 9,745 2,600 | 0.0 0.0 0.2 0.1 | 3,002,085 6,784,108 13,666,568 9,235,603 3,342,129 2,909,786 14,910,755 45,579,495 8,713,146 7,401,638 5,611,128 52,181,686 | 3.1 26.5 26.7 32.6 21.8 22.7 35.2 35.0 27.7 22.3 31.4 | 175,000 262,000 40,000 5,000 90,000 179,075 445,000 341,600 86,000 20,000 | 0.7 0.5 0.1 0.0 0.7 0.4 0.3 1.1 0.3 0.1 | 50,735,275 147,932 480,000 353,775 625,900 450,000 | 52.2 1.0 3.7 0.8 2.0 1.4 |
| GARDEN VALLEYHANOVERINTERLAKEINTERLAKEKELSEYLAKESHORELORD SELKIRKLOUIS RIELMOUNTAIN VIEWMYSTERY LAKEPARK WESTPEMBINA TRAILSPINE CREEKPORTAGE LA PRAIRIEPRAIRIE ROSEPRAIRIE SPIRITRED RIVER VALLEYROLLING RIVERSEINE RIVER | 4,800 0,000 2,500 9,745 2,600 | 0.0 0.0 0.2 0.1 | 6,784,108 13,666,568 9,235,603 3,342,129 2,909,786 14,910,755 45,579,495 8,713,146 7,401,638 5,611,128 52,181,686 | 26.5 26.7 32.6 21.8 22.7 35.2 35.0 27.7 22.3 31.4 | 262,000 40,000 5,000 90,000 179,075 445,000 341,600 86,000 20,000 | 0.5 0.1 0.0 0.7 0.4 0.3 1.1 0.3 0.1 | 147,932 480,000 353,775 625,900 450,000 | 1.0 3.7 0.8 2.0 1.4 |
| HANOVERINTERLAKEINTERLAKEKELSEYLAKESHORELORD SELKIRKLOUIS RIEL22MOUNTAIN VIEWMYSTERY LAKEPARK WESTPEMBINA TRAILSPINE CREEKPORTAGE LA PRAIRIE22PRAIRIE ROSEPRAIRIE SPIRITRED RIVER VALLEYROLLING RIVERSEINE RIVER1 | 4,800 0,000 2,500 9,745 2,600 | 0.0 0.0 0.2 0.1 | 13,666,568 9,235,603 3,342,129 2,909,786 14,910,755 45,579,495 8,713,146 7,401,638 5,611,128 52,181,686 | 26.7 32.6 21.8 22.7 35.2 35.0 27.7 22.3 31.4 | 262,000 40,000 5,000 90,000 179,075 445,000 341,600 86,000 20,000 | 0.5 0.1 0.0 0.7 0.4 0.3 1.1 0.3 0.1 | 480,000 353,775 625,900 450,000 | 3.7 0.8 2.0 1.4 |
| INTERLAKEKELSEY1LAKESHORE1LORD SELKIRK2MOUNTAIN VIEW55MYSTERY LAKE1PARK WEST1PINE CREEK2PORTAGE LA PRAIRIE2PRAIRIE ROSE2PRAIRIE SPIRIT2RED RIVER VALLEY1ROLLING RIVER2SEINE RIVER1 | 4,800 0,000 2,500 9,745 2,600 | 0.0 0.0 0.2 0.1 | 9,235,603 3,342,129 2,909,786 14,910,755 45,579,495 8,713,146 7,401,638 5,611,128 52,181,686 | 32.6 21.8 22.7 35.2 35.0 27.7 22.3 31.4 | 40,000 5,000 90,000 179,075 445,000 341,600 86,000 20,000 | 0.1 0.0 0.7 0.4 0.3 1.1 0.3 0.1 | 480,000 353,775 625,900 450,000 | 3.7 0.8 2.0 1.4 |
| KELSEY1LAKESHORE1LORD SELKIRK2MOUNTAIN VIEW55MYSTERY LAKE1PARK WEST1PINE CREEK2PORTAGE LA PRAIRIE2PRAIRIE ROSE2PRAIRIE SPIRIT1RED RIVER VALLEY1ROLLING RIVER2SEINE RIVER1 | 4,800 0,000 2,500 9,745 2,600 | 0.0 0.0 0.2 0.1 | 3,342,129 2,909,786 14,910,755 45,579,495 8,713,146 7,401,638 5,611,128 52,181,686 | 21.8 22.7 35.2 35.0 27.7 22.3 31.4 | 5,000 90,000 179,075 445,000 341,600 86,000 20,000 | 0.0 0.7 0.4 0.3 1.1 0.3 0.1 | 480,000 353,775 625,900 450,000 | 3.7 0.8 2.0 1.4 |
| LAKESHORELORD SELKIRKLOUIS RIELAUUIS RIELMOUNTAIN VIEWMYSTERY LAKEPARK WESTPEMBINA TRAILSPINE CREEKPORTAGE LA PRAIRIEPRAIRIE ROSEPRAIRIE SPIRITRED RIVER VALLEYRIVER EAST TRANSCONAROLLING RIVERSEINE RIVER1 | 4,800 0,000 2,500 9,745 2,600 | 0.0 0.0 0.2 0.1 | 2,909,786 14,910,755 45,579,495 8,713,146 7,401,638 5,611,128 52,181,686 | 22.7 35.2 35.0 27.7 22.3 31.4 | 90,000 179,075 445,000 341,600 86,000 20,000 | 0.7 0.4 0.3 1.1 0.3 0.1 | 480,000 353,775 625,900 450,000 | 3.7 0.8 2.0 1.4 |
| LORD SELKIRKLOUIS RIEL22MOUNTAIN VIEW55MYSTERY LAKE1PARK WEST7PEMBINA TRAILS1PINE CREEK2PORTAGE LA PRAIRIE2PRAIRIE ROSE7PRAIRIE SPIRIT7RED RIVER VALLEY1ROLLING RIVER2SEINE RIVER1 | 2,500 2,500 9,745 2,600 | 0.0 0.2 0.1 | 14,910,755 45,579,495 8,713,146 7,401,638 5,611,128 52,181,686 | 35.2 35.0 27.7 22.3 31.4 | 179,075 445,000 341,600 86,000 20,000 | 0.4 0.3 1.1 0.3 0.1 | 353,775 625,900 450,000 | 0.8 2.0 1.4 |
| LOUIS RIEL22MOUNTAIN VIEW55MYSTERY LAKE1PARK WEST1PEMBINA TRAILS1PINE CREEK2PORTAGE LA PRAIRIE22PRAIRIE ROSE2PRAIRIE SPIRIT1RED RIVER VALLEY1RIVER EAST TRANSCONA1ROLLING RIVER2SEINE RIVER1 | 2,500 2,500 9,745 2,600 | 0.0 0.2 0.1 | 45,579,495 8,713,146 7,401,638 5,611,128 52,181,686 | 35.0 27.7 22.3 31.4 | 445,000 341,600 86,000 20,000 | 0.3 1.1 0.3 0.1 | 625,900 450,000 | 2.0 1.4 |
| MOUNTAIN VIEW55MYSTERY LAKE1PARK WEST1PEMBINA TRAILS1PINE CREEK2PORTAGE LA PRAIRIE2PRAIRIE ROSE2PRAIRIE SPIRIT1RED RIVER VALLEY1RIVER EAST TRANSCONA1ROLLING RIVER2SEINE RIVER1 | 2,500 9,745 2,600 | 0.2 0.1 | 8,713,146 7,401,638 5,611,128 52,181,686 | 27.7 22.3 31.4 | 341,600 86,000 20,000 | 1.1 0.3 0.1 | 450,000 | 1.4 |
| MYSTERY LAKE1PARK WEST1PEMBINA TRAILS1PINE CREEK2PORTAGE LA PRAIRIE2PRAIRIE ROSE2PRAIRIE SPIRIT1RIVER VALLEY1RIVER EAST TRANSCONA1ROLLING RIVER2SEINE RIVER1 | 9,745 2,600 | 0.1 | 7,401,638 5,611,128 52,181,686 | 22.3 31.4 | 86,000 20,000 | 0.3 0.1 | 450,000 | 1.4 |
| PARK WEST PEMBINA TRAILS PINE CREEK PORTAGE LA PRAIRIE PRAIRIE ROSE PRAIRIE SPIRIT RED RIVER VALLEY RIVER EAST TRANSCONA 11 ROLLING RIVER SEINE RIVER 1 | 2,600 | | 5,611,128 52,181,686 | 31.4 | 20,000 | 0.1 | | |
| PEMBINA TRAILS1PINE CREEK2PORTAGE LA PRAIRIE2PRAIRIE ROSE2PRAIRIE SPIRIT2RED RIVER VALLEY1RIVER EAST TRANSCONA1ROLLING RIVER2SEINE RIVER1 | | 0.0 | 52,181,686 | | | | 704,100 | 4.3 |
| PINE CREEKPORTAGE LA PRAIRIEPRAIRIE ROSEPRAIRIE SPIRITRED RIVER VALLEYRIVER EAST TRANSCONAROLLING RIVERSEINE RIVER1 | | 0.0 | | 43.Z | | | | |
| PORTAGE LA PRAIRIE2PRAIRIE ROSEPRAIRIE SPIRITRED RIVER VALLEY11RIVER EAST TRANSCONA11ROLLING RIVER2SEINE RIVER1 | | | | 29.0 | 42,900 | 0.0 | | |
| PRAIRIE ROSEPRAIRIE SPIRITRED RIVER VALLEYRIVER EAST TRANSCONA11ROLLING RIVERSEINE RIVER11 | 0,000 | 0.1 | 3,184,468 9,497,891 | 29.0 32.7 | 25,000 | 0.4 | 685,000 | 2.4 |
| PRAIRIE SPIRITRED RIVER VALLEY1RIVER EAST TRANSCONA1ROLLING RIVER2SEINE RIVER1 | 5,000 | 0.1 | 7,867,575 | 37.2 | 107,000 | | 003,000 | 2.4 |
| RED RIVER VALLEY1RIVER EAST TRANSCONA1ROLLING RIVER2SEINE RIVER1 | | | 7,632,310 | 37.2 | 25,000 | 0.5 0.1 | 200,000 | 0.9 |
| RIVER EAST TRANSCONA1ROLLING RIVER2SEINE RIVER1 | 9,600 | 0.1 | 7,265,631 | 35.4 | 529,945 | 2.6 | 200,000 | 0.9 |
| ROLLING RIVER2SEINE RIVER1 | 2,000 | 0.1 0.0 | 46,778,754 | 31.8 | 215,000 | 0.1 | | |
| SEINE RIVER 1 | 1,500 | 0.0 | 6,362,802 | 31.8 | 85,800 | 0.1 | 1,010,000 | 5.4 |
| | 5,000 | 0.0 | 9,360,624 | 29.4 | 175,000 | 0.5 | 1,010,000 | 5.4 |
| | 6,000 | 0.0 | 23,836,236 | 29.4 | 814,202 | 1.0 | 212,000 | 0.3 |
| SOUTHWEST HORIZON | 5,000 | 0.0 | 6,810,693 | 40.1 | 50,000 | 0.3 | 212,000 | 0.5 |
| | 7,500 | 0.0 | 31,092,734 | 38.4 | 756,000 | 0.3 | 29,000 | 0.0 |
| SUNRISE | ,000 | 0.0 | 19,757,100 | 39.7 | 105,000 | 0.9 | 232,190 | 0.0 |
| | 9,800 | 0.1 | 4,554,682 | 26.8 | 54,700 | 0.2 | 216,000 | 1.3 |
| | ,000 | 0.1 | 3,586,250 | 34.6 | 26,000 | 0.3 | 210,000 | 1.5 |
| | 9,966 | 0.1 | 1,843,527 | 23.1 | 33,800 | 0.3 | 52,600 | 0.7 |
| | 7,476 | 0.1 | 3,784,005 | 30.1 | 19,500 | 0.4 | 52,000 | 0.7 |
| | 5,000 | 0.0 | 109,286,614 | 36.7 | 2,050,000 | 0.2 | 2,500,000 | 0.8 |
| · · · · · · · · · · · · · · · · · · · | 1,587 | 0.0 | 535,693,224 | 32.1 | 8,960,746 | 0.5 | 60,113,052 | 3.6 |
| WHITESHELL | ., | 0.0 | 1,636,801 | | 45,500 | | | 0.0 |
| WHITESHELL WPG. TECHNICAL COLLEGE | 1 | | 1,030,001 | 57.4 | 1,767,841 | 1.6 15.9 | 17,516 | 0.2 |

(1) Municipal Government revenue is net of \$140,352,046 in Education Property Tax Credit (EPTC) revenue paid directly to school divisions. See page 42 for EPTC revenue.

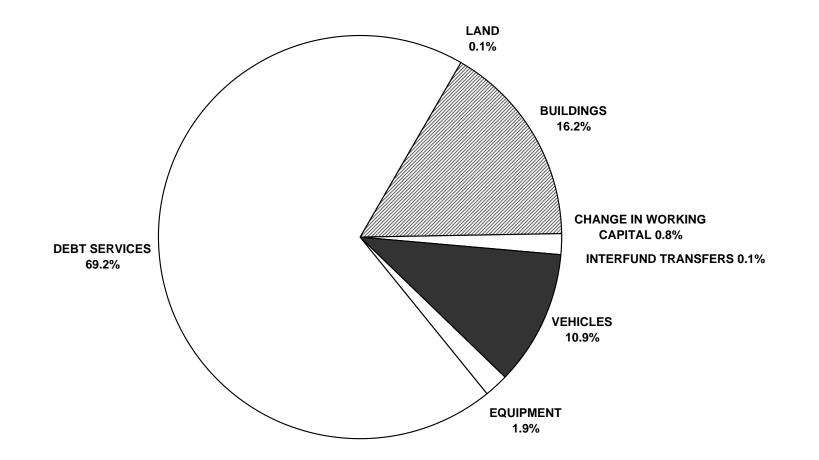
PAGE 2 OF 3

| | PRIVATE ORGANIZATI & INDIVIDUA | ONS | OTHER | | OTHER | | TOTAL NON-PROVINCIAL REVENUE | | | NON-PROVINCIAL | | | TOTAL OPERATING FUND |
|------------------------|--------------------------------------|------|-----------|-----|-------------|------|------------------------------------|---------------|--|----------------|--|--|----------------------------|
| DIVISION / DISTRICT | REVENUE | % | REVENUE | % | REVENUE | % | | REVENUE | | | | | |
| BEAUTIFUL PLAINS | 52,000 | 0.4 | 82,750 | 0.6 | 4,814,334 | 37.1 | | 12,983,733 | | | | | |
| BORDER LAND | 231,875 | 1.0 | 26,000 | 0.1 | 9,084,169 | 37.8 | | 24,041,103 | | | | | |
| BRANDON | 511,200 | 0.9 | 164,000 | 0.3 | 20,653,570 | 36.9 | | 56,009,900 | | | | | |
| D.S.F.M. | 132,500 | 0.2 | 22,500 | 0.0 | 14,556,243 | 27.1 | | 53,811,505 | | | | | |
| EVERGREEN | 32,500 | 0.2 | 10,000 | 0.1 | 6,178,122 | 39.8 | | 15,540,718 | | | | | |
| FLIN FLON | 231,850 | 2.2 | 51,480 | 0.5 | 3,311,217 | 30.8 | | 10,735,121 | | | | | |
| FORT LA BOSSE | 20,100 | 0.1 | 13,000 | 0.1 | 5,841,405 | 41.5 | | 14,062,782 | | | | | |
| FRONTIER | 3,696,339 | 3.8 | 395,999 | 0.4 | 57,829,698 | 59.5 | | 97,243,381 | | | | | |
| GARDEN VALLEY | | | 140,000 | 0.5 | 7,099,108 | 27.7 | | 25,609,977 | | | | | |
| HANOVER | 394,000 | 0.8 | 180,000 | 0.4 | 14,502,568 | 28.3 | | 51,250,030 | | | | | |
| INTERLAKE | 179,246 | 0.6 | 58,916 | 0.2 | 9,513,765 | 33.6 | | 28,341,000 | | | | | |
| KELSEY | | | 72,000 | 0.5 | 3,585,561 | 23.4 | | 15,343,918 | | | | | |
| LAKESHORE | 182,000 | 1.4 | 25,000 | 0.2 | 3,686,786 | 28.8 | | 12,819,675 | | | | | |
| LORD SELKIRK | 416,000 | 1.0 | 85,700 | 0.2 | 15,950,105 | 37.7 | | 42,307,305 | | | | | |
| LOUIS RIEL | 1,191,071 | 0.9 | 200,000 | 0.2 | 47,435,566 | 36.4 | | 130,390,185 | | | | | |
| MOUNTAIN VIEW | 267,267 | 0.8 | 74,100 | 0.2 | 10,074,513 | 32.0 | | 31,473,512 | | | | | |
| MYSTERY LAKE | 5,000 | 0.0 | 87,400 | 0.3 | 8,049,783 | 24.3 | | 33,135,462 | | | | | |
| PARK WEST | | | 38,000 | 0.2 | 6,433,228 | 36.0 | | 17,876,308 | | | | | |
| PEMBINA TRAILS | 1,790,600 | 1.5 | 440,000 | 0.4 | 55,150,886 | 45.7 | | 120,754,559 | | | | | |
| PINE CREEK | 16,800 | 0.2 | 35,000 | 0.3 | 3,279,168 | 29.9 | | 10,970,601 | | | | | |
| PORTAGE LA PRAIRIE | 5,000 | 0.0 | 23,000 | 0.1 | 10,255,891 | 35.3 | | 29,067,500 | | | | | |
| PRAIRIE ROSE | 5,500 | 0.0 | 52,000 | 0.2 | 8,032,075 | 37.9 | | 21,165,433 | | | | | |
| PRAIRIE SPIRIT | 85,000 | 0.4 | 55,000 | 0.2 | 7,997,310 | 34.6 | | 23,087,830 | | | | | |
| RED RIVER VALLEY | 81,400 | 0.4 | 58,160 | 0.3 | 7,954,736 | 38.8 | | 20,516,542 | | | | | |
| RIVER EAST TRANSCONA | 555,000 | 0.4 | 200,000 | 0.1 | 47,760,754 | 32.5 | | 147,150,000 | | | | | |
| ROLLING RIVER | 14,250 | 0.1 | 64,070 | 0.3 | 7,558,422 | 40.1 | | 18,842,320 | | | | | |
| SEINE RIVER | 10,300 | 0.0 | 79,266 | 0.2 | 9,640,190 | 30.3 | | 31,866,588 | | | | | |
| SEVEN OAKS | 667,052 | 0.8 | 61,500 | 0.1 | 25,596,990 | 32.0 | | 79,866,881 | | | | | |
| SOUTHWEST HORIZON | | | 72,700 | 0.4 | 6,933,393 | 40.8 | | 17,003,682 | | | | | |
| ST. JAMES-ASSINIBOIA | 2,176,838 | 2.7 | 493,906 | 0.6 | 34,565,978 | 42.7 | | 80,920,262 | | | | | |
| SUNRISE | 358,800 | 0.7 | 156,951 | 0.3 | 20,610,041 | 41.5 | | 49,705,995 | | | | | |
| SWAN VALLEY | 227,000 | 1.3 | 153,648 | 0.9 | 5,225,830 | 30.7 | | 17,007,938 | | | | | |
| TURTLE MOUNTAIN | 104,100 | 1.0 | 16,000 | 0.2 | 3,732,350 | 36.0 | | 10,371,321 | | | | | |
| TURTLE RIVER | 5,500 | 0.1 | 8,500 | 0.1 | 1,953,893 | 24.5 | | 7,969,986 | | | | | |
| WESTERN | 232,700 | 1.9 | 51,785 | 0.4 | 4,105,466 | 32.7 | | 12,561,834 | | | | | |
| WINNIPEG | 865,200 | 0.3 | 1,045,000 | 0.4 | 115,762,814 | 38.9 | | 297,940,300 | | | | | |
| PROVINCE | 14,743,988 | 0.9 | 4,793,331 | 0.3 | 624,715,928 | 37.4 | | 1,669,745,187 | | | | | |
| WHITESHELL | | | 64,817 | 2.3 | 1,747,118 | 61.3 | | 2,849,591 | | | | | |
| WPG. TECHNICAL COLLEGE | 2,749,106 | 24.7 | 110,257 | 1.0 | 4,644,720 | 41.8 | | 11,114,301 | | | | | |

2007/08 CAPITAL FUND FINANCES ACQUIRED



2007/08 CAPITAL FUND FINANCES APPLIED



FINANCES ACQUIRED AND APPLIED CAPITAL FUND 2007/2008 BUDGET

| | FINANCES ACQU | IRED | | | | |
|------------------------|--------------------------|---------------------------------------|-------------------|-----------|---------------------------------|------------|
| DIVISION / DISTRICT | PROVINCIAL GOVERNMENT | INTERFUND TRANSFERS ⁽¹⁾ | LONG TERM DEBT | OTHER | CHANGE IN WORKING CAPITAL | TOTAL |
| BEAUTIFUL PLAINS | 1,573,228 | 354,500 | | | 268,402 | 2,196,130 |
| BORDER LAND | 973,133 | 363,650 | | | 202,988 | 1,539,771 |
| BRANDON | 2,696,800 | 354,500 | | | - , | 3,051,300 |
| D.S.F.M. | 3,810,636 | 650,849 | 3,496,710 | 2,024,000 | | 9,982,195 |
| EVERGREEN | 1,301,544 | 217,065 | -,, | _,, | | 1,518,609 |
| FLIN FLON | 94,593 | , | | | | 94,593 |
| FORT LA BOSSE | | 285,000 | | | | 285,000 |
| FRONTIER | | 200,000 | | | | 200,000 |
| GARDEN VALLEY | 540,000 | 335,000 | | | | 875,000 |
| HANOVER | , | 1,205,000 | | 4,000 | | 1,209,000 |
| INTERLAKE | 1,092,799 | 300,000 | | ., | | 1,392,799 |
| KELSEY | 436,018 | , | | | | 436,018 |
| LAKESHORE | 100,010 | | | | | 100,010 |
| LORD SELKIRK | 1,467,303 | 479,000 | | | | 1,946,303 |
| LOUIS RIEL | 4,357,589 | 404,969 | | | | 4,762,558 |
| MOUNTAIN VIEW | 1,059,294 | 467,658 | 950,000 | | | 2,476,952 |
| MYSTERY LAKE | ., | | 000,000 | | | 2,,0,002 |
| PARK WEST | | 221,000 | | | | 221,000 |
| PEMBINA TRAILS | 3,771,000 | 285,800 | | | 700,000 | 4,756,800 |
| PINE CREEK | 372,052 | 160,000 | | | | 532,052 |
| PORTAGE LA PRAIRIE | 969,329 | 225,000 | | | | 1,194,329 |
| PRAIRIE ROSE | 988,946 | 774,000 | | | 165,853 | 1,928,799 |
| PRAIRIE SPIRIT | | 388,330 | | | , | 388,330 |
| RED RIVER VALLEY | | 409,528 | | | | 409,528 |
| RIVER EAST TRANSCONA | 4,580,026 | 1,712,700 | 800,000 | | | 7,092,726 |
| ROLLING RIVER | .,000,010 | 485,000 | 000,000 | | | 485,000 |
| SEINE RIVER | 2,175,005 | 525,372 | | | | 2,700,377 |
| SEVEN OAKS | 2,923,050 | 1,199,005 | | | | 4,122,055 |
| SOUTHWEST HORIZON | _,, | 187,000 | | | | 187,000 |
| ST. JAMES-ASSINIBOIA | 1,360,439 | 595,353 | | 327,091 | | 2,282,883 |
| SUNRISE | .,, | 757,054 | | | | 757,054 |
| SWAN VALLEY | 518,848 | 173,440 | | | | 692,288 |
| TURTLE MOUNTAIN | , | 160,000 | | | | 160,000 |
| TURTLE RIVER | 398,000 | | | | | 398,000 |
| WESTERN | 815,196 | 134,721 | | | | 949,917 |
| WINNIPEG | 13,218,265 | 429,600 | | | | 13,647,865 |
| PROVINCE | 51,493,093 | 14,440,094 | 5,246,710 | 2,355,091 | 1,337,243 | 74,872,231 |
| WHITESHELL | | 104,000 | | | | 104,000 |
| WPG. TECHNICAL COLLEGE | 104,569 | 62,569 | | | | 167,138 |

(1) Includes transfers to bus reserves.

FINANCES ACQUIRED AND APPLIED CAPITAL FUND 2007/2008 BUDGET

PAGE 2 OF 3

| | FINANCES APPLIED |) | | | | |
|------------------------|------------------|-------------|------------|-----------|---|--|
| | | CAPITAL EXP | PENDITURES | | | |
| | 7 | | | | | |
| DIVISION / DISTRICT | LAND | BUILDINGS | EQUIPMENT | VEHICLES | SERVICES | |
| BEAUTIFUL PLAINS | | 25,000 | 65,000 | 176,500 | 1,573,228 | |
| BORDER LAND | | | | 362,400 | 1,011,783 | |
| BRANDON | | | | 300,000 | 2,751,300 | |
| D.S.F.M. | | 6,000,000 | | | 3,982,195 | |
| EVERGREEN | | | | 167,065 | 1,351,544 | |
| FLIN FLON | | | | | 94,593 | |
| FORT LA BOSSE | | | | 285,000 | | |
| FRONTIER | | | | 200,000 | | |
| GARDEN VALLEY | | 550,000 | | 325,000 | | |
| HANOVER | | 598,000 | | 607,000 | | |
| INTERLAKE | | | | 300,000 | 1,092,799 | |
| KELSEY | | | | | 436,018 | |
| LAKESHORE | | | | | | |
| LORD SELKIRK | | | | 479,000 | 1,467,303 | |
| LOUIS RIEL | | 404,969 | | | 4,357,589 | |
| MOUNTAIN VIEW | | 700,000 | 250,000 | 321,686 | 1,205,266 | |
| MYSTERY LAKE | | , | | | -,, | |
| PARK WEST | | 15,000 | 26,000 | 180,000 | | |
| PEMBINA TRAILS | | 225,000 | , | 60,800 | 3,771,000 | |
| PINE CREEK | | , | | 160,000 | 372,052 | |
| PORTAGE LA PRAIRIE | | 225,000 | | 100,000 | 969,329 | |
| PRAIRIE ROSE | | , | 500,000 | 315,600 | 988,946 | |
| PRAIRIE SPIRIT | | | 000,000 | 388,330 | 000,010 | |
| RED RIVER VALLEY | | 46,800 | | 326,504 | 36,224 | |
| RIVER EAST TRANSCONA | | 1,942,700 | | 570,000 | 4,580,026 | |
| ROLLING RIVER | | 130,000 | 170,000 | 185,000 | ,,,,,,,,,,,,,,,,,,,,,,,,,,,,,,,,,,,,,,, | |
| SEINE RIVER | | | | 324,050 | 2,376,327 | |
| SEVEN OAKS | | 598,005 | 208,000 | 393,000 | 2,923,050 | |
| SOUTHWEST HORIZON | | | 200,000 | 187,000 | _,0_0,000 | |
| ST. JAMES-ASSINIBOIA | | 634,311 | 200,000 | 82,000 | 1,360,439 | |
| SUNRISE | | 00.,011 | 200,000 | 615,410 | 141,644 | |
| SWAN VALLEY | | 5,000 | | 168,440 | 518,848 | |
| TURTLE MOUNTAIN | | 5,500 | | 160,000 | 0.0,010 | |
| TURTLE RIVER | | | | , | 398,000 | |
| WESTERN | 35,341 | | | 99,380 | 815,196 | |
| WINNIPEG | 40,000 | | | 389,600 | 13,218,265 | |
| PROVINCE | 75,341 | 12,099,785 | 1,419,000 | 8,128,765 | 51,792,964 | |
| WHITESHELL | | | | | 104,000 | |
| WPG. TECHNICAL COLLEGE | | | | | 167,138 | |

FINANCES ACQUIRED AND APPLIED CAPITAL FUND 2007/2008 BUDGET

PAGE 3 OF 3

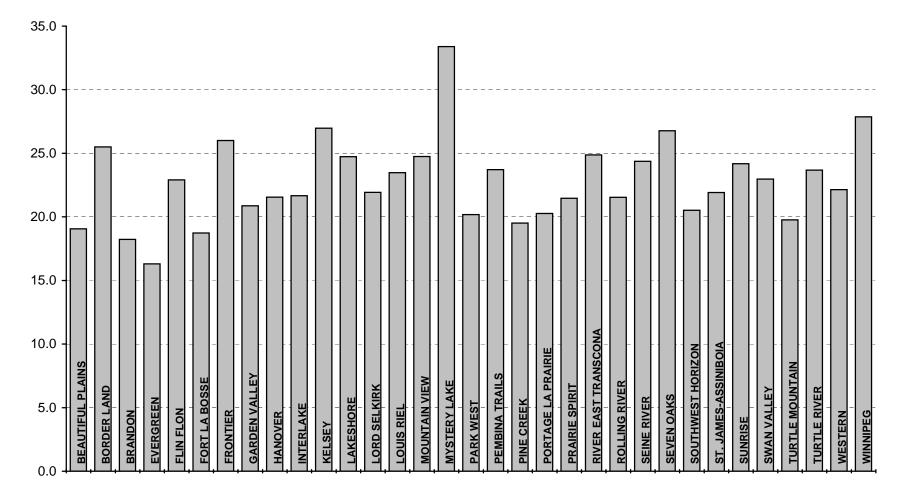
| | FINANCES APPLIED (CONT'D) | | | | |
|------------------------|---------------------------|------------|------------|--|--|
| | | CHANGE | | | |
| | INTERFUND | IN WORKING | | | |
| DIVISION / DISTRICT | TRANSFERS | CAPITAL | TOTAL | | |
| BEAUTIFUL PLAINS | | 356,402 | 2,196,130 | | |
| BORDER LAND | | 165,588 | 1,539,771 | | |
| BRANDON | | | 3,051,300 | | |
| D.S.F.M. | | | 9,982,195 | | |
| EVERGREEN | | | 1,518,609 | | |
| FLIN FLON | | | 94,593 | | |
| FORT LA BOSSE | | | 285,000 | | |
| FRONTIER | | | 200,000 | | |
| GARDEN VALLEY | | | 875,000 | | |
| HANOVER | 4,000 | | 1,209,000 | | |
| INTERLAKE | | | 1,392,799 | | |
| KELSEY | | | 436,018 | | |
| LAKESHORE | | | | | |
| LORD SELKIRK | | | 1,946,303 | | |
| LOUIS RIEL | | | 4,762,558 | | |
| MOUNTAIN VIEW | | | 2,476,952 | | |
| MYSTERY LAKE | | | | | |
| PARK WEST | | | 221,000 | | |
| PEMBINA TRAILS | | 700,000 | 4,756,800 | | |
| PINE CREEK | | | 532,052 | | |
| PORTAGE LA PRAIRIE | | | 1,194,329 | | |
| PRAIRIE ROSE | | 124,253 | 1,928,799 | | |
| PRAIRIE SPIRIT | | | 388,330 | | |
| RED RIVER VALLEY | | | 409,528 | | |
| RIVER EAST TRANSCONA | | | 7,092,726 | | |
| ROLLING RIVER | | | 485,000 | | |
| SEINE RIVER | | | 2,700,377 | | |
| SEVEN OAKS | | | 4,122,055 | | |
| SOUTHWEST HORIZON | | | 187,000 | | |
| ST. JAMES-ASSINIBOIA | | 6,133 | 2,282,883 | | |
| SUNRISE | | | 757,054 | | |
| SWAN VALLEY | | | 692,288 | | |
| TURTLE MOUNTAIN | | | 160,000 | | |
| TURTLE RIVER | | | 398,000 | | |
| WESTERN | | | 949,917 | | |
| WINNIPEG | | | 13,647,865 | | |
| PROVINCE | 4,000 | 1,352,376 | 74,872,231 | | |
| WHITESHELL | | | 104,000 | | |
| WPG. TECHNICAL COLLEGE | | | 167,138 | | |

PORTIONED ASSESSMENT AND EDUCATION SUPPORT LEVY ⁽¹⁾ FOR THE 2007 TAXATION YEAR

| | PORTIONED | |
|-------------------------|---------------|--------------|
| | | FRUCATION |
| | ASSESSMENT | EDUCATION |
| DIVISION / DISTRICT | OTHER | SUPPORT LEVY |
| BEAUTIFUL PLAINS | 77,827,590 | 1,251,468 |
| BORDER LAND | 85,021,160 | 1,367,140 |
| BRANDON | 496,510,420 | 7,983,888 |
| D.S.F.M. | | |
| EVERGREEN | 74,238,270 | 1,193,751 |
| FLIN FLON | 26,230,860 | 421,792 |
| FORT LA BOSSE | 133,963,620 | 2,154,135 |
| FRONTIER | 43,432,400 | 698,393 |
| GARDEN VALLEY | 118,649,870 | 1,907,890 |
| HANOVER | 176,008,270 | 2,830,213 |
| INTERLAKE | 114,761,620 | 1,845,367 |
| KELSEY | 54,559,510 | 877,317 |
| LAKESHORE | 21,090,810 | 339,140 |
| LORD SELKIRK | 127,938,340 | 2,057,249 |
| LOUIS RIEL | 570,929,380 | 9,180,544 |
| MOUNTAIN VIEW | 82,492,200 | 1,326,475 |
| MYSTERY LAKE | 65,040,780 | 1,045,856 |
| PARK WEST | 105,900,330 | 1,702,877 |
| PEMBINA TRAILS | 555,885,390 | 8,938,637 |
| PINE CREEK | 50,049,190 | 804,791 |
| PORTAGE LA PRAIRIE | 188,052,850 | 3,023,890 |
| PRAIRIE ROSE | 74,506,600 | 1,198,066 |
| PRAIRIE SPIRIT | 87,998,110 | 1,415,010 |
| RED RIVER VALLEY | 114,591,340 | 1,842,629 |
| RIVER EAST TRANSCONA | 485,443,700 | 7,805,935 |
| ROLLING RIVER | 92,022,310 | 1,479,719 |
| SEINE RIVER | 87,402,600 | 1,405,434 |
| SEVEN OAKS | 182,216,030 | 2,930,034 |
| SOUTHWEST HORIZON | 86,962,080 | 1,398,350 |
| ST. JAMES-ASSINIBOIA | 709,681,120 | 11,411,672 |
| SUNRISE | 192,424,990 | 3,094,194 |
| SWAN VALLEY | 54,539,290 | 876,992 |
| TURTLE MOUNTAIN | 37,596,580 | 604,553 |
| TURTLE RIVER | 11,145,350 | 179,217 |
| WESTERN | 52,534,920 | 844,762 |
| WINNIPEG | 2,217,323,170 | 35,654,557 |
| DIVISION/DISTRICT TOTAL | 7,654,971,050 | 123,091,934 |
| L.G.D. OF PINAWA | 1,911,550 | |
| NOT IN ANY DIVISION | 31,025,560 | 498,891 |
| PROVINCE | 7,687,908,160 | 123,590,825 |

(1) Effective 2006, the Education Support Levy is no longer raised on residential property. The mill rate for other property in 2007 is 16.08.

2007 SPECIAL LEVY MILL RATES



SCHOOL DIVISIONS

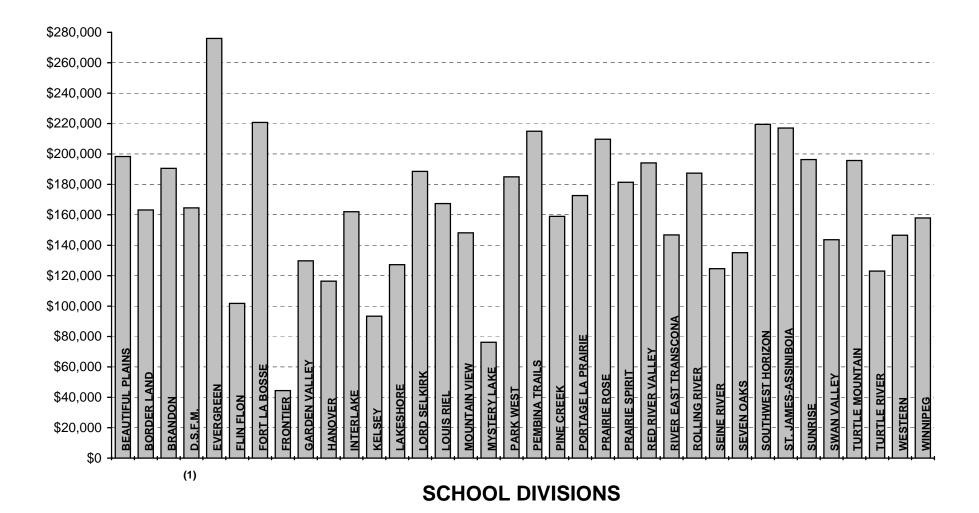
TOTAL PORTIONED ASSESSMENT, SPECIAL LEVY AND MILL RATES FOR THE 2007 TAXATION YEAR

| | PORTIONED ASSESSMENT | | | | | |
|-------------------------|----------------------|---------------|---------------|----------------|---------------------|--------------------------|
| | URBAN | FARM | | | | SPECIAL |
| | AND FARM | LAND AND | | | SPECIAL | LEVY |
| DIVISION / DISTRICT | RESIDENTIAL | BUILDINGS | OTHER | TOTAL | LEVY ⁽¹⁾ | MILL RATE ⁽²⁾ |
| BEAUTIFUL PLAINS | 112,673,090 | 103,351,700 | 77,827,590 | 293,852,380 | 5,599,120 | 19.1 |
| BORDER LAND | 152,995,690 | 137,390,470 | 85,021,160 | 375,407,320 | 9,572,888 | 25.5 |
| BRANDON | 783,797,550 | 32,254,760 | 496,510,420 | 1,312,562,730 | 23,926,069 | 18.2 |
| D.S.F.M. | | | | | | |
| EVERGREEN | 320,455,470 | 47,264,680 | 74,238,270 | 441,958,420 | 7,204,060 | 16.3 |
| FLIN FLON | 54,628,270 | | 26,230,860 | 80,859,130 | 3,430,186 | 22.9 |
| FORT LA BOSSE | 87,888,810 | 85,807,520 | 133,963,620 | 307,659,950 | 5,762,755 | 18.7 |
| FRONTIER | 68,119,890 | 13,674,850 | 43,432,400 | 125,227,140 | 3,255,906 | 26.0 |
| GARDEN VALLEY | 233,116,180 | 84,484,850 | 118,649,870 | 436,250,900 | 9,108,000 | 20.9 |
| HANOVER | 504,618,790 | 115,575,360 | 176,008,270 | 796,202,420 | 17,163,958 | 21.6 |
| INTERLAKE | 321,732,780 | 97,821,350 | 114,761,620 | 534,315,750 | 11,578,810 | 21.7 |
| KELSEY | 88,265,720 | 8,673,180 | 54,559,510 | 151,498,410 | 4,086,341 | 27.0 |
| LAKESHORE | 78,926,510 | 56,851,630 | 21,090,810 | 156,868,950 | 3,880,168 | 24.7 |
| LORD SELKIRK | 689,068,750 | 35,369,450 | 127,938,340 | 852,376,540 | 18,690,826 | 21.9 |
| LOUIS RIEL | 2,157,962,540 | 7,032,830 | 570,929,380 | 2,735,924,750 | 64,230,541 | 23.5 |
| MOUNTAIN VIEW | 232,408,720 | 135,591,560 | 82,492,200 | 450,492,480 | 11,146,457 | 24.7 |
| MYSTERY LAKE | 140,084,340 | | 65,040,780 | 205,125,120 | 6,847,942 | 33.4 |
| PARK WEST | 108,413,350 | 144,569,990 | 105,900,330 | 358,883,670 | 7,239,983 | 20.2 |
| PEMBINA TRAILS | 2,211,092,050 | 4,744,440 | 555,885,390 | 2,771,721,880 | 65,715,720 | 23.7 |
| PINE CREEK | 61,091,270 | 83,397,210 | 50,049,190 | 194,537,670 | 3,796,542 | 19.5 |
| PORTAGE LA PRAIRIE | 258,644,130 | 116,751,180 | 188,052,850 | 563,448,160 | 11,417,339 | 20.3 |
| PRAIRIE ROSE | 210,812,650 | 207,204,340 | 74,506,600 | 492,523,590 | 9,412,016 | 19.1 |
| PRAIRIE SPIRIT | 134,728,340 | 257,089,690 | 87,998,110 | 479,816,140 | 10,296,023 | 21.5 |
| RED RIVER VALLEY | 186,045,480 | 170,969,210 | 114,591,340 | 471,606,030 | 10,218,670 | 21.7 |
| RIVER EAST TRANSCONA | 1,973,127,060 | 6,039,730 | 485,443,700 | 2,464,610,490 | 61,309,710 | 24.9 |
| ROLLING RIVER | 170,712,260 | 87,647,430 | 92,022,310 | 350,382,000 | 7,547,831 | 21.5 |
| SEINE RIVER | 449,173,250 | 61,980,620 | 87,402,600 | 598,556,470 | 14,588,287 | 24.4 |
| SEVEN OAKS | 992,874,260 | 4,864,250 | 182,216,030 | 1,179,954,540 | 31,596,688 | 26.8 |
| SOUTHWEST HORIZON | 106,098,050 | 182,684,110 | 86,962,080 | 375,744,240 | 7,708,651 | 20.5 |
| ST. JAMES-ASSINIBOIA | 1,135,419,360 | 6,461,470 | 709,681,120 | 1,851,561,950 | 40,585,490 | 21.9 |
| SUNRISE | 682,731,820 | 100,872,970 | 192,424,990 | 976,029,780 | 23,596,876 | 24.2 |
| SWAN VALLEY | 113,771,150 | 69,031,390 | 54,539,290 | 237,341,830 | 5,451,299 | 23.0 |
| TURTLE MOUNTAIN | 87,535,620 | 93,002,310 | 37,596,580 | 218,134,510 | 4,310,514 | 19.8 |
| TURTLE RIVER | 44,995,790 | 49,732,320 | 11,145,350 | 105,873,460 | 2,506,739 | 23.7 |
| WESTERN | 136,089,840 | 30,394,320 | 52,534,920 | 219,019,080 | 4,848,273 | 22.1 |
| WINNIPEG | 2,411,520,560 | 898,580 | 2,217,323,170 | 4,629,742,310 | 129,033,323 | 27.9 |
| DIVISION/DISTRICT TOTAL | 17,501,619,390 | 2,639,479,750 | 7,654,971,050 | 27,796,070,190 | 656,664,001 | 23.6 |
| L.G.D. OF PINAWA | 25,704,600 | 234,960 | 1,911,550 | 27,851,110 | | |
| NOT IN ANY DIVISION | 10,163,640 | 8,911,330 | 31,025,560 | 50,100,530 | | |
| PROVINCE | 17,537,487,630 | 2,648,626,040 | 7,687,908,160 | 27,874,021,830 | | |

(1) Gross special levy requisitioned by school divisions for the 2007 tax year. Actual remittance to school divisions by municipalities is reduced by the Education Property Tax Credit. See pages 42 and 43 for more detail.

(2) Mill rates for Flin Flon and Mystery Lake are adjusted for mining revenue.

2007 ASSESSMENT PER RESIDENT PUPIL



(1) D.S.F.M. assessment per resident pupil is derived on a pro rata basis according to enrolment within D.S.F.M. boundaries.

LOCAL TAXATION AND ASSESSMENT PER RESIDENT PUPIL FOR THE 2007 TAXATION YEAR

| | EDUCATION | | | ASSESSMENT |
|----------------------|-------------|--------------|-------------|-------------------------------|
| | SUPPORT | | | PER |
| DIVISION / DISTRICT | LEVY | SPECIAL LEVY | TOTAL | RESIDENT PUPIL ⁽¹⁾ |
| BEAUTIFUL PLAINS | 1,251,468 | 5,599,120 | 6,850,588 | 198,375 |
| BORDER LAND | 1,367,140 | 9,572,888 | 10,940,028 | 163,199 |
| BRANDON | 7,983,888 | 23,926,069 | 31,909,957 | 190,551 |
| D.S.F.M. | | | | 164,548 |
| EVERGREEN | 1,193,751 | 7,204,060 | 8,397,811 | 276,051 |
| FLIN FLON | 421,792 | 3,430,186 | 3,851,978 | 101,797 |
| FORT LA BOSSE | 2,154,135 | 5,762,755 | 7,916,890 | 220,735 |
| FRONTIER | 698,393 | 3,255,906 | 3,954,299 | 44,355 |
| GARDEN VALLEY | 1,907,890 | 9,108,000 | 11,015,890 | 129,732 |
| HANOVER | 2,830,213 | 17,163,958 | 19,994,171 | 116,370 |
| INTERLAKE | 1,845,367 | 11,578,810 | 13,424,177 | 162,072 |
| KELSEY | 877,317 | 4,086,341 | 4,963,658 | 93,316 |
| LAKESHORE | 339,140 | 3,880,168 | 4,219,308 | 127,184 |
| LORD SELKIRK | 2,057,249 | 18,690,826 | 20,748,075 | 188,520 |
| LOUIS RIEL | 9,180,544 | 64,230,541 | 73,411,085 | 167,383 |
| MOUNTAIN VIEW | 1,326,475 | 11,146,457 | 12,472,932 | 148,115 |
| MYSTERY LAKE | 1,045,856 | 6,847,942 | 7,893,798 | 76,234 |
| PARK WEST | 1,702,877 | 7,239,983 | 8,942,860 | 184,965 |
| PEMBINA TRAILS | 8,938,637 | 65,715,720 | 74,654,357 | 215,011 |
| PINE CREEK | 804,791 | 3,796,542 | 4,601,333 | 158,962 |
| PORTAGE LA PRAIRIE | 3,023,890 | 11,417,339 | 14,441,229 | 172,632 |
| PRAIRIE ROSE | 1,198,066 | 9,412,016 | 10,610,082 | 209,740 |
| PRAIRIE SPIRIT | 1,415,010 | 10,296,023 | 11,711,033 | 181,436 |
| RED RIVER VALLEY | 1,842,629 | 10,218,670 | 12,061,299 | 194,117 |
| RIVER EAST TRANSCONA | 7,805,935 | 61,309,710 | 69,115,645 | 146,829 |
| ROLLING RIVER | 1,479,719 | 7,547,831 | 9,027,550 | 187,393 |
| SEINE RIVER | 1,405,434 | 14,588,287 | 15,993,721 | 124,624 |
| SEVEN OAKS | 2,930,034 | 31,596,688 | 34,526,722 | 135,099 |
| SOUTHWEST HORIZON | 1,398,350 | 7,708,651 | 9,107,001 | 219,477 |
| ST. JAMES-ASSINIBOIA | 11,411,672 | 40,585,490 | 51,997,162 | 217,084 |
| SUNRISE | 3,094,194 | 23,596,876 | 26,691,070 | 196,348 |
| SWAN VALLEY | 876,992 | 5,451,299 | 6,328,291 | 143,609 |
| TURTLE MOUNTAIN | 604,553 | 4,310,514 | 4,915,067 | 195,707 |
| TURTLE RIVER | 179,217 | 2,506,739 | 2,685,956 | 122,966 |
| WESTERN | 844,762 | 4,848,273 | 5,693,035 | 146,619 |
| WINNIPEG | 35,654,557 | 129,033,323 | 164,687,880 | 157,945 |
| PROVINCE | 123,091,934 | 656,664,001 | 779,755,935 | 164,266 |

(1) Assessment per resident pupil is based on total portioned assessment adjusted for allocations to the D.S.F.M. and corresponds to data provided in the calculation of support to school divisions. Assessment per resident pupil for Flin Flon, Frontier and Mystery Lake reflects non-assessed mining properties. D.S.F.M. assessment per resident pupil is derived on a pro rata basis according to enrolment within D.S.F.M. boundaries.

| PAG | E 1 | OF | 5 |
|-----|-----|----|---|
| | | | |

| | | EDUCATIO | ON, CITIZENSHIP ANI | D YOUTH | | | | | |
|---------------------------------|------------------------|----------------------------|---------------------|------------------|--------------------|--|--|--|--|
| | | FUNDING OF SCHOOLS PROGRAM | | | | | | | |
| | | BASE SUPPORT | | | | | | | |
| | | | | | | | | | |
| | INSTRUCTIONAL | SPARSITY | CURRICULAR | INFORMATION | LIBRARY | | | | |
| DIVISION / DISTRICT | SUPPORT ⁽¹⁾ | SUPPORT ⁽²⁾ | MATERIALS | TECHNOLOGY | SERVICES | | | | |
| | | | | | | | | | |
| BEAUTIFUL PLAINS BORDER LAND | 2,743,055 4,305,787 | 170,428 423,027 | 87,127 136,764 | 58,085 91,176 | 133,595 209,705 | | | | |
| BRANDON | 12,604,500 | 94,000 | 400,400 | 266,900 | 613,900 | | | | |
| D.S.F.M. | 8,426,262 | 776,291 | 267,642 | 178,428 | 410,384 | | | | |
| EVERGREEN | | 245,024 | 95,322 | 63,548 | | | | | |
| FLIN FLON | 3,001,054 | 245,024 | | | 146,160 | | | | |
| - | 2,021,230 | 204.000 | 64,200 | 42,800 | 98,440 | | | | |
| FORT LA BOSSE | 2,581,885 | 301,062 | 82,008 | 54,672 | 125,746 | | | | |
| FRONTIER | 4,888,165 | 1,116,815 | 155,262 | 103,508 | 238,068 | | | | |
| GARDEN VALLEY | 6,428,645 | 229,893 | 204,192 | 136,128 | 313,094 | | | | |
| | 12,727,084 | 230,451 | 407,034 | 271,356 | 624,119 | | | | |
| INTERLAKE | 5,870,823 | 454,054 | 186,474 | 124,316 | 285,927 | | | | |
| KELSEY | 3,025,611 | | 96,102 | 64,068 | 147,356 | | | | |
| LAKESHORE | 2,294,568 | 416,170 | 72,882 | 48,588 | 111,752 | | | | |
| | 8,432,118 | 382,406 | 267,828 | 178,552 | 410,670 | | | | |
| LOUIS RIEL | 27,112,061 | | 861,156 | 574,104 | 1,320,439 | | | | |
| MOUNTAIN VIEW | 5,830,965 | 585,832 | 185,208 | 123,472 | 283,986 | | | | |
| MYSTERY LAKE | 6,103,170 | | 193,854 | 129,236 | 297,243 | | | | |
| PARK WEST | 3,351,086 | 570,154 | 106,440 | 70,960 | 163,208 | | | | |
| PEMBINA TRAILS | 23,610,044 | | 749,922 | 499,948 | 1,149,880 | | | | |
| PINE CREEK | 2,259,811 | 305,814 | 71,778 | 47,852 | 110,060 | | | | |
| PORTAGE LA PRAIRIE | 6,021,754 | 184,246 | 191,268 | 127,512 | 293,278 | | | | |
| PRAIRIE ROSE | 4,077,218 | 633,134 | 129,504 | 86,336 | 198,573 | | | | |
| PRAIRIE SPIRIT | 4,278,963 | 875,754 | 135,912 | 90,608 | 208,398 | | | | |
| RED RIVER VALLEY | 3,817,669 | 555,223 | 121,260 | 80,840 | 185,932 | | | | |
| RIVER EAST TRANSCONA | 31,364,578 | | 996,228 | 664,152 | 1,527,550 | | | | |
| ROLLING RIVER | 3,458,003 | 392,984 | 109,836 | 73,224 | 168,415 | | | | |
| SEINE RIVER | 6,346,284 | 519,528 | 201,576 | 134,384 | 309,083 | | | | |
| SEVEN OAKS | 16,406,343 | | 521,112 | 347,408 | 799,038 | | | | |
| SOUTHWEST HORIZON | 3,130,073 | 525,498 | 99,420 | 66,280 | 152,444 | | | | |
| ST. JAMES-ASSINIBOIA | 16,276,191 | | 516,978 | 344,652 | 792,700 | | | | |
| SUNRISE | 8,723,753 | 516,076 | 277,128 | 184,752 | 424,930 | | | | |
| SWAN VALLEY | 3,140,463 | 322,032 | 99,750 | 66,500 | 152,950 | | | | |
| TURTLE MOUNTAIN | 2,058,066 | 204,501 | 65,370 | 43,580 | 100,234 | | | | |
| TURTLE RIVER | 1,497,221 | 320,401 | 47,556 | 31,704 | 72,919 | | | | |
| WESTERN | 2,792,320 | 23,128 | 88,692 | 59,128 | 135,994 | | | | |
| WINNIPEG | 56,215,454 | | 1,785,600 | 1,190,400 | 2,737,920 | | | | |
| PROVINCE | 317,222,277 | 11,373,926 | 10,078,785 | 6,719,157 | 15,454,090 | | | | |
| WHITESHELL | 208,917 | | 13,710 | 9,140 | 21,022 | | | | |
| WPG. TECHNICAL COLLEGE | | | | | | | | | |

Based on a grant per eligible pupil at September 30, 2006.
 Provided in recognition of the higher costs associated with sparsely populated rural and northern divisions.

| PAGE 2 OF 5 |
|-------------|
|-------------|

| | EDUCATION, CITIZENSHIP AND YOUTH | | | | | | | | |
|------------------------|----------------------------------|-------------------------------------|--------------|------------|-------------|--|--|--|--|
| | | FUNDING OF SCHOOLS PROGRAM (CONT'D) | | | | | | | |
| | BASE SUPPORT | | | | | | | | |
| | | TOTAL | | | | | | | |
| | STUDENT | COUNSELLING | PROFESSIONAL | | BASE | | | | |
| DIVISION / DISTRICT | SERVICES | AND GUIDANCE | DEVELOPMENT | OCCUPANCY | SUPPORT | | | | |
| | | | | | | | | | |
| BEAUTIFUL PLAINS | 453,391 | 119,074 | 81,798 | 810,050 | 4,656,603 | | | | |
| BORDER LAND | 733,894 | 186,911 | 120,703 | 1,225,700 | 7,433,667 | | | | |
| BRANDON | 2,312,300 | 547,200 | 349,000 | 3,016,700 | 20,204,900 | | | | |
| D.S.F.M. | 1,412,821 | 365,777 | 205,452 | 2,307,750 | 14,350,807 | | | | |
| EVERGREEN | 506,814 | 130,273 | 76,959 | 852,550 | 5,117,704 | | | | |
| FLIN FLON | 332,336 | 87,740 | 69,570 | 615,400 | 3,331,716 | | | | |
| FORT LA BOSSE | 455,175 | 112,078 | 77,873 | 912,050 | 4,702,549 | | | | |
| FRONTIER | 1,318,987 | 212,191 | 120,381 | 3,687,841 | 11,841,218 | | | | |
| GARDEN VALLEY | 1,113,392 | 279,062 | 180,614 | 1,116,050 | 10,001,070 | | | | |
| HANOVER | 2,179,014 | 556,280 | 311,652 | 2,293,300 | 19,600,290 | | | | |
| INTERLAKE | 979,408 | 254,848 | 141,283 | 1,535,950 | 9,833,083 | | | | |
| KELSEY | 596,306 | 131,339 | 96,687 | 957,100 | 5,114,569 | | | | |
| LAKESHORE | 423,081 | 99,605 | 70,876 | 701,696 | 4,239,218 | | | | |
| LORD SELKIRK | 1,424,034 | 366,032 | 202,988 | 1,909,100 | 13,573,728 | | | | |
| LOUIS RIEL | 4,693,016 | 1,176,913 | 650,821 | 6,445,550 | 42,834,060 | | | | |
| MOUNTAIN VIEW | 1,065,531 | 253,118 | 161,998 | 2,244,507 | 10,734,617 | | | | |
| MYSTERY LAKE | 1,419,206 | 264,934 | 186,802 | 1,310,700 | 9,905,145 | | | | |
| PARK WEST | 580,271 | 145,468 | 96,604 | 1,255,406 | 6,339,597 | | | | |
| PEMBINA TRAILS | 3,871,033 | 1,024,893 | 567,164 | 4,969,950 | 36,442,834 | | | | |
| PINE CREEK | 383,890 | 98,097 | 70,030 | 795,600 | 4,142,932 | | | | |
| PORTAGE LA PRAIRIE | 1,071,377 | 261,400 | 145,339 | 1,956,700 | 10,252,874 | | | | |
| PRAIRIE ROSE | 678,175 | 176,989 | 99,178 | 1,407,937 | 7,487,044 | | | | |
| PRAIRIE SPIRIT | 730,538 | 185,746 | 119,199 | 1,796,050 | 8,421,168 | | | | |
| RED RIVER VALLEY | 650,241 | 165,722 | 93,819 | 1,229,100 | 6,899,806 | | | | |
| RIVER EAST TRANSCONA | 5,335,854 | 1,361,512 | 751,410 | 7,008,250 | 49,009,534 | | | | |
| ROLLING RIVER | 587,396 | 150,109 | 99,208 | 1,161,950 | 6,201,125 | | | | |
| SEINE RIVER | 1,102,536 | 275,487 | 153,949 | 1,637,100 | 10,679,927 | | | | |
| SEVEN OAKS | 2,886,203 | 712,186 | 396,348 | 3,152,650 | 25,221,288 | | | | |
| SOUTHWEST HORIZON | 514,717 | 135,874 | 91,222 | 1,047,200 | 5,762,728 | | | | |
| ST. JAMES-ASSINIBOIA | 2,818,154 | 706,537 | 391,426 | 4,398,750 | 26,245,388 | | | | |
| SUNRISE | 1,474,605 | 378,742 | 243,360 | 2,221,050 | 14,444,396 | | | | |
| SWAN VALLEY | 550,086 | 136,325 | 99,788 | 1,054,000 | 5,621,894 | | | | |
| TURTLE MOUNTAIN | 349,263 | 89,339 | 65,117 | 645,111 | 3,620,581 | | | | |
| TURTLE RIVER | 330,021 | 64,993 | 51,460 | 529,537 | 2,945,812 | | | | |
| WESTERN | 459,831 | 121,212 | 82,997 | 548,250 | 4,311,552 | | | | |
| WINNIPEG | 15,606,354 | 2,440,320 | 1,353,581 | 14,576,650 | 95,906,279 | | | | |
| PROVINCE | 61,399,251 | 13,774,326 | 8,076,656 | 83,333,235 | 527,431,703 | | | | |
| WHITESHELL | 70,965 | 18,737 | 25,511 | 209,942 | 577,944 | | | | |
| WPG. TECHNICAL COLLEGE | | | | | | | | | |

| | EDUCATION, CITIZENSHIP AND YOUTH | | | | | | |
|------------------------|-------------------------------------|----------------------|--------------|---------------|-------------|--|--|
| | FUNDING OF SCHOOLS PROGRAM (CONT'D) | | | | | | |
| | CATEGORICAL SUPPORT | | | | | | |
| | | | SENIOR YEARS | ENGLISH AS AN | ABORIGINAL | | |
| | TRANSPORTATION | SPECIAL | TECHNOLOGY | ADDITIONAL | ACADEMIC | | |
| DIVISION / DISTRICT | (1) | NEEDS ⁽²⁾ | EDUCATION | LANGUAGE | ACHIEVEMENT | | |
| | | | | | | | |
| BEAUTIFUL PLAINS | 722,734 | 561,480 | 32,066 | 43,200 | 12,000 | | |
| BORDER LAND | 1,277,166 | 1,390,037 | 162,305 | 174,500 | 36,000 | | |
| BRANDON | 814,300 | 3,410,100 | 525,400 | 79,900 | 252,000 | | |
| D.S.F.M. | 2,713,979 | 2,025,725 | 11,770 | 87,013 | 216,000 | | |
| EVERGREEN | 853,254 | 782,060 | 64,020 | 21,750 | 60,000 | | |
| FLIN FLON | 122,099 | 576,322 | 47,658 | | 54,000 | | |
| FORT LA BOSSE | 910,424 | 654,790 | 96,525 | | 12,000 | | |
| FRONTIER | 1,357,191 | 1,642,547 | 56,101 | | 513,411 | | |
| GARDEN VALLEY | 1,054,944 | 1,429,851 | 220,495 | 501,150 | 6,000 | | |
| HANOVER | 2,367,238 | 2,978,098 | 514,140 | 733,875 | 72,000 | | |
| INTERLAKE | 1,342,805 | 1,756,145 | 105,600 | 51,363 | 84,000 | | |
| KELSEY | 337,529 | 1,373,991 | 61,665 | 4,625 | 120,000 | | |
| LAKESHORE | 1,074,263 | 920,475 | 60,775 | 14,275 | 66,000 | | |
| LORD SELKIRK | 1,814,429 | 2,841,917 | 431,475 | 4,913 | 222,000 | | |
| LOUIS RIEL | 988,701 | 7,180,082 | 608,300 | 418,540 | 456,000 | | |
| MOUNTAIN VIEW | 1,613,938 | 1,780,756 | 265,018 | | 114,000 | | |
| MYSTERY LAKE | 46,533 | 1,365,611 | 212,905 | | 264,000 | | |
| PARK WEST | 1,462,340 | 744,526 | 67,100 | 13,363 | 42,000 | | |
| PEMBINA TRAILS | 691,261 | 6,476,959 | 177,717 | 442,463 | 186,000 | | |
| PINE CREEK | 860,489 | 727,275 | 33,715 | 42,900 | 18,000 | | |
| PORTAGE LA PRAIRIE | 795,020 | 1,988,611 | 129,580 | 63,313 | 204,000 | | |
| PRAIRIE ROSE | 1,263,118 | 774,325 | 132,496 | 103,475 | 78,000 | | |
| PRAIRIE SPIRIT | 1,572,362 | 824,660 | 73,178 | 83,625 | 30,000 | | |
| RED RIVER VALLEY | 1,310,946 | 797,985 | 101,201 | 50,438 | 60,000 | | |
| RIVER EAST TRANSCONA | 1,675,528 | 8,125,258 | 905,741 | 262,775 | 480,000 | | |
| ROLLING RIVER | 1,041,786 | 825,488 | 47,080 | 28,700 | 36,000 | | |
| SEINE RIVER | 1,439,906 | 2,500,197 | 122,320 | 129,238 | 156,000 | | |
| SEVEN OAKS | 910,436 | 4,332,882 | 335,941 | 301,750 | 222,000 | | |
| SOUTHWEST HORIZON | 1,168,761 | 637,576 | 45,925 | 25,263 | 12,000 | | |
| ST. JAMES-ASSINIBOIA | 605,616 | 4,425,627 | 436,426 | 107,550 | 240,000 | | |
| SUNRISE | 2,895,152 | 2,631,545 | 135,025 | 105,700 | 150,000 | | |
| SWAN VALLEY | 1,119,735 | 1,045,557 | 196,845 | 5,663 | 96,000 | | |
| TURTLE MOUNTAIN | 633,909 | 579,991 | 51,315 | 22,975 | 12,000 | | |
| TURTLE RIVER | 794,310 | 531,257 | 26,016 | 15,875 | 84,000 | | |
| WESTERN | 413,904 | 603,761 | 100,815 | 100,575 | 12,000 | | |
| WINNIPEG | 1,330,590 | 14,690,127 | 1,438,278 | 2,166,733 | 1,716,000 | | |
| PROVINCE | 41,396,696 | 85,933,594 | 8,032,932 | 6,207,478 | 6,393,411 | | |
| WHITESHELL | 1,596 | 182,088 | 3,465 | | 6,000 | | |
| WPG. TECHNICAL COLLEGE | | | | | | | |

(1) Includes vehicle support for school buses.

(2) Includes support for coordinators, clinicians and Level II and III pupils. Note: total special needs support is \$147,332,845 (Student Services, page 56 and Special Needs).

- 58 -

| | EDUCATION, CITIZENSHIP AND YOUTH | | | | | | | | |
|------------------------|-------------------------------------|--------------------|--------------|----------------------------|-------------|--|--|--|--|
| | FUNDING OF SCHOOLS PROGRAM (CONT'D) | | | | | | | | |
| | CATEGORICAL SUPPORT | | | | | | | | |
| | FRENCH | FRENCH EARLY EARLY | | | TOTAL | | | | |
| | LANGUAGE | CHILDHOOD | LITERACY | OTHER | CATEGORICAL | | | | |
| DIVISION / DISTRICT | | | _ | - | | | | | |
| DIVISION / DISTRICT | PROGRAMS | DEVELOPMENT | INTERVENTION | CATEGORICAL ⁽¹⁾ | SUPPORT | | | | |
| BEAUTIFUL PLAINS | 4,900 | 14,163 | 46,350 | 187,162 | 1,624,055 | | | | |
| BORDER LAND | 12,385 | 24,200 | 79,200 | 130,665 | 3,286,458 | | | | |
| BRANDON | 134,100 | 62,800 | 225,700 | 553,900 | 6,058,200 | | | | |
| D.S.F.M. | 1,265,000 | 57,200 | 187,200 | 369,716 | 6,933,603 | | | | |
| EVERGREEN | 6,050 | 14,575 | 47,700 | 45,792 | 1,895,201 | | | | |
| FLIN FLON | 29,250 | 6,738 | 22,050 | 768,338 | 1,626,455 | | | | |
| FORT LA BOSSE | 5,700 | 10,863 | 34,650 | 139,924 | 1,864,876 | | | | |
| FRONTIER | 1,450 | 26,400 | 138,925 | 2,768,706 | 6,504,731 | | | | |
| GARDEN VALLEY | 4,600 | 35,063 | 114,750 | 401,342 | 3,768,195 | | | | |
| HANOVER | 30,000 | 73,975 | 242,100 | 498,285 | 7,509,711 | | | | |
| INTERLAKE | 17,500 | 27,913 | 91,350 | 403,628 | 3,880,304 | | | | |
| KELSEY | 42,300 | 18,288 | 69,850 | 1,034,438 | 3,062,686 | | | | |
| LAKESHORE | 6,500 | 9,488 | 31,050 | 218,473 | 2,401,299 | | | | |
| LORD SELKIRK | 110,250 | 35,750 | 173,000 | 220,395 | 5,854,129 | | | | |
| LOUIS RIEL | 981,800 | 128,700 | 421,200 | 613,123 | 11,796,446 | | | | |
| MOUNTAIN VIEW | 44,000 | 25,988 | 141,050 | 333,225 | 4,317,975 | | | | |
| MYSTERY LAKE | 82,750 | 35,613 | 126,550 | 2,079,661 | 4,213,623 | | | | |
| PARK WEST | 7,200 | 13,750 | 45,000 | 211,154 | 2,606,433 | | | | |
| PEMBINA TRAILS | 522,550 | 111,513 | 364,950 | 808,333 | 9,781,746 | | | | |
| PINE CREEK | 4,300 | 9,075 | 29,700 | 169,980 | 1,895,434 | | | | |
| PORTAGE LA PRAIRIE | 48,000 | 32,038 | 104,850 | 229,893 | 3,595,305 | | | | |
| PRAIRIE ROSE | 41,500 | 24,750 | 81,000 | 255,131 | 2,753,795 | | | | |
| PRAIRIE SPIRIT | 36,300 | 21,175 | 69,300 | 431,122 | 3,141,722 | | | | |
| RED RIVER VALLEY | 70,350 | 18,288 | 59,850 | 381,868 | 2,850,926 | | | | |
| RIVER EAST TRANSCONA | 616,000 | 145,750 | 589,000 | 1,177,818 | 13,977,870 | | | | |
| ROLLING RIVER | 7,000 | 15,813 | 51,750 | 182,558 | 2,236,175 | | | | |
| SEINE RIVER | 260,250 | 36,713 | 120,150 | 94,343 | 4,859,117 | | | | |
| SEVEN OAKS | 269,000 | 79,613 | 260,550 | 290,723 | 7,002,895 | | | | |
| SOUTHWEST HORIZON | 6,650 | 13,613 | 100,550 | 309,029 | 2,319,367 | | | | |
| ST. JAMES-ASSINIBOIA | 323,350 | 79,200 | 371,200 | 512,894 | 7,101,863 | | | | |
| SUNRISE | 130,250 | 40,150 | 131,400 | 200,972 | 6,420,194 | | | | |
| SWAN VALLEY | 22,300 | 14,438 | 47,700 | 113,529 | 2,661,767 | | | | |
| TURTLE MOUNTAIN | 3,850 | 9,488 | 31,050 | 127,368 | 1,471,946 | | | | |
| TURTLE RIVER | 16,700 | 9,213 | 30,150 | 68,840 | 1,576,361 | | | | |
| WESTERN | 38,200 | 12,513 | 40,950 | 35,836 | 1,358,554 | | | | |
| WINNIPEG | 697,700 | 300,575 | 1,375,150 | 1,242,336 | 24,957,489 | | | | |
| PROVINCE | 5,899,985 | 1,595,385 | 6,096,925 | 17,610,500 | 179,166,906 | | | | |
| WHITESHELL | 1,100 | 5,500 | 4,950 | 16,628 | 221,327 | | | | |
| WPG. TECHNICAL COLLEGE | | | | | | | | | |

(1) All other categorical support not shown elsewhere (eg. Heritage Language, Northern Allowance, etc.).

| | EDUCATION, CITIZENSHIP AND YOUTH | | | | | | | |
|------------------------|-------------------------------------|------------------------|--------------------------|------------------------|---------------|--|--|--|
| | FUNDING OF SCHOOLS PROGRAM (CONT'D) | | | | | | | |
| | | ADDITIONAL | AMALGAMATED | OTHER | TOTAL FUNDING | | | |
| | EQUALIZATION | EQUALIZATION | SCHOOL DIVISION | PROGRAM | OF SCHOOLS | | | |
| DIVISION / DISTRICT | SUPPORT ⁽¹⁾ | SUPPORT ⁽²⁾ | GUARANTEE ⁽³⁾ | SUPPORT ⁽⁴⁾ | PROGRAM | | | |
| | | 3011011 | GOARANTEL | | | | | |
| BEAUTIFUL PLAINS | 424,929 | | | 88,740 | 6,794,327 | | | |
| BORDER LAND | 1,572,004 | 28,916 | 18,194 | 139,640 | 12,478,879 | | | |
| BRANDON | 2,232,100 | | | 277,200 | 28,772,400 | | | |
| D.S.F.M. | 3,945,081 | | | 199,220 | 25,428,711 | | | |
| EVERGREEN | | | | 83,140 | 7,096,045 | | | |
| FLIN FLON | 1,376,557 | | | 61,640 | 6,396,368 | | | |
| FORT LA BOSSE | 137,124 | | | 107,260 | 6,811,809 | | | |
| FRONTIER | 6,891,106 | 4,222,746 | 31,342 | 403,339 | 29,894,482 | | | |
| GARDEN VALLEY | 2,324,012 | | | 95,700 | 16,188,977 | | | |
| HANOVER | 4,949,112 | | | 231,860 | 32,290,973 | | | |
| INTERLAKE | 1,940,191 | | | 159,260 | 15,812,838 | | | |
| KELSEY | 1,563,551 | 160,027 | | 79,240 | 9,980,073 | | | |
| LAKESHORE | 1,068,180 | 47,061 | | 96,100 | 7,851,858 | | | |
| LORD SELKIRK | 1,772,867 | | | 221,520 | 21,422,244 | | | |
| LOUIS RIEL | 9,090,010 | 16,322 | 287,924 | 553,720 | 64,578,482 | | | |
| MOUNTAIN VIEW | 2,361,217 | | 183,282 | 290,860 | 17,887,951 | | | |
| MYSTERY LAKE | 5,523,133 | 3,375,934 | | 116,180 | 23,134,015 | | | |
| PARK WEST | 766,023 | | | 146,460 | 9,858,513 | | | |
| PEMBINA TRAILS | 2,411,048 | | | 411,280 | 49,046,908 | | | |
| PINE CREEK | 723,540 | | | 93,600 | 6,855,506 | | | |
| PORTAGE LA PRAIRIE | 1,564,507 | | | 179,400 | 15,592,086 | | | |
| PRAIRIE ROSE | 485,178 | | | 162,300 | 10,888,317 | | | |
| PRAIRIE SPIRIT | 1,151,383 | | 73,605 | 196,880 | 12,984,758 | | | |
| RED RIVER VALLEY | 737,540 | | 38,434 | 127,320 | 10,654,026 | | | |
| RIVER EAST TRANSCONA | 13,671,779 | 2,852,764 | 00,101 | 666,860 | 80,178,807 | | | |
| ROLLING RIVER | 790,715 | 2,002,101 | | 127,560 | 9,355,575 | | | |
| SEINE RIVER | 3,196,230 | | | 144,840 | 18,880,114 | | | |
| SEVEN OAKS | 8,487,882 | 3,029,031 | | 275,020 | 44,016,116 | | | |
| SOUTHWEST HORIZON | 201,156 | 3,023,031 | 32,171 | 109,360 | 8,424,782 | | | |
| ST. JAMES-ASSINIBOIA | 1,479,533 | | 52,171 | 473,880 | 35,300,664 | | | |
| SUNRISE | 1,834,625 | | | 192,200 | 22,891,415 | | | |
| | | 077 040 | | · | | | | |
| SWAN VALLEY | 1,357,668 | 277,212 | | 135,640 | 10,054,181 | | | |
| | 354,720 | 47.440 | | 71,820 | 5,519,067 | | | |
| | 759,219 | 17,143 | | 70,280 | 5,368,815 | | | |
| WESTERN | 973,690 | 0.400.050 | | 45,820 | 6,689,616 | | | |
| WINNIPEG | 23,257,233 | 2,192,059 | | 1,334,840 | 147,647,900 | | | |
| PROVINCE | 111,374,843 | 16,219,215 | 664,952 | 8,169,979 | 843,027,598 | | | |
| WHITESHELL | | | | | 799,271 | | | |
| WPG. TECHNICAL COLLEGE | | | | | | | | |

⁽¹⁾ Equalization is provided to recognize the varying ability of school divisions to meet the cost of unsupported program requirements through the property tax base of the school division.

⁽²⁾ Additional Equalization is provided to specifically assist school divisions or districts that have both higher than average tax effort and lower than average assessment per pupil. Please see 2007/08 Funding of Schools Booklet for more information.

⁽³⁾ A guarantee is provided to ensure amalgamated divisions receive no less funding than they would have received if they were unamalgamated.

| | ADMINISTRATION EXPENDITURES ⁽¹⁾ 2007/2008 BUDGET PAGE 1 OF 2 | | | | | | | | |
|----------------------|---|---|--------------------------------------|---|---|---------------------------------|--|--|--|
| | TOTAL DEFINED ADMINISTRATION EXPENDITURES | | | | | | | | |
| DIVISION / DISTRICT | DIVISIONAL FUNCTION 500 (2) | CURRICULUM CONSULTING / DEVELOPMENT PROGRAM 605 (3) | TRANSPORTATION PROGRAM 710 (4) | OPERATIONS & MAINTENANCE PROGRAM 810 (from page 31) ⁽⁵⁾ | LESS: LIABILITY INSURANCE & ADMIN. PORTION OF SELF-FUNDED EXPENDITURES | TOTAL ADMIN. EXPENDITURES | | | |
| BEAUTIFUL PLAINS | 492,618 | | 48,422 | 51,221 | (19,900) | 572,361 | | | |
| BORDER LAND | 781,404 | | 70,737 | 63,351 | (30,050) | 885,442 | | | |
| BRANDON | 1,883,800 | | 106,000 | 181,200 | (57,400) | 2,113,600 | | | |
| D.S.F.M. | 1,000,000 | | 100,000 | 101,200 | (01,100) | 2,110,000 | | | |
| EVERGREEN | 585,250 | | 56,820 | 57,020 | (21,000) | 678,090 | | | |
| FLIN FLON | 538,470 | | 00,020 | 56,171 | (17,500) | 577,141 | | | |
| FORT LA BOSSE | 552,840 | | 45,610 | 60,770 | (17,000) | 635,320 | | | |
| FRONTIER | 002,010 | | 10,010 | 00,110 | (_0,000) | 000,020 | | | |
| GARDEN VALLEY | 805,910 | | 32,000 | 73,525 | (32,000) | 879,435 | | | |
| HANOVER | 1,479,000 | 13,693 | 175,143 | 107,138 | (52,658) | 1,722,316 | | | |
| INTERLAKE | 1,024,000 | 10,000 | 125,000 | 153,000 | (35,000) | 1,267,000 | | | |
| KELSEY | 613,792 | 10,000 | 66,910 | 66,910 | (30,000) | 727,612 | | | |
| LAKESHORE | 426,425 | , | 46,536 | 42,736 | (20,000) | 495,697 | | | |
| LORD SELKIRK | 1,287,095 | | 136,800 | 173,230 | (48,330) | 1,548,795 | | | |
| LOUIS RIEL | 4,290,890 | 105,908 | 252,224 | 602,242 | (50,000) | 5,201,264 | | | |
| MOUNTAIN VIEW | 961,807 | 12,119 | 136,193 | 135,616 | (38,000) | 1,207,735 | | | |
| MYSTERY LAKE | 1,288,511 | 38,886 | , | 162,613 | (64,500) | 1,425,510 | | | |
| PARK WEST | 691,045 | | 49,372 | 50,847 | (25,000) | 766,264 | | | |
| PEMBINA TRAILS | 3,759,440 | 288,918 | 163,289 | 635,539 | (613,990) | 4,233,196 | | | |
| PINE CREEK | 431,775 | | 46,850 | 46,850 | (17,250) | 508,225 | | | |
| PORTAGE LA PRAIRIE | 872,329 | | 63,434 | 191,577 | (20,000) | 1,107,340 | | | |
| PRAIRIE ROSE | 898,625 | | 50,750 | 50,900 | (35,600) | 964,675 | | | |
| PRAIRIE SPIRIT | 838,700 | 31,600 | 43,300 | 59,800 | (82,500) | 890,900 | | | |
| RED RIVER VALLEY | 880,460 | 5,583 | 47,646 | 57,230 | (36,900) | 954,019 | | | |
| RIVER EAST TRANSCONA | 4,483,945 | 241,800 | 297,400 | 639,550 | (60,000) | 5,602,695 | | | |
| ROLLING RIVER | 728,120 | 35,370 | 48,310 | 49,000 | (28,000) | 832,800 | | | |
| SEINE RIVER | 1,176,458 | | 131,354 | 98,388 | (32,000) | 1,374,200 | | | |
| SEVEN OAKS | 2,374,909 | 62,608 | 217,483 | 355,765 | (22,563) | 2,988,202 | | | |
| SOUTHWEST HORIZON | 664,075 | | 59,590 | 57,500 | | 781,165 | | | |
| ST. JAMES-ASSINIBOIA | 2,830,741 | | 91,104 | 262,315 | (220,859) | 2,963,301 | | | |
| SUNRISE | 1,831,528 | 33,036 | 310,915 | 212,643 | (271,000) | 2,117,122 | | | |
| SWAN VALLEY | 680,220 | 11,464 | 69,155 | 53,981 | (27,601) | 787,219 | | | |
| TURTLE MOUNTAIN | 491,928 | | 12,482 | 42,112 | (16,000) | 530,522 | | | |
| TURTLE RIVER | 350,320 | | 22,892 | 21,092 | (14,000) | 380,304 | | | |
| WESTERN | 447,571 | | 16,942 | 49,818 | (19,000) | 495,331 | | | |
| WINNIPEG | 8,618,300 | 164,300 | 216,500 | 1,011,700 | (155,000) | 9,855,800 | | | |
| PROVINCE | 50,062,301 | 1,055,285 | 3,257,163 | 5,933,350 | (2,237,501) | 58,070,598 | | | |
| WHITESHELL | 110,148 | | | 4,781 | | 114,929 | | | |
| WPG. TECHNICAL COLL. | | | | | | | | | |

(1) Effective from fiscal year 2003/2004 on, school divisions are required to limit the proportion of the budget spent on administration expenditures in defined categories to 4% (urban school divisions), 4.5% (rural school divisions) and 5.0% (northern school divisions). Frontier School Division, D.S.F.M. and the Winnipeg Technical College are exempt from these limits and are not reflected in the above totals. The defined administration categories exclude administration at the school level (Function 100 - Regular Instruction, Program 110) and special needs administration (Function 200 - Exceptional, Program 210). This appendix provides an analysis of the defined administration expenditures as a percentage of the adjusted operating expenditure base. Expenditures shown for Function 500, Programs 605 or 710 may differ from corresponding amounts shown elsewhere in this report owing to the inclusion of operating transfers for the purpose of calculating administration costs.

(2) For a definition of Divisional Administration, see expenditure definitions, page iii.

(3) Administration, supervision and coordination of Curriculum Consulting and Development (Function 600, Program 610).

(4) Administration of Pupil Transportation. For a definition of Transportation of Pupils, see expenditure definitions, page iii

(5) Administration of Operations and Maintenance. For a definition of Operations and Maintenance, see expenditure definitions, page iii

ADMINISTRATION EXPENDITURES 2007/2008 BUDGET

PAGE 2 0F 2

| | CALCULATION OF EXPENDITURE BASE AND ADMINISTRATION PERCENTAGE | | | | | | | | |
|----------------------|---|--|--|---------------------------------|---|---|--|--|--|
| DIVISION / DISTRICT | TOTAL OPERATING EXPENSES (from page 3) | PLUS TRANSFERS TO CAPITAL (from page 47) | LESS ADULT LEARNING CENTRES FUNCTION 300 ⁽¹⁾ | ADJUSTED EXPENDITURE BASE | TOTAL ADMIN. EXPENDITURES (from page 60) | TOTAL ADMIN. EXPENDITURES AS % OF EXPENDITURE BASE | | | |
| BEAUTIFUL PLAINS | 12,629,233 | 354,500 | | 12,983,733 | 572,361 | 4.4 | | | |
| BORDER LAND | 23,809,068 | 363,650 | (454,615) | 23,718,103 | 885,442 | 3.7 | | | |
| BRANDON | 55,685,400 | 354,500 | | 56,039,900 | 2,113,600 | 3.8 | | | |
| D.S.F.M. | | | | | | N/A | | | |
| EVERGREEN | 15,323,653 | 217,065 | | 15,540,718 | 678,090 | 4.4 | | | |
| FLIN FLON | 10,881,839 | | (85,000) | 10,796,839 | 577,141 | 5.3 | | | |
| FORT LA BOSSE | 14,064,782 | 285,000 | | 14,349,782 | 635,320 | 4.4 | | | |
| FRONTIER | | | | | | N/A | | | |
| GARDEN VALLEY | 25,777,985 | 335,000 | | 26,112,985 | 879,435 | 3.4 | | | |
| HANOVER | 50,268,938 | 1,205,000 | | 51,473,938 | 1,722,316 | 3.3 | | | |
| INTERLAKE | 28,041,000 | 300,000 | | 28,341,000 | 1,267,000 | 4.5 | | | |
| KELSEY | 15,343,918 | | (422,500) | 14,921,418 | 727,612 | 4.9 | | | |
| LAKESHORE | 12,819,675 | | (205,000) | 12,614,675 | 495,697 | 3.9 | | | |
| LORD SELKIRK | 42,528,305 | 479,000 | (309,915) | 42,697,390 | 1,548,795 | 3.6 | | | |
| LOUIS RIEL | 129,985,216 | 404,969 | | 130,390,185 | 5,201,264 | 4.0 | | | |
| MOUNTAIN VIEW | 31,005,854 | 467,658 | (150,572) | 31,322,940 | 1,207,735 | 3.9 | | | |
| MYSTERY LAKE | 33,135,462 | | | 33,135,462 | 1,425,510 | 4.3 | | | |
| PARK WEST | 17,895,308 | 221,000 | | 18,116,308 | 766,264 | 4.2 | | | |
| PEMBINA TRAILS | 120,468,759 | 285,800 | | 120,754,559 | 4,233,196 | 3.5 | | | |
| PINE CREEK | 10,995,601 | 160,000 | | 11,155,601 | 508,225 | 4.6 | | | |
| PORTAGE LA PRAIRIE | 28,642,500 | 225,000 | (369,752) | 28,497,748 | 1,107,340 | 3.9 | | | |
| PRAIRIE ROSE | 21,226,433 | 774,000 | (228,875) | 21,771,558 | 964,675 | 4.4 | | | |
| PRAIRIE SPIRIT | 22,699,500 | 388,330 | | 23,087,830 | 890,900 | 3.9 | | | |
| RED RIVER VALLEY | 20,107,014 | 409,528 | | 20,516,542 | 954,019 | 4.6 | | | |
| RIVER EAST TRANSCONA | 145,437,300 | 1,712,700 | | 147,150,000 | 5,602,695 | 3.8 | | | |
| ROLLING RIVER | 18,747,320 | 485,000 | | 19,232,320 | 832,800 | 4.3 | | | |
| SEINE RIVER | 31,341,216 | 525,372 | | 31,866,588 | 1,374,200 | 4.3 | | | |
| SEVEN OAKS | 78,667,876 | 1,199,005 | (306,000) | 79,560,881 | 2,988,202 | 3.8 | | | |
| SOUTHWEST HORIZON | 16,920,890 | 187,000 | | 17,107,890 | 781,165 | 4.6 | | | |
| ST. JAMES-ASSINIBOIA | 79,767,012 | 595,353 | | 80,362,365 | 2,963,301 | 3.7 | | | |
| SUNRISE | 49,445,802 | 757,054 | (975,450) | 49,227,406 | 2,117,122 | 4.3 | | | |
| SWAN VALLEY | 17,170,616 | 173,440 | | 17,344,056 | 787,219 | 4.5 | | | |
| TURTLE MOUNTAIN | 10,211,321 | 160,000 | (140,000) | 10,231,321 | 530,522 | 5.2 | | | |
| TURTLE RIVER | 8,120,919 | | | 8,120,919 | 380,304 | 4.7 | | | |
| WESTERN | 12,374,343 | 134,721 | (385,935) | 12,123,129 | 495,331 | 4.1 | | | |
| WINNIPEG | 297,510,700 | 429,600 | (275,000) | 297,665,300 | 9,855,800 | 3.3 | | | |
| PROVINCE | 1,509,050,758 | 13,589,245 | (4,308,614) | 1,518,331,389 | 58,070,598 | 3.8 | | | |
| WHITESHELL | 2,745,591 | 104,000 | | 2,849,591 | 114,929 | 4.0 | | | |
| WPG. TECHNICAL COLL. | | | | | | N/A | | | |

(1) For a definition of Adult Learning Centres, see expenditure definitions, page iii. Expenditures shown here may differ from those shown for Adult Learning Centres on page 15 owing to the inclusion of operating transfers for the purpose of calculating administration costs.

STATISTICAL SUMMARY 2006/07 AND 2007/08 BUDGET

| | OPER/ EXPENI PER PI | DITURE | | DUCATOR TIO | ASSES PER RE PU | | SPECIA MILL | |
|----------------------|---------------------------|---------|---------|------------------------|-----------------------|---------------------|----------------|------|
| DIVISION / DISTRICT | 2006/07 | 2007/08 | 2006/07 | 2007/08 ⁽²⁾ | 2006 | 2007 ⁽³⁾ | 2006 | 2007 |
| BEAUTIFUL PLAINS | 8,358 | 8,788 | 14.6 | 14.4 | 190,884 | 198,375 | 18.2 | 19.1 |
| BORDER LAND | 9,315 | 9,689 | 14.2 | 14.0 | 163,064 | 163,199 | 24.2 | 25.5 |
| BRANDON | 7,764 | 8,222 | 14.8 | 14.7 | 180,206 | 190,551 | 17.7 | 18.2 |
| D.S.F.M. | 11,037 | 11,122 | 12.7 | 13.1 | 157,989 | 164,548 | | |
| EVERGREEN | 8,993 | 9,437 | 15.0 | 14.5 | 268,699 | 276,051 | 15.3 | 16.3 |
| FLIN FLON | 9,031 | 9,407 | 14.6 | 15.1 | 95,656 | 101,797 | 22.2 | 22.9 |
| FORT LA BOSSE | 9,240 | 9,895 | 14.1 | 14.1 | 209,848 | 220,735 | 18.7 | 18.7 |
| FRONTIER | 13,959 | 15,200 | 12.9 | 12.6 | 43,627 | 44,355 | 25.5 | 26.0 |
| GARDEN VALLEY | 7,269 | 7,241 | 14.6 | 14.7 | 133,231 | 129,732 | 19.6 | 20.9 |
| HANOVER | 6,962 | 7,201 | 17.0 | 16.9 | 113,156 | 116,370 | 19.6 | 21.6 |
| INTERLAKE | 8,550 | 9,134 | 14.7 | 14.1 | 156,258 | 162,072 | 20.7 | 21.7 |
| KELSEY | 8,369 | 8,750 | 14.7 | 14.7 | 91,046 | 93,316 | 25.4 | 27.0 |
| LAKESHORE | 9,065 | 9,545 | 14.1 | 13.8 | 123,387 | 127,184 | 23.4 | 24.7 |
| LORD SELKIRK | 8,595 | 9,302 | 14.5 | 14.2 | 182,372 | 188,520 | 20.9 | 21.9 |
| LOUIS RIEL | 8,480 | 9,028 | 14.4 | 14.6 | 159,703 | 167,383 | 22.9 | 23.5 |
| MOUNTAIN VIEW | 9,016 | 9,547 | 13.9 | 13.2 | 145,276 | 148,115 | 23.5 | 24.7 |
| MYSTERY LAKE | 9,308 | 9,936 | 13.3 | 11.7 | 72,108 | 76,234 | 33.8 | 33.4 |
| PARK WEST | 9,243 | 9,942 | 13.9 | 13.7 | 179,336 | 184,965 | 19.1 | 20.2 |
| PEMBINA TRAILS | 8,995 | 9,655 | 14.1 | 13.7 | 208,243 | 215,011 | 23.1 | 23.7 |
| PINE CREEK | 8,822 | 9,359 | 13.3 | 14.3 | 153,812 | 158,962 | 19.0 | 19.5 |
| PORTAGE LA PRAIRIE | 8,092 | 8,609 | 14.2 | 14.2 | 168,044 | 172,632 | 19.7 | 20.3 |
| PRAIRIE ROSE | 9,405 | 9,696 | 14.0 | 13.8 | 202,953 | 209,740 | 19.1 | 19.1 |
| PRAIRIE SPIRIT | 9,841 | 10,070 | 13.5 | 13.5 | 171,802 | 181,436 | 21.3 | 21.5 |
| RED RIVER VALLEY | 9,287 | 9,757 | 14.5 | 14.3 | 187,316 | 194,117 | 20.7 | 21.7 |
| RIVER EAST TRANSCONA | 8,122 | 8,790 | 14.6 | 14.0 | 142,997 | 146,829 | 23.9 | 24.9 |
| ROLLING RIVER | 9,193 | 9,762 | 14.3 | 13.8 | 181,218 | 187,393 | 20.9 | 21.5 |
| SEINE RIVER | 8,548 | 9,139 | 15.0 | 14.4 | 121,598 | 124,624 | 23.1 | 24.4 |
| SEVEN OAKS | 8,386 | 8,648 | 15.4 | 15.2 | 132,903 | 135,099 | 26.3 | 26.8 |
| SOUTHWEST HORIZON | 9,587 | 10,442 | 13.5 | 13.5 | 210,302 | 219,477 | 20.0 | 20.5 |
| ST. JAMES-ASSINIBOIA | 8,572 | 9,210 | 14.4 | 13.8 | 210,789 | 217,084 | 21.0 | 21.9 |
| SUNRISE | 9,739 | 10,226 | 13.6 | 13.6 | 189,563 | 196,348 | 22.7 | 24.2 |
| SWAN VALLEY | 9,856 | 10,239 | 14.1 | 13.8 | 140,939 | 143,609 | 23.1 | 23.0 |
| TURTLE MOUNTAIN | 8,858 | 9,387 | 13.3 | 12.9 | 187,334 | 195,707 | 18.8 | 19.8 |
| TURTLE RIVER | 9,581 | 9,724 | 14.2 | 14.9 | 122,335 | 122,966 | 22.6 | 23.7 |
| WESTERN | 7,721 | 7,922 | 15.8 | 16.0 | 142,199 | 146,619 | 20.4 | 22.1 |
| WINNIPEG | 9,057 | 9,474 | 14.0 | 13.8 | 156,375 | 157,945 | 27.1 | 27.9 |
| PROVINCE | 8,898 | 9,401 | 14.3 | 14.0 | 159,706 | 164,266 | 22.8 | 23.6 |
| WHITESHELL | 11,179 | 11,980 | 10.2 | 10.1 | | | | |

(1) From page 4 (for more information, see page 4).

(2) From page 9 (for more information, see page 9).

(3) From page 54 (for more information, see page 54).
(4) From page 52 (for more information, see page 52).