FRAME REPORT 2002/03 ACTUAL

Manitoba Education, Citizenship and Youth



Schools' Finance Branch Robert Fletcher Building 511-1181 Portage Avenue Winnipeg, Manitoba, CANADA R3G 0T3 (PH) (204) 945-6910 August, 2004

Ce document existe également en français

TABLE OF CONTENTS

| PROVINCIAL CONTRIBUTION TO PUBLIC EDUCATION | i |
|---|-----|
| FORWARD AND INTRODUCTION | ii |
| EXPENDITURE DEFINITIONS | iii |
| GLOSSARY OF TERMS | iv |
| EXPLANATORY NOTES | vi |
| HISTORICAL STATISTICS AND RECONCILIATION OF EXPENDITURES | |
| | 1 |
| Public Schools in Manitoba Enrolment 1966-2002 (graph) | |
| By Division - Reconciliation of Expenditures | |
| Operating Fund Expenditure per Pupil 2001/02, 2002/03 | |
| By Division - Operating Fund Expenditure per Pupil 2002/03 (graph) | |
| PUPIL STATISTICS | |
| FRAME Student Statistics - September 30, 2002 | 6 |
| Enrolments - Headcount, FRAME and Eligible - September 30, 2001/2002 | |
| FRAME Pupil/Teacher Ratios - September 30, 2002 | |
| OPERATING FUND ANALYSIS | |
| Consolidated Expenditures by Function and Object | 10 |
| Expenditure by Object (graph) | |
| Consolidated Expenditures by 2nd Level Object | |
| Expenditure by Function (graph) | |
| By Division - Analysis of Expenditure by Function | |
| By Division - Analysis of Expenditure by Program | |
| By Division - Analysis of Regular Transportation Expenditures | |
| By Division - Analysis of Operations and Maintenance | |
| Expenditures for School Buildings | 37 |
| By Division - Analysis of Information Technology Expenditures | |
| Revenue by Source (graph) | |
| By Division - Summary of Operating Fund Revenue | |
| By Division - Analysis of Operating Fund Revenue | |
| By Division - Accumulated Surplus/(Deficit) | 45 |
| CAPITAL FUND ANALYSIS | |
| Consolidated Finances Acquired and Applied (graphs) | |
| By Division - Finances Acquired and Applied | 48 |
| ASSESSMENTS AND LEVIES | |
| By Division - Portioned Assessment and Education Support Levy | 51 |
| By Division - Special Levy Mill Rates (graph) | |
| By Division - Total Portioned Assessment, Special Levy and Mill Rates | |
| By Division - Assessment per Resident Pupil (graph) | |
| By Division - Local Taxation and Assessment per Resident Pupil | 55 |
| APPENDIX | |
| By Division - Schools Finance Program Detail | |
| By Division – Statistical Summary | 61 |

PROVINCIAL CONTRIBUTION TO PUBLIC EDUCATION

The total cost of public education in Manitoba includes direct expenditures for the operation of schools (e. g. educator and administrator salaries, teaching supplies, pupil transportation, utilities, building maintenance) and capital expenditures for school building construction and major building repairs and renovations. Also included are provincial expenditures for pensions for retired teachers and the provincial education tax credit program for homeowners and tenants which results in reduced property tax bills. The total provincial contribution to public education accounts for 73.9% of the total of these expenditures.

2002/2003 (\$ millions)

| | Total Expenditure on Public Education | Provincial Contribution | Provincial Contribution as % |
|--|---------------------------------------|----------------------------|------------------------------|
| 1 FRAME Operating Fund | \$1,369.0 | \$804.3 | 58.8% |
| 2 School division capital (transfers to capital fund |) 14.8 | - | - |
| 3 Provincial Capital (Principal/Interest) and Other | 66.1 | 66.1 | 100.0% |
| 4 Manitoba Education Property Tax Credit | n/a | 174.8 | 100.0% |
| 5 Pensioners' School Tax Assistance | n/a | 2.8 | 100.0% |
| 6 Teachers' Retirement Allowances Fund | 91.1 | 91.1 | 100.0% |
| Adjusted Total | \$1,541.0 | \$1,139.1 | 73.9% |

Source:

- 1 FRAME 2002/2003 Actual page 3, page 42
- 2 FRAME 2002/2003 Actual page 48
- 3 Manitoba Public Schools Finance Board Annual Report 2002 2003
- 4 Manitoba Education and Youth Annual Report 2002 2003
- 5 Manitoba Education and Youth Annual Report 2002 2003
- 6 Manitoba Education and Youth Annual Report 2002 2003

FORWARD

The Financial Reporting and Accounting in Manitoba Education system, more commonly known as FRAME, provides school divisions with a standardized method of accounting and financial reporting. This, in turn, provides province-wide data which can be used by school division management, Manitoba Education, Citizenship and Youth, or interested third parties.

The analysis contained in this report is based upon financial and statistical information submitted by school divisions. While verification procedures have resulted in some correcting adjustments to the data, the Schools' Finance Branch of Manitoba Education, Citizenship and Youth cannot guarantee complete accuracy.

INTRODUCTION

FRAME uses a multidimensional accounting coded structure, which allows expenditures to be reported by two main funds: Operating and Capital. Within the Operating Fund, expenditures are further sub-divided into 9 Functions, which cover everything from Regular Instruction to Operations and Maintenance. Inside individual functions, expenditures can be analysed by either Program or Object. Programs refer to the different sub-sets of programs offered within a function, for example the English Language section of Regular Instruction. Objects refer to those items that make up a program such as Salaries or Employee Benefits. This same structure is used in the design of the summaries included in this report.

For more information, refer to the definitions of expenditures by function, the glossary of other terms used in this report and the additional explanatory notes that follow.

EXPENDITURE DEFINITIONS

Operating Fund – consists of the nine functions defined below:

Function 100 - Regular Instruction - Consists of costs related directly to the K - S4 classroom, (e.g. teachers, educational assistants, textbooks, related supplies, services, and equipment such as audio-visual equipment and computers). Also includes school based administration costs including principals, vice-principals, and secretarial staff.

Function 200 - Exceptional - Consists of costs specifically related to students who have special needs, (e.g. students who are gifted or physically, cognitively, or emotionally/behaviourally challenged). These costs would include special education and resource teachers, special needs educational assistants, clinicians, and related and appropriate services (e.g. occupational therapists), supplies, textbooks, materials, equipment, and software. Special education co-ordinators and clerical staff are also included.

Function 300 - Adult Learning Centres - Consists of costs related to Adult Learning Centres (ALC) owned and operated by school divisions. ALC's offer off-campus, adult centred programs in which adult education principles and practices are applied to curriculum and program delivery. Does not include costs associated with adults in the regular classroom. Also, does not include costs associated with ALC's that are governed by their own board of directors.

Function 400 - Community Education and Services - Consists of costs related to providing services (such as community use of facilities and gym rentals) and non-credit courses to community groups and individuals. Includes pre-kindergarten education.

Function 500 - Divisional Administration - Consists of costs related to the administration of the school division including the board of trustees and the superintendent's and secretary-treasurer's departments.

Function 600 - Instructional and Pupil Support Services - Consists of costs related to support services for pupils, teaching staff, and the educational process, such as library, counselling and guidance, professional development, and curriculum consulting and development.

Function 700 - Transportation - Consists of all costs, including supervisory and clerical personnel, related to the transportation of pupils. Does not include the purchase of school buses over \$20,000 per unit as they are recorded in the capital fund.

Function 800 - Operations and Maintenance - Consists of all costs, including supervisory and clerical personnel, related to the upkeep, maintenance, and minor repair of all school division buildings and grounds. Includes utilities, taxes, insurance, and supplies. Does not include capital costs.

Function 900 - Fiscal - Consists of short-term loan interest, bank charges and the Health and Education Levy.

Note: Capital costs are not included in Operating Fund functions. See definition of Capital Fund.

Capital Fund - Consists of land, buildings, equipment which has a value of \$20,000 or more and a useful life of more than 3 years, and projects which have a dollar value of \$20,000 or more and are considered to be betterments.

GLOSSARY OF TERMS

Change in Working Capital – increase or decrease in bank accounts, accounts receivable, accounts payable, short-term investments and short-term loans.

CPI – consumer price index as determined by Statistics Canada. The CPI is a measure of the average percentage change over time in the cost of a fixed basket of goods and services purchased by Canadian consumers.

Dual Track – Refers to schools in which more than one language program (English, Français, French Immersion or Other Bilingual) is offered, and where none of the programs alone comprise 90% or more of the total Regular Instruction enrolment. Includes cost of Regular Instruction for all students in these schools.

Education Support Levy – the provincial levy collected on all property except farmland for education funding purposes. The Education Support Levy, combined with funds from general revenues, comprises total provincial funding to public schools.

Expenditure Classifications

<u>Function</u> - (why an object was purchased) - describes very broadly the services provided in the main business areas of school divisions.

<u>Object</u> - (what was purchased) - a service or commodity obtained as the result of a specific expenditure. An object of expenditure is that upon which money is spent.

<u>Program</u> - Each function is comprised of a number of programs which relate the principal operations to the main business areas.

FTE - full time equivalent means pupils are counted on the basis of time attending school (i.e. kindergarten students are counted as one half and adults are counted according to percentage of time attending).

Information Technology Equipment - computer hardware, software, and computer related peripherals such as printers, scanners, CD ROM writers/players, monitors, modems, routers, Local and Wide Area Network components. Also includes equipment that is part of a one or two-way multi-site video delivery system such as TV, VCR, microwave transmitter, satellite receiver, switching controls and video/audio equipment.

Information Technology Salaries - salaries of all personnel who are responsible for the coordination, installation, and maintenance and repair of computers and computer systems and data, video and/or multi-media networks such as computer technicians, programmers and network administrators.

Information Technology Services - services not provided by division personnel respecting the installation and maintenance of computers, computer systems, and data, video and/or multi-media networks, including contracts and maintenance agreements. Also includes dedicated line charges and long distance charges related to the electronic transfer of data and educational programming (e.g. distance education) and Internet access charges. Also includes rentals and leases related to information technology equipment.

K - S4 - kindergarten to senior 4 (grade 12)

Mill Rate – the rate of taxation applied per \$1,000 of portioned assessment. For example, on a Residential 1 property assessed at \$100,000 with a mill rate of 20 mills, the amount of tax payable would be:

 $100,000 \div 1,000 \times 45\%$ (portioned assessment rate) x 20 mills = \$900.

N - S4 - nursery to senior 4 (grade 12)

Portioned Assessment - the percentage of total assessed market value that is subject to taxation. The Province sets the portion percentages for different property classes through the Municipal Assessment Act regulations. For example, a Residential 1 property has a portioned assessment for taxation purposes of 45% (2002) of its market value assessment

Single Track - Refers to schools in which 90% or more of Regular Instruction students are enrolled in one language program (either English, Français, French Immersion or Other Bilingual). Other language programs may be offered, but students enrolled in those programs comprise, in total, less than 10% of the total enrolment. Includes cost of Regular Instruction for all students in these schools.

Special Levy – an amount of tax levied on a calendar year basis by school divisions on all eligible, taxable property, including farmland, within each school division's boundaries.

Total KM (**Log Book**) - <u>all</u> kilometres travelled by buses. The figures are taken from the Daily Inspection Logs for school buses and therefore include kilometres for regular transportation to and from school in the morning, at lunch time and after school, transportation to other schools, transportation to other facilities for school sponsored activities, and transportation for field trips, etc.

Total KM (Routes) - all kilometres travelled by buses on regular bus routes. Includes only kilometres related to transportation starting from the bus garage in the morning to the school and back to the bus garage after school (i.e. field trips, lunch hour transportation, etc. are not included).

Loaded KM - all kilometres travelled by buses on regular bus routes while loaded with students. Includes only kilometres related to transportation on regular routes (see description of regular bus routes above) starting from when the first student is picked up until the last student is dropped off.

EXPLANATORY NOTES

1. EDUCATION SUPPORT LEVY (ESL) MILL RATES FOR 2001 AND 2002 ARE AS FOLLOWS:

| Farm and Residential Property | 7.92 mills (2001) |
|-------------------------------|--------------------|
| Other Property | 18.06 mills (2001) |
| Farm and Residential Property | 6.64 mills (2002) |
| Other Property | 16.50 mills (2002) |

2. ACTUAL SEPTEMBER 30, 2002 FRAME STUDENT STATISTICS ARE USED FOR 2002/03.

3. ANALYSIS OF EXPENDITURE BY FUNCTION (PAGES 15-17) UTILIZES THE FOLLOWING FRAME STUDENT STATISTICS IN THE PER PUPIL ANALYSIS:

Regular Instruction Accumulated enrolment for all programs in Regular

Instruction

Exceptional Accumulated K-S4 enrolment

Divisional Administration Accumulated K-S4 enrolment

Instructional and Pupil Support Services Accumulated K-S4 enrolment

Transportation of Pupils Accumulated K-S4 enrolment

Operations and Maintenance Accumulated K-S4 enrolment

Fiscal Accumulated K-S4 enrolment

4. ANALYSIS OF EXPENDITURE BY PROGRAM (PAGES 18-34) UTILIZES THE FOLLOWING FRAME STUDENT STATISTICS IN THE PER PUPIL ANALYSIS:

Regular Instruction:

Administration Accumulated enrolment for all programs in

Regular Instruction

Senior Years Technology Education Enrolment in Senior Years Technology Education

Single Track Schools:

English Language Regular Instruction enrolment in English

Language Schools

Français Regular Instruction enrolment in Français Schools

French Immersion Regular Instruction enrolment in French

Immersion Schools

Dual Track Schools Regular Instruction enrolment in schools with

more than one language program

| Administration/Co-ordination | Accumulated K-S4 enrolment | | |
|--|------------------------------------|--|--|
| Gifted Education | Accumulated K-S4 enrolment | | |
| Clinical and Related Services | Accumulated K-S4 enrolment | | |
| Special Needs Classes | Enrolment in Special Needs Classes | | |
| Students with Special Needs in Regular Classes | Accumulated K-S4 enrolment | | |
| Other Resource Services | Accumulated K-S4 enrolment | | |
| Divisional Administration: | | | |
| Board of Trustees Instructional Management and Administration Business and Administrative Services Management Information Services | Accumulated K-S4 enrolment | | |
| Instructional and Pupil Support Services: | | | |
| Curriculum Consulting and Development | | | |
| Educational Media | | | |
| Professional and Staff Development | | | |
| Counselling and Guidance | Accumulated K-S4 enrolment | | |
| Health Services and Attendance | | | |
| Food Services | | | |
| Other | | | |
| | | | |

Exceptional:

- 5. OPERATING FUND TRANSFERS HAVE BEEN DELETED IN FUNCTIONS 100 TO 700 IN ORDER TO PROVIDE MORE ACCURATE TOTAL AND PER PUPIL COSTS FOR THE VARIOUS PROGRAMS. HOWEVER, RECHARGES IN FUNCTION 700 HAVE BEEN INCLUDED TO CORRECTLY REPRESENT COSTS BY PROGRAM IN TRANSPORTATION.
- 6. THE SENIOR YEARS TECHNOLOGY EDUCATION ENROLMENT FOR THOSE DIVISIONS INCLUDED IN THE RED RIVER TECHNICAL VOCATIONAL AREA (BORDER LAND, D.S.F.M., GARDEN VALLEY AND RED RIVER VALLEY) INCLUDES THE STUDENTS FROM BOTH THE HOME DIVISION AND THE SENDING DIVISIONS.
- 7. EXPENDITURES AND ENROLMENT IN ADULT LEARNING CENTRES (FUNCTION 300)

AND COMMUNITY EDUCATION AND SERVICES (FUNCTION 400) ARE EXCLUDED FROM ALL CALCULATIONS OF K-S4 PER PUPIL COSTS IN THIS REPORT.

8. THIS FRAME ACTUAL REPORT REFLECTS THE NEW SCHOOL DIVISION/DISTRICT STRUCTURE THAT RESULTED FROM THE PUBLIC SCHOOLS MODERNIZATION ACT.

EFFECTIVE JULY 19, 2002, UNDER THE PUBLIC SCHOOLS MODERNIZATION ACT, MANITOBA REGULATION 116/2002 DISSOLVED 28 OF THE EXISTING 54 SCHOOL DIVISIONS/DISTRICTS IN MANITOBA AND, IN THEIR PLACE, 12 NEW SCHOOL DIVISIONS WERE FORMED RESULTING IN 38 DIVISIONS/DISTRICTS.

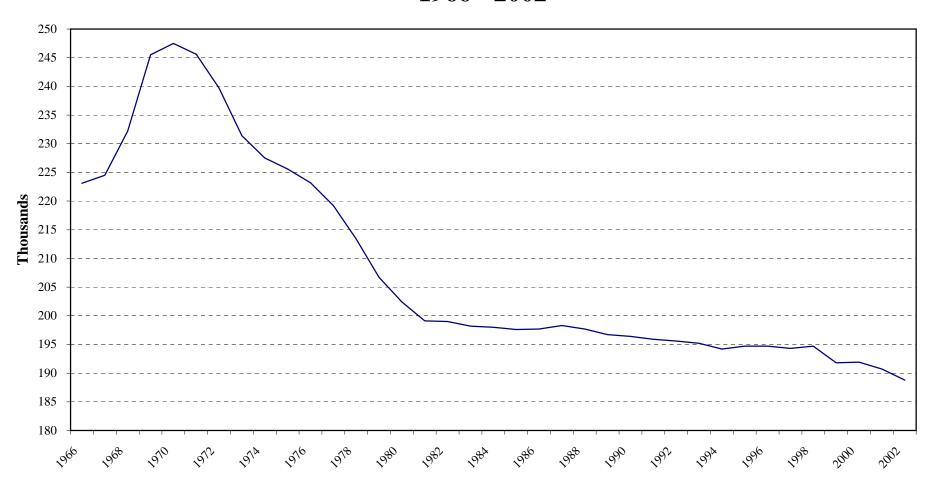
THESE ARE:

| NEW DIVISIONS: | FORMER DIVISIONS: |
|------------------------|---|
| BORDER LAND | BOUNDARY |
| | RHINELAND |
| | SPRAGUE |
| | RED RIVER (portion of) |
| FRONTIER | CHURCHILL |
| | DUCK MOUNTAIN (portion of) |
| | FRONTIER |
| | LEAF RAPIDS |
| | LYNN LAKE |
| | SNOW LAKE |
| LOUIS RIEL | ST. BONIFACE |
| | ST. VITAL |
| MOUNTAIN VIEW | DAUPHIN-OCHRE |
| | DUCK MOUNTAIN (portion of) |
| | INTERMOUNTAIN |
| PARK WEST | BIRDTAIL RIVER |
| | PELLY TRAIL |
| PEMBINA TRAILS | ASSINIBOINE SOUTH |
| | FORT GARRY |
| PRAIRIE ROSE | MIDLAND |
| | WHITE HORSE PLAIN |
| PRAIRIE SPIRIT | MOUNTAIN |
| | PRAIRIE SPIRIT |
| RED RIVER VALLEY | MORRIS - MACDONALD |
| | RED RIVER (portion of) |
| RIVER EAST - TRANSCONA | RIVER EAST |
| | TRANSCONA-SPRINGFIELD (Transcona portion) |
| SOUTHWEST HORIZON | ANTLER RIVER |
| | SOURIS VALLEY |
| SUNRISE | AGASSIZ |
| | TRANSCONA-SPRINGFIELD (Springfield portion) |

- 9. N/A STANDS FOR "NOT AVAILABLE".
- 10. PERCENTAGES MAY NOT ADD TO 100% DUE TO ROUNDING.
- 11. D.S.F.M. STANDS FOR "Division scolaire franco-manitobaine".

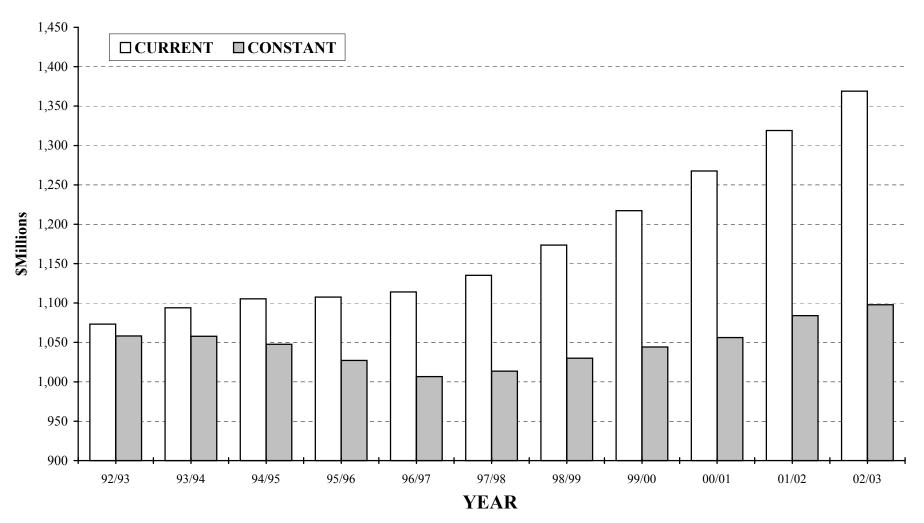
MANITOBA PUBLIC SCHOOLS ENROLMENT (1)

1966 - 2002 (2)



- (1) N S4 headcount enrolment. Pine Falls and Whiteshell excluded.
- (2) 1999 and 2000 restated to exclude enrolment in Adult Learning Centres.

OPERATING FUND EXPENDITURE 1992/93-2002/03 (1) CURRENT AND CONSTANT (2) DOLLARS



- (1) Pine Falls and Whiteshell excluded.
- (2) Deflated using the Manitoba CPI all items (1992=100).

RECONCILIATION OF EXPENDITURES OPERATING FUND 2002/2003 ACTUAL

| | | LESS | | LESS | TOTAL |
|------------------------|---------------|---------------|---|----------------|---------------|
| | | OPERATING | | NON K-S4 | EXPENDITURES |
| | TOTAL | FUND | CONSOLIDATED | EDUCATION | FOR PER PUPIL |
| DIVISION / DISTRICT | EXPENSES (1) | TRANSFERS (2) | EXPENDITURES (3) | & SERVICES (4) | COSTS (5) |
| BEAUTIFUL PLAINS | 11,200,420 | (28,730) | | (5,075) | 11,166,615 |
| BORDER LAND | 18,463,311 | (106,763) | 18,356,548 | (473,140) | 17,883,408 |
| BRANDON | 46,633,443 | (101,369) | 46,532,074 | (59,986) | 46,472,088 |
| D.S.F.M. | 39,510,442 | (29,214) | 39,481,228 | (153,070) | 39,328,158 |
| EVERGREEN | 12,624,820 | (69,264) | ******************** | (265,660) | 12,289,896 |
| FLIN FLON | 10,783,848 | | 10,783,848 | (5,000) | 10,778,848 |
| FORT LA BOSSE | 12,343,351 | (34,673) | 12,308,678 | (52,426) | 12,256,252 |
| FRONTIER | 74,643,557 | (2,313,453) | 72,330,104 | (1,907,686) | 70,422,417 |
| GARDEN VALLEY | 17,843,586 | (162,958) | 17,680,628 | | 17,680,628 |
| HANOVER | 33,581,731 | (144,151) | 33,437,580 | (111,829) | 33,325,751 |
| INTERLAKE | 23,525,058 | (261,684) | 23,263,374 | (82,715) | 23,180,659 |
| KELSEY | 12,818,024 | (15,399) | 12,802,625 | (449,597) | 12,353,028 |
| LAKESHORE | 10,725,348 | (20,537) | 10,704,811 | (195,033) | 10,509,778 |
| LORD SELKIRK | 33,604,001 | (261,292) | 33,342,709 | (572,276) | 32,770,433 |
| LOUIS RIEL | 104,664,295 | (1,187,530) | 103,476,765 | (480,850) | 102,995,915 |
| MOUNTAIN VIEW | 25,832,424 | (16,069) | 25,816,355 | (119,432) | 25,696,923 |
| MYSTERY LAKE | 25,691,732 | (1,395) | 25,690,337 | (8,335) | 25,682,002 |
| PARK WEST | 16,138,259 | (45,345) | 16,092,914 | (23,560) | 16,069,354 |
| PEMBINA TRAILS | 101,392,208 | (3,796,439) | 97,595,769 | (125,859) | 97,469,910 |
| PINE CREEK | 9,647,882 | (12,934) | 9,634,948 | (5,006) | 9,629,942 |
| PORTAGE LA PRAIRIE | 24,690,031 | (294,893) | 24,395,138 | (216,806) | 24,178,332 |
| PRAIRIE ROSE | 18,366,178 | (188,250) | 18,177,928 | (279,445) | 17,898,483 |
| PRAIRIE SPIRIT | 21,802,512 | (125,619) | 21,676,893 | (10,843) | 21,666,050 |
| RED RIVER VALLEY | 16,837,463 | (405,204) | 16,432,259 | (199,434) | 16,232,825 |
| RIVER EAST TRANSCONA | 123,164,856 | (790,683) | 122,374,173 | (1,306,060) | 121,068,113 |
| ROLLING RIVER | 16,046,819 | (125,084) | 15,921,735 | (135,627) | 15,786,108 |
| SEINE RIVER | 23,982,586 | (592,457) | 23,390,129 | (280,613) | 23,109,516 |
| SEVEN OAKS | 63,849,223 | (2,308,654) | 61,540,568 | (627,654) | 60,912,914 |
| SOUTHWEST HORIZON | 14,782,209 | (100,906) | 14,681,303 | (50,315) | 14,630,988 |
| ST. JAMES-ASSINIBOIA | 63,220,953 | (1,149,792) | 62,071,161 | (489,496) | 61,581,665 |
| SUNRISE | 38,145,167 | (586,722) | 37,558,445 | (1,219,721) | 36,338,724 |
| SWAN VALLEY | 14,737,358 | (197,310) | 14,540,048 | (77,724) | 14,462,324 |
| TURTLE MOUNTAIN | 9,147,690 | (33,139) | | (203,096) | 8,911,455 |
| TURTLE RIVER | 6,653,481 | (108,195) | 6,545,286 | (7,074) | 6,538,212 |
| WESTERN | 9,924,058 | (35,258) | 000000000000000000000000000000000000000 | (267,861) | 9,620,939 |
| WINNIPEG | 252,759,182 | (2,190,668) | 250,568,514 | (5,195,798) | 245,372,716 |
| WPG. TECHNICAL COLLEGE | 9,203,863 | (3,641,622) | | (351,860) | |
| PROVINCE | 1,368,981,369 | (21,483,656) | 1,347,497,714 | (16,015,963) | 1,331,481,751 |
| PINE FALLS | 1,342,032 | (78,648) | 1,263,384 | (491) | |
| WHITESHELL | 2,384,559 | | 2,384,559 | (908) | 2,383,651 |

⁽¹⁾ Total operating expenditures as reported on the Statement of Revenues, Expenditures and Accumulated Surplus by each school division.

⁽²⁾ Operating fund transfers are payments to other school divisions, organizations and individuals. These are removed to provide more accurate per pupil costs.

⁽³⁾ As reported on pages 10 and 13 (on a provincial basis).

⁽⁴⁾ Expenditures for Adult Learning Centres and Community Education and Services (Functions 300 and 400).

⁽⁵⁾ As reported on page 4.

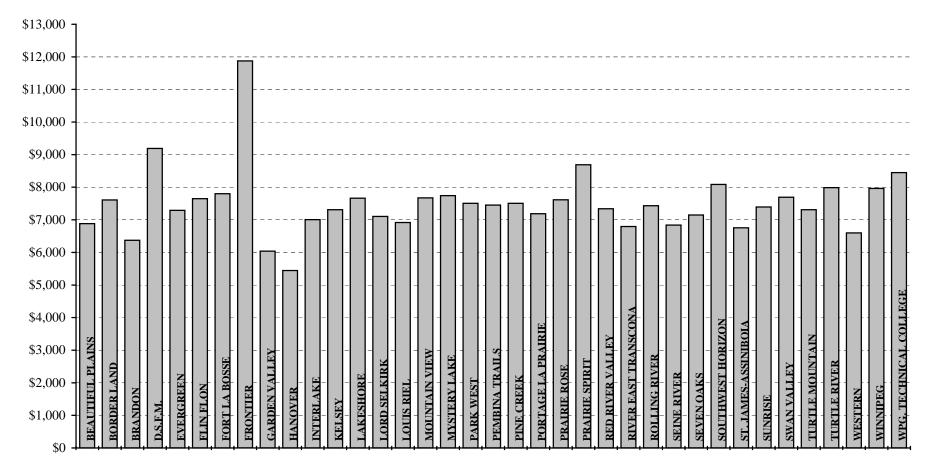
OPERATING FUND EXPENDITURE PER PUPIL

| | 2001/2002 ACT | 'UAL ⁽¹⁾ | 2002/2003 AC | TUAL |
|------------------------|------------------|---------------------|------------------|-----------|
| | TOTAL | | TOTAL | |
| DIVISION / DISTRICT | EXPENDITURES (2) | PER PUPIL | EXPENDITURES (2) | PER PUPIL |
| BEAUTIFUL PLAINS | 10.756.201 | 6,515 | 11.166.615 | 6,882 |
| BORDER LAND | N/A | N/A | 17.883.408 | 7.610 |
| BRANDON | 44,745,761 | 6,046 | 46,472,088 | 6,372 |
| D.S.F.M. | 36,065,529 | 8,464 | 39,328,158 | 9,191 |
| EVERGREEN | 11,512,899 | 6,521 | 12,289,896 | 7,289 |
| FLIN FLON | 10,934,170 | 7,607 | 10,778,848 | 7,649 |
| FORT LA BOSSE | 12,125,019 | 7,323 | 12,256,252 | 7,803 |
| FRONTIER | N/A | N/A | 70,422,417 | 11,878 |
| GARDEN VALLEY | 16,081,059 | 5,656 | 17,680,628 | 6,040 |
| HANOVER | 31,848,328 | 5,313 | 33,325,751 | 5,444 |
| INTERLAKE | 21,975,606 | 6,404 | 23,180,659 | 7,004 |
| KELSEY | 12,038,017 | 6,389 | 12,353,028 | 7,309 |
| LAKESHORE | 10,018,001 | 6,967 | 10,509,778 | 7,665 |
| LORD SELKIRK | 31,698,953 | 6,722 | 32,770,433 | 7,106 |
| LOUIS RIEL | 99,031,830 | 6,739 | 102,995,915 | 6,917 |
| MOUNTAIN VIEW | N/A | N/A | 25,696,923 | 7,671 |
| MYSTERY LAKE | 24,866,583 | 7,487 | 25,682,002 | 7,740 |
| PARK WEST | 15,800,626 | 7,415 | 16,069,354 | 7,505 |
| PEMBINA TRAILS | 92,086,418 | 7,047 | 97,469,910 | 7,453 |
| PINE CREEK | 9,233,944 | 7,094 | 9,629,942 | 7,508 |
| PORTAGE LA PRAIRIE | 22,482,395 | 6,292 | 24,178,332 | 7,185 |
| PRAIRIE ROSE | 17,633,888 | 7,306 | 17,898,483 | 7,616 |
| PRAIRIE SPIRIT | 20,775,197 | 7,859 | 21,666,050 | 8,690 |
| RED RIVER VALLEY | N/A | N/A | 16,232,825 | 7,339 |
| RIVER EAST TRANSCONA | N/A | N/A | 121,068,113 | 6,795 |
| ROLLING RIVER | 14,822,253 | 6,992 | 15,786,108 | 7,432 |
| SEINE RIVER | 22,668,627 | 6,448 | 23,109,516 | 6,837 |
| SEVEN OAKS | 59,769,773 | 6,977 | 60,912,914 | 7,146 |
| SOUTHWEST HORIZON | 14,038,864 | 7,649 | 14,630,988 | 8,088 |
| ST. JAMES-ASSINIBOIA | 59,587,646 | 6,518 | 61,581,665 | 6,753 |
| SUNRISE | N/A | N/A | 36,338,724 | 7,392 |
| SWAN VALLEY | 13,867,629 | 7,208 | 14,462,324 | 7,691 |
| TURTLE MOUNTAIN | 8,892,335 | 7,151 | 8,911,455 | 7,310 |
| TURTLE RIVER | 6,343,371 | 7,652 | 6,538,212 | 7,988 |
| WESTERN | 9,012,447 | 6,231 | 9,620,939 | 6,599 |
| WINNIPEG | 235,992,758 | 7,664 | 245,372,716 | 7,961 |
| WPG. TECHNICAL COLLEGE | 5,490,082 | 8,177 | 5,210,381 | 8,448 |
| PROVINCE | 1,281,496,006 | 7,071 | 1,331,481,751 | 7,432 |
| PINE FALLS | 1,190,403 | 8,153 | 1,262,893 | 8,254 |
| WHITESHELL | 2,140,232 | 8,295 | 2,383,651 | 8,731 |

⁽¹⁾ For 2001/2002, amounts shown for amalgamated divisions are derived on the basis of the former divisions that now comprise them. For information on the former divisions which now comprise these new divisions, please see explanatory note 8 on page viii. Divisions comprised of split former divisions are shown as "N/A". Provincial figures however include all divisions on a total basis.

⁽²⁾ Operating fund transfers (i.e. payments to other school divisions, organizations and individuals) are excluded to provide more accurate per pupil costs. Also excluded are expenditures on educational services not provided to K-S4 pupils: Function 300 (Adult Learning Centres) and Function 400 (Community Education and Services).

2002/03 OPERATING FUND EXPENDITURE PER PUPIL



SCHOOL DIVISIONS

FRAME STUDENT STATISTICS ACTUAL SEPTEMBER 30, 2002

PAGE 1 OF 2

| | | | | LAR INSTRUC | | <u>(2)</u> | |
|------------------------|-----------|------------|-----------|---|----------|---|-----------|
| | | NGLE TRACK | | DUAL TRACK (2) | | | |
| | ENGLISH | | FRENCH | ENGLISH | | FRENCH | OTHER |
| DIVISION / DISTRICT | LANGUAGE | FRANÇAIS | IMMERSION | LANGUAGE | FRANÇAIS | IMMERSION | BILINGUAL |
| BEAUTIFUL PLAINS | 1,584.5 | | | | | | |
| BORDER LAND | 2,242.6 | | 36.0 | *************************************** | | *************************************** | |
| BRANDON | 5,690.4 | | | 609.4 | | 474.6 | |
| D.S.F.M. | | 4,220.7 | | | | | |
| EVERGREEN | 1,673.0 | | | | | | |
| FLIN FLON | 954.1 | | | 326.5 | | 99.5 | |
| FORT LA BOSSE | 1,539.2 | | | | | | |
| FRONTIER | 5,903.0 | | | | | | |
| GARDEN VALLEY | 2,772.6 | | | | | | |
| HANOVER | 5,827.1 | | | | | | |
| INTERLAKE | 3,289.4 | | | | | | |
| KELSEY | 1,116.0 | | | 371.5 | | 160.5 | |
| LAKESHORE | 1,332.1 | | | | | | |
| LORD SELKIRK | 3,037.2 | | 182.0 | 947.0 | | 60.0 | 107.: |
| LOUIS RIEL | 10,829.2 | 375.0 | 3,317.5 | | | | |
| MOUNTAIN VIEW | 2,713.0 | | 107.0 | 218.0 | | 39.0 | 97.0 |
| MYSTERY LAKE | 2,662.1 | | | 211.0 | | | 234.0 |
| PARK WEST | 2,096.1 | | | | | | |
| PEMBINA TRAILS | 8,776.9 | | 1,228.0 | 2,005.3 | | 1,022.5 | |
| PINE CREEK | 1,282.6 | | | | | | |
| PORTAGE LA PRAIRIE | 2,764.3 | | | 245.0 | | 198.5 | |
| PRAIRIE ROSE | 1,830.0 | | 106.0 | 308.0 | | 106.0 | |
| PRAIRIE SPIRIT | 2,041.5 | | 63.5 | 171.1 | 157.0 | 60.0 | |
| RED RIVER VALLEY | 1,814.5 | 144.0 | 221.6 | | | | |
| RIVER EAST TRANSCONA | 11,385.9 | | 1,063.5 | 2,990.0 | | 1,169.0 | 646.0 |
| ROLLING RIVER | 2,103.9 | | | | | | |
| SEINE RIVER | 1,556.0 | | 600.0 | 804.1 | | 420.0 | |
| SEVEN OAKS | 4,533.0 | | 197.5 | 2,760.5 | | 698.0 | 190. |
| SOUTHWEST HORIZON | 1,809.0 | | | | | | |
| ST. JAMES-ASSINIBOIA | 6,136.5 | | 730.0 | 880.6 | | 514.0 | |
| SUNRISE | 3,138.3 | | | 1,241.5 | | 449.0 | 70. |
| SWAN VALLEY | 1,438.8 | | | 205.0 | | 99.5 | |
| TURTLE MOUNTAIN | 1,219.0 | | | | | | |
| TURTLE RIVER | 771.5 | 47.0 | | | | | |
| WESTERN | 904.5 | | | 101.5 | | 443.0 | |
| WINNIPEG | 22,780.9 | | 837.5 | 3,590.0 | | 1,600.5 | 295.: |
| WPG. TECHNICAL COLLEGE | 29.9 | | | | | | |
| PROVINCE | 131,578.6 | 4,786.7 | 8,690.1 | 17,986.0 | 157.0 | 7,613.6 | 1,640. |
| PINE FALLS | 153.0 | | | | | | |
| WHITESHELL | 273.0 | | | | | | |

^{(1) 90%} or more of Regular Instruction enrolment is in one language program.

⁽²⁾ No one language program comprises 90% or more of Regular Instruction enrolment.

FRAME STUDENT STATISTICS ACTUAL SEPTEMBER 30, 2002

| | REGULAR INS | TRUCTION | EXCEPTIONAL | TOTAL |
|------------------------|--------------|-----------|---|-------------|
| | SENIOR YEARS | | SPECIAL NEEDS | K-S4 F.T.E. |
| DIVISION / DISTRICT | TECHNOLOGY | TOTAL | CLASSES | ENROLMENT |
| BEAUTIFUL PLAINS | | 1,584.5 | 38.0 | 1,622.5 |
| BORDER LAND | 71.3 | 2,349.9 | *************************************** | 2,349.9 |
| BRANDON | 329.6 | 7,104.0 | 189.0 | 7,293.0 |
| D.S.F.M. | | 4,220.7 | 58.5 | 4,279.2 |
| EVERGREEN | 13.0 | 1,686.0 | | 1,686.0 |
| FLIN FLON | 23.0 | 1,403.1 | 6.0 | 1,409.1 |
| FORT LA BOSSE | 31.5 | 1,570.7 | | 1,570.7 |
| FRONTIER | 22.0 | 5,925.0 | 4.0 | 5,929.0 |
| GARDEN VALLEY | 86.5 | 2,859.1 | 68.2 | 2,927.3 |
| HANOVER | 288.9 | 6,116.0 | 5.0 | 6,121.0 |
| INTERLAKE | | 3,289.4 | 20.0 | 3,309.4 |
| KELSEY | | 1,648.0 | 42.0 | 1,690.0 |
| LAKESHORE | 39.0 | 1,371.1 | | 1,371.1 |
| LORD SELKIRK | 250.0 | 4,583.7 | 28.0 | 4,611.7 |
| LOUIS RIEL | 201.5 | 14,723.2 | 166.0 | 14,889.2 |
| MOUNTAIN VIEW | 153.0 | 3,327.0 | 23.0 | 3,350.0 |
| MYSTERY LAKE | 152.2 | 3,259.3 | 59.0 | 3,318.3 |
| PARK WEST | 45.1 | 2,141.2 | | 2,141.2 |
| PEMBINA TRAILS | | 13,032.7 | 45.2 | 13,077.9 |
| PINE CREEK | | 1,282.6 | | 1,282.6 |
| PORTAGE LA PRAIRIE | 55.0 | 3,262.8 | 102.5 | 3,365.3 |
| PRAIRIE ROSE | | 2,350.0 | | 2,350.0 |
| PRAIRIE SPIRIT | | 2,493.1 | | 2,493.1 |
| RED RIVER VALLEY | 22.3 | 2,202.4 | 9.6 | 2,212.0 |
| RIVER EAST TRANSCONA | 360.3 | 17,614.7 | 203.0 | 17,817.7 |
| ROLLING RIVER | 20.1 | 2,124.0 | | 2,124.0 |
| SEINE RIVER | | 3,380.1 | | 3,380.1 |
| SEVEN OAKS | 98.0 | 8,477.5 | 46.0 | 8,523.5 |
| SOUTHWEST HORIZON | | 1,809.0 | | 1,809.0 |
| ST. JAMES-ASSINIBOIA | 745.0 | 9,006.1 | 113.3 | 9,119.4 |
| SUNRISE | | 4,898.8 | 17.0 | 4,915.8 |
| SWAN VALLEY | 137.0 | 1,880.3 | | 1,880.3 |
| TURTLE MOUNTAIN | | 1,219.0 | | 1,219.0 |
| TURTLE RIVER | | 818.5 | | 818.5 |
| WESTERN | | 1,449.0 | 9.0 | 1,458.0 |
| WINNIPEG | 593.6 | 29,698.0 | 1,125.0 | 30,823.0 |
| WPG. TECHNICAL COLLEGE | 586.9 | 616.8 | , | 616.8 |
| PROVINCE | 4,324.8 | 176,777.2 | 2,377.3 | 179,154.5 |
| PINE FALLS | | 153.0 | | 153.0 |
| WHITESHELL | | 273.0 | | 273.0 |

ENROLMENTS - HEADCOUNT, FRAME AND ELIGIBLE ACTUAL

| | SEPT. 30, 2002 | | | SEPT. 30, 2002 | SEPT. 30, 2001 |
|---------------------------------------|-----------------|---|-----------------|---------------------|---------------------|
| | | HEADCOUNT (1) | | FRAME (2) | ELIGIBLE (3) |
| | N-S4 | NURSERY | K-S4 | K-S4 F.T.E. | K-S4 |
| DIVISION / DISTRICT | ENROLMENT | ENROLMENT | ENROLMENT | ENROLMENT | ENROLMENT |
| BEAUTIFUL PLAINS | 1,675 | | 1,675 | 1,622.5 | 1,647.1 |
| BORDER LAND | 2,460 | | 2,460 | 2,349.9 | 2,325.5 |
| BRANDON | 7,528 | | 7,528 | 7,293.0 | 7,304.5 |
| D.S.F.M. | 4,457 | | 4,457 | 4,279.2 | 4,256.7 |
| EVERGREEN | 1,744 | | 1,744 | 1,686.0 | 1,634.4 |
| FLIN FLON | 1,464 | | 1,464 | 1,409.1 | 1,281.1 |
| FORT LA BOSSE | 1,624 | | 1,624 | 1,570.7 | 1,558.9 |
| FRONTIER | 6,570 | 405 | 6,165 | 5,929.0 | 3,371.4 |
| GARDEN VALLEY | 3,054 | | 3,054 | 2,927.3 | 2,834.9 |
| HANOVER | 6,361 | *************************************** | 6,361 | 6,121.0 | 5,979.7 |
| INTERLAKE | 3,438 | | 3,438 | 3,309.4 | 3,417.1 |
| KELSEY | 1,758 | | 1,758 | 1,690.0 | 1,695.1 |
| LAKESHORE | 1,473 | | 1,473 | 1,371.1 | 1,381.5 |
| LORD SELKIRK | 4,782 | | 4,782 | 4,611.7 | 4,664.9 |
| LOUIS RIEL | 15,517 | | 15,517 | 14,889.2 | 14,848.0 |
| MOUNTAIN VIEW | 3,449 | | 3,449 | 3,350.0 | 3,284.0 |
| MYSTERY LAKE | 3,437 | | 3,437 | 3,318.3 | 3,259.6 |
| PARK WEST | 2,203 | | 2,203 | 2,141.2 | 1,999.5 |
| PEMBINA TRAILS | 14,363 | | 14,363 | 13,077.9 | 13,583.7 |
| PINE CREEK | 1,331 | | 1,331 | 1,282.6 | 1,300.2 |
| PORTAGE LA PRAIRIE | 3,528 | | 3,528 | 3,365.3 | 3,407.6 |
| PRAIRIE ROSE | 2,454 | | 2,454 | 2,350.0 | 2,408.5 |
| PRAIRIE SPIRIT | 2,640 | | 2,640 | 2,493.1 | 2,603.6 |
| RED RIVER VALLEY RIVER EAST TRANSCONA | 2,286 | | 2,286 | 2,212.0 | 2,227.1 |
| ROLLING RIVER | 18,423 2,195 | | 18,423 2,195 | 17,817.7 2,124.0 | 17,828.8 2,035.6 |
| SEINE RIVER | 3,510 | | 3,510 | 3,380.1 | 3,492.7 |
| SEVEN OAKS | 8,847 | | 8,847 | 8,523.5 | 8,506.9 |
| SOUTHWEST HORIZON | 1,879 | | 1,879 | 1,809.0 | 1,833.6 |
| ST. JAMES-ASSINIBOIA | 9,507 | | 9,507 | 9,119.4 | 9,083.2 |
| SUNRISE | 5,094 | | 5,094 | 4,915.8 | 4,925.1 |
| SWAN VALLEY | 1,940 | | 1,940 | 1,880.3 | 1,842.2 |
| TURTLE MOUNTAIN | 1,259 | | 1,259 | 1,219.0 | 1,240.7 |
| TURTLE RIVER | 851 | | 851 | 818.5 | 823.5 |
| WESTERN | 1,507 | | 1,507 | 1,458.0 | 1,443.5 |
| WINNIPEG | 34,173 | 1,920 | 32,253 | 30,823.0 | 30,416.1 |
| WPG. TECHNICAL COLLEGE | | | , , , , | 616.8 | Í |
| PROVINCE | 188,781 | 2,325 | 186,456 | 179,154.5 | 175,746.5 |
| PINE FALLS | 159 | <u> </u> | 159 | 153.0 | 66.5 |
| WHITESHELL | 277 | | 277 | 273.0 | 238.1 |

⁽¹⁾ Pupils taught in schools, whether or not they are counted for grant purposes.

⁽²⁾ The total number of pupils enrolled in schools adjusted for full time equivalence (F.T.E.). Full time equivalent means pupils are counted on the basis of time attending school - eg. Kindergarten as 1/2. This total is the same as reported on page 7.

⁽³⁾ Provincially supported pupils (actual as of September 30, 2001).

PUPIL / TEACHER RATIOS ACTUAL SEPTEMBER 30, 2002

| FRAME PUPIL / TEACHER RATIOS | | | | |
|------------------------------|-----------------|--------------|--|--|
| | REGULAR | (2) | | |
| DIVISION / DISTRICT | INSTRUCTION (1) | EDUCATOR (2) | | |
| BEAUTIFUL PLAINS | 17.7 | 15.2 | | |
| BORDER LAND | 16.1 | 13.5 | | |
| BRANDON | 18.9 | 15.2 | | |
| D.S.F.M. EVERGREEN | 15.7 19.5 | 12.4 16.1 | | |
| FLIN FLON | 17.2 | 14.6 | | |
| FORT LA BOSSE | 16.1 | 13.5 | | |
| FRONTIER | 15.2 | 12.8 | | |
| GARDEN VALLEY | 18.4 | 15.8 | | |
| HANOVER | 20.6 | 17.9 | | |
| INTERLAKE | 18.6 | 15.0 | | |
| KELSEY | 18.2 | 14.8 | | |
| LAKESHORE | 17.6 | 14.5 | | |
| LORD SELKIRK | 17.9 | 14.9 | | |
| LOUIS RIEL MOUNTAIN VIEW | 19.4 16.7 | 15.2 14.1 | | |
| MYSTERY LAKE | 17.9 | 14.1 | | |
| PARK WEST | 17.0 | 14.4 | | |
| PEMBINA TRAILS | 18.5 | 14.8 | | |
| PINE CREEK | 16.5 | 14.2 | | |
| PORTAGE LA PRAIRIE | 17.7 | 14.6 | | |
| PRAIRIE ROSE | 16.9 | 14.4 | | |
| PRAIRIE SPIRIT | 15.4 | 13.2 | | |
| RED RIVER VALLEY | 19.1 | 15.9 | | |
| RIVER EAST TRANSCONA | 18.7 | 15.1 | | |
| ROLLING RIVER | 16.8 | 14.3 | | |
| SEINE RIVER SEVEN OAKS | 19.6 18.2 | 15.9 15.4 | | |
| SOUTHWEST HORIZON | 16.9 | 14.5 | | |
| ST. JAMES-ASSINIBOIA | 18.2 | 15.0 | | |
| SUNRISE | 17.7 | 14.3 | | |
| SWAN VALLEY | 17.8 | 15.3 | | |
| TURTLE MOUNTAIN | 15.8 | 13.7 | | |
| TURTLE RIVER | 15.9 | 13.4 | | |
| WESTERN | 19.9 | 16.7 | | |
| WINNIPEG | 19.2 | 14.6 | | |
| WPG. TECHNICAL COLLEGE | 20.4 | 18.4 | | |
| PROVINCE | 18.2 | 14.8 | | |
| PINE FALLS | 14.9 | | | |
| WHITESHELL | 13.5 | 11.4 | | |

⁽¹⁾ Based on object code 330 instructional-teaching personnel and F.T.E. students in Function 100. Included are teachers in physical education, music, ESL, etc. in addition to regular classroom teachers. School-based administrative personnel are excluded.

⁽²⁾ Based on total instructional-teaching (excluding Community Education and Adult Learning Centres) as well as school-based administrative staff - eg. department heads, coordinators, principals and vice-principals - and K-S4 F.T.E. enrolment. Division administrators (Function 500) are excluded. While this definition is consistent with Statistics Canada's, the provincial ratio may not agree exactly due to different data sources.

CONSOLIDATED EXPENDITURES BY FUNCTION AND OBJECT

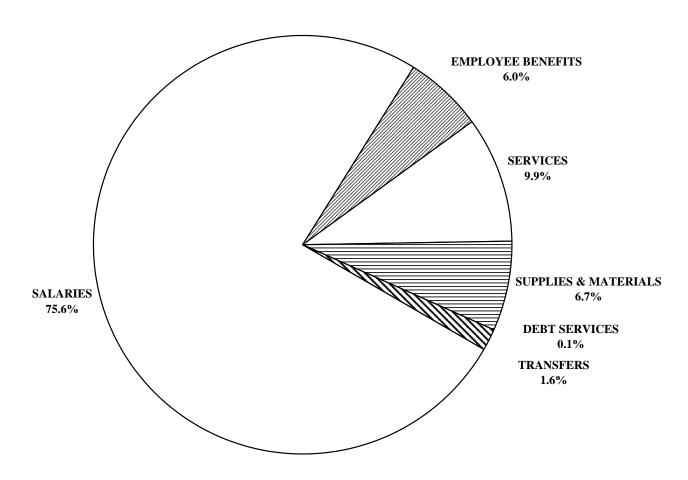
OBJECT

| | | EMPLOYEE | | SUPPLIES AND | DEBT | | |
|---|---------------|------------|-------------|--------------|-----------|----------------|---------------|
| FUNCTION | SALARIES | BENEFITS | SERVICES | MATERIALS | SERVICES | TRANSFERS | TOTALS |
| 100 REGULAR INSTRUCTION | 668,395,315 | 44,820,950 | 18,988,456 | 51,765,066 | | | 783,969,788 |
| 200 EXCEPTIONAL | 164,816,195 | 15,209,923 | 8,767,609 | 2,837,648 | | | 191,631,375 |
| 300 ADULT LEARNING CENTRES | 4,707,098 | 319,421 | 1,010,962 | 511,631 | | 64,033 (1) | 6,613,145 |
| 400 COMMUNITY EDUCATION & SERVICES | 7,257,382 | 555,242 | 1,001,647 | 588,547 | | | 9,402,818 |
| 500 DIVISIONAL ADMINISTRATION | 30,428,749 | 3,528,823 | 11,681,240 | 3,308,478 | | (64,033) (1) | 48,883,258 |
| 600 INSTRUCTIONAL AND PUPIL SUPPORT SERVICES | 49,842,708 | 3,825,091 | 7,572,254 | 6,362,564 | | | 67,602,617 |
| 700 TRANSPORTATION OF PUPILS | 24,968,190 | 3,299,021 | 15,027,320 | 10,497,952 | | | 53,792,484 |
| 800 OPERATIONS AND MAINTENANCE | 67,831,325 | 9,950,081 | 69,103,628 | 14,753,840 | | | 161,638,875 |
| 900 FISCAL | | | | | 1,981,921 | 21,981,433 (2) | 23,963,354 |
| 1 | ļ l | | | | | | |
| TOTALS | 1,018,246,963 | 81,508,553 | 133,153,116 | 90,625,728 | 1,981,921 | 21,981,433 | 1,347,497,714 |

⁽¹⁾ Reallocation of administration costs associated with Adult Learning Centre operations from Function 500 to Function 300.

⁽²⁾ Health and Education Support Levy.

2002/03 OPERATING FUND EXPENDITURE BY OBJECT



CONSOLIDATED EXPENDITURES BY 2ND LEVEL OBJECT AS A PERCENTAGE OF TOTAL OPERATING FUND EXPENDITURES

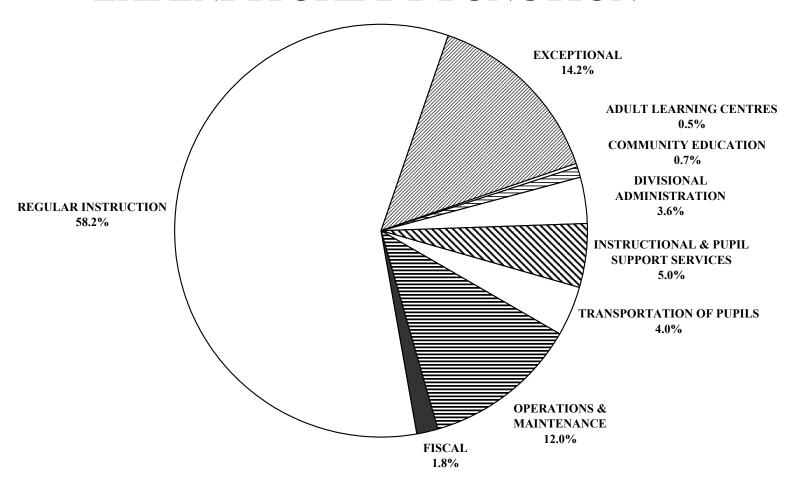
| Γ | | | | | FUNCTIO | ON | | | | |
|---------------------------------------|-------------|-------|-------------|-------|------------|-------|-----------|-------|------------|------------|
| | REGULA | R | | | ADULT LEAD | RNING | COMMUN | ITY | DIVISION | AL |
| | INSTRUCT | ION | EXCEPTIO | NAL | CENTRE | ES | EDUCATI | ON | ADMINISTRA | ATION |
| OBJECT | AMOUNT | % | AMOUNT | % | AMOUNT | % | AMOUNT | % | AMOUNT | % |
| SALARIES | | | | | | | | | | |
| TRUSTEES REMUNERATION | | | | | | | | | 2,951,319 | l |
| EXECUTIVE, MANAGERIAL & SUPERVISORY | 53,657,349 | 4.0% | 5,605,218 | 0.4% | 349,222 | 0.0% | 640,906 | 0.0% | 14,548,970 | 1.1% |
| INSTRUCTIONAL - TEACHING | 565,294,843 | 42.0% | 65,004,656 | 4.8% | 3,695,738 | 0.3% | 4,570,469 | 0.3% | | l |
| INSTRUCTIONAL - OTHER | 16,220,908 | 1.2% | 74,945,372 | 5.6% | 217,338 | 0.0% | 1,007,902 | 0.1% | | l |
| TECHNICAL, SPECIALIZED AND SERVICE | 2,574,128 | 0.2% | 2,049,037 | 0.2% | 210,828 | 0.0% | 488,258 | 0.0% | 2,300,961 | 0.2% |
| SECRETARIAL, CLERICAL AND OTHER | 24,371,530 | 1.8% | 1,818,830 | 0.1% | 229,696 | 0.0% | 474,125 | 0.0% | 10,075,720 | 0.7% |
| CLINICIAN | | | 15,380,631 | 1.1% | | | 55,733 | | | l |
| INFORMATION TECHNOLOGY | 6,276,557 | 0.5% | 12,451 | 0.0% | 4,276 | 0.0% | 19,989 | 0.0% | 551,779 | 0.0% |
| TOTAL SALARIES | 668,395,315 | 49.6% | 164,816,195 | 12.2% | 4,707,098 | 0.3% | 7,257,382 | 0.5% | 30,428,749 | 2.3% |
| EMPLOYEE BENEFITS AND ALLOWANCES | 44,820,950 | 3.3% | 15,209,923 | 1.1% | 319,421 | 0.0% | 555,242 | 0.0% | 3,528,823 | 0.3% |
| SERVICES | | | | | | | | | | |
| PROFESSIONAL, TECHNICAL & SPECIALIZED | 2,437,688 | 0.2% | 6,937,065 | 0.5% | 259,713 | 0.0% | 680,831 | 0.1% | 3,273,230 | 0.2% |
| COMMUNICATIONS | 3,706,517 | 0.3% | 198,834 | 0.0% | 56,501 | 0.0% | 48,667 | 0.0% | 1,191,665 | 0.1% |
| UTILITY SERVICES | | | | | 52,349 | 0.0% | | | | l |
| TRAVEL AND MEETINGS | 1,614,018 | 0.1% | 1,191,149 | 0.1% | 85,354 | 0.0% | 61,226 | 0.0% | 2,317,436 | 0.2% |
| TRANSPORTATION OF PUPILS | | | | | | | | | | l |
| TUITION | 361,104 | 0.0% | 121,510 | 0.0% | 3,216 | 0.0% | 427 | 0.0% | | l |
| PRINTING AND BINDING | 684,001 | 0.1% | 23,103 | 0.0% | 2,487 | 0.0% | 109,463 | 0.0% | 332,697 | 0.0% |
| INSURANCE AND BOND PREMIUMS | | | | | 1,308 | 0.0% | | | 866,136 | 0.1% |
| MAINTENANCE AND REPAIR SERVICES | 2,925,312 | 0.2% | 26,079 | 0.0% | 104,347 | 0.0% | 11,825 | 0.0% | 182,768 | 0.0% |
| RENTALS | 3,069,828 | 0.2% | 60,600 | 0.0% | 400,984 | 0.0% | 22,935 | 0.0% | 103,020 | 0.0% |
| TAXES | | | | | 2,039 | 0.0% | | | | l |
| ADVERTISING | 400,496 | 0.0% | 21.037 | 0.0% | 10,912 | 0.0% | 51.157 | 0.0% | 497,410 | 0.0% |
| DUES AND FEES | 375,277 | 0.0% | 31,550 | 0.0% | 865 | 0.0% | 1,792 | 0.0% | 1,536,425 | 0.1% |
| PROFESSIONAL AND STAFF DEVELOPMENT | 362,417 | 0.0% | 141,148 | 0.0% | 12.079 | 0.0% | 9,618 | 0.0% | 623,929 | 0.0% |
| INFORMATION TECHNOLOGY SERVICES | 3,051,798 | 0.2% | 15,534 | 0.0% | 18,808 | 0.0% | 3,706 | 0.0% | 756,523 | 0.1% |
| TOTAL SERVICES | 18,988,456 | 1.4% | 8,767,609 | 0.7% | 1,010,962 | 0.1% | 1,001,647 | 0.1% | 11,681,240 | 0.9% |
| SUPPLIES AND EQUIPMENT | -)) | | -, -, | | 77- | | , , , , , | | , , , , | |
| SUPPLIES | 19,742,626 | 1.5% | 1,667,216 | 0.1% | 136,899 | 0.0% | 354,616 | 0.0% | 1,607,502 | 0.1% |
| CURRICULAR AND MEDIA MATERIALS | 9,140,595 | 0.7% | 566,471 | 0.0% | 79,644 | 0.0% | 116,791 | 0.0% | 117,146 | 0.0% |
| MINOR EQUIPMENT | 7,505,596 | 0.6% | 261,210 | 0.0% | 65,137 | 0.0% | 39,061 | 0.0% | 390,108 | 0.0% |
| INVENTORY ADJUSTMENT | 1,242 | 0.0% | 1,517 | 0.0% | | 0.070 | , | 0.0,0 | 140,911 | 0.0% |
| INFORMATION TECHNOLOGY EQUIPMENT | 15,375,008 | 1.1% | 341,234 | 0.0% | 229,951 | 0.0% | 78.079 | 0.0% | 1,052,811 | 0.1% |
| TOTAL SUPPLIES AND EQUIPMENT | 51,765,066 | 3.8% | 2,837,648 | 0.2% | 511,631 | 0.0% | 588,547 | 0.0% | 3,308,478 | 0.2% |
| TRANSFERS | ,,- 00 | | _,==,==, | | ,302 | , | , | 2.270 | -,, 1.0 | |
| RECHARGE (1) | | | | | 64,033 | | | | (64,033) | i |
| TOTAL TRANSFERS | | | | | 64,033 | | | | (64,033) | |
| L | | | | | . , | I | | , | ` ′ ′ | . بود بو ا |
| PROVINCE | 783,969,788 | 58.2% | 191,631,375 | 14.2% | 6,613,145 | 0.5% | 9,402,818 | 0.7% | 48,883,258 | 3.6% |

⁽¹⁾ Reallocation of administration costs associated with Adult Learning Centre operations from Function 500 to Function 300.

CONSOLIDATED EXPENDITURES BY 2ND LEVEL OBJECT AS A PERCENTAGE OF TOTAL OPERATING FUND EXPENDITURES

| | | | FUN | NCTION | | | | | | |
|---------------------------------------|-----------------|-------|------------|--------|-------------|-------|------------|------|---------------|--------|
| | INSTRUCTIONAL & | PUPIL | TRANSPORTA | | OPERATIONS | AND | | | | |
| | SUPPORT SERVIC | ES | OF PUPIL | | MAINTENA | NCE | FISCA | L | TOTAL | |
| OBJECT | AMOUNT | % | AMOUNT | % | AMOUNT | % | AMOUNT | % | AMOUNT | % |
| SALARIES | | | | | | | | | | |
| TRUSTEES REMUNERATION | | | | | | | | | 2,951,319 | 0.2% |
| EXECUTIVE, MANAGERIAL & SUPERVISORY | 2,720,954 | 0.2% | 1,538,057 | 0.1% | 2,966,032 | 0.2% | | | 82,026,707 | 6.1% |
| INSTRUCTIONAL - TEACHING | 31,830,329 | 2.4% | | | | | | | 670,396,035 | 49.8% |
| INSTRUCTIONAL - OTHER | 7,616,809 | 0.6% | 144,359 | 0.0% | | | | | 100,152,688 | 7.4% |
| TECHNICAL, SPECIALIZED AND SERVICE | 4,493,727 | 0.3% | 22,534,844 | 1.7% | 64,014,090 | 4.8% | | | 98,665,873 | 7.3% |
| SECRETARIAL, CLERICAL AND OTHER | 2,782,331 | 0.2% | 750,930 | 0.1% | 851,204 | 0.1% | | | 41,354,367 | 3.1% |
| CLINICIAN | | | | | | | | | 15,436,363 | 1.1% |
| INFORMATION TECHNOLOGY | 398,558 | 0.0% | | | | | | | 7,263,610 | 0.5% |
| TOTAL SALARIES | 49,842,708 | 3.7% | 24,968,190 | 1.9% | 67,831,325 | 5.0% | | | 1,018,246,963 | 75.6% |
| EMPLOYEE BENEFITS AND ALLOWANCES | 3,825,091 | 0.3% | 3,299,021 | 0.2% | 9,950,081 | 0.7% | | | 81,508,553 | 6.0% |
| SERVICES | | | | | | | | | | |
| PROFESSIONAL, TECHNICAL & SPECIALIZED | 1,639,911 | 0.1% | 174,563 | 0.0% | 2,747,162 | 0.2% | | | 18,150,165 | 1.3% |
| COMMUNICATIONS | 134,239 | 0.0% | 222,869 | 0.0% | 1,026,380 | 0.1% | | | 6,585,672 | 0.5% |
| UTILITY SERVICES | | | | | 38,136,818 | 2.8% | | | 38,189,167 | 2.8% |
| TRAVEL AND MEETINGS | 675,260 | 0.1% | 724,885 | 0.1% | 557,268 | 0.0% | | | 7,226,595 | 0.5% |
| TRANSPORTATION OF PUPILS | | | 11,443,074 | 0.8% | | | | | 11,443,074 | 0.8% |
| TUITION | | | | | | | | | 486,257 | 0.0% |
| PRINTING AND BINDING | 119,486 | 0.0% | | | | | | | 1,271,238 | 0.1% |
| INSURANCE AND BOND PREMIUMS | 6,999 | 0.0% | 825,972 | 0.1% | 4,601,668 | 0.3% | | | 6,302,084 | 0.5% |
| MAINTENANCE AND REPAIR SERVICES | 178,436 | 0.0% | 1,235,495 | 0.1% | 16,017,030 | 1.2% | | | 20,681,292 | 1.5% |
| RENTALS | 91,130 | 0.0% | 251,024 | 0.0% | 2,102,173 | 0.2% | | | 6,101,694 | 0.5% |
| TAXES | | | | | 3,758,669 | 0.3% | | | 3,760,708 | 0.3% |
| ADVERTISING | 5,052 | 0.0% | 17,797 | 0.0% | 30,535 | 0.0% | | | 1,034,395 | 0.1% |
| DUES AND FEES | 130,840 | 0.0% | 27,155 | 0.0% | 22,749 | 0.0% | | | 2,126,653 | 0.2% |
| PROFESSIONAL AND STAFF DEVELOPMENT | 4,299,188 | 0.3% | 91,384 | 0.0% | 76,849 | 0.0% | | | 5,616,612 | 0.4% |
| INFORMATION TECHNOLOGY SERVICES | 291,715 | 0.0% | 13,102 | 0.0% | 26,327 | 0.0% | | | 4,177,512 | 0.3% |
| TOTAL SERVICES | 7,572,254 | 0.6% | 15,027,320 | 1.1% | 69,103,628 | 5.1% | | | 133,153,116 | 9.9% |
| SUPPLIES AND EQUIPMENT | | | | | | | | | | |
| SUPPLIES | 2,689,735 | 0.2% | 10,181,981 | 0.8% | 12,651,705 | 0.9% | | | 49,032,280 | 3.6% |
| CURRICULAR AND MEDIA MATERIALS | 2,693,131 | 0.2% | 23,918 | 0.0% | 75,699 | 0.0% | | | 12,813,395 | 1.0% |
| MINOR EQUIPMENT | 260,657 | 0.0% | 244,056 | 0.0% | 1,905,241 | 0.1% | | | 10,671,065 | 0.8% |
| INVENTORY ADJUSTMENT | | | 20,277 | 0.0% | 42,402 | 0.0% | | | 206,349 | 0.0% |
| INFORMATION TECHNOLOGY EQUIPMENT | 719,042 | 0.1% | 27,720 | 0.0% | 78,793 | 0.0% | | | 17,902,637 | 1.3% |
| TOTAL SUPPLIES AND EQUIPMENT | 6,362,564 | 0.5% | 10,497,952 | 0.8% | 14,753,840 | 1.1% | | | 90,625,728 | 6.7% |
| TRANSFERS | | | | | | | | | | |
| DEBT SERVICES | | | | | | | 1,981,921 | 0.1% | | 0.1% |
| OTHER GOVERNMENT AUTHORITIES | | | | | | | 21,981,433 | 1.6% | 21,981,433 | 1.6% |
| TOTAL TRANSFERS | | | | | | | 23,963,354 | 1.8% | 23,963,354 | 1.8% |
| PROVINCE | 67,602,617 | 5.0% | 53,792,484 | 4.0% | 161,638,875 | 12.0% | 23,963,354 | 1.8% | 1,347,497,714 | 100.0% |

2002/03 OPERATING FUND EXPENDITURE BY FUNCTION



| | REGULAR IN | STRUC | TION | EXCEP | TIONAL | | ADULT LEAR CENTRE | |
|------------------------------------|-------------|-----------|----------------|-----------------------|--------|--------------|----------------------|-------|
| - | | | PER | | | PER | | |
| DIVISION / DISTRICT | AMOUNT | % | PUPIL | AMOUNT | % | PUPIL | AMOUNT | % |
| BEAUTIFUL PLAINS | 6,706,866 | 60.0% | 4,233 | 1,326,849 | 11.9% | 818 | | |
| BORDER LAND | 10,437,073 | 56.9% | 4,441 | 2,276,697 | 12.4% | 969 | 473,140 | 2.6% |
| BRANDON | 28,530,721 | 61.3% | 4,016 | 6,900,572 | 14.8% | 946 | | |
| D.S.F.M. | 22,293,594 | 56.5% | 5,282 | 4,382,202 | 11.1% | 1,024 | | |
| EVERGREEN | 7,376,324 | 58.7% | 4,375 | 1,379,634 | 11.0% | 818 | 95,533 | 0.8% |
| FLIN FLON | 6,851,001 | 63.5% | 4,883 | 1,017,773 | 9.4% | 722 | | |
| FORT LA BOSSE | 7,164,740 | 58.2% | 4,562 | 1,406,569 | 11.4% | 896 | 1,691 | 0.0% |
| FRONTIER | 32,812,319 | 45.4% | 5,538 | 10,157,398 | 14.0% | 1,713 | 1,279,274 | 1.8% |
| GARDEN VALLEY | 11,418,871 | 64.6% | 3,994 | 2,356,963 | 13.3% | 805 | | |
| HANOVER | 21,660,877 | 64.8% | 3,542 | 3,276,752 | 9.8% | 535 | | |
| INTERLAKE | 13,596,519 | 58.4% | 4,133 | 2,856,410 | 12.3% | 863 | | |
| KELSEY | 7,077,169 | 55.3% | 4,294 | 1,870,734 | 14.6% | 1,107 | 415,995 | 3.2% |
| LAKESHORE | 6,031,532 | 56.3% | 4,399 | 1,338,848 | 12.5% | 976 | 101,115 | 0.9% |
| LORD SELKIRK | 20,262,400 | 60.8% | 4,421 | 4,266,814 | 12.8% | 925 | 263,822 | 0.8% |
| LOUIS RIEL | 61,803,390 | 59.7% | 4,198 | 15,358,613 | 14.8% | 1,032 | | |
| MOUNTAIN VIEW | 14,541,103 | 56.3% | 4,371 | 3,066,979 | 11.9% | 916 | 70,000 | 0.3% |
| MYSTERY LAKE | 15,588,613 | 60.7% | 4,783 | 3,720,282 | 14.5% | 1,121 | , | |
| PARK WEST | 9,419,275 | 58.5% | 4,399 | 1,489,841 | 9.3% | 696 | | |
| PEMBINA TRAILS | 59,622,242 | 61.1% | 4,575 | 14,021,151 | 14.4% | 1,072 | | |
| PINE CREEK | 5,580,748 | 57.9% | 4,351 | 1,119,299 | 11.6% | 873 | | |
| PORTAGE LA PRAIRIE | 14,674,600 | 60.2% | 4,498 | 3,477,294 | 14.3% | 1,033 | 209,038 | 0.9% |
| PRAIRIE ROSE | 11,158,024 | 61.4% | 4,748 | 1,785,782 | 9.8% | 760 | 246,264 | 1.4% |
| PRAIRIE SPIRIT | 12,739,460 | 58.8% | 5,110 | 2,373,894 | 11.0% | 952 | _ :0,_0 : | 1.7/0 |
| RED RIVER VALLEY | 9,598,883 | 58.4% | 4,358 | 1,731,129 | 10.5% | 783 | 193,767 | 1.2% |
| RIVER EAST TRANSCONA | 74,205,446 | 60.6% | 4,213 | 18,384,107 | 15.0% | 1,032 | 770,422 | 0.6% |
| ROLLING RIVER | 10,008,344 | 62.9% | 4,712 | 1,394,510 | 8.8% | 657 | 129,652 | 0.8% |
| SEINE RIVER | 13,573,671 | 58.0% | 4,016 | 2,910,477 | 12.4% | 861 | 271,815 | 1.2% |
| SEVEN OAKS | 37,025,488 | 60.2% | 4,368 | 8,530,380 | 13.9% | 1,001 | 34,108 | 0.1% |
| SOUTHWEST HORIZON | 8,517,772 | 58.0% | 4,709 | 1,629,635 | 11.1% | 901 | 25,216 | 0.1% |
| ST. JAMES-ASSINIBOIA | 40,189,462 | 64.7% | 4,462 | 7,386,767 | 11.1% | 810 | 25,210 | 0.270 |
| SUNRISE | 21,638,847 | 57.6% | 4,417 | 4,764,457 | 12.7% | 969 | 1,134,492 | 3.0% |
| SWAN VALLEY | 8,630,231 | 59.4% | 4,590 | 1,745,131 | 12.7% | 928 | 1,104,472 | 5.070 |
| FURTLE MOUNTAIN | 5,073,640 | | 4,162 | 1,252,705 | | | 194,734 | 2.1% |
| TURTLE MOUNTAIN TURTLE RIVER | 3,681,852 | ********* | 4,498 | 755,987 | | 924 | 174,734 | ∠.170 |
| WESTERN | 6,017,181 | 56.3% | 4,153 | | 11.6% | 765 | 259,266 | 20/ |
| WESTERN WINNIPEG | 135,312,956 | 60.8% | | 1,114,839 | 11.3% | | 393,959 | 2.6% |
| WINNIPEG WPG. TECHNICAL COLLEGE | 3,148,553 | 54.0% | 4,556 5,105 | 48,628,203 175,698 | 19.4% | 1,578 285 | 49,842 | 0.2% |
| PROVINCE | 783,969,788 | 56.6% | | | 3.2% | | | 0.9% |
| | | 58.2% | 4,435 | 191,631,375 | 14.2% | 1,070 | 6,613,145 | 0.5% |
| PINE FALLS | 857,452 | 67.9% | 5,604 | 97,217 | 7.7% | 635 | | |

ANALYSIS OF EXPENDITURE BY FUNCTION OPERATING FUND 2002/2003 ACTUAL

| | COMMUNITY EDUC | | DIVIS ADMINIS | SIONAL STRATIC |)N | INSTRUCTION SUPPORT | | |
|------------------------|----------------|------|------------------|-------------------|--------------------|---------------------|---|-------|
| | | | | | PER | | ,,,,,,,,,,,,,,,,,,,,,,,,,,,,,,,,,,,,,,, | PER |
| DIVISION / DISTRICT | AMOUNT | % | AMOUNT | % | PUPIL | AMOUNT | % | PUPIL |
| BEAUTIFUL PLAINS | 5,075 | 0.0% | 436,298 | 3.9% | 269 | 373,647 | 3.3% | 230 |
| BORDER LAND | | | 716,189 | 3.9% | 305 | 554,282 | 3.0% | 236 |
| BRANDON | 59,986 | 0.1% | 1,696,512 | 3.6% | 233 | 2,650,272 | 5.7% | 363 |
| D.S.F.M. | 153,070 | 0.4% | 1,515,455 | 3.8% | 354 | 2,795,287 | 7.1% | 653 |
| EVERGREEN | 170,127 | 1.4% | 467,927 | 3.7% | 278 | 529,278 | 4.2% | 314 |
| FLIN FLON | 5,000 | 0.0% | 493,219 | 4.6% | 350 | 484,544 | 4.5% | 344 |
| FORT LA BOSSE | 50,735 | 0.4% | 463,632 | 3.8% | 295 | 413,074 | 3.4% | 263 |
| FRONTIER | 628,412 | 0.9% | 3,913,298 | 5.4% | 660 | 3,823,834 | 5.3% | 645 |
| GARDEN VALLEY | | | 634,324 | 3.6% | 217 | 660,184 | 3.7% | 226 |
| HANOVER | 111,829 | 0.3% | 983,157 | 2.9% | 161 | 1,264,610 | 3.8% | 207 |
| INTERLAKE | 82,715 | 0.4% | 736,078 | 3.2% | 222 | 1,049,155 | 4.5% | 317 |
| KELSEY | 33,602 | 0.3% | 457,461 | 3.6% | 271 | 809,480 | 6.3% | 479 |
| LAKESHORE | 93,918 | 0.9% | 349,321 | 3.3% | 255 | 435,357 | 4.1% | 318 |
| LORD SELKIRK | 308,454 | 0.9% | 903,831 | 2.7% | 196 | 1,320,900 | 4.0% | 286 |
| LOUIS RIEL | 480,850 | 0.5% | 3,407,442 | 3.3% | 229 | 6,841,383 | 6.6% | 459 |
| MOUNTAIN VIEW | 49,432 | 0.2% | 1,133,640 | 4.4% | 338 | 1,330,032 | 5.2% | 397 |
| MYSTERY LAKE | 8,335 | 0.0% | 864,245 | 3.4% | 260 | 1,516,964 | 5.9% | 457 |
| PARK WEST | 23,560 | 0.1% | 728,950 | 4.5% | 340 | 551,940 | 3.4% | 258 |
| PEMBINA TRAILS | 125,859 | 0.1% | 4,034,495 | 4.1% | 308 | 5,970,534 | 6.1% | 457 |
| PINE CREEK | 5,006 | 0.1% | 459,229 | 4.8% | 358 | 396,276 | 4.1% | 309 |
| PORTAGE LA PRAIRIE | 7,768 | 0.0% | 749,500 | 3.1% | 223 | 1,155,386 | 4.7% | 343 |
| PRAIRIE ROSE | 33,181 | 0.2% | 669,068 | 3.7% | 285 | 591,123 | 3.3% | 252 |
| PRAIRIE SPIRIT | 10,843 | 0.1% | 1,112,454 | 5.1% | 446 | 630,488 | 2.9% | 253 |
| RED RIVER VALLEY | 5,667 | 0.0% | 761,134 | 4.6% | 344 | 582,563 | 3.5% | 263 |
| RIVER EAST TRANSCONA | 535,638 | 0.4% | 3,611,964 | 3.0% | 203 | 7,699,155 | 6.3% | 432 |
| ROLLING RIVER | 5,975 | 0.0% | 577,281 | 3.6% | 272 | 587,054 | 3.7% | 276 |
| SEINE RIVER | 8,798 | 0.0% | 973,942 | 4.2% | 288 | 933,023 | 4.0% | 276 |
| SEVEN OAKS | 593,546 | 1.0% | 1,924,989 | 3.1% | 226 | 3,089,487 | 5.0% | 362 |
| SOUTHWEST HORIZON | 25,099 | 0.2% | 841,202 | 5.7% | 465 | 414,641 | 2.8% | 229 |
| ST. JAMES-ASSINIBOIA | 489,496 | 0.8% | 2,286,023 | 3.7% | 251 | 2,550,699 | 4.1% | 280 |
| SUNRISE | 85,229 | 0.2% | 1,579,772 | 4.2% | 321 | 1,371,964 | 3.7% | 279 |
| SWAN VALLEY | 77,724 | 0.5% | 524,160 | 3.6% | 279 | 498,986 | 3.4% | 265 |
| TURTLE MOUNTAIN | 8,362 | 0.1% | 450,507 | 4.9% | 370 | 331,502 | 3.6% | 272 |
| TURTLE RIVER | 7,074 | 0.1% | 271,500 | 4.1% | 332 | 176,720 | 2.7% | 216 |
| WESTERN | 8,595 | 0.1% | 362,191 | 3.7% | 248 | 592,414 | 6.0% | 406 |
| WINNIPEG | 4,801,839 | 1.9% | 7,217,494 | 2.9% | 234 | 12,044,738 | 4.8% | 391 |
| WPG. TECHNICAL COLLEGE | 302,018 | 5.4% | 575,374 | 10.3% | | | 10.5% | |
| PROVINCE | 9,402,818 | 0.7% | 48,883,258 | 3.6% | 273 | 67,602,617 | 5.0% | 377 |
| PINE FALLS | 491 | 0.0% | 43,010 | 3.4% | 281 | 31,191 | 2.5% | 204 |
| WHITESHELL | 908 | 0.0% | | 6.7% | 188888888888888888 | | | |

ANALYSIS OF EXPENDITURE BY FUNCTION OPERATING FUND 2002/2003 ACTUAL

| | TRANSPO OF P | ORTATI PUPILS | ON | OPERAT MAINT | | | FIS | SCAL | |
|------------------------|-----------------|------------------|-------|-----------------|----------|-------|------------|----------|-------|
| | | | PER | | | PER | | | PER |
| DIVISION / DISTRICT | AMOUNT | % | PUPIL | AMOUNT | % | PUPIL | AMOUNT | % | PUPIL |
| BEAUTIFUL PLAINS | 802,141 | 7.2% | 494 | 1,327,839 | 11.9% | 818 | 192,975 | 1.7% | 119 |
| BORDER LAND | 1,464,886 | 8.0% | 623 | 2,074,325 | 11.3% | 883 | 359,956 | 2.0% | 153 |
| BRANDON | 1,232,189 | 2.6% | 169 | 4,651,827 | 10.0% | 638 | 809,995 | 1.7% | 111 |
| D.S.F.M. | 3,265,472 | 8.3% | 763 | 4,389,707 | 11.1% | 1,026 | 686,441 | 1.7% | 160 |
| EVERGREEN | 875,196 | 7.0% | 519 | 1,420,847 | 11.3% | 843 | 240,690 | 1.9% | 143 |
| FLIN FLON | 190,857 | 1.8% | 135 | 1,536,156 | 14.2% | 1,090 | 205,298 | 1.9% | 146 |
| FORT LA BOSSE | 1,064,222 | 8.6% | 678 | 1,476,427 | 12.0% | 940 | 267,588 | 2.2% | 170 |
| FRONTIER | 5,751,591 | 8.0% | 970 | 12,815,622 | 17.7% | 2,162 | 1,148,355 | 1.6% | 194 |
| GARDEN VALLEY | 685,106 | 3.9% | 234 | 1,597,308 | 9.0% | 546 | 327,872 | 1.9% | 112 |
| HANOVER | 1,781,161 | 5.3% | 291 | 3,736,033 | 11.2% | 610 | 623,161 | 1.9% | 102 |
| INTERLAKE | 1,637,920 | 7.0% | 495 | 2,874,326 | 12.4% | 869 | 430,251 | 1.8% | 130 |
| KELSEY | 375,910 | 2.9% | 222 | 1,530,691 | 12.0% | 906 | 231,583 | 1.8% | 137 |
| LAKESHORE | 1,152,298 | 10.8% | 840 | 1,010,159 | 9.4% | 737 | 192,263 | 1.8% | 140 |
| LORD SELKIRK | 1,701,976 | 5.1% | 369 | 3,668,421 | 11.0% | 795 | 646,091 | 1.9% | 140 |
| LOUIS RIEL | 1,544,144 | 1.5% | 104 | 12,216,073 | 11.8% | 820 | 1,824,870 | 1.8% | 123 |
| MOUNTAIN VIEW | 1,915,536 | 7.4% | 572 | 3,274,237 | 12.7% | 977 | 435,396 | 1.7% | 130 |
| MYSTERY LAKE | 96,785 | 0.4% | 29 | 3,390,970 | 13.2% | 1,022 | 504,143 | 2.0% | 152 |
| PARK WEST | 1,765,571 | 11.0% | 825 | 1,834,798 | 11.4% | 857 | 278,979 | 1.7% | 130 |
| PEMBINA TRAILS | 1,366,919 | 1.4% | 105 | 10,673,106 | 10.9% | 816 | 1,781,463 | 1.8% | 136 |
| PINE CREEK | 907,461 | 9.4% | 708 | 1,010,443 | 10.5% | 788 | 156,486 | 1.6% | 122 |
| PORTAGE LA PRAIRIE | 747,222 | 3.1% | 222 | 2,937,499 | 12.0% | 873 | 436,831 | 1.8% | 130 |
| PRAIRIE ROSE | 1,488,393 | 8.2% | 633 | 1,895,210 | 10.4% | 806 | 310,883 | 1.7% | 132 |
| PRAIRIE SPIRIT | 2,004,277 | 9.2% | 804 | 2,451,787 | 11.3% | 983 | 353,690 | 1.6% | 142 |
| RED RIVER VALLEY | 1,581,977 | 9.6% | 715 | 1,630,835 | 9.9% | 737 | 346,303 | 2.1% | 157 |
| RIVER EAST TRANSCONA | 2,211,631 | 1.8% | 124 | 12,868,498 | 10.5% | 722 | 2,087,312 | 1.7% | 117 |
| ROLLING RIVER | 1,110,923 | 7.0% | 523 | 1,801,560 | 11.3% | 848 | 306,436 | 1.9% | 144 |
| SEINE RIVER | 1,571,640 | 6.7% | 465 | 2,736,595 | 11.7% | 810 | 410,168 | 1.8% | 121 |
| SEVEN OAKS | 1,870,515 | 3.0% | 219 | 7,323,503 | 11.9% | 859 | 1,148,552 | 1.9% | 135 |
| SOUTHWEST HORIZON | 1,313,147 | 8.9% | 726 | 1,636,253 | 11.1% | 905 | 278,338 | 1.9% | 154 |
| ST. JAMES-ASSINIBOIA | 981,040 | 1.6% | 108 | 7,143,563 | 11.5% | 783 | 1,044,111 | 1.7% | 114 |
| SUNRISE | 2,981,089 | 7.9% | 606 | 3,347,477 | 8.9% | 681 | 655,118 | 1.7% | 133 |
| SWAN VALLEY | 1,142,474 | 7.9% | 608 | 1,692,560 | 11.6% | 900 | 228,782 | 1.6% | 122 |
| TURTLE MOUNTAIN | 762,585 | 8.4% | 626 | 876,657 | 9.6% | 719 | 163,859 | 1.8% | 134 |
| TURTLE RIVER | 787,405 | 12.0% | 962 | 759,018 | 11.6% | 927 | 105,731 | 1.6% | 129 |
| WESTERN | 372,659 | 3.8% | 256 | 983,123 | 9.9% | 674 | 178,532 | 1.8% | 122 |
| WINNIPEG | 3,288,165 | 1.3% | 107 | 34,453,016 | 13.7% | 1,118 | 4,428,144 | 1.8% | 144 |
| WPG. TECHNICAL COLLEGE | | | | 592,405 | 10.7% | | 136,709 | 2.5% | 222 |
| PROVINCE | 53,792,484 | 4.0% | 300 | 161,638,875 | 12.0% | 902 | 23,963,354 | 1.8% | 134 |
| PINE FALLS | 60,163 | 4.8% | 393 | 173,860 | 13.8% | 1,136 | | | l |
| WHITESHELL | 31,342 | 1.3% | 115 | 326,927 | 13.7% | 1,198 | 29,185 | 1.2% | 107 |

| | FUNCTION 100 | TION 100: REGULAR INSTRUCTION | | | | | | | | | |
|---------------------------|----------------------|-------------------------------|------------|----------------------|------------------------|----------------|--|--|--|--|--|
| | ADMII | NISTRATION | Ī | | IOR YEARS OGY EDUCA | TION | | | | | |
| | | | PER | | | PER | | | | | |
| DIVISION / DISTRICT | AMOUNT | % | PUPIL | AMOUNT | % | PUPIL | | | | | |
| BEAUTIFUL PLAINS | 594,721 | 5.3% | 375 | | | | | | | | |
| BORDER LAND | 1,214,499 | 6.6% | 517 | 563,035 | 3.1% | 7,897 | | | | | |
| BRANDON | 2,900,351 | 6.2% | 408 | 1,895,118 | 4.1% | 5,750 | | | | | |
| D.S.F.M. | 3,057,309 | 7.7% | 724 | | | | | | | | |
| EVERGREEN | 913,662 | 7.3% | 542 | 67,827 | 0.5% | 5,217 | | | | | |
| FLIN FLON | 778,006 | 7.2% | 554 | 122,248 | 1.1% | 5,315 | | | | | |
| FORT LA BOSSE | 784,905 | 6.4% | 500 | 125,254 | 1.0% | 3,976 | | | | | |
| FRONTIER | 3,314,459 | 4.6% | 559 | 139,948 | 0.2% | 6,361 | | | | | |
| GARDEN VALLEY | 1,002,737 | 5.7% | 351 | 448,348 | 2.5% | 5,183 | | | | | |
| HANOVER | 2,067,073 | 6.2% | 338 | 1,184,872 | 3.5% | 4,101 | | | | | |
| INTERLAKE | 1,692,207 | 7.3% | 514 | | | | | | | | |
| KELSEY | 739,887 | 5.8% | 449 | 220.051 | A 107 | 5 775 | | | | | |
| LAKESHORE LORD SELKIRK | 665,609 2,256,640 | 6.2% 6.8% | 485 492 | 220,951 1,262,677 | 2.1% 3.8% | 5,665 5,051 | | | | | |
| LOUIS RIEL | 7,375,276 | 7.1% | 501 | 927,906 | 0.9% | 4,605 | | | | | |
| MOUNTAIN VIEW | 1,733,626 | 6.7% | 521 | 704,783 | 2.7% | 4,606 | | | | | |
| MYSTERY LAKE | 1,571,413 | 6.1% | 482 | 668,597 | 2.7% | 4,393 | | | | | |
| PARK WEST | 949,747 | 5.9% | 444 | 287,107 | 1.8% | 6,366 | | | | | |
| PEMBINA TRAILS | 7,255,541 | 7.4% | 557 | 207,107 | 1.070 | 0,500 | | | | | |
| PINE CREEK | 497,733 | 5.2% | 388 | | | | | | | | |
| PORTAGE LA PRAIRIE | 1,805,292 | 7.4% | 553 | 392,780 | 1.6% | 7,141 | | | | | |
| PRAIRIE ROSE | 1,047,475 | 5.8% | 446 | | | | | | | | |
| PRAIRIE SPIRIT | 1,205,472 | 5.6% | 484 | | | | | | | | |
| RED RIVER VALLEY | 1,200,580 | 7.3% | 545 | 154,929 | 0.9% | 6,947 | | | | | |
| RIVER EAST TRANSCONA | 8,877,851 | 7.3% | 504 | 2,417,390 | 2.0% | 6,709 | | | | | |
| ROLLING RIVER | 1,004,515 | 6.3% | 473 | 101,218 | 0.6% | 5,036 | | | | | |
| SEINE RIVER | 2,048,865 | 8.8% | 606 | | | | | | | | |
| SEVEN OAKS | 4,910,703 | 8.0% | 579 | 439,798 | 0.7% | 4,488 | | | | | |
| SOUTHWEST HORIZON | 680,335 | 4.6% | 376 | | | | | | | | |
| ST. JAMES-ASSINIBOIA | 2,691,560 | 4.3% | 299 | 3,041,107 | 4.9% | 4,082 | | | | | |
| SUNRISE | 2,281,708 | 6.1% | 466 | | | | | | | | |
| SWAN VALLEY | 943,138 | 6.5% | 502 | 638,869 | 4.4% | 4,663 | | | | | |
| TURTLE MOUNTAIN | 453,909 | 5.0% | 372 | | | | | | | | |
| TURTLE RIVER | 311,914 | 4.8% | 381 | | | | | | | | |
| WESTERN | 635,827 | 6.4% | 439 | 0.515.005 | | - 000 | | | | | |
| WINNIPEG | 19,712,565 | 7.9% | 664 420 | 3,615,287 | 1.4% | 6,090 | | | | | |
| WPG. TECHNICAL COLLEGE | 265,058 | 4.8% | 430 | 2,735,070 | 49.2% | 4,660 | | | | | |
| PROVINCE | 91,442,169 | 6.8% | 517 | 22,155,119 | 1.6% | 5,123 | | | | | |
| PINE FALLS | 35,510 | 2.8% | 232 | | | | | | | | |
| WHITESHELL | 160,850 | 6.7% | 589 | | | | | | | | |
| | | | | | | | | | | | |

| | FUNCTION | 100: 1 | REGUL | AR INSTRU | CTIO | N (CONT | 'D) | | , |
|---|--------------------------|----------------|----------------|-------------|--------|----------|-------------|-------|-------|
| | | | | SINGLE TRAC | CK SCH | OOLS (1) | | | |
| | ENGLISH | LANGU | AGE | FRA | NÇAIS | | FRENCH I | MMER: | SION |
| | | | PER | | | PER | | | PER |
| DIVISION / DISTRICT | AMOUNT | % | PUPIL | AMOUNT | % | PUPIL | AMOUNT | % | PUPIL |
| BEAUTIFUL PLAINS | 6,112,145 | 54.7% | 3,857 | | | | | | |
| BORDER LAND | 8,473,226 | 46.2% | 3,778 | | | | 186,313 | 1.0% | 5,175 |
| BRANDON | 20,022,843 | 43.0% | 3,519 | | | | | | |
| D.S.F.M. | | | 2 222 | 19,236,285 | 48.7% | 4,558 | | | |
| EVERGREEN FLIN FLON | 6,394,835 4,107,908 | 50.9% 38.1% | 3,822 4,305 | | | | | | |
| FORT LA BOSSE | 6,254,581 | 50.8% | 4,064 | | | | | | |
| FRONTIER | 29,357,912 | 40.6% | 4,973 | | | | | | |
| GARDEN VALLEY | 9,967,786 | 56.4% | 3,595 | | | | | | |
| HANOVER | 18,408,932 | 55.1% | 3,159 | | | | | | |
| INTERLAKE | 11,904,312 | 51.2% | 3,619 | | | | | | |
| KELSEY | 4,164,599 | 32.5% | 3,732 | | | | | | |
| LAKESHORE | 5,144,972 | 48.1% | 3,862 | | | | | | |
| LORD SELKIRK | 11,975,533 | 35.9% | 3,943 | | | | 709,395 | 2.1% | 3,898 |
| LOUIS RIEL | 40,470,802 | 39.1% | 3,737 | 1,364,306 | 1.3% | 3,638 | 11,665,100 | 11.3% | 3,516 |
| MOUNTAIN VIEW | 10,471,380 | 40.6% | 3,860 | | | | 371,331 | 1.4% | 3,470 |
| MYSTERY LAKE PARK WEST | 11,500,449 | 44.8% | 4,320 3,904 | | | | | | |
| PEMBINA TRAILS | 8,182,421 36,273,887 | 50.8% 37.2% | 3,904 4,133 | | | | 4,959,281 | 5.1% | 4,039 |
| PINE CREEK | 5,083,015 | 52.8% | 3,963 | | | | 7,227,201 | J.170 | 7,032 |
| PORTAGE LA PRAIRIE | 10,945,570 | 44.9% | 3,960 | | | | | | |
| PRAIRIE ROSE | 7,772,159 | 42.8% | 4,247 | | | | 460,911 | 2.5% | 4,348 |
| PRAIRIE SPIRIT | 9,524,550 | 43.9% | 4,665 | | | | 254,358 | 1.2% | 4,006 |
| RED RIVER VALLEY | 6,638,902 | 40.4% | 3,659 | 649,984 | 4.0% | 4,514 | 954,488 | 5.8% | 4,307 |
| RIVER EAST TRANSCONA | 41,464,248 | 33.9% | 3,642 | | | | 3,440,759 | 2.8% | 3,235 |
| ROLLING RIVER | 8,902,611 | 55.9% | 4,231 | | | | | | |
| SEINE RIVER | 5,303,443 | 22.7% | 3,408 | | | | 2,191,456 | 9.4% | 3,652 |
| SEVEN OAKS | 17,476,627 | 28.4% | 3,855 | | | | 758,339 | 1.2% | 3,840 |
| SOUTHWEST HORIZON ST. JAMES-ASSINIBOIA | 7,837,437 | 53.4% | 4,332 4,215 | | | | 2.074.500 | 4 90/ | 4.075 |
| SUNRISE | 25,868,139 13,642,668 | 41.7% 36.3% | 4,213 | | | | 2,974,590 | 4.8% | 4,075 |
| SWAN VALLEY | 5,988,973 | 41.2% | 4,162 | | | | | | |
| TURTLE MOUNTAIN | 4,619,731 | 50.7% | 3,790 | | | | | | |
| TURTLE RIVER | 3,184,827 | 48.7% | 4,128 | 185,111 | 2.8% | 3,939 | | | |
| WESTERN | 3,445,557 | 34.8% | 3,809 | | | | | | |
| WINNIPEG | 90,017,708 | 35.9% | 3,951 | | | | 3,303,296 | 1.3% | 3,944 |
| WPG. TECHNICAL COLLEGE | 148,425 | 2.7% | 4,967 | | | | | | |
| PROVINCE | 517,053,113 | 38.4% | 3,930 | 21,435,686 | 1.6% | 4,478 | 32,229,617 | 2.4% | 3,709 |
| PINE FALLS | 821,942 | 65.1% | 5,372 | | | <u> </u> | | | |
| WHITESHELL | 1,328,742 | | 4,867 | | | | | | |
| | | | | | | | | | |

^{(1) 90%} or more of Regular Instruction enrolment is in one language.

| | FUNCTION | 100: | REGUL | | | | | |
|------------------------------------|--------------------------------|--------------|-------|---|--------------------------------|-----------------------------------|---|--------------------------------|
| | | | | DUAL 7 | TRACK SCHO | OLS (1) | | |
| | | | | NO. OF | 9/ | 6 IN DUAL T | RACK SCHOOL | S |
| | | | PER | F.T.E. | | | FRENCH | |
| DIVISION / DISTRICT | AMOUNT | % | PUPIL | PUPILS | ENGLISH | FRANÇAIS | IMMERSION | OTHER |
| BEAUTIFUL PLAINS | | | | I | | | | |
| BORDER LAND | | | | • 4444444444444444444444444444444444444 | | | | |
| BRANDON | 3,712,409 | 8.0% | 3,425 | 1,084.0 | 56.2% | | 43.8% | |
| D.S.F.M. | ****************************** | ************ | | 444444444444444444444 | ****************************** | | | |
| EVERGREEN | | | | | | | | |
| FLIN FLON | 1,842,839 | 17.1% | 4,326 | 426.0 | 76.6% | | 23.4% | |
| FORT LA BOSSE | | | | | | | | |
| FRONTIER | | | | | | | | |
| GARDEN VALLEY HANOVER | | | | | | | | |
| INTERLAKE | | | | | | | | |
| KELSEY | 2,172,683 | 17.0% | 4,084 | 532.0 | 69.8% | | 30.2% | |
| LAKESHORE | 2,172,003 | 17.070 | 1,001 | 352.0 | 07.070 | | 30.270 | |
| LORD SELKIRK | 4,058,155 | 12.2% | 3,641 | 1,114.5 | 85.0% | | 5.4% | 9.69 |
| LOUIS RIEL | | | , | | | | | |
| MOUNTAIN VIEW | 1,259,984 | 4.9% | 3,559 | 354.0 | 61.6% | | 11.0% | 27.4 |
| MYSTERY LAKE | 1,848,154 | 7.2% | 4,153 | 445.0 | 47.4% | | | 52.6 |
| PARK WEST | | | | **************** | ************* | ************ | | |
| PEMBINA TRAILS | 11,133,533 | 11.4% | 3,677 | 3,027.8 | 66.2% | | 33.8% | |
| PINE CREEK | | | | | | | | |
| PORTAGE LA PRAIRIE | 1,530,958 | 6.3% | 3,452 | 443.5 | 55.2% | | 44.8% | |
| PRAIRIE ROSE | 1,877,479 | 10.3% | 4,535 | | 74.4% | 40.50/ | 25.6% | |
| PRAIRIE SPIRIT RED RIVER VALLEY | 1,755,080 | 8.1% | 4,522 | 388.1 | 44.1% | 40.5% | 15.5% | |
| RIVER EAST TRANSCONA | 18,005,198 | 14.7% | 3,747 | 4,805.0 | 62.2% | | 24.3% | 13.49 |
| ROLLING RIVER | 10,000,170 | 14.770 | 2,777 | 7,005.0 | 02.270 | | 27.570 | 10.41 |
| SEINE RIVER | 4,029,907 | 17.2% | 3,292 | 1,224.1 | 65.7% | | 34.3% | |
| SEVEN OAKS | 13,440,021 | 21.8% | 3,683 | 3,649.0 | 75.7% | | 19.1% | 5.29 |
| SOUTHWEST HORIZON | | | | | | | | |
| ST. JAMES-ASSINIBOIA | 5,614,066 | 9.0% | 4,026 | 1,394.6 | 63.1% | | 36.9% | |
| SUNRISE | 5,714,471 | 15.2% | 3,246 | 1,760.5 | 70.5% | | 25.5% | 4.09 |
| SWAN VALLEY | 1,059,251 | 7.3% | 3,479 | 304.5 | 67.3% | | 32.7% | |
| TURTLE MOUNTAIN | | | | | | | | |
| TURTLE RIVER | | | | | | | | |
| WESTERN | 1,935,797 | 19.6% | 3,555 | 544.5 | 18.6% | | 81.4% | - |
| WINNIPEG | 18,664,100 | 7.4% | 3,402 | 5,486.0 | 65.4% | | 29.2% | 5.49 |
| WPG. TECHNICAL COLLEGE | | | | 1 | | | | |
| PROVINCE | 99,654,085 | 7.4% | 3,637 | 27,397.1 | 65.6% | 0.6% | 27.8% | 6.0% |
| PINE FALLS | | | | | | 888888888888888888888888888888888 | 555555555555555555555555555555555555555 | 555555555555555555555555555555 |
| WHITESHELL | | | | l | | | | |

⁽¹⁾ No one language program comprises 90% or more of Regular Instruction enrolment.

| | FUNCTION | 200: E | XCEPT | IONAL | | | | | |
|------------------------|----------------|--------|-------|---|---|-------------------|-------------------|--------|-----------|
| | ADMINIS' COORD | | | GIFTED EI | DUCATI | ON ⁽¹⁾ | CLINIC RELATEI | CAL AN | |
| | | | PER | | | PER | | | PER |
| DIVISION / DISTRICT | AMOUNT | % | PUPIL | AMOUNT | % | PUPIL | AMOUNT | % | PUPIL |
| BEAUTIFUL PLAINS | 93,577 | 0.8% | 58 | | | | 141,348 | 1.3% | 87 |
| BORDER LAND | 168,816 | 0.9% | 72 | 12,353 | 0.1% | 5 | 448,087 | 2.4% | 191 |
| BRANDON | 149,738 | 0.3% | 21 | | | | 894,919 | 1.9% | 123 |
| D.S.F.M. | 272,580 | 0.7% | 64 | *************************************** | *************************************** | | 449,113 | 1.1% | 105 |
| EVERGREEN | 126,208 | 1.0% | 75 | | | | 148,822 | 1.2% | 88 |
| FLIN FLON | 119,941 | 1.1% | 85 | | | | 105,971 | 1.0% | 75 |
| FORT LA BOSSE | 88,485 | 0.7% | 56 | | | | 224,068 | 1.8% | 143 |
| FRONTIER | 85,491 | 0.1% | 14 | | | | 1,710,088 | 2.4% | 288 |
| GARDEN VALLEY | 95,835 | 0.5% | 33 | 18,121 | 0.1% | 6 | 249,380 | 1.4% | 85 |
| HANOVER | 212,633 | 0.6% | 35 | 3,759 | 0.0% | 1 | 457,520 | 1.4% | 75 |
| INTERLAKE | 93,403 | 0.4% | 28 | -, | 0.070 | | 294,025 | 1.3% | 89 |
| KELSEY | 91,767 | 0.7% | 54 | | | | 102,163 | 0.8% | 60 |
| LAKESHORE | 80,064 | 0.7% | 58 | | | | 169,566 | 1.6% | 124 |
| LORD SELKIRK | 129,827 | 0.4% | 28 | 7,442 | 0.0% | 2 | 658,863 | 2.0% | 143 |
| LOUIS RIEL | 374.108 | 0.4% | 25 | 147,077 | 0.0% | 10 | 2,030,280 | 2.0% | 136 |
| MOUNTAIN VIEW | 276,004 | 1.1% | 82 | 1,660 | 0.1% | 0 | 308,769 | 1.2% | 130 92 |
| MYSTERY LAKE | 146,082 | 0.6% | 44 | 1,000 | 0.070 | Ü | 372,582 | 1.5% | 112 |
| PARK WEST | 91,698 | 0.6% | 43 | | | | 165,839 | 1.0% | 77 |
| PEMBINA TRAILS | 537,903 | 0.6% | 41 | 403,313 | 0.4% | 31 | 1,683,737 | 1.7% | 129 |
| PINE CREEK | 95,207 | | 74 | 403,313 | 0.4% | 31 | 212,307 | | 166 |
| | | 1.0% | | <i>cc</i> 0 | 0.00/ | ο. | | 2.2% | |
| PORTAGE LA PRAIRIE | 97,747 | 0.4% | 29 | 660 | 0.0% | 0 | 444,585 | 1.8% | 132 |
| PRAIRIE ROSE | 151,122 | 0.8% | 64 | 4,000 | 0.0% | 2 | 203,375 | 1.1% | 87 |
| PRAIRIE SPIRIT | 152,288 | 0.7% | 61 | | | | 217,609 | 1.0% | 87 |
| RED RIVER VALLEY | 102,678 | 0.6% | 46 | | | | 223,756 | 1.4% | 101 |
| RIVER EAST TRANSCONA | 437,361 | 0.4% | 25 | | | | 2,322,713 | 1.9% | 130 |
| ROLLING RIVER | 117,745 | 0.7% | 55 | | | | 134,950 | 0.8% | 64 |
| SEINE RIVER | 140,234 | 0.6% | 41 | | | | 358,915 | 1.5% | 106 |
| SEVEN OAKS | 220,680 | 0.4% | 26 | | | | 1,070,032 | 1.7% | 126 |
| SOUTHWEST HORIZON | 185,626 | 1.3% | 103 | 1,934 | 0.0% | 1 | 207,948 | 1.4% | 115 |
| ST. JAMES-ASSINIBOIA | 266,291 | 0.4% | 29 | 86,959 | 0.1% | 10 | 1,396,562 | 2.2% | 153 |
| SUNRISE | 117,739 | 0.3% | 24 | 156,961 | 0.4% | 32 | 357,180 | 1.0% | 73 |
| SWAN VALLEY | 106,648 | 0.7% | 57 | ****************************** | | | 195,672 | 1.3% | 104 |
| TURTLE MOUNTAIN | 122,158 | 1.3% | 100 | 1,250 | 0.0% | 1 | 106,191 | 1.2% | 87 |
| TURTLE RIVER | 65,973 | 1.0% | 81 | *************************************** | | | 58,844 | 0.9% | 72 |
| WESTERN | 59,245 | 0.6% | 41 | | | | 112,419 | 1.1% | 77 |
| WINNIPEG | 1,540,096 | 0.6% | 50 | 64,500 | 0.0% | 2 | 7,047,863 | 2.8% | 229 |
| WPG. TECHNICAL COLLEGE | | | | | | | | | |
| PROVINCE | 7,212,999 | 0.5% | 40 | 909,989 | 0.1% | 5 | 25,286,061 | 1.9% | 141 |
| PINE FALLS | | | | 31,781 | 2.5% | 208 | 34,578 | 2.7% | 226 |
| WHITESHELL | 32,325 | 1.4% | 118 | | | | 35,064 | 1.5% | 128 |

⁽¹⁾ Does not include generalized enrichment activities undertaken by school divisions.

| | FUNCTION | 200: I | EXCEP | ΓΙΟΝΑL (CON | T'D) | | | | |
|------------------------|-----------------|--------|--------|--------------|---|----------------------|------------|--------------|------------|
| | SPECIA | L NEEL | S | STUDENTS W | /ITH SP | ECIAL | OTHER F | RESOUR | CE |
| | CLA | SSES | | NEEDS IN REG | ULAR (| CLASSES | SER' | VICES | |
| | | | PER | | | PER | | | PER |
| DIVISION / DISTRICT | AMOUNT | % | PUPIL | AMOUNT | % | PUPIL | AMOUNT | % | PUPIL |
| BEAUTIFUL PLAINS | 504,913 | 4.5% | 13,287 | 415,365 | 3.7% | 256 | 171,646 | 1.5% | 106 |
| BORDER LAND | | | | 844,198 | 4.6% | 359 | 803,243 | 4.4% | 342 |
| BRANDON | 1,878,685 | 4.0% | 9,940 | 1,991,665 | 4.3% | 273 | 1,985,565 | 4.3% | 272 |
| D.S.F.M. | 478,335 | 1.2% | 8,177 | 1,732,120 | 4.4% | 405 | 1,450,054 | 3.7% | 339 |
| EVERGREEN | | | | 543,642 | 4.3% | 322 | 560,962 | 4.5% | 333 |
| FLIN FLON | 135,790 | 1.3% | 22,632 | 398,623 | 3.7% | 283 | 257,448 | 2.4% | 183 |
| FORT LA BOSSE | | | , | 383,500 | 3.1% | 244 | 710,516 | 5.8% | 452 |
| FRONTIER | 63,233 | 0.1% | 15,808 | 4,610,061 | 6.4% | 778 | 3,688,525 | 5.1% | 622 |
| GARDEN VALLEY | 807,355 | 4.6% | 11,838 | 631,283 | 3.6% | 216 | 554,989 | 3.1% | 190 |
| HANOVER | 120,980 | 0.4% | 24,196 | 1,420,168 | 4.2% | 232 | 1,061,692 | 3.2% | 173 |
| INTERLAKE | 387,614 | 1.7% | 19,381 | 652,648 | 2.8% | 197 | 1,428,720 | 6.1% | 432 |
| KELSEY | 521,857 | 4.1% | 12,425 | 646,536 | 5.1% | 383 | 508,411 | 4.0% | 301 |
| LAKESHORE | 321,637 | 7.1 /0 | 12,120 | 743,408 | 6.9% | 542 | 345,810 | 3.2% | 252 |
| LORD SELKIRK | 555,951 | 1.7% | 19,855 | 1,768,695 | 5.3% | 384 | 1,146,036 | 3.4% | 249 |
| LOUIS RIEL | 3,477,080 | 3.4% | 20,946 | 4,324,233 | 4.2% | 290 | 5,005,835 | 4.8% | 336 |
| MOUNTAIN VIEW | 196,573 | 0.8% | 8,547 | 1,426,288 | 5.5% | 426 | 857,684 | 3.3% | 256 |
| MYSTERY LAKE | 1,177,237 | 4.6% | 19,953 | 1,014,033 | 3.9% | 306 | 1,010,348 | 3.9% | 304 |
| PARK WEST | 1,177,237 | 4.070 | 17,733 | 716,814 | 4.5% | 335 | 515,490 | 3.2% | 241 |
| PEMBINA TRAILS | 1,428,626 | 1.5% | 31,607 | 6,141,903 | 6.3% | 470 | 3,825,669 | 3.2% | 293 |
| PINE CREEK | 1,720,020 | 1.5/0 | 31,007 | 401,466 | 4.2% | 313 | 410,319 | 4.3% | 320 |
| PORTAGE LA PRAIRIE | 874,478 | 3.6% | 8,531 | 1,160,880 | 4.2% | 345 | 898,944 | 4.5% 3.7% | 267 |
| PRAIRIE ROSE | 6/4,4/6 | 5.0% | 10.03 | 759,188 | 000000000000000000000000000000000000000 | 323 | 668,097 | 3.7% | 284 |
| PRAIRIE SPIRIT | | | | 964,253 | 4.2% | 323 | 1,039,744 | | 417 |
| | 105 602 | 1.20/ | 20.275 | | 4.4% | 88888888888888888888 | | 4.8% | |
| RED RIVER VALLEY | 195,602 | 1.2% | 20,375 | 522,753 | 3.2% | 236 | 686,340 | 4.2% | 310 |
| RIVER EAST TRANSCONA | 4,964,725 | 4.1% | 24,457 | 4,624,058 | 3.8% | 260 | 6,035,250 | 4.9% | 339 212 |
| ROLLING RIVER | | | | 690,671 | 4.3% | 325 | 451,144 | 2.8% | |
| SEINE RIVER | 1 420 045 | | 21.000 | 1,688,630 | 7.2% | 500 | 722,698 | 3.1% | 214 |
| SEVEN OAKS | 1,439,245 | 2.3% | 31,288 | 4,495,106 | 7.3% | 527 | 1,305,317 | 2.1% | 153 |
| SOUTHWEST HORIZON | 2 4 7 4 604 | | | 748,576 | 5.1% | 414 | 485,551 | 3.3% | 268 |
| ST. JAMES-ASSINIBOIA | 2,176,691 | 3.5% | 19,212 | 2,234,284 | 3.6% | 245 | 1,225,980 | 2.0% | 134 |
| SUNRISE | 285,989 | 0.8% | 16,823 | 2,070,606 | 5.5% | 421 | 1,775,982 | 4.7% | 361 |
| SWAN VALLEY | | | | 1,043,697 | 7.2% | 555 | 399,114 | 2.7% | 212 |
| TURTLE MOUNTAIN | | | | 315,666 | 3.5% | 259 | 707,440 | 7.8% | 580 |
| TURTLE RIVER | | | | 361,538 | 5.5% | 442 | 269,632 | 4.1% | 329 |
| WESTERN | 97,791 | 1.0% | 10,866 | 455,099 | 4.6% | 312 | 390,285 | 3.9% | 268 |
| WINNIPEG | 13,730,348 | 5.5% | 12,205 | 11,624,741 | 4.6% | 377 | 14,620,655 | 5.8% | 474 |
| WPG. TECHNICAL COLLEGE | | | | 175,698 | 3.2% | 285 | | | |
| PROVINCE | 35,499,098 | 2.6% | 14,933 | 64,742,093 | 4.8% | 361 | 57,981,135 | 4.3% | 324 |
| PINE FALLS | | | | 2,477 | 0.2% | 16 | 28,381 | 2.2% | 185 |
| WHITESHELL | | | | 115,653 | 4.9% | | 41,540 | 1.7% | 152 |

| | FUNCTION 300: ADULT LEARNING CENTRES | | | | | | | | | | |
|--------------------------------|--------------------------------------|-------|-------------------|---------------------------|--|--|--|--|--|--|--|
| | ADMINISTRAT | | INSTRUCTI | ON | | | | | | | |
| DIVISION / DISTRICT | AMOUNT | % | AMOUNT | % | | | | | | | |
| BEAUTIFUL PLAINS | | | | | | | | | | | |
| BORDER LAND | 96,176 | 0.5% | 376,964 | 2.1% | | | | | | | |
| BRANDON | | | | | | | | | | | |
| D.S.F.M. | | | | | | | | | | | |
| EVERGREEN | | | 95,533 | 0.8% | | | | | | | |
| FLIN FLON FORT LA BOSSE | | | 1,691 | 0.0% | | | | | | | |
| FRONTIER | | | 1,279,274 | 1.8% | | | | | | | |
| GARDEN VALLEY | | | | | | | | | | | |
| HANOVER | | | | ************************* | | | | | | | |
| INTERLAKE | | | | | | | | | | | |
| KELSEY | 111,428 | 0.9% | 304,567 | 2.4% | | | | | | | |
| LAKESHORE LORD SELKIRK | 6,570 56,667 | 0.1% | 94,545 207,155 | 0.9% | | | | | | | |
| LOUIS RIEL | 30,007 | 0.2% | 207,133 | 0.69 | | | | | | | |
| MOUNTAIN VIEW | 4,900 | 0.0% | 65,100 | 0.39 | | | | | | | |
| MYSTERY LAKE | , , , , , , | | , | | | | | | | | |
| PARK WEST | | | | | | | | | | | |
| PEMBINA TRAILS | | | | | | | | | | | |
| PINE CREEK | | | | | | | | | | | |
| PORTAGE LA PRAIRIE | 100,271 | 0.4% | 108,767 | 0.49 | | | | | | | |
| PRAIRIE ROSE PRAIRIE SPIRIT | 97,054 | 0.5% | 149,210 | 0.89 | | | | | | | |
| RED RIVER VALLEY | 193,767 | 1.2% | | | | | | | | | |
| RIVER EAST TRANSCONA | 156,208 | 0.1% | 614,214 | 0.59 | | | | | | | |
| ROLLING RIVER | 9,440 | 0.1% | 120,212 | 0.89 | | | | | | | |
| SEINE RIVER | 96,880 | 0.4% | 174,935 | 0.79 | | | | | | | |
| SEVEN OAKS | 34,108 | 0.1% | | ******************* | | | | | | | |
| SOUTHWEST HORIZON | | | 25,216 | 0.29 | | | | | | | |
| ST. JAMES-ASSINIBOIA | 201.977 | 9.0% | 922 626 | , | | | | | | | |
| SUNRISE SWAN VALLEY | 301,866 | 0.8% | 832,626 | 2.29 | | | | | | | |
| TURTLE MOUNTAIN | 24,850 | 0.3% | 169,884 | 1.99 | | | | | | | |
| TURTLE RIVER | | V.270 | ********* | 1/ | | | | | | | |
| WESTERN | 38,464 | 0.4% | 220,802 | 2.29 | | | | | | | |
| WINNIPEG | 111,714 | 0.0% | 282,245 | 0.19 | | | | | | | |
| WPG. TECHNICAL COLLEGE | 49,842 | 0.9% | | | | | | | | | |
| PROVINCE | 1,490,205 | 0.1% | 5,122,940 | 0.4% | | | | | | | |
| PINE FALLS | | | | | | | | | | | |
| WHITESHELL | | | | | | | | | | | |

| | FUNCTIO | N 400: (| COMMUNIT | Y EDU | CATION AND | SERVIO | CES | |
|------------------------|----------------|----------|-------------|---|--------------|-------------------|-------------|-------|
| | CONTINU | ING | ENGLISH A | AS A | COMMUNITY SE | RVICES | | |
| | EDUCAT | ION | SECOND LANG | GUAGE | & RECREAT | ION | PRE-KINDERG | ARTEN |
| DIVISION / DISTRICT | AMOUNT | % | AMOUNT | % | AMOUNT | % | AMOUNT | % |
| BEAUTIFUL PLAINS | | | | | | | 5,075 | 0.0% |
| BORDER LAND | | | | | | | | |
| BRANDON | | | | | 39,936 | 0.1% | 20,050 | 0.0% |
| D.S.F.M. | | | | *************************************** | | | 153,070 | 0.4% |
| EVERGREEN | 164,663 | 1.3% | | | | | 5,464 | 0.0% |
| FLIN FLON | | | | | | | 5,000 | 0.0% |
| FORT LA BOSSE | | | | | | | 50,735 | 0.4% |
| FRONTIER | 12,098 | 0.0% | | *************************************** | | | 616,314 | 0.9% |
| GARDEN VALLEY | | | | | | | | |
| HANOVER | 22,743 | 0.1% | | | | | 89,086 | 0.3% |
| INTERLAKE | 73,853 | 0.3% | | | | | 8,862 | 0.0% |
| KELSEY | | | | | 27,614 | 0.2% | 5,988 | 0.0% |
| LAKESHORE | 83,542 | 0.8% | | | 4,253 | 0.0% | 6,123 | 0.1% |
| LORD SELKIRK | 174,962 | 0.5% | | | 120,065 | 0.4% | 13,427 | 0.0% |
| LOUIS RIEL | 221,139 | 0.2% | 6,799 | 0.0% | 114,465 | 0.1% | 138,447 | 0.1% |
| MOUNTAIN VIEW | • | | | | | • | 49,432 | 0.2% |
| MYSTERY LAKE | | | | | 636 | 0.0% | 7,699 | 0.0% |
| PARK WEST | | | | | | | 23,560 | 0.1% |
| PEMBINA TRAILS | | | | | 108,648 | 0.1% | 17,211 | 0.0% |
| PINE CREEK | | | | | | ***************** | 5,006 | 0.1% |
| PORTAGE LA PRAIRIE | | | | | | | 7,768 | 0.0% |
| PRAIRIE ROSE | | | | | | | 33,181 | 0.2% |
| PRAIRIE SPIRIT | | | | | | | 10,843 | 0.1% |
| RED RIVER VALLEY | | | | | | ***************** | 5,667 | 0.0% |
| RIVER EAST TRANSCONA | 376,711 | 0.3% | 16,183 | 0.0% | 142,744 | 0.1% | | |
| ROLLING RIVER | | | | | | | 5,975 | 0.0% |
| SEINE RIVER | | | | | | | 8,798 | 0.0% |
| SEVEN OAKS | 62,770 | 0.1% | | | 85,734 | 0.1% | 445,042 | 0.7% |
| SOUTHWEST HORIZON | | | | | , | | 25,099 | 0.2% |
| ST. JAMES-ASSINIBOIA | 410,161 | 0.7% | | | 34,711 | 0.1% | 44,624 | 0.1% |
| SUNRISE | Í | | | | í | | 85,229 | 0.2% |
| SWAN VALLEY | 9,728 | 0.1% | | | | | 67,996 | 0.5% |
| TURTLE MOUNTAIN | Í | | | | | | 8,362 | 0.1% |
| TURTLE RIVER | | | | | | | 7,074 | 0.1% |
| WESTERN | | | | | | | 8,595 | 0.1% |
| WINNIPEG | | | 1,676,113 | 0.7% | 198,576 | 0.1% | 2,927,150 | 1.2% |
| WPG. TECHNICAL COLLEGE | 302,018 | 5.4% | | | ĺ | | , i | |
| PROVINCE | 1,914,388 | 0.1% | • | 0.1% | 877,382 | 0.1% | 4,911,953 | 0.4% |
| PINE FALLS | | | | | 491 | 0.0% | | |
| WHITESHELL | 908 | 0.0% | | | 471 | 0.070 | | |
| | ı / // | ı Y.Y.Y | | | | | | |

| | FUNCTION | 500: D | IVISION | NAL ADMIN | ISTRA | TION | | | |
|------------------------|-------------------|--------|--------------|--|-------|--------------|---------------------------------|------|---------------------|
| | BOARD OF TRUSTEES | | | INSTRUCTIONAL MGMT. AND ADMINISTRATION | | | BUSINESS AND ADMIN. SERVICES | | |
| DIVISION / DISTRICT | AMOUNT | % | PER PUPIL | AMOUNT | % | PER PUPIL | AMOUNT | % | PER PUPIL |
| BEAUTIFUL PLAINS | 96,188 | 0.9% | 59 | 103,342 | 0.9% | 64 | 227,098 | 2.0% | 140 |
| BORDER LAND | 144,403 | | 59 61 | 103,342 | | 44 | | | 140 197 |
| BRANDON | 221,084 | 0.8% | 30 | 545,748 | 0.6% | 75 | 462,230 856,301 | 2.5% | 197 |
| D.S.F.M. | | 0.5% | | | 1.2% | | | 1.8% | 8888888888888888888 |
| D.S.F.M. EVERGREEN | 545,508 | 1.4% | 127 | 426,868 | 1.1% | 100 | 527,380 | 1.3% | 123 |
| | 110,232 | 0.9% | 65 47 | 99,466 | 0.8% | 59 | 258,229 | 2.1% | 153 |
| FLIN FLON | 65,774 | 0.6% | 47 | 146,463 | 1.4% | 104 | 265,162 | 2.5% | 188 |
| FORT LA BOSSE | 137,104 | 1.1% | 87 | 101,376 | 0.8% | 65 | 191,663 | 1.6% | 122 |
| FRONTIER | 687,784 | 1.0% | 116 | 1,447,494 | 2.0% | 244 | 1,653,894 | 2.3% | 279 |
| GARDEN VALLEY | 124,695 | 0.7% | 43 | 181,966 | 1.0% | 62 | 313,187 | 1.8% | 107 |
| HANOVER | 171,317 | 0.5% | 28 | 268,388 | 0.8% | 44 | 524,310 | 1.6% | 86 |
| INTERLAKE | 134,856 | 0.6% | 41 | 281,695 | 1.2% | 85 | 312,742 | 1.3% | 95 |
| KELSEY | 69,915 | 0.5% | 41 | 52,207 | 0.4% | 31 | 335,339 | 2.6% | 198 |
| LAKESHORE | 69,478 | 0.6% | 51 | 97,693 | 0.9% | 71 | 181,880 | 1.7% | 133 |
| LORD SELKIRK | 168,370 | 0.5% | 37 | 228,162 | 0.7% | 49 | 496,573 | 1.5% | 108 |
| LOUIS RIEL | 400,701 | 0.4% | 27 | 873,907 | 0.8% | 59 | 1,961,406 | 1.9% | 132 |
| MOUNTAIN VIEW | 185,244 | 0.7% | 55 | 307,080 | 1.2% | 92 | 563,927 | 2.2% | 168 |
| MYSTERY LAKE | 135,891 | 0.5% | 41 | 144,511 | 0.6% | 44 | 583,843 | 2.3% | 176 |
| PARK WEST | 189,814 | 1.2% | 89 | 239,824 | 1.5% | 112 | 290,374 | 1.8% | 136 |
| PEMBINA TRAILS | 418,630 | 0.4% | 32 | 1,495,663 | 1.5% | 114 | 1,587,129 | 1.6% | 121 |
| PINE CREEK | 91,299 | 0.9% | 71 | 175,901 | 1.8% | 137 | 174,521 | 1.8% | 136 |
| PORTAGE LA PRAIRIE | 138,477 | 0.6% | 41 | 210,992 | 0.9% | 63 | 391,470 | 1.6% | 116 |
| PRAIRIE ROSE | 172,388 | 0.9% | 73 | 112,533 | 0.6% | 48 | 361,120 | 2.0% | 154 |
| PRAIRIE SPIRIT | 189,135 | 0.9% | 76 | 595,720 | 2.7% | 239 | 319,971 | 1.5% | 128 |
| RED RIVER VALLEY | 166,103 | 1.0% | 75 | 250,892 | 1.5% | 113 | 327,472 | 2.0% | 148 |
| RIVER EAST TRANSCONA | 365,504 | 0.3% | 21 | 1,331,870 | 1.1% | 75 | 1,640,582 | 1.3% | 92 |
| ROLLING RIVER | 121,626 | 0.8% | 57 | 145,082 | 0.9% | 68 | 310,573 | 2.0% | 146 |
| SEINE RIVER | 179,913 | 0.8% | 53 | 232,422 | 1.0% | 69 | 482,244 | 2.1% | 143 |
| SEVEN OAKS | 221,009 | 0.4% | 26 | 639,272 | 1.0% | 75 | 947,418 | 1.5% | 111 |
| SOUTHWEST HORIZON | 205,625 | 1.4% | 114 | 168,856 | 1.2% | 93 | 452,268 | 3.1% | 250 |
| ST. JAMES-ASSINIBOIA | 346,319 | 0.6% | 38 | 812,834 | 1.3% | 89 | 984,398 | 1.6% | 108 |
| SUNRISE | 316,417 | 0.8% | 64 | 383,738 | 1.0% | 78 | 738,076 | 2.0% | 150 |
| SWAN VALLEY | 114,625 | 0.8% | 61 | 120,616 | | 64 | 271,744 | | 145 |
| TURTLE MOUNTAIN | 101,872 | 1.1% | 84 | 108,053 | 1.2% | 89 | 240,582 | 2.6% | 197 |
| TURTLE RIVER | 70,476 | 1.1% | 86 | 29,792 | 0.5% | 36 | 165,694 | 2.5% | 202 |
| WESTERN | 77,254 | 0.8% | 53 | 97,296 | 1.0% | 67 | 169,273 | 1.7% | 116 |
| WINNIPEG | 783,957 | 0.3% | 25 | 1,284,462 | 0.5% | 42 | 4,150,284 | 1.7% | 135 |
| WPG. TECHNICAL COLLEGE | 5,509 | 0.1% | | 45,769 | 0.8% | | 312,163 | 5.6% | 506 |
| PROVINCE | 7,744,497 | 0.6% | 43 | 13,892,221 | 1.0% | 78 | 24,032,521 | 1.8% | 134 |
| PINE FALLS | 3,320 | 0.3% | 22 | 20,817 | 1.6% | 136 | 18,873 | 1.5% | 123 |
| WHITESHELL | 38,096 | 1.6% | 140 | 52,073 | 2.2% | 191 | 63,968 | 2.7% | 234 |

| | FUNCTION 500: (CONT'D) | | | | | | |
|--------------------------|---------------------------------|------|--------------|--|--|--|--|
| | MANAGEMENT INFORMATION SERVICES | | | | | | |
| | | | | | | | |
| DIVISION / DISTRICT | AMOUNT | % | PER PUPIL | | | | |
| BEAUTIFUL PLAINS | 9,670 | 0.1% | 6 | | | | |
| BORDER LAND | 5,287 | 0.0% | 2 | | | | |
| BRANDON | 73,379 | 0.2% | 10 | | | | |
| D.S.F.M. | 15,699 | 0.0% | 4 | | | | |
| EVERGREEN | | | | | | | |
| FLIN FLON | 15,820 | 0.1% | 11 | | | | |
| FORT LA BOSSE | 33,489 | 0.3% | 21 | | | | |
| FRONTIER | 124,126 | 0.2% | 21 | | | | |
| GARDEN VALLEY | 14,476 | 0.1% | 5 | | | | |
| HANOVER | 19,142 | 0.1% | 3 | | | | |
| INTERLAKE | 6,785 | 0.0% | 2 | | | | |
| KELSEY | | | | | | | |
| LAKESHORE | 270 | 0.0% | 0 | | | | |
| LORD SELKIRK | 10,726 | 0.0% | 2 | | | | |
| LOUIS RIEL | 171,428 | 0.2% | 12 | | | | |
| MOUNTAIN VIEW | 77,389 | 0.3% | 23 | | | | |
| MYSTERY LAKE | | | | | | | |
| PARK WEST | 8,938 | 0.1% | 4 | | | | |
| PEMBINA TRAILS | 533,073 | 0.5% | 41 | | | | |
| PINE CREEK | 17,508 | 0.2% | 14 | | | | |
| PORTAGE LA PRAIRIE | 8,561 | 0.0% | 3 | | | | |
| PRAIRIE ROSE | 23,027 | 0.1% | 10 | | | | |
| PRAIRIE SPIRIT | 7,628 | 0.0% | 3 | | | | |
| RED RIVER VALLEY | 16,667 | 0.1% | 8 | | | | |
| RIVER EAST TRANSCONA | 274,008 | 0.2% | 15 | | | | |
| ROLLING RIVER | | | | | | | |
| SEINE RIVER | 79,363 | 0.3% | 23 | | | | |
| SEVEN OAKS | 117,290 | 0.2% | 14 | | | | |
| SOUTHWEST HORIZON | 14,453 | 0.1% | 8 | | | | |
| ST. JAMES-ASSINIBOIA | 142,472 | 0.2% | 16 | | | | |
| SUNRISE | 141,541 | 0.4% | 29 | | | | |
| SWAN VALLEY | 17,175 | 0.1% | 9 | | | | |
| TURTLE MOUNTAIN | | | | | | | |
| TURTLE RIVER | 5,538 | 0.1% | 7 | | | | |
| WESTERN | 18,368 | 0.2% | 13 | | | | |
| WINNIPEG | 998,791 | 0.4% | 32 | | | | |
| WPG. TECHNICAL COLLEGE | 211,933 | 3.8% | 344 | | | | |
| PROVINCE | 3,214,020 | 0.2% | 18 | | | | |
| PINE FALLS WHITESHELL | 5,950 | 0.2% | 22 | | | | |

| | FUNCTIO | N 600: | INSTR | UCTIONAL | . & PU | JPIL SU | PPORT SER | VICE | S |
|------------------------|-----------------------|--------|-------|------------|-----------------|---------|---|------|-------|
| | CURRICULUI AND DEV | | | | RARY / CENTI | | PROFESSI STAFF DEV | | |
| | | | PER | | | PER | | | PER |
| DIVISION / DISTRICT | AMOUNT | % | PUPIL | AMOUNT | % | PUPIL | AMOUNT | % | PUPIL |
| BEAUTIFUL PLAINS | | | | 153,652 | 1.4% | 95 | 67,056 | 0.6% | 41 |
| BORDER LAND | | | | 241,650 | 1.3% | 103 | 80,459 | 0.4% | 34 |
| BRANDON | 117,551 | 0.3% | 16 | 830,821 | 1.8% | 114 | 459,888 | 1.0% | 63 |
| D.S.F.M. | 782,447 | 2.0% | 183 | 1,060,578 | 2.7% | 248 | 176,943 | 0.4% | 41 |
| EVERGREEN | 132,277 | 1.1% | 78 | 149,387 | 1.2% | 89 | 63,624 | 0.5% | 38 |
| FLIN FLON | 17,027 | 0.2% | 12 | 155,947 | 1.4% | 111 | 67,297 | 0.6% | 48 |
| FORT LA BOSSE | 66,720 | 0.5% | 42 | 163,485 | 1.3% | 104 | 59,213 | 0.5% | 38 |
| FRONTIER | 995,993 | 1.4% | 168 | 1,205,082 | 1.7% | 203 | 389,355 | 0.5% | 66 |
| GARDEN VALLEY | | | | 272,019 | 1.5% | 93 | 96,530 | 0.5% | 33 |
| HANOVER | 49,439 | 0.1% | 8 | 495,584 | 1.5% | 81 | 141,438 | 0.4% | 23 |
| INTERLAKE | | | | 383,951 | 1.7% | 116 | 265,280 | 1.1% | 80 |
| KELSEY | 229,807 | 1.8% | 136 | 217,668 | 1.7% | 129 | 72,816 | 0.6% | 43 |
| LAKESHORE | | | | 153,704 | 1.4% | 112 | 80,404 | 0.8% | 59 |
| LORD SELKIRK | 234,525 | 0.7% | 51 | 463,997 | 1.4% | 101 | 167,147 | 0.5% | 36 |
| LOUIS RIEL | 518,969 | 0.5% | 35 | 2,315,047 | 2.2% | 155 | 1,811,587 | 1.8% | 122 |
| MOUNTAIN VIEW | 39,425 | 0.2% | 12 | 373,432 | 1.4% | 111 | 127,890 | 0.5% | 38 |
| MYSTERY LAKE | 186,009 | 0.7% | 56 | 668,687 | 2.6% | 202 | 132,972 | 0.5% | 40 |
| PARK WEST | 86,266 | 0.5% | 40 | 195,998 | 1.2% | 92 | 79,802 | 0.5% | 37 |
| PEMBINA TRAILS | 379,886 | 0.4% | 29 | 2,565,641 | 2.6% | 196 | 875,222 | 0.9% | 67 |
| PINE CREEK | | | | 227,955 | 2.4% | 178 | 86,625 | 0.9% | 68 |
| PORTAGE LA PRAIRIE | 41,322 | 0.2% | 12 | 404,226 | 1.7% | 120 | 121,457 | 0.5% | 36 |
| PRAIRIE ROSE | 19,039 | 0.1% | 8 | 227,409 | 1.3% | 97 | 106,226 | 0.6% | 45 |
| PRAIRIE SPIRIT | 52,842 | 0.2% | 21 | 280,727 | 1.3% | 113 | 111,394 | 0.5% | 45 |
| RED RIVER VALLEY | | | | 201,777 | 1.2% | 91 | 93,235 | 0.6% | 42 |
| RIVER EAST TRANSCONA | 903,205 | 0.7% | 51 | 3,377,544 | 2.8% | 190 | 1,013,354 | 0.8% | 57 |
| ROLLING RIVER | 46,682 | 0.3% | 22 | 209,335 | 1.3% | 99 | 92,825 | 0.6% | 44 |
| SEINE RIVER | 52,449 | 0.2% | 16 | 316,567 | 1.4% | 94 | 206,435 | 0.9% | 61 |
| SEVEN OAKS | 138,578 | 0.2% | 16 | 1,085,068 | 1.8% | 127 | 458,038 | 0.7% | 54 |
| SOUTHWEST HORIZON | 6,868 | 0.0% | 4 | 172,823 | 1.2% | 96 | 74,346 | 0.5% | 41 |
| ST. JAMES-ASSINIBOIA | 381,004 | 0.6% | 42 | 825,658 | 1.3% | 91 | 660,887 | 1.1% | 72 |
| SUNRISE | 243,988 | 0.6% | 50 | 400,386 | 1.1% | 81 | 134,771 | 0.4% | 27 |
| SWAN VALLEY | 50,102 | 0.3% | 27 | 229,112 | 1.6% | 122 | 77,737 | 0.5% | 41 |
| TURTLE MOUNTAIN | 8,907 | 0.1% | 7 | 131,228 | 1.4% | | 63,027 | 0.7% | 52 |
| TURTLE RIVER | | | | 77,786 | 1.2% | 95 | 28,057 | 0.4% | 34 |
| WESTERN | 19,748 | 0.2% | 14 | 168,473 | 1.7% | | 62,931 | 0.6% | 43 |
| WINNIPEG | 467,658 | 0.2% | 15 | 3,576,201 | 1.4% | 116 | 2,169,457 | 0.9% | 70 |
| WPG. TECHNICAL COLLEGE | 70,643 | 1.3% | 115 | 43,978 | 0.8% | 71 | 100,095 | 1.8% | 162 |
| PROVINCE | 6,339,376 | 0.5% | 35 | 24,022,583 | 1.8% | 134 | 10,875,820 | 0.8% | 61 |
| PINE FALLS | | | | 11,965 | 0.9% | 78 | 368 | 0.0% | 2 |
| WHITESHELL | 10.806 | 0.5% | 40 | | | | 100000000000000000000000000000000000000 | | 30 |
| WHITESHELL | 10,806 | 0.5% | 40 | 21,163 | 0.9% | 78 | 8,208 | 0.3% | |

| | FUNCTION 600: INSTRUCTIONAL & PUPIL SUPPORT SERVICES (CONT'D) | | | | | | | NT'D) | |
|------------------------|---|--------|-------|----------|--------|-------|---|--------|-------|
| | COUNSEL | LING A | ND | HEALTH | SERVIO | CES | | | |
| | GUID | ANCE | | AND ATT | TENDAN | ICE | FOOD S | ERVICE | S |
| | | | PER | | | PER | | | PER |
| DIVISION / DISTRICT | AMOUNT | % | PUPIL | AMOUNT | % | PUPIL | AMOUNT | % | PUPIL |
| BEAUTIFUL PLAINS | 138,300 | 1.2% | 85 | | | | | | |
| BORDER LAND | 188,761 | 1.0% | 80 | | | | 33,221 | 0.2% | 14 |
| BRANDON | 1,191,810 | 2.6% | 163 | 15,491 | 0.0% | 2 | 12,786 | 0.0% | 2 |
| D.S.F.M. | 747,370 | 1.9% | 175 | | | | | | |
| EVERGREEN | 178,077 | 1.4% | 106 | | | | | | |
| FLIN FLON | 166,755 | 1.5% | 118 | | | | 18,840 | 0.2% | 13 |
| FORT LA BOSSE | 117,993 | 1.0% | 75 | | | | | | |
| FRONTIER | 461,660 | 0.6% | 78 | 88,749 | 0.1% | 15 | 650,961 | 0.9% | 110 |
| GARDEN VALLEY | 259,801 | 1.5% | 89 | | | | | | |
| HANOVER | 386,298 | 1.2% | 63 | 33,559 | 0.1% | 5 | 121,153 | 0.4% | 20 |
| INTERLAKE | 371,439 | 1.6% | 112 | | | | | | |
| KELSEY | 273,038 | 2.1% | 162 | 16,131 | 0.1% | 10 | *************************************** | | |
| LAKESHORE | 197,029 | 1.8% | 144 | | | | | | |
| LORD SELKIRK | 384,737 | 1.2% | 83 | | | | | | |
| LOUIS RIEL | 2,093,803 | 2.0% | 141 | 36,928 | 0.0% | 2 | | | |
| MOUNTAIN VIEW | 490,077 | 1.9% | 146 | 20,308 | 0.1% | 6 | 152,621 | 0.6% | 46 |
| MYSTERY LAKE | 501,503 | 2.0% | 151 | 2,610 | 0.0% | 1 | | | |
| PARK WEST | 174,670 | 1.1% | 82 | | | | | | |
| PEMBINA TRAILS | 1,987,613 | 2.0% | 152 | | | | 162,172 | 0.2% | 12 |
| PINE CREEK | 73,510 | 0.8% | 57 | 3,006 | 0.0% | 2 | | | |
| PORTAGE LA PRAIRIE | 481,123 | 2.0% | 143 | 52,341 | 0.2% | 16 | | | |
| PRAIRIE ROSE | 223,001 | 1.2% | 95 | 2,167 | 0.0% | 1 | | | |
| PRAIRIE SPIRIT | 166,227 | 0.8% | 67 | | | | | | |
| RED RIVER VALLEY | 273,290 | 1.7% | 124 | | | | | | |
| RIVER EAST TRANSCONA | 2,017,589 | 1.6% | 113 | 38,075 | 0.0% | 2 | 269,994 | 0.2% | 15 |
| ROLLING RIVER | 221,536 | 1.4% | 104 | 802 | 0.0% | 0 | | | |
| SEINE RIVER | 322,898 | 1.4% | 96 | | | | 626 | 0.0% | 0 |
| SEVEN OAKS | 1,271,586 | 2.1% | 149 | | | | | | |
| SOUTHWEST HORIZON | 137,989 | 0.9% | 76 | | | | | | |
| ST. JAMES-ASSINIBOIA | 580,993 | 0.9% | 64 | 35,735 | 0.1% | 4 | 18,702 | 0.0% | 2 |
| SUNRISE | 567,015 | 1.5% | 115 | | | | | | |
| SWAN VALLEY | 137,438 | 0.9% | 73 | | | | | | |
| TURTLE MOUNTAIN | 118,341 | 1.3% | 97 | | | | | | |
| TURTLE RIVER | 68,048 | 1.0% | 83 | 1,229 | 0.0% | 2 | | | |
| WESTERN | 204,816 | 2.1% | 140 | | | | 106,286 | 1.1% | 73 |
| WINNIPEG | 4,007,248 | 1.6% | 130 | 109,454 | 0.0% | 4 | 976,232 | 0.4% | 32 |
| WPG. TECHNICAL COLLEGE | 366,926 | 6.6% | 595 | | | | | | |
| PROVINCE | 21,550,308 | 1.6% | 120 | 456,585 | 0.0% | 3 | 2,523,594 | 0.2% | 14 |
| PINE FALLS | 18,828 | 1.5% | 123 | <u> </u> | | | <u> </u> | 1 | |
| WHITESHELL | 68,783 | 2.9% | | | | | | | |

| | FUNCTION 600 |): (CONT'D) | |
|------------------------------------|--------------|--------------|--------------|
| | | OTHER | |
| DIVISION / DISTRICT | AMOUNT | % | PER PUPIL |
| BEAUTIFUL PLAINS | 14,639 | 0.1% | (|
| BORDER LAND | 10,191 | 0.1% | 4 |
| BRANDON | 21,925 | 0.0% | |
| D.S.F.M. | 27,949 | 0.1% | |
| EVERGREEN | 5,913 | 0.0% | 2 |
| FLIN FLON | 58,678 | 0.5% | 42 |
| FORT LA BOSSE | 5,663 | 0.0% | 2 |
| FRONTIER | 32,034 | 0.0% | 4 |
| GARDEN VALLEY | 31,834 | 0.2% | 1 |
| HANOVER | 37,139 | 0.1% | (|
| INTERLAKE | 28,485 | 0.1% | (|
| KELSEY | 20 | 0.0% | (|
| LAKESHORE | 4,220 | 0.0% | |
| LORD SELKIRK | 70,494 | 0.2% | 15 |
| LOUIS RIEL | 65,049 | 0.1% | 2 |
| MOUNTAIN VIEW | 126,279 | 0.5% | 38 |
| MYSTERY LAKE | 25,183 | 0.1% | |
| PARK WEST | 15,204 | 0.1% | , |
| PEMBINA TRAILS | 13,204 | 0.170 | |
| PINE CREEK | 5,180 | 0.1% | |
| PORTAGE LA PRAIRIE | 54,917 | 0.2% | 10 |
| PRAIRIE ROSE | 13,281 | 0.1% | 1. |
| PRAIRIE SPIRIT | 19,298 | 0.1% | |
| RED RIVER VALLEY | 14,261 | 0.1% | (|
| RIVER EAST TRANSCONA | 79,394 | 0.1% | |
| ROLLING RIVER | 15,874 | 0.1% | |
| SEINE RIVER | 34,048 | 0.1% | 10 |
| SEVEN OAKS | 136,217 | 0.2% | 10 |
| SOUTHWEST HORIZON | 22,615 | 0.2% | 1 |
| ST. JAMES-ASSINIBOIA | 47,720 | 0.1% | |
| SUNRISE | 25,804 | | - |
| SWAN VALLEY | 4,597 | 0.1% | |
| TURTLE MOUNTAIN | 9,999 | 0.0% | |
| TURTLE MOUNTAIN TURTLE RIVER | | 0.1% | 2 |
| | 1,600 | 0.0% | |
| WESTERN | 30,160 | 0.3% | 2 |
| WINNIPEG WPG. TECHNICAL COLLEGE | 738,488 | 0.3% | 24 |
| PROVINCE | 1,834,352 | 0.1% | 1(|
| PINE FALLS | 30 | 0.0% | |
| PINE FALLS WHITESHELL | 12,976 | 0.0% 0.5% | 48 |

| ADMINISTRATION REGULAR OF TRANSPORTATION | ON |
|--|-------|
| DIVISION / DISTRICT | 0.0% |
| BEAUTIFUL PLAINS 56,009 0.5% 682,751 6.1% 1,526 BORDER LAND 56,020 0.3% 1,382,531 7.5% BRANDON 90,486 0.2% 1,101,754 2.4% D.S.F.M. 113,678 0.3% 2,834,117 7.2% 184,115 EVERGREEN 35,707 0.3% 798,257 6.4% FLIN FLON 147,595 1.4% 510 FORT LA BOSSE 47,343 0.4% 987,322 8.0% 1,241 FRONTIER 111,199 0.2% 3,003,088 4.2% 52,669 GARDEN VALLEY 62,360 0.4% 559,807 3.2% 17,502 HANOVER 82,059 0.2% 1,621,178 4.8% 2,257 INTERLAKE 115,545 0.5% 1,452,358 6.2% 10,145 KELSEY 52,486 0.4% 291,494 2.3% 1,421 LAKESHORE 42,409 0.4% 1,109,889 10.4% LORD SELKIRK 107,405 0.3% 1,520,282 4.6% 7,580 LOUIS RIEL 186,215 0.2% 1,197,879 1.2% 3,635 MOUNTAIN VIEW 122,247 0.5% 1,706,126 6.6% MYSTERY LAKE 10,48 0.0% 49,400 PARK WEST 67,195 0.4% 1,659,367 10.3% 1,058 PEMBINA TRAILS 151,069 0.2% 1,068,928 1.1% 22,674 PINC CREEK 32,259 0.3% 837,668 8.7% PORTAGE LA PRAIRIE 53,192 0.2% 686,969 2.8% 5,657 PRAIRIE ROSE 45,126 0.2% 1,397,236 7.7% | 0.0% |
| BORDER LAND 56,020 0.3% 1,382,531 7.5% BRANDON 90,486 0.2% 1,101,754 2.4% D.S.F.M. 113,678 0.3% 2,834,117 7.2% 184,115 EVERGREEN 35,707 0.3% 798,257 6.4% FLIN FLON 147,595 1.4% 510 FORT LA BOSSE 47,343 0.4% 987,322 8.0% 1,241 FRONTIER 111,199 0.2% 3,003,088 4.2% 52,669 GARDEN VALLEY 62,360 0.4% 559,807 3.2% 17,502 HANOVER 82,059 0.2% 1,621,178 4.8% 2,257 INTERLAKE 115,545 0.5% 1,452,358 6.2% 10,145 KELSEY 52,486 0.4% 291,494 2.3% 1,421 LAKESHORE 42,409 0.4% 1,109,889 10.4% LORD SELKIRK 107,405 0.3% 1,520,282 4.6% 7,580 LOUIS RIEL <td< th=""><th></th></td<> | |
| BRANDON 90,486 0.2% 1,101,754 2,4% D.S.F.M. 113,678 0.3% 2,834,117 7.2% 184,115 EVERGREEN 35,707 0.3% 798,257 6.4% FLIN FLON 147,595 1.4% 510 FORT LA BOSSE 47,343 0.4% 987,322 8.0% 1,241 FRONTIER 111,199 0.2% 3,003,088 4.2% 52,669 GARDEN VALLEY 62,360 0.4% 559,807 3.2% 17,502 HANOVER 82,059 0.2% 1,621,178 4.8% 2,257 INTERLAKE 115,545 0.5% 1,452,358 6.2% 10,145 KELSEY 52,486 0.4% 291,494 2.3% 1,421 LAKESHORE 42,409 0.4% 1,109,889 10.4% LOUIS RIEL 186,215 0.2% 1,197,879 1.2% 3,635 MOUNTAIN VIEW 122,247 0.5% 1,706,126 6.6% 49,400 PA | 0.5% |
| D.S.F.M. 113,678 0.3% 2,834,117 7.2% 184,115 EVERGREEN 35,707 0.3% 798,257 6.4% FLIN FLON 147,595 1.4% 510 FORT LA BOSSE 47,343 0.4% 987,322 8.0% 1,241 FRONTIER 111,199 0.2% 3,003,088 4.2% 52,669 GARDEN VALLEY 62,360 0.4% 559,807 3.2% 17,502 HANOVER 82,059 0.2% 1,621,178 4.8% 2,257 INTERLAKE 115,545 0.5% 1,452,358 6.2% 10,145 KELSEY 52,486 0.4% 291,494 2.3% 1,421 LAKESHORE 42,409 0.4% 1,109,889 10.4% LORD SELKIRK 107,405 0.3% 1,520,282 4.6% 7,580 LOUIS RIEL 186,215 0.2% 1,197,879 1.2% 3,635 MOUNTAIN VIEW 122,247 0.5% 1,706,126 6.6% MYSTERY LAKE 1,048 0.0% 49,400 PARK WEST 67,195 0.4% 1,659,367 10.3% 1,058 PEMBINA TRAILS 151,069 0.2% 1,068,928 1.1% 22,674 PINE CREEK 32,259 0.3% 837,668 8.7% PORTAGE LA PRAIRIE 53,192 0.2% 686,969 2.8% 5,657 PRAIRIE ROSE 45,126 0.2% 1,397,236 7.7% | 0.5% |
| EVERGREEN 35,707 0.3% 798,257 6.4% FLIN FLON 147,595 1.4% 510 FORT LA BOSSE 47,343 0.4% 987,322 8.0% 1,241 FRONTIER 111,199 0.2% 3,003,088 4.2% 52,669 GARDEN VALLEY 62,360 0.4% 559,807 3.2% 17,502 HANOVER 82,059 0.2% 1,621,178 4.8% 2,257 INTERLAKE 115,545 0.5% 1,452,358 6.2% 10,145 KELSEY 52,486 0.4% 291,494 2.3% 1,421 LAKESHORE 42,409 0.4% 1,109,889 10.4% LORD SELKIRK 107,405 0.3% 1,520,282 4.6% 7,580 LOUIS RIEL 186,215 0.2% 1,197,879 1.2% 3,635 MOUNTAIN VIEW 122,247 0.5% 1,706,126 6.6% MYSTERY LAKE 1,048 0.0% 49,400 PARK WEST 67,195 0.4% 1,659,367 10.3% 1,058 PEMBINA TRAILS | 0.5% |
| FLIN FLON FORT LA BOSSE | |
| FORT LA BOSSE 47,343 0.4% 987,322 8.0% 1,241 FRONTIER 111,199 0.2% 3,003,088 4.2% 52,669 GARDEN VALLEY 62,360 0.4% 559,807 3.2% 17,502 HANOVER 82,059 0.2% 1,621,178 4.8% 2,257 INTERLAKE 115,545 0.5% 1,452,358 6.2% 10,145 KELSEY 52,486 0.4% 291,494 2.3% 1,421 LAKESHORE 42,409 0.4% 1,109,889 10.4% LOUIS RIEL 107,405 0.3% 1,520,282 4.6% 7,580 LOUIS RIEL 186,215 0.2% 1,197,879 1.2% 3,635 MOUNTAIN VIEW 122,247 0.5% 1,706,126 6.6% MYSTERY LAKE 1,048 0.0% 49,400 PARK WEST 67,195 0.4% 1,659,367 10.3% 1,058 PEMBINA TRAILS 151,069 0.2% 1,068,928 1.1% 22,674< | |
| FRONTIER 111,199 0.2% 3,003,088 4.2% 52,669 GARDEN VALLEY 62,360 0.4% 559,807 3.2% 17,502 HANOVER 82,059 0.2% 1,621,178 4.8% 2,257 INTERLAKE 115,545 0.5% 1,452,358 6.2% 10,145 KELSEY 52,486 0.4% 291,494 2.3% 1,421 LAKESHORE 42,409 0.4% 1,109,889 10.4% LOUS SELKIRK 107,405 0.3% 1,520,282 4.6% 7,580 LOUIS RIEL 186,215 0.2% 1,197,879 1.2% 3,635 MOUNTAIN VIEW 122,247 0.5% 1,706,126 6.6% MYSTERY LAKE 1,048 0.0% 49,400 PARK WEST 67,195 0.4% 1,659,367 10.3% 1,058 PEMBINA TRAILS 151,069 0.2% 1,068,928 1.1% 22,674 PINE CREEK 32,259 0.3% 837,668 8.7% | 0.0% |
| GARDEN VALLEY 62,360 0.4% 559,807 3.2% 17,502 HANOVER 82,059 0.2% 1,621,178 4.8% 2,257 INTERLAKE 115,545 0.5% 1,452,358 6.2% 10,145 KELSEY 52,486 0.4% 291,494 2.3% 1,421 LAKESHORE 42,409 0.4% 1,109,889 10.4% LORD SELKIRK 107,405 0.3% 1,520,282 4.6% 7,580 LOUIS RIEL 186,215 0.2% 1,197,879 1.2% 3,635 MOUNTAIN VIEW 122,247 0.5% 1,706,126 6.6% MYSTERY LAKE 1,048 0.0% 49,400 PARK WEST 67,195 0.4% 1,659,367 10.3% 1,058 PEMBINA TRAILS 151,069 0.2% 1,068,928 1.1% 22,674 PINE CREEK 32,259 0.3% 837,668 8.7% PORTAGE LA PRAIRIE 53,192 0.2% 686,969 2.8% 5,657 | 0.0% |
| GARDEN VALLEY 62,360 0.4% 559,807 3.2% 17,502 HANOVER 82,059 0.2% 1,621,178 4.8% 2,257 INTERLAKE 115,545 0.5% 1,452,358 6.2% 10,145 KELSEY 52,486 0.4% 291,494 2.3% 1,421 LAKESHORE 42,409 0.4% 1,109,889 10.4% LORD SELKIRK 107,405 0.3% 1,520,282 4.6% 7,580 LOUIS RIEL 186,215 0.2% 1,197,879 1.2% 3,635 MOUNTAIN VIEW 122,247 0.5% 1,706,126 6.6% MYSTERY LAKE 1,048 0.0% 49,400 PARK WEST 67,195 0.4% 1,659,367 10.3% 1,058 PEMBINA TRAILS 151,069 0.2% 1,068,928 1.1% 22,674 PINE CREEK 32,259 0.3% 837,668 8.7% PORTAGE LA PRAIRIE 53,192 0.2% 686,969 2.8% 5,657 | 0.1% |
| HANOVER | 0.1% |
| INTERLAKE | 0.0% |
| KELSEY 52,486 0.4% 291,494 2.3% 1,421 LAKESHORE 42,409 0.4% 1,109,889 10.4% LORD SELKIRK 107,405 0.3% 1,520,282 4.6% 7,580 LOUIS RIEL 186,215 0.2% 1,197,879 1.2% 3,635 MOUNTAIN VIEW 122,247 0.5% 1,706,126 6.6% MYSTERY LAKE 1,048 0.0% 49,400 PARK WEST 67,195 0.4% 1,659,367 10.3% 1,058 PEMBINA TRAILS 151,069 0.2% 1,068,928 1.1% 22,674 PINE CREEK 32,259 0.3% 837,668 8.7% PORTAGE LA PRAIRIE 53,192 0.2% 686,969 2.8% 5,657 PRAIRIE ROSE 45,126 0.2% 1,397,236 7.7% | 0.0% |
| LAKESHORE 42,409 0.4% 1,109,889 10.4% LORD SELKIRK 107,405 0.3% 1,520,282 4.6% 7,580 LOUIS RIEL 186,215 0.2% 1,197,879 1.2% 3,635 MOUNTAIN VIEW 122,247 0.5% 1,706,126 6.6% MYSTERY LAKE 1,048 0.0% 49,400 PARK WEST 67,195 0.4% 1,659,367 10.3% 1,058 PEMBINA TRAILS 151,069 0.2% 1,068,928 1.1% 22,674 PINE CREEK 32,259 0.3% 837,668 8.7% PORTAGE LA PRAIRIE 53,192 0.2% 686,969 2.8% 5,657 PRAIRIE ROSE 45,126 0.2% 1,397,236 7.7% | 0.0% |
| LORD SELKIRK 107,405 0.3% 1,520,282 4.6% 7,580 LOUIS RIEL 186,215 0.2% 1,197,879 1.2% 3,635 MOUNTAIN VIEW 122,247 0.5% 1,706,126 6.6% MYSTERY LAKE 1,048 0.0% 49,400 PARK WEST 67,195 0.4% 1,659,367 10.3% 1,058 PEMBINA TRAILS 151,069 0.2% 1,068,928 1.1% 22,674 PINE CREEK 32,259 0.3% 837,668 8.7% PORTAGE LA PRAIRIE 53,192 0.2% 686,969 2.8% 5,657 PRAIRIE ROSE 45,126 0.2% 1,397,236 7.7% | |
| LOUIS RIEL 186,215 0.2% 1,197,879 1.2% 3,635 MOUNTAIN VIEW 122,247 0.5% 1,706,126 6.6% MYSTERY LAKE 1,048 0.0% 49,400 PARK WEST 67,195 0.4% 1,659,367 10.3% 1,058 PEMBINA TRAILS 151,069 0.2% 1,068,928 1.1% 22,674 PINE CREEK 32,259 0.3% 837,668 8.7% PORTAGE LA PRAIRIE 53,192 0.2% 686,969 2.8% 5,657 PRAIRIE ROSE 45,126 0.2% 1,397,236 7.7% | 0.0% |
| MOUNTAIN VIEW 122,247 0.5% 1,706,126 6.6% MYSTERY LAKE 1,048 0.0% 49,400 PARK WEST 67,195 0.4% 1,659,367 10.3% 1,058 PEMBINA TRAILS 151,069 0.2% 1,068,928 1.1% 22,674 PINE CREEK 32,259 0.3% 837,668 8.7% PORTAGE LA PRAIRIE 53,192 0.2% 686,969 2.8% 5,657 PRAIRIE ROSE 45,126 0.2% 1,397,236 7.7% | 0.0% |
| MYSTERY LAKE 1,048 0.0% 49,400 PARK WEST 67,195 0.4% 1,659,367 10.3% 1,058 PEMBINA TRAILS 151,069 0.2% 1,068,928 1.1% 22,674 PINE CREEK 32,259 0.3% 837,668 8.7% PORTAGE LA PRAIRIE 53,192 0.2% 686,969 2.8% 5,657 PRAIRIE ROSE 45,126 0.2% 1,397,236 7.7% | |
| PARK WEST 67,195 0.4% 1,659,367 10.3% 1,058 PEMBINA TRAILS 151,069 0.2% 1,068,928 1.1% 22,674 PINE CREEK 32,259 0.3% 837,668 8.7% PORTAGE LA PRAIRIE 53,192 0.2% 686,969 2.8% 5,657 PRAIRIE ROSE 45,126 0.2% 1,397,236 7.7% | 0.2% |
| PEMBINA TRAILS 151,069 0.2% 1,068,928 1.1% 22,674 PINE CREEK 32,259 0.3% 837,668 8.7% PORTAGE LA PRAIRIE 53,192 0.2% 686,969 2.8% 5,657 PRAIRIE ROSE 45,126 0.2% 1,397,236 7.7% | 0.0% |
| PINE CREEK 32,259 0.3% 837,668 8.7% PORTAGE LA PRAIRIE 53,192 0.2% 686,969 2.8% 5,657 PRAIRIE ROSE 45,126 0.2% 1,397,236 7.7% | 0.0% |
| PORTAGE LA PRAIRIE 53,192 0.2% 686,969 2.8% 5,657 PRAIRIE ROSE 45,126 0.2% 1,397,236 7.7% | |
| PRAIRIE ROSE 45,126 0.2% 1,397,236 7.7% | 0.0% |
| | |
| | |
| RED RIVER VALLEY 69,777 0.4% 1,456,140 8.9% 1,660 | 0.0% |
| RIVER EAST TRANSCONA 282,498 0.2% 1,792,943 1.5% 12,923 | 0.0% |
| ROLLING RIVER 40,037 0.3% 1,010,278 6.3% | |
| SEINE RIVER 82,172 0.4% 1,434,566 6.1% 6,590 | 0.0% |
| SEVEN OAKS 116,663 0.2% 1,611,729 2.6% | |
| SOUTHWEST HORIZON 44,331 0.3% 1,230,346 8.4% 5,056 | 0.0% |
| ST. JAMES-ASSINIBOIA 72,828 0.1% 895,578 1.4% 12,634 | 0.0% |
| SUNRISE 231,779 0.6% 2,680,005 7.1% 6,345 | 0.0% |
| SWAN VALLEY 57,954 0.4% 1,051,748 7.2% | M:M:Y |
| TURTLE MOUNTAIN 10,406 0.1% 742,926 8.2% | |
| TURTLE RIVER 21,978 0.3% 733,250 11.2% 2,805 | 0.0% |
| WESTERN 5,959 0.1% 321,767 3.3% 6,419 | 0.1% |
| WINNIPEG 171,292 0.1% 2,825,643 1.1% | TITI |
| WPG. TECHNICAL COLLEGE | |
| PROVINCE 2,932,266 0.2% 45,705,100 3.4% 415,822 | 0.0% |
| PINE FALLS 58,763 4.7% | |
| WHITESHELL 10,468 0.4% | |

| F | FUNCTION 700: TRANSPORTATION (CONT'D) | | | | | | | |
|-----------------|---------------------------------------|--------------------------------|---------------------------------------|------|--|--|--|--|
| | BOARDIN STUDEN | | FIELD T AND OT | | | | | |
| N / DISTRICT | AMOUNT | % | AMOUNT | % | | | | |
| FUL PLAINS | | | 61,855 | 0.69 | | | | |
| R LAND | | | 26,335 | 0.19 | | | | |
| NC | | | 39,949 | 0.19 | | | | |
| | 12,960 | 0.0% | 120,602 | 0.39 | | | | |
| REEN | | | 41,232 | 0.39 | | | | |
| ON | | | 42,752 | 0.49 | | | | |
| A BOSSE | | | 28,316 | 0.29 | | | | |
| ER | 2,183,249 | 3.0% | 401,386 | 0.69 | | | | |
| N VALLEY | | | 45,437 | 0.39 | | | | |
| ER | | | 75,667 | 0.29 | | | | |
| AKE | | | 59,872 | 0.39 | | | | |
| • | | | 30,509 | 0.29 | | | | |
| IORE | | | | | | | | |
| ELKIRK | | | 66,709 | 0.29 | | | | |
| IEL | | | 156,415 | 0.29 | | | | |
| AIN VIEW | | | 87,163 | 0.39 | | | | |
| RY LAKE | | | 46,337 | 0.29 | | | | |
| EST | 4,800 | 0.0% | 33,151 | 0.29 | | | | |
| A TRAILS | | | 124,248 | 0.19 | | | | |
| EEK | | | 37,534 | 0.49 | | | | |
| E LA PRAIRIE | | | 1,404 | 0.0 | | | | |
| ROSE | | | 46,031 | 0.39 | | | | |
| SPIRIT | | | 39,157 | 0.29 | | | | |
| ER VALLEY | | | 54,400 | 0.39 | | | | |
| AST TRANSCONA | | | 123,267 | 0.19 | | | | |
| G RIVER | | | 60,608 | 0.49 | | | | |
| IVER | | | 48,312 | 0.29 | | | | |
| DAKS | | | 142,123 | 0.29 | | | | |
| VEST HORIZON | | | 33,414 | 0.29 | | | | |
| ES-ASSINIBOIA | | ****************************** | ************************************* | | | | | |
| E | | | 62,960 | 0.29 | | | | |
| ALLEY | | | 32,772 | 0.29 | | | | |
| MOUNTAIN | | | 9,253 | 0.19 | | | | |
| RIVER | | | 29,372 | 0.49 | | | | |
| UN | | | 38,514 | 0.49 | | | | |
| EG | | | 291,230 | 0.19 | | | | |
| CHNICAL COLLEGE | | | | | | | | |
| ICE | 2,201,009 | 0.2% | 2,538,286 | 0.29 | | | | |
| | | | | 0.19 | | | | |
| LLS HELL | (33) | 0.0% | 1,400 20,907 | | | | | |

| | FUNCTION 800: OPERATIONS AND MAINTENANCE | | | | | | | | |
|------------------------|--|--------|-------------|----------|------------|------|--|--|--|
| | | | | SCHOOL B | UILDINGS | | | | |
| | ADMINIST | RATION | MAINTE | NANCE | REPA | AIRS | | | |
| DIVISION / DISTRICT | AMOUNT | % | AMOUNT | % | AMOUNT | % | | | |
| BEAUTIFUL PLAINS | 61,386 | 0.5% | 924,518 | 8.3% | 270,426 | 2.4% | | | |
| BORDER LAND | 41,729 | 0.2% | 1,667,349 | 9.1% | 76,540 | 0.4% | | | |
| BRANDON | 149,306 | 0.3% | 3,929,863 | 8.4% | 325,749 | 0.7% | | | |
| D.S.F.M. | 146,537 | 0.4% | 3,396,938 | 8.6% | 523,498 | 1.3% | | | |
| EVERGREEN | 32,696 | 0.3% | 1,212,637 | 9.7% | 71,185 | 0.6% | | | |
| FLIN FLON | 74,241 | 0.7% | 1,340,907 | 12.4% | 77,336 | 0.7% | | | |
| FORT LA BOSSE | 69,635 | 0.6% | 1,162,535 | 9.4% | 160,193 | 1.3% | | | |
| FRONTIER | 102,708 | 0.1% | 10,116,815 | 14.0% | 722,321 | 1.0% | | | |
| GARDEN VALLEY | 40,355 | 0.2% | 1,477,962 | 8.4% | 47,074 | 0.3% | | | |
| HANOVER | 89,540 | 0.3% | 3,329,501 | 10.0% | 144,736 | 0.4% | | | |
| INTERLAKE | 123,001 | 0.5% | 1,961,484 | 8.4% | 516,840 | 2.2% | | | |
| KELSEY | 51,766 | 0.4% | 1,375,150 | 10.7% | 69,944 | 0.5% | | | |
| LAKESHORE | 42,209 | 0.4% | 828,546 | 7.7% | 95,804 | 0.9% | | | |
| LORD SELKIRK | 136,642 | 0.4% | 3,191,012 | 9.6% | 129,326 | 0.4% | | | |
| LOUIS RIEL | 348,480 | 0.3% | 10,936,290 | 10.6% | 539,125 | 0.5% | | | |
| MOUNTAIN VIEW | 95,861 | 0.4% | 2,846,630 | 11.0% | 164,237 | 0.6% | | | |
| MYSTERY LAKE | 147,142 | 0.6% | 2,812,326 | 10.9% | 211,172 | 0.8% | | | |
| PARK WEST | 73,740 | 0.5% | 1,598,379 | 9.9% | 82,341 | 0.5% | | | |
| PEMBINA TRAILS | 555,547 | 0.6% | 8,492,362 | 8.7% | 854,689 | 0.9% | | | |
| PINE CREEK | 33,348 | 0.3% | 788,261 | 8.2% | 141,656 | 1.5% | | | |
| PORTAGE LA PRAIRIE | 137,091 | 0.6% | 2,583,800 | 10.6% | 145,861 | 0.6% | | | |
| PRAIRIE ROSE | 48,150 | 0.3% | 1,527,268 | 8.4% | 197,408 | 1.1% | | | |
| PRAIRIE SPIRIT | 150,999 | 0.7% | 2,006,152 | 9.3% | 145,992 | 0.7% | | | |
| RED RIVER VALLEY | 87,534 | 0.5% | 1,318,604 | 8.0% | 102,217 | 0.6% | | | |
| RIVER EAST TRANSCONA | 457,125 | 0.4% | 11,385,741 | 9.3% | 523,403 | 0.4% | | | |
| ROLLING RIVER | 40,228 | 0.3% | 1,561,037 | 9.8% | 146,382 | 0.9% | | | |
| SEINE RIVER | 80,267 | 0.3% | 2,300,763 | 9.8% | 233,282 | 1.0% | | | |
| SEVEN OAKS | 306,723 | 0.5% | 6,050,251 | 9.8% | 482,746 | 0.8% | | | |
| SOUTHWEST HORIZON | 35,865 | 0.2% | 1,246,616 | 8.5% | 313,981 | 2.1% | | | |
| ST. JAMES-ASSINIBOIA | 225,811 | 0.4% | 5,549,237 | 8.9% | 785,715 | 1.3% | | | |
| SUNRISE | 159,075 | 0.4% | 2,822,763 | 7.5% | 190,969 | 0.5% | | | |
| SWAN VALLEY | 58,685 | 0.4% | 1,399,677 | 9.6% | 77,931 | 0.5% | | | |
| TURTLE MOUNTAIN | 35,462 | 0.4% | | | 62,149 | 0.7% | | | |
| TURTLE RIVER | 18,571 | 0.3% | 646,161 | 9.9% | 55,007 | 0.8% | | | |
| WESTERN | 62,966 | 0.6% | 828,129 | 8.4% | 75,408 | 0.8% | | | |
| WINNIPEG | 838,244 | 0.3% | 22,974,264 | 9.2% | 7,670,175 | 3.1% | | | |
| WPG. TECHNICAL COLLEGE | , | | 543,348 | 9.8% | | 0.5% | | | |
| PROVINCE | 5,158,665 | 0.4% | 128,863,132 | 9.6% | 16,461,127 | 1.2% | | | |
| PINE FALLS | | | 133,082 | 10.5% | 40,778 | 3.2% | | | |
| WHITESHELL | | | 323,300 | 13.6% | | | | | |

| | FUNCTION 80 | 00: (CONT'D) | | |
|---------------------------------|---------------------|--------------|---|------------------------------|
| | | | | |
| | OTHER BUI | I | GROUN | |
| DIVISION / DISTRICT | AMOUNT | % | AMOUNT | % |
| BEAUTIFUL PLAINS | 34,175 | 0.3% | 37,334 | 0.3% |
| BORDER LAND | 250,620 | 1.4% | 38,087 | 0.2% |
| BRANDON | 163,127 | 0.4% | 83,782 | 0.2% |
| D.S.F.M. | 160,732 | 0.4% | 162,002 | 0.4% |
| EVERGREEN | 80,246 | 0.6% | 24,083 | 0.2% |
| FLIN FLON | 37,529 | 0.3% | 6,143 | 0.1% |
| FORT LA BOSSE | 49,921 | 0.4% | 34,143 | 0.3% |
| FRONTIER | 1,849,450 | 2.6% | 24,328 | 0.0% |
| GARDEN VALLEY | 15,752 | 0.1% | 16,165 | 0.1% |
| HANOVER | 69,537 | 0.2% | 102,719 | 0.3% |
| INTERLAKE | 170,491 | 0.7% | 102,510 | 0.4% |
| KELSEY | 30,862 | 0.2% | 2,969 | 0.0% |
| LAKESHORE | 41,986 | 0.4% | 1,614 | 0.0% |
| LORD SELKIRK | 127,123 | 0.4% | 84,318 | 0.3% |
| LOUIS RIEL | 220,751 | 0.2% | 171,427 | 0.2% |
| MOUNTAIN VIEW | 137,921 | 0.5% | 29,588 | 0.1% |
| MYSTERY LAKE | 147,234 | 0.6% | 73,096 | 0.3% |
| PARK WEST | 38,484 | 0.2% | 41,854 | 0.3% |
| PEMBINA TRAILS | 436,199 | 0.4% | 334,309 | 0.3% |
| PINE CREEK | 35,604 | 0.4% | 11,574 | 0.1% |
| PORTAGE LA PRAIRIE | 46,592 | 0.2% | 24,155 | 0.1% |
| PRAIRIE ROSE | 89,446 | 0.5% | 32,938 | 0.2% |
| PRAIRIE SPIRIT | 84,469 | 0.4% | 64,175 | 0.3% |
| RED RIVER VALLEY | 62,291 | 0.4% | 60,189 | 0.4% |
| RIVER EAST TRANSCONA | 292,427 | 0.2% | 209,802 | 0.2% |
| ROLLING RIVER | 53,913 | 0.3% | | 2.2 |
| SEINE RIVER | 26,541 | 0.1% | 95,742 | 0.4% |
| SEVEN OAKS | 352,436 | 0.6% | 131,347 | 0.2% |
| SOUTHWEST HORIZON | 22,004 | 0.1% | 17,787 | 0.1% |
| ST. JAMES-ASSINIBOIA SUNRISE | 390,663 | 0.6% | 192,137 | 0.3% |
| SWAN VALLEY | 95,548 90,874 | 0.3% | 79,122 | 0.2% |
| TURTLE MOUNTAIN | | 0.6% | 65,393 | 0.4% |
| TURTLE MOUNTAIN TURTLE RIVER | 40,536 | | 8,654 | 0.1% |
| WESTERN | 26,636 | 0.4% | 12,643 5,642 | 0.2% |
| WESTERN WINNIPEG | 10,978 2,438,906 | 0.1% 1.0% | 531,427 | 0.1% 0.2% |
| WPG. TECHNICAL COLLEGE | 2,438,900 | 1.0% | 20,748 | 0.2% |
| PROVINCE | 8,222,004 | 0.6% | 2,933,946 | 0.2% |
| PINE FALLS | , | | - ,,,,,,,,,,,,,,,,,,,,,,,,,,,,,,,,,,,, | |
| WHITESHELL | | | 3,627 | 0.2% |
| | | | | reconstruction of the Matter |

| | FUNCTION 9 | 00: FISCAL | | | | |
|------------------------|-------------------|------------|------------------------------|------------------|--|--|
| | DEBT SEF | RVICES | HEALTH AND EDUCATION LEVY | | | |
| DIVISION / DISTRICT | AMOUNT | % | AMOUNT | % | | |
| BEAUTIFUL PLAINS | 14,896 | 0.1% | 178,079 | 1.69 | | |
| BORDER LAND | 76,401 | 0.4% | 283,555 | 1.59 | | |
| BRANDON | 17,537 | 0.0% | 792,458 | 1.79 | | |
| D.S.F.M. | 87,938 | 0.2% | 598,503 | 1.59 | | |
| EVERGREEN | 41,227 | 0.3% | 199,463 | 1.69 | | |
| FLIN FLON | 45,768 | 0.4% | 159,530 | 1.59 | | |
| FORT LA BOSSE | 66,361 | 0.5% | 201,227 | 1.69 | | |
| FRONTIER | 130,724 | 0.2% | 1,017,631 | 1.49 | | |
| GARDEN VALLEY | 31,322 | 0.2% | 296,550 | 1.79 | | |
| HANOVER | 70,963 | 0.2% | 552,198 | 1.79 | | |
| NTERLAKE | 52,668 | 0.2% | 377,583 | 1.6 | | |
| KELSEY | 17,693 | 0.1% | 213,890 | 1.7 | | |
| LAKESHORE | 22,528 | 0.2% | 169,735 | 1.6 | | |
| LORD SELKIRK | 88,309 | 0.3% | 557,782 | 1.7 | | |
| LOUIS RIEL | 170,704 | 0.2% | 1,654,166 | 1.6 | | |
| MOUNTAIN VIEW | 64,036 | 0.2% | 371,360 | 1.4 | | |
| MYSTERY LAKE | 85,514 | 0.3% | 418,629 | 1.6 | | |
| PARK WEST | 43,636 | 0.3% | 235,343 | 1.5 | | |
| PEMBINA TRAILS | 156,993 | 0.2% | 1,624,470 | 1.7 | | |
| PINE CREEK | 3,486 | 0.0% | 153,000 | 1.6 | | |
| PORTAGE LA PRAIRIE | 14,623 | 0.1% | 422,208 | 1.7 | | |
| PRAIRIE ROSE | 37,827 | 0.2% | 273,056 | 1.5 | | |
| PRAIRIE SPIRIT | 23,555 | 0.1% | 330,135 | 1.5 | | |
| RED RIVER VALLEY | 52,365 | 0.3% | 293,938 | 1.8 | | |
| RIVER EAST TRANSCONA | 52,700 | 0.0% | 2,034,612 | 1.7 | | |
| ROLLING RIVER | 33,535 | 0.2% | 272,901 | 1.7 | | |
| SEINE RIVER | 5,804 | 0.2% | 404,364 | 1.7 | | |
| SEVEN OAKS | 90,348 | 0.1% | 1,058,204 | 1.7 | | |
| SOUTHWEST HORIZON | 40,761 | 0.1% | 237,577 | 1.6 | | |
| ST. JAMES-ASSINIBOIA | 83,492 | 0.1% | 960,619 | 1.5 | | |
| SUNRISE | 71.005 | 0.1% | 584,113 | 1.6 | | |
| SWAN VALLEY | 1,969 | 0.0% | 226,813 | 1.6 | | |
| ΓURTLE MOUNTAIN | 16,405 | 0.2% | 147,454 | 1.6 | | |
| ΓURTLE RIVER | 4,916 | 0.1% | 100,815 | 1.5 | | |
| WESTERN | 20,561 | 0.1% | 157,971 | 1.6 | | |
| WINNIPEG | 128,460 | 0.2% | 4,299,684 | 1.7 ¹ | | |
| WPG. TECHNICAL COLLEGE | 14,891 | 0.1% | 121,818 | 2.2' | | |
| PROVINCE | | | 21,981,433 | | | |
| PROVINCE PINE FALLS | 1,981,921 | 0.1% | 41,981,433 | 1.69 | | |

ANALYSIS OF TRANSPORTATION EXPENDITURES OPERATING FUND 2002/2003 ACTUAL

| | | R | | ΓRANSPORTATI OGRAM 720) | ON | | |
|------------------------|------------|--------------------|--------------|----------------------------|-----------------|---------------|-----------------|
| DIVISION / DISTRICT | AMOUNT | TRANSPORTED PUPILS | PER PUPIL | TOTAL KM. (ROUTES) | COST PER KM. | LOADED KM. | COST PER KM. |
| BEAUTIFUL PLAINS | 682,751 | 871 | 784 | 726,026 | 0.94 | 488,695 | 1.40 |
| BORDER LAND | 1,382,531 | 1,491 | 927 | 1,254,736 | 1.10 | 887,904 | 1.56 |
| BRANDON | 1,101,754 | 1,680 | 656 | 779,153 | 1.41 | 459,984 | 2.40 |
| D.S.F.M. | 2,834,117 | 2,985 | 949 | 1,977,814 | 1.43 | 1,212,844 | 2.34 |
| EVERGREEN | 798,257 | 1,140 | 700 | 687,800 | 1.16 | 497,800 | 1.60 |
| FLIN FLON | 147,595 | 58 | 2,545 | 17,328 | 8.52 | 9,196 | 16.05 |
| FORT LA BOSSE | 987,322 | 785 | 1,258 | 1,140,456 | 0.87 | 760,513 | 1.30 |
| FRONTIER | 3,003,088 | 4,831 | 622 | 1,028,893 | 2.92 | 746,715 | 4.02 |
| GARDEN VALLEY | 559,807 | 1,642 | 341 | 417,335 | 1.34 | 285,927 | 1.96 |
| HANOVER | 1,621,178 | 3,949 | 411 | 1,133,540 | 1.43 | 732,260 | 2.21 |
| INTERLAKE | 1,452,358 | 1,894 | 767 | 1,099,867 | 1.32 | 676,015 | 2.15 |
| KELSEY | 291,494 | 496 | 588 | 253,156 | 1.15 | 126,578 | 2.30 |
| LAKESHORE | 1,109,889 | 992 | 1,119 | 1,157,651 | 0.96 | 686,812 | 1.62 |
| LORD SELKIRK | 1,520,282 | 3,006 | 506 | 1,106,936 | 1.37 | 715,443 | 2.12 |
| LOUIS RIEL | 1,197,879 | 2,000 | 599 | 475,430 | 2.52 | 297,064 | 4.03 |
| MOUNTAIN VIEW | 1,706,126 | 1,634 | 1,044 | 1,335,187 | 1.28 | 1,149,310 | 1.48 |
| MYSTERY LAKE | 1,048 | N/A | 1,011 | N/A | 1.20 | N/A | 1.10 |
| PARK WEST | 1,659,367 | 1,222 | 1,358 | 1,539,755 | 1.08 | 1,026,380 | 1.62 |
| PEMBINA TRAILS | 1,068,928 | 1,492 | 716 | 377,879 | 2.83 | 240,294 | 4.45 |
| PINE CREEK | 837,668 | 840 | 997 | 968,136 | 0.87 | 595,434 | 1.41 |
| PORTAGE LA PRAIRIE | 686,969 | 991 | 693 | 704,900 | 0.97 | 425,220 | 1.62 |
| PRAIRIE ROSE | 1,397,236 | 1,448 | 965 | 1,180,736 | 1.18 | 785,688 | 1.78 |
| PRAIRIE SPIRIT | 1,870,537 | 1,475 | 1,268 | 1,782,580 | 1.05 | 1,174,580 | 1.79 |
| RED RIVER VALLEY | 1,456,140 | 1,572 | 926 | 1,332,137 | 1.09 | 861,330 | 1.69 |
| RIVER EAST TRANSCONA | 1,792,943 | 3,119 | 575 | 925,416 | 1.94 | 533,520 | 3.36 |
| ROLLING RIVER | 1,010,278 | 1,297 | 779 | 1,079,896 | 0.94 | 706,744 | 1.43 |
| SEINE RIVER | 1,434,566 | 2,009 | 714 | 1,057,160 | 1.36 | 702,240 | 2.04 |
| SEVEN OAKS | 1,611,729 | 3,048 | 529 | 487,518 | 3.31 | 363,419 | 4.43 |
| SOUTHWEST HORIZON | 1,230,346 | 1,031 | 1,193 | 1,337,272 | 0.92 | 872,250 | 1.41 |
| ST. JAMES-ASSINIBOIA | 895,578 | 2,147 | 417 | 390,758 | 2.29 | 256,435 | 3.49 |
| SUNRISE | 2,680,005 | 3,695 | 725 | 2,317,762 | 1.16 | 1,525,340 | 1.76 |
| SWAN VALLEY | 1,051,748 | 1,545 | 681 | 875,981 | 1.20 | 706,906 | 1.49 |
| TURTLE MOUNTAIN | 742,926 | 668 | 1,112 | | | | |
| TURTLE RIVER | 733,250 | 568 | 1,291 | 809,586 | 0.91 | 595,845 | 1.23 |
| WESTERN | 321,767 | 713 | 451 | 266,726 | 1.21 | 158,839 | 2.03 |
| WINNIPEG | 2,825,643 | 2,008 | 1,407 | 1,067,046 | 2.65 | 669,350 | 4.22 |
| WPG. TECHNICAL COLLEGE | 2,020,043 | 2,000 | 1,107 | 1,007,040 | 2.03 | 007,330 | 1.22 |
| PROVINCE | 45,705,100 | 60,342 | 757 | 33,894,162 | 1.35 | 22,439,414 | 2.04 |
| PINE FALLS | 58,763 | 89 | 660 | 24,778 | 2.37 | 18,620 | 3.16 |
| WHITESHELL | 10,468 | N/A | | N/A | | N/A | |

ANALYSIS OF TRANSPORTATION EXPENDITURES (CONT'D) OPERATING FUND 2002/2003 ACTUAL

| | | ON, REGULAR ANI MS 710, 720 AND 79 | |
|------------------------|------------|---------------------------------------|---|
| | | TOTAL KM. | COST |
| DIVISION / DISTRICT | AMOUNT | (LOG BOOK) | PER KM. |
| BEAUTIFUL PLAINS | 800,615 | 718,580 | 1,11 |
| BORDER LAND | 1,464,886 | 1,210,704 | 1.21 |
| BRANDON | 1,232,189 | 737,861 | 1.67 |
| D.S.F.M. | 3,068,397 | N/A | |
| EVERGREEN | 875,196 | 702,833 | 1.25 |
| FLIN FLON | 190,347 | N/A | *************************************** |
| FORT LA BOSSE | 1,062,981 | 1,088,617 | 0.98 |
| FRONTIER | 3,515,673 | 1,354,466 | 2.60 |
| GARDEN VALLEY | 667,604 | 462,679 | 1.44 |
| HANOVER | 1,778,904 | 1,366,032 | 1.30 |
| INTERLAKE | 1,627,775 | 1,088,104 | 1.50 |
| KELSEY | 374,489 | 269,199 | 1.39 |
| LAKESHORE | 1,152,298 | 1,136,523 | 1.01 |
| LORD SELKIRK | 1,694,396 | 1,116,306 | 1.52 |
| LOUIS RIEL | 1,540,509 | 547,791 | 2.81 |
| MOUNTAIN VIEW | 1,915,536 | 1,377,747 | 1.39 |
| MYSTERY LAKE | 47,385 | N/A | |
| PARK WEST | 1,759,713 | 1,562,706 | 1.13 |
| PEMBINA TRAILS | 1,344,245 | 507,164 | 2.65 |
| PINE CREEK | 907,461 | 953,690 | 0.95 |
| PORTAGE LA PRAIRIE | 741,565 | 733,500 | 1.01 |
| PRAIRIE ROSE | 1,488,393 | 1,243,240 | 1.20 |
| PRAIRIE SPIRIT | 2,004,277 | 1,797,189 | 1.12 |
| RED RIVER VALLEY | 1,580,317 | 1,315,353 | 1.20 |
| RIVER EAST TRANSCONA | 2,198,708 | 973,538 | 2.26 |
| ROLLING RIVER | 1,110,923 | 1,062,248 | 1.05 |
| SEINE RIVER | 1,565,050 | 1,063,399 | 1.47 |
| SEVEN OAKS | 1,870,515 | 654,067 | 2.86 |
| SOUTHWEST HORIZON | 1,308,091 | 1,387,272 | 0.94 |
| ST. JAMES-ASSINIBOIA | 968,406 | 476,535 | 2.03 |
| SUNRISE | 2,974,744 | 2,420,345 | 1.23 |
| SWAN VALLEY | 1,142,474 | 855,792 | 1.33 |
| TURTLE MOUNTAIN | 762,585 | 752,430 | 1.01 |
| TURTLE RIVER | 784,600 | 784,739 | 1.00 |
| WESTERN | 366,240 | 270,726 | 1.35 |
| WINNIPEG | 3,288,165 | 1,106,000 | 2.97 |
| WPG. TECHNICAL COLLEGE | | | |
| PROVINCE | 51,175,653 | 33,097,375 | 1.55 |
| PINE FALLS | 60,163 | 24,778 | 2.43 |
| WHITESHELL | 31,375 | N/A | |

ANALYSIS OF OPERATIONS AND MAINTENANCE EXPENDITURES FOR SCHOOL BUILDINGS OPERATING FUND 2002/2003 ACTUAL

| | | MAINTE | NANCE | | REPAIR REPLACE | |
|---------------------------------|--------------------|------------|-------------|-------------|-------------------|-------------|
| | | COST PER | COST PER | SQ. FT. PER | | COST PER |
| DIVISION / DISTRICT | AMOUNT | PUPIL | SQ. FT. (1) | PUPIL (2) | AMOUNT | SQ. FT. (1) |
| BEAUTIFUL PLAINS | 924,518 | 570 | 3.95 | 144 | 270,426 | 1.16 |
| BORDER LAND | 1,667,349 | 710 | 4.30 | 165 | 76,540 | 0.20 |
| BRANDON | 3,929,863 | 539 | 3.67 | 147 | 325,749 | 0.30 |
| D.S.F.M. | 3,396,938 | 794 | 4.80 | 165 | 523,498 | 0.74 |
| EVERGREEN | 1,212,637 | 719 | 4.24 | 170 | 71,185 | 0.25 |
| FLIN FLON | 1,340,907 | 952 | 5.78 | 165 | 77,336 | 0.33 |
| FORT LA BOSSE | 1,162,535 | 740 | 4.31 | 172 | 160,193 | 0.59 |
| FRONTIER | 10,116,815 | 1,706 | 8.44 | 202 | 722,321 | 0.60 |
| GARDEN VALLEY | 1,477,962 | 505 | 4.27 | 118 | 47,074 | 0.14 |
| HANOVER | 3,329,501 | 544 | 4.38 | 124 | 144,736 | 0.19 |
| INTERLAKE | 1,961,484 | 593 | 4.45 | 133 | 516,840 | 1.17 |
| KELSEY | 1,375,150 | 814 | 4.04 | 201 | 69,944 | 0.21 |
| LAKESHORE | 828,546 | 604 | 3.73 | 162 | 95,804 | 0.43 |
| LORD SELKIRK | 3,191,012 | 692 | 4.93 | 140 | 129,326 | 0.20 |
| LOUIS RIEL | 10,936,290 | 735 | 4.91 | 150 | 539,125 | 0.24 |
| MOUNTAIN VIEW | 2,846,630 | 850 | 3.17 | 268 | 164,237 | 0.18 |
| MYSTERY LAKE | 2,812,326 | 848 | 6.10 | 139 | 211,172 | 0.46 |
| PARK WEST | 1,598,379 | 746 | 4.00 | 187 | 82,341 | 0.21 |
| PEMBINA TRAILS | 8,492,362 | 649 | 5.02 | 129 | 854,689 | 0.51 |
| PINE CREEK | 788,261 | 615 | 3.77 | 163 | 141,656 | 0.68 |
| PORTAGE LA PRAIRIE | 2,583,800 | 768 | 4.13 | 186 | 145,861 | 0.23 |
| PRAIRIE ROSE | 1,527,268 | 650 | 3.83 | 170 | 197,408 | 0.50 |
| PRAIRIE SPIRIT | 2,006,152 | 805 | 3.99 | 202 | 145,992 | 0.29 |
| RED RIVER VALLEY | 1,318,604 | 596 | 3.64 | 164 | 102,217 | 0.28 |
| RIVER EAST TRANSCONA | 11,385,741 | 639 | 4.68 | 137 | 523,403 | 0.22 |
| ROLLING RIVER | 1,561,037 | 735 | 4.63 | 159 | 146,382 | 0.43 |
| SEINE RIVER | 2,300,763 | 681 | 4.32 | 158 | 233,282 | 0.44 |
| SEVEN OAKS | 6,050,251 | 710 | 5.56 | 128 | 482,746 | 0.44 |
| SOUTHWEST HORIZON | 1,246,616 | 689 | 3.87 | 178 | 313,981 | 0.98 |
| ST. JAMES-ASSINIBOIA | 5,549,237 | 609 | 3.74 | 163 | 785,715 | 0.53 |
| SUNRISE | 2,822,763 | 574 | 4.16 | 138 | 190,969 | 0.28 |
| SWAN VALLEY | 1,399,677 | 744 | 4.17 | 179 | 77,931 | 0.23 |
| TURTLE MOUNTAIN TURTLE RIVER | 729,856 | 599 780 | 3.87 | 155 | 62,149 | 0.33 |
| | 646,161 828,129 | 789 560 | 3.28 | 241 | 55,007 | 0.28 |
| WESTERN WINNIPEG | | 568 745 | 4.58 | 124 | 75,408 | 0.42 |
| WINNIPEG WPG, TECHNICAL COLLEGE | 22,974,264 | | 4.69 | 159 | 7,670,175 | 1.56 |
| | 543,348 | 881 | 4.32 | 204 | 28,309 | |
| PROVINCE | 128,863,132 | 719 | 4.65 | 155 | 16,461,127 | 0.59 |
| PINE FALLS | 133,082 | 870 | N/A | N/A | 40,778 | N/A |
| WHITESHELL | 323,300 | 1,184 | N/A | N/A | | N/A |

⁽¹⁾ Based on area (square footage) of active school buildings as at June 30, 2003. Includes rented and leased space.

⁽²⁾ Square footage (as per note above) divided by total F.T.E. enrolment (from page 7).

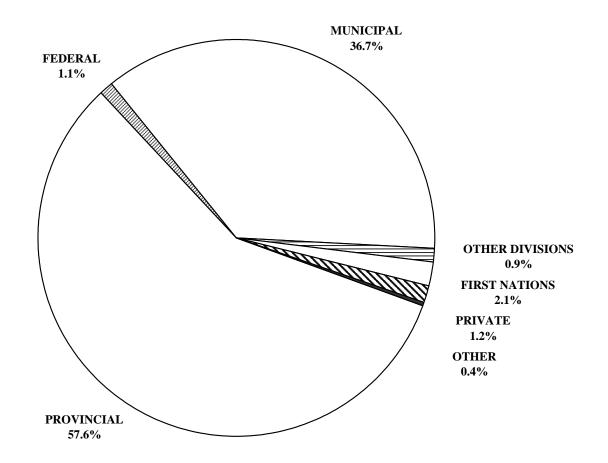
| | INFORMAT | ION TE | CHNOL | OGY EXPEN | DITURI | ES (1) | | | |
|------------------------|-----------|--------|-------------------|-----------|--------|--------|------------|--------|-------|
| | SAL | ARIES | | SER | RVICES | | EQU | IPMENT | |
| | | | PER | | | PER | | | PER |
| DIVISION / DISTRICT | AMOUNT | % | PUPIL | AMOUNT | % | PUPIL | AMOUNT | % | PUPIL |
| BEAUTIFUL PLAINS | 61,123 | 0.5% | 38 | 33,140 | 0.3% | 20 | 173,921 | 1.6% | 107 |
| BORDER LAND | 111,029 | 0.6% | 47 | 22,481 | 0.1% | 10 | 184,171 | 1.0% | 78 |
| BRANDON | 183,915 | 0.4% | 25 | 119,247 | 0.3% | 16 | 552,677 | 1.2% | 76 |
| D.S.F.M. | 152,911 | 0.4% | 36 | 111,341 | 0.3% | 26 | 530,194 | 1.3% | 124 |
| EVERGREEN | 36,951 | 0.3% | 22 | 22,600 | 0.2% | 13 | 390,620 | 3.1% | 232 |
| FLIN FLON | 82,216 | 0.8% | 58 | 28,971 | 0.3% | 21 | 148,387 | 1.4% | 105 |
| FORT LA BOSSE | 72,032 | 0.6% | 46 | 28,988 | 0.2% | 18 | 212,053 | 1.7% | 135 |
| FRONTIER | 419,235 | 0.6% | 71 | 123,031 | 0.2% | 21 | 797,945 | 1.1% | 135 |
| GARDEN VALLEY | 76,658 | 0.4% | 26 | 22,113 | 0.1% | 8 | 290,980 | 1.6% | 99 |
| HANOVER | 201,410 | 0.6% | 33 | 68,812 | 0.2% | 11 | 471,790 | 1.4% | 77 |
| INTERLAKE | 83,863 | 0.4% | 25 | 26,415 | 0.1% | 8 | 180,632 | 0.8% | 55 |
| KELSEY | 46,985 | 0.4% | 28 | 37,702 | 0.3% | 22 | 119,711 | 0.9% | 71 |
| LAKESHORE | 41,250 | 0.4% | 30 | 15,786 | 0.1% | 12 | 256,309 | 2.4% | 187 |
| LORD SELKIRK | 93,258 | 0.3% | 20 | 191,229 | 0.6% | 41 | 388,662 | 1.2% | 84 |
| LOUIS RIEL | 431,230 | 0.4% | 29 | 638,024 | 0.6% | 43 | 1,107,442 | 1.1% | 74 |
| MOUNTAIN VIEW | 47,788 | 0.2% | 14 | 45,522 | 0.2% | 14 | 333,454 | 1.3% | 100 |
| MYSTERY LAKE | 102,253 | 0.4% | 31 | 18,462 | 0.1% | 6 | 132,831 | 0.5% | 40 |
| PARK WEST | 133,239 | 0.8% | 62 | 26,798 | 0.2% | 13 | 173,393 | 1.1% | 81 |
| PEMBINA TRAILS | 745,814 | 0.8% | 57 | 965,757 | 1.0% | 74 | 1,470,018 | 1.5% | 112 |
| PINE CREEK | 43,404 | 0.5% | 34 | 17,826 | 0.2% | 14 | 161,392 | 1.7% | 126 |
| PORTAGE LA PRAIRIE | 157,386 | 0.6% | 47 | 36,870 | 0.2% | 11 | 231,469 | 0.9% | 69 |
| PRAIRIE ROSE | 104,969 | 0.6% | 45 | 75,904 | 0.4% | 32 | 209,201 | 1.2% | 89 |
| PRAIRIE SPIRIT | 101,820 | 0.5% | 41 | 31,274 | 0.1% | 13 | 251,155 | 1.2% | 101 |
| RED RIVER VALLEY | 52,516 | 0.3% | 24 | 139,942 | 0.9% | 63 | 142,334 | 0.9% | 64 |
| RIVER EAST TRANSCONA | 533,478 | 0.4% | 30 | 125,571 | 0.1% | 7 | 1,325,931 | 1.1% | 74 |
| ROLLING RIVER | 86,688 | 0.5% | 41 | 94,293 | 0.6% | 44 | 143,821 | 0.9% | 68 |
| SEINE RIVER | 75,074 | 0.3% | 22 | 56,601 | 0.2% | 17 | 257,999 | 1.1% | 76 |
| SEVEN OAKS | 152,844 | 0.2% | 18 | 219,782 | 0.4% | 26 | 480,780 | 0.8% | 56 |
| SOUTHWEST HORIZON | 162,612 | 1.1% | 90 | 45,616 | 0.3% | 25 | 248,136 | 1.7% | 137 |
| ST. JAMES-ASSINIBOIA | 364,787 | 0.6% | 40 | 89,303 | 0.1% | 10 | 680,945 | 1.1% | 75 |
| SUNRISE | 126,632 | 0.3% | 26 | 52,376 | 0.1% | 11 | 425,223 | 1.1% | 87 |
| SWAN VALLEY | 184,516 | 1.3% | 98 | 59,863 | 0.4% | 32 | 397,697 | 2.7% | 212 |
| TURTLE MOUNTAIN | 30,940 | | 25 | 10,461 | 0.1% | 9 | 35,906 | 0.4% | 29 |
| TURTLE RIVER | 33,658 | 0.5% | 41 | 35,035 | 0.5% | 43 | 64,635 | 1.0% | 79 |
| WESTERN | 105,208 | 1.1% | 72 | 12,295 | 0.1% | 8 | 182,188 | 1.8% | 125 |
| WINNIPEG | 1,724,977 | 0.7% | 56 | 490,985 | 0.2% | 16 | 4,282,881 | 1.7% | 139 |
| WPG. TECHNICAL COLLEGE | 74,676 | 1.3% | 121 | 14,582 | 0.3% | 24 | 157,725 | 2.8% | 256 |
| PROVINCE | 7,239,345 | 0.5% | 40 | 4,154,998 | 0.3% | 23 | 17,594,608 | 1.3% | 98 |
| PINE FALLS | | | ***************** | 3,147 | 0.2% | 21 | 8,873 | 0.7% | 58 |
| WHITESHELL | | | | 25,945 | 1.1% | 95 | 8,429 | 0.4% | 31 |

⁽¹⁾ Excludes information technology expenditures in Function 300 (Adult Learning Centres) and Function 400 (Community Education and Services).

| | INFORMATION TECHNOLO | OGY EXPENDI | TURES (1) |
|---------------------------|----------------------|--------------|------------|
| | тот | | |
| | | | PER |
| DIVISION / DISTRICT | AMOUNT | % | PUPIL |
| BEAUTIFUL PLAINS | 268,184 | 2.4% | 165 |
| BORDER LAND | 317,681 | 1.7% | 135 |
| BRANDON | 855,839 | 1.8% | 117 |
| D.S.F.M. | 794,446 | 2.0% | 186 |
| EVERGREEN FLIN FLON | 450,171 250,574 | 3.6% 2.4% | 267 184 |
| FORT LA BOSSE | 259,574 313,073 | 2.4% 2.5% | 184 199 |
| FRONTIER | 1,340,211 | 1.9% | 226 |
| GARDEN VALLEY | 389,751 | 2.2% | 133 |
| HANOVER | 742,012 | 2.2% | 121 |
| INTERLAKE | 290,910 | 1.3% | 88 |
| KELSEY | 204,398 | 1.6% | 121 |
| LAKESHORE | 313,345 | 2.9% | 229 |
| LORD SELKIRK | 673,149 | 2.0% | 146 |
| LOUIS RIEL | 2,176,696 | 2.1% | 146 |
| MOUNTAIN VIEW | 426,764 | 1.7% 1.0% | 127 |
| MYSTERY LAKE PARK WEST | 253,546 333,430 | 2.1% | 76 156 |
| PEMBINA TRAILS | 3,181,589 | 3.3% | 243 |
| PINE CREEK | 222,622 | 2.3% | 174 |
| PORTAGE LA PRAIRIE | 425,725 | 1.7% | 127 |
| PRAIRIE ROSE | 390,074 | 2.1% | 166 |
| PRAIRIE SPIRIT | 384,249 | 1.8% | 154 |
| RED RIVER VALLEY | 334,792 | 2.0% | 151 |
| RIVER EAST TRANSCONA | 1,984,980 | 1.6% | 111 |
| ROLLING RIVER | 324,802 | 2.0% | 153 |
| SEINE RIVER SEVEN OAKS | 389,674 853,406 | 1.7% 1.4% | 115 100 |
| SOUTHWEST HORIZON | 456,364 456,364 | 3.1% | 252 |
| ST. JAMES-ASSINIBOIA | 1,135,035 | 1.8% | 124 |
| SUNRISE | 604,231 | 1.6% | 123 |
| SWAN VALLEY | 642,076 | 4.4% | 341 |
| TURTLE MOUNTAIN | 77,307 | 0.8% | 63 |
| TURTLE RIVER | 133,328 | 2.0% | 163 |
| WESTERN | 299,691 | 3.0% | 206 |
| WINNIPEG | 6,498,843 | 2.6% | 211 |
| WPG. TECHNICAL COLLEGE | 246,983 | 4.4% | 400 |
| PROVINCE | 28,988,951 | 2.2% | 162 |
| PINE FALLS | 12,020 | 1.0% | 79 |
| WHITESHELL | 34,374 | 1.4% | 126 |

⁽¹⁾ Excludes information technology expenditures in Function 300 (Adult Learning Centres) and Function 400 (Community Education and Services).

2002/03 OPERATING FUND REVENUE BY SOURCE



SUMMARY OF OPERATING FUND REVENUE: 2002/2003 ACTUAL

| | % OF OPERATING FUND REVENUES | | | | | | | |
|------------------------|------------------------------|----------------------|-------------|------------------------------|------------------|------------------------------|-------|--|
| DIVISION / DISTRICT | GO | OVERNMENT FEDERAL | S MUNICIPAL | OTHER SCHOOL DIVISIONS | FIRST NATIONS | PRIVATE ORG.'S & INDIVIDUALS | OTHER | |
| | | FEDERAL | | | NATIONS | | • | |
| BEAUTIFUL PLAINS | 61.1% | | 36.9% | 0.5% | | 0.5% | 0.9% | |
| BORDER LAND | 63.3% | 0.4% | 32.7% | 1.2% | 1.2% | 0.7% | 0.4% | |
| BRANDON | 59.4% | 0.0% | 37.8% | 0.4% | 1.0% | 1.2% | 0.2% | |
| D.S.F.M. | 62.5% | 7.2% | 29.3% | 0.7% | | 0.2% | 0.1% | |
| EVERGREEN | 53.6% | 0.2% | 43.7% | 0.3% | 1.1% | 1.1% | 0.0% | |
| FLIN FLON | 57.6% | 1.2% | 26.8% | 2.3% | 0.5% | 11.0% | 0.7% | |
| FORT LA BOSSE | 56.3% | | 37.1% | 0.2% | 5.5% | 0.0% | 0.8% | |
| FRONTIER | 49.3% | 14.8% | 4.1% | | 28.0% | 3.6% | 0.2% | |
| GARDEN VALLEY | 67.6% | | 30.8% | 0.7% | | 0.0% | 0.9% | |
| HANOVER | 68.5% | | 29.2% | 0.9% | | 0.9% | 0.4% | |
| INTERLAKE | 63.0% | | 35.6% | 0.2% | | 0.9% | 0.3% | |
| KELSEY | 71.9% | 0.1% | 24.6% | 0.1% | 2.4% | | 0.9% | |
| LAKESHORE | 69.3% | | 25.0% | 0.8% | 3.4% | 0.4% | 1.1% | |
| LORD SELKIRK | 59.3% | 0.1% | 37.7% | 0.6% | 0.5% | 1.6% | 0.3% | |
| LOUIS RIEL | 57.8% | 0.0% | 40.2% | 0.3% | 0.0% | 1.2% | 0.6% | |
| MOUNTAIN VIEW | 62.3% | 1.7% | 32.0% | 1.4% | 1.3% | 1.0% | 0.3% | |
| MYSTERY LAKE | 67.2% | 0.1% | 30.4% | 0.4% | 1.2% | 0.1% | 0.4% | |
| PARK WEST | 58.9% | 1.6% | 34.3% | 0.1% | 4.8% | 0.2% | 0.2% | |
| PEMBINA TRAILS | 47.6% | 0.0% | 49.7% | 0.8% | 0.0% | 1.6% | 0.2% | |
| PINE CREEK | 63.7% | | 35.4% | 0.3% | | 0.3% | 0.2% | |
| PORTAGE LA PRAIRIE | 62.0% | 0.1% | 35.1% | 0.0% | 2.0% | 0.5% | 0.3% | |
| PRAIRIE ROSE | 59.8% | 0.0% | 38.9% | 0.5% | 0.0% | 0.1% | 0.7% | |
| PRAIRIE SPIRIT | 63.4% | 0.1% | 34.4% | 0.2% | 1.1% | 0.8% | 0.2% | |
| RED RIVER VALLEY | 59.5% | 0.1% | 36.9% | 2.0% | 0.0% | 0.9% | 0.5% | |
| RIVER EAST TRANSCONA | 60.4% | 0.0% | 37.5% | 0.7% | 0.0% | 1.4% | 0.1% | |
| ROLLING RIVER | 57.6% | 0.1% | 36.1% | 0.5% | 4.7% | 0.1% | 0.9% | |
| SEINE RIVER | 68.5% | 0.1% | 30.7% | 0.3% | | 0.1% | 0.3% | |
| SEVEN OAKS | 59.9% | 0.0% | 37.7% | 1.3% | 0.2% | 0.9% | 0.1% | |
| SOUTHWEST HORIZON | 57.0% | | 41.4% | 0.3% | | 0.9% | 0.4% | |
| ST. JAMES-ASSINIBOIA | 51.0% | 0.0% | 45.2% | 1.1% | 0.1% | 1.8% | 0.7% | |
| SUNRISE | 59.5% | | 37.8% | 0.5% | 1.0% | 0.6% | 0.6% | |
| SWAN VALLEY | 63.5% | 0.2% | 30.5% | 0.4% | 2.7% | 1.6% | 1.1% | |
| TURTLE MOUNTAIN | 59.9% | 0.0% | 39.3% | 0.3% | | 0.3% | 0.3% | |
| TURTLE RIVER | 68.4% | 0.4% | 29.6% | 0.6% | 0.3% | 0.5% | 0.2% | |
| WESTERN | 60.9% | 1.1% | 35.4% | 0.5% | | 1.8% | 0.2% | |
| WINNIPEG | 53.2% | 0.0% | 44.2% | 0.9% | 0.8% | 0.4% | 0.4% | |
| WPG. TECHNICAL COLLEGE | 48.6% | | | 33.5% | | 16.9% | 1.0% | |
| PROVINCE | 57.6% | 1.1% | 36.7% | 0.9% | 2.1% | 1.2% | 0.4% | |
| PINE FALLS | 14.7% | | | 12.8% | 12.6% | 57.0% | 2.9% | |
| WHITESHELL | 20.2% | | 73.3% | 5.9% | | 0.3% | 0.4% | |

PROVINCIAL GOVERNMENT

| | EDUCATION | , CITIZENSHIP | AND YOUTH | | | |
|--------------------------|--------------------|---------------|--------------------|-------------|--------------------|----------------|
| | FUNDING OF | | | OTHER | TOTAL | % OPERATING |
| | SCHOOLS | OTHER | | PROVINCIAL | PROVINCIAL | FUND |
| DIVISION / DISTRICT | PROGRAM (1) | REVENUE (2) | TOTAL | REVENUE (3) | REVENUE | REVENUE |
| BEAUTIFUL PLAINS | 6,716,288 | 176,924 | 6,893,212 | 3,162 | 6,896,374 | 61.1% |
| BORDER LAND | 10,941,298 | 760,804 | 11,702,102 | 7,073 | 11,709,175 | 63.3% |
| BRANDON | 27,305,693 | 891,758 | 28,197,451 | 5,323 | 28,202,774 | 59.4% |
| D.S.F.M. | 21,307,741 | 2,740,272 | 24,048,013 | 72,927 | 24,120,940 | 62.5% |
| EVERGREEN | 6,546,323 | 301,308 | 6,847,631 | 165,194 | 7,012,825 | 53.6% |
| FLIN FLON | 6,168,578 | 201,124 | 6,369,702 | 33,818 | 6,403,520 | 57.6% |
| FORT LA BOSSE | 6,881,844 | 246,349 | 7,128,193 | | 7,128,193 | 56.3% |
| FRONTIER | 27,283,915 | 9,319,891 | 36,603,806 | 118,813 | 36,722,619 | 49.3% |
| GARDEN VALLEY | 11,831,812 | 296,550 | 12,128,362 | 11,375 | 12,139,737 | 67.6% |
| HANOVER | 23,676,794 | 546,003 | 24,222,797 | 81,057 | 24,303,854 | 68.5% |
| INTERLAKE | 14,799,220 | 390,315 | 15,189,535 | 800 | 15,190,335 | 63.0% |
| KELSEY | 8,463,613 | 742,703 | 9,206,316 | 1,560 | 9,207,876 | 71.9% |
| LAKESHORE | 7,274,943 | 284,241 | 7,559,184 | 38,241 | 7,597,425 | 69.3% |
| LORD SELKIRK | 19,633,109 | 864,597 | 20,497,706 | 19,912 | 20,517,618 | 59.3% |
| LOUIS RIEL | 59,629,883 | 2,401,520 | 62,031,403 | 311,926 | 62,343,329 | 57.8% |
| MOUNTAIN VIEW | 15,737,499 | 587,100 | 16,324,599 | 30,183 | 16,354,782 | 62.3% |
| MYSTERY LAKE | 17,021,827 | 423,723 | 17,445,550 | | 17,445,550 | 67.2% |
| PARK WEST | 9,413,894 | 288,098 | 9,701,992 | 33,325 | 9,735,317 | 58.9% |
| PEMBINA TRAILS | 46,828,409 | 2,160,243 | 48,988,652 | 22,324 | 49,010,976 | 47.6% |
| PINE CREEK | 6,300,950 | 152,076 | 6,453,026 | 2,435 | 6,455,461 | 63.7% |
| PORTAGE LA PRAIRIE | 14,078,184 | 881,197 | 14,959,381 | 2,538 | 14,961,919 | 62.0% |
| PRAIRIE ROSE | 10,788,615 | 615,129 | 11,403,744 | 26,556 | 11,430,300 | 59.8% |
| PRAIRIE SPIRIT | 13,350,991 | 476,290 | 13,827,281 | 14,990 | 13,842,271 | 63.4% |
| RED RIVER VALLEY | 10,213,135 | 803,578 | 11,016,713 | | 11,016,713 | 59.5% |
| RIVER EAST TRANSCONA | 71,799,644 | 3,334,634 | 75,134,278 | 119,935 | 75,254,213 | 60.4% |
| ROLLING RIVER | 9,077,201 | 386,674 | 9,463,875 | 1,650 | 9,465,525 | 57.6% |
| SEINE RIVER | 16,429,984 | 646,316 | 17,076,300 | 37,384 | 17,113,684 | 68.5% |
| SEVEN OAKS | 36,386,435 | 2,735,260 | 39,121,695 | 102,734 | 39,224,429 | 59.9% |
| SOUTHWEST HORIZON | 8,102,899 | 348,696 | 8,451,595 | 100,719 | 8,552,314 | 57.0% |
| ST. JAMES-ASSINIBOIA | 31,651,741 | 1,381,688 | 33,033,429 | 10,280 | 33,043,709 | 51.0% |
| SUNRISE | 21,467,547 | 1,641,308 | 23,108,855 | 13,822 | 23,122,677 | 59.5% |
| SWAN VALLEY | 9,140,027 | 451,723 | 9,591,750 | 67,242 | 9,658,992 | 63.5% |
| TURTLE MOUNTAIN | 5,335,807 | 325,759 | 5,661,566 | 390 | 5,661,956 | 59.9% |
| TURTLE RIVER | 4,695,921 | 97,725 | 4,793,646 | | 4,793,646 | 68.4% |
| WESTERN | 5,843,484 | 397,537 | 6,241,021 | 10,948 | 6,251,969 | 60.9% |
| WINNIPEG | 127,182,710 | 8,753,957 | 135,936,667 | 1,822,548 | 137,759,215 | 53.2% |
| WPG. TECHNICAL COLLEGE | 725,484 | 3,897,328 | 4,622,812 | | 4,622,812 | 48.6% |
| PROVINCE | 750,033,442 | 50,950,398 | 800,983,841 | 3,291,184 | 804,275,024 | 57.6% |
| PINE FALLS WHITESHELL | 198,360 455,231 | | 198,360 486,217 | 1,031 | 198,360 487,248 | 14.7% 20.2% |

⁽¹⁾ See appendix for more detail.

 ⁽²⁾ Includes other miscellaneous support (Institutional Programs, Adult Learning Centres, General Support Grant, etc.).
 (3) Includes revenue from other provincial government departments.

| | FEDERA GOVERNM | | MUNICIP GOVERNM | | | OTHER SCHOOL DIVISIONS | | ONS |
|--------------------------|-------------------|-------|--------------------|-------|--------------------|---------------------------|------------|-------|
| DIVISION / DISTRICT | REVENUE | % | REVENUE | % | REVENUE | % | REVENUE | % |
| BEAUTIFUL PLAINS | | | 4,168,908 | 36.9% | 57,165 | 0.5% | | |
| BORDER LAND | 83,213 | 0.4% | 6,049,189 | 32.7% | 222,385 | 1.2% | 225,966 | 1.2% |
| BRANDON | 14,640 | 0.0% | 17,931,500 | 37.8% | 189,345 | 0.4% | 484,201 | 1.0% |
| D.S.F.M. | 2,793,034 | 7.2% | 11,302,268 | 29.3% | 258,167 | 0.7% | | |
| EVERGREEN | 25,495 | 0.2% | 5,719,557 | 43.7% | 37,108 | 0.3% | 150,563 | 1.1% |
| FLIN FLON | 129,795 | 1.2% | 2,983,511 | 26.8% | 251,632 | 2.3% | 54,493 | 0.5% |
| FORT LA BOSSE | | | 4,697,682 | 37.1% | 28,724 | 0.2% | 695,548 | 5.5% |
| FRONTIER | 10,984,342 | 14.8% | 3,039,178 | 4.1% | | | 20,860,692 | 28.0% |
| GARDEN VALLEY | | | 5,532,000 | 30.8% | 125,924 | 0.7% | -,, | |
| HANOVER | | | 10,341,776 | 29.2% | 321,691 | 0.9% | | |
| INTERLAKE | | | 8,590,000 | 35.6% | 36,841 | 0.2% | | |
| KELSEY | 17,525 | 0.1% | 3,144,647 | 24.6% | 14,567 | 0.1% | 313,086 | 2.4% |
| LAKESHORE | , | | 2,738,117 | 25.0% | 91,574 | 0.8% | 374,257 | 3.4% |
| LORD SELKIRK | 21,545 | 0.1% | 13,027,223 | 37.7% | 208,323 | 0.6% | 187.630 | 0.5% |
| LOUIS RIEL | 20,253 | 0.0% | 43,363,277 | 40.2% | 362,448 | 0.3% | 2,485 | 0.0% |
| MOUNTAIN VIEW | 451,532 | 1.7% | 8,412,964 | 32.0% | 360,697 | 1.4% | 331,289 | 1.3% |
| MYSTERY LAKE | 37,218 | 0.1% | 7,893,320 | 30.4% | 114,770 | 0.4% | 315,643 | 1.2% |
| PARK WEST | 257,882 | 1.6% | 5,666,568 | 34.3% | 14,751 | 0.1% | 793.528 | 4.8% |
| PEMBINA TRAILS | 4,650 | 0.0% | 51,173,815 | 49.7% | 823,247 | 0.8% | 46,720 | 0.0% |
| PINE CREEK | NªMT Y | 7.74 | 3,589,089 | 35.4% | 33,844 | 0.3% | | MININ |
| PORTAGE LA PRAIRIE | 17,299 | 0.1% | 8,480,400 | 35.1% | 10,972 | 0.0% | 494,341 | 2.0% |
| PRAIRIE ROSE | 1,273 | 0.0% | 7,430,978 | 38.9% | 92,674 | 0.5% | 3,900 | 0.0% |
| PRAIRIE SPIRIT | 15,529 | 0.1% | 7,508,403 | 34.4% | 36,020 | 0.2% | 231,238 | 1.1% |
| RED RIVER VALLEY | 18,448 | 0.1% | 6,830,710 | 36.9% | 378,314 | 2.0% | 5,951 | 0.0% |
| RIVER EAST TRANSCONA | 22,840 | 0.0% | 46,692,075 | 37.5% | 823,010 | 0.7% | 35,352 | 0.0% |
| ROLLING RIVER | 15,840 | 0.1% | 5,939,641 | 36.1% | 78,044 | 0.5% | 776,088 | 4.7% |
| SEINE RIVER | 14,075 | 0.1% | 7,671,514 | 30.7% | 70,801 | 0.3% | | |
| SEVEN OAKS | 15,494 | 0.0% | 24,690,787 | 37.7% | 855,885 | 1.3% | 116,018 | 0.2% |
| SOUTHWEST HORIZON | , | | 6,207,581 | 41.4% | 46,144 | 0.3% | , | |
| ST. JAMES-ASSINIBOIA | 9,040 | 0.0% | 29,300,000 | 45.2% | 742,015 | 1.1% | 77,118 | 0.1% |
| SUNRISE | | | 14,690,707 | 37.8% | 208,612 | 0.5% | 384,134 | 1.0% |
| SWAN VALLEY | 24,343 | 0.2% | 4,639,004 | 30.5% | 65,416 | 0.4% | 411,051 | 2.7% |
| TURTLE MOUNTAIN | 797 | 0.0% | 3,713,514 | 39.3% | 28,622 | 0.3% | , | |
| TURTLE RIVER | 29,410 | 0.4% | 2,075,405 | 29.6% | 40,740 | 0.6% | 23,369 | 0.3% |
| WESTERN | 117,713 | 1.1% | 3,636,947 | 35.4% | 49,615 | 0.5% | _==,=== | 5.270 |
| WINNIPEG | 10,325 | 0.0% | 114,485,583 | 44.2% | 2,420,389 | 0.9% | 2,147,900 | 0.8% |
| WPG. TECHNICAL COLLEGE | 10,020 | 3.070 | 1,100,000 | ,3 | 3,181,405 | 33.5% | _,,,, | 3.070 |
| PROVINCE | 15,153,550 | 1.1% | 513,357,838 | 36.7% | 12,681,881 | 0.9% | 29,542,561 | 2.1% |
| PINE FALLS WHITESHELL | | | 1,769,646 | 73.3% | 172,705 141,360 | 12.8% 5.9% | 170,047 | 12.6% |

| | PRIVAT ORGANIZAT & INDIVIDU | IONS | ОТНЕ | R | TOTAI NON-PROVII REVENU | NCIAL | TOTAL OPERATING FUND |
|------------------------|-----------------------------|-------|-----------|------|-------------------------------|-------|----------------------|
| DIVISION / DISTRICT | REVENUE | % | REVENUE | % | REVENUE | % | REVENUE |
| BEAUTIFUL PLAINS | 61,437 | 0.5% | 105,023 | 0.9% | 4,392,533 | 38.9% | 11,288,907 |
| BORDER LAND | 127,194 | 0.7% | 82,142 | 0.4% | 6,790,089 | 36.7% | 18,499,264 |
| BRANDON | 575,531 | 1.2% | 84,518 | 0.2% | 19,279,735 | 40.6% | 47,482,509 |
| D.S.F.M. | 70,517 | 0.2% | 35,344 | 0.1% | 14,459,330 | 37.5% | 38,580,270 |
| EVERGREEN | 145,619 | 1.1% | 4,535 | 0.0% | 6,082,877 | 46.4% | 13,095,702 |
| FLIN FLON | 1,217,856 | 11.0% | 77,063 | 0.7% | 4,714,350 | 42.4% | 11,117,870 |
| FORT LA BOSSE | 2,765 | 0.0% | 99,722 | 0.8% | 5,524,441 | 43.7% | 12,652,634 |
| FRONTIER | 2,651,601 | 3.6% | 174,704 | 0.2% | 37,710,516 | 50.7% | 74,433,135 |
| GARDEN VALLEY | 3,987 | 0.0% | 166,145 | 0.9% | 5,828,056 | 32.4% | 17,967,793 |
| HANOVER | 333,335 | 0.9% | 154,798 | 0.4% | 11,151,600 | 31.5% | 35,455,454 |
| INTERLAKE | 212,363 | 0.9% | 74,755 | 0.3% | 8,913,959 | 37.0% | 24,104,294 |
| KELSEY | | | 109,488 | 0.9% | 3,599,313 | 28.1% | 12,807,189 |
| LAKESHORE | 41,999 | 0.4% | 115,219 | 1.1% | 3,361,166 | 30.7% | 10,958,591 |
| LORD SELKIRK | 549,985 | 1.6% | 86,551 | 0.3% | 14,081,257 | 40.7% | 34,598,875 |
| LOUIS RIEL | 1,260,793 | 1.2% | 596,219 | 0.6% | 45,605,475 | 42.2% | 107,948,804 |
| MOUNTAIN VIEW | 251,441 | 1.0% | 91,402 | 0.3% | 9,899,325 | 37.7% | 26,254,107 |
| MYSTERY LAKE | 37,184 | 0.1% | 107,068 | 0.4% | 8,505,203 | 32.8% | 25,950,753 |
| PARK WEST | 32,889 | 0.2% | 29,880 | 0.2% | 6,795,498 | 41.1% | 16,530,815 |
| PEMBINA TRAILS | 1,664,015 | 1.6% | 158,731 | 0.2% | 53,871,178 | 52.4% | 102,882,154 |
| PINE CREEK | 33,137 | 0.3% | 18,527 | 0.2% | 3,674,597 | 36.3% | 10,130,058 |
| PORTAGE LA PRAIRIE | 116,606 | 0.5% | 63,111 | 0.3% | 9,182,729 | 38.0% | 24,144,648 |
| PRAIRIE ROSE | 11,534 | 0.1% | 130,860 | 0.7% | 7,671,219 | 40.2% | 19,101,519 |
| PRAIRIE SPIRIT | 166,133 | 0.8% | 48,427 | 0.2% | 8,005,750 | 36.6% | 21,848,021 |
| RED RIVER VALLEY | 160,353 | 0.9% | 97,656 | 0.5% | 7,491,432 | 40.5% | 18,508,145 |
| RIVER EAST TRANSCONA | 1,708,578 | 1.4% | 130,680 | 0.1% | 49,412,535 | 39.6% | 124,666,748 |
| ROLLING RIVER | 9,864 | 0.1% | 155,461 | 0.9% | 6,974,938 | 42.4% | 16,440,463 |
| SEINE RIVER | 37,155 | 0.1% | 85,390 | 0.3% | 7,878,935 | 31.5% | 24,992,619 |
| SEVEN OAKS | 574,780 | 0.9% | 50,938 | 0.1% | 26,303,902 | 40.1% | 65,528,331 |
| SOUTHWEST HORIZON | 135,208 | 0.9% | 63,895 | 0.4% | 6,452,828 | 43.0% | 15,005,142 |
| ST. JAMES-ASSINIBOIA | 1,199,122 | 1.8% | 450,631 | 0.7% | 31,777,926 | 49.0% | 64,821,635 |
| SUNRISE | 237,767 | 0.6% | 241,194 | 0.6% | 15,762,414 | 40.5% | 38,885,091 |
| SWAN VALLEY | 245,778 | 1.6% | 169,923 | 1.1% | 5,555,515 | 36.5% | 15,214,507 |
| TURTLE MOUNTAIN | 24,196 | 0.3% | 29,191 | 0.3% | 3,796,320 | 40.1% | 9,458,276 |
| TURTLE RIVER | 33,884 | 0.5% | 15,259 | 0.2% | 2,218,067 | 31.6% | 7,011,713 |
| WESTERN | 184,238 | 1.8% | 23,251 | 0.2% | 4,011,764 | 39.1% | 10,263,733 |
| WINNIPEG | 1,097,679 | 0.4% | 1,098,097 | 0.4% | 121,259,973 | 46.8% | 259,019,188 |
| WPG. TECHNICAL COLLEGE | 1,610,139 | 16.9% | 90,599 | | | 51.4% | 9,504,955 |
| PROVINCE | 16,826,662 | 1.2% | 5,316,397 | 0.4% | 592,878,888 | 42.4% | 1,397,153,912 |
| PINE FALLS | 770,723 | 57.0% | 39,736 | 2.9% | 1,153,211 | 85.3% | 1,351,571 |
| WHITESHELL | 6,417 | 0.3% | 8,698 | 0.4% | 1,926,121 | 79.8% | 2,413,369 |

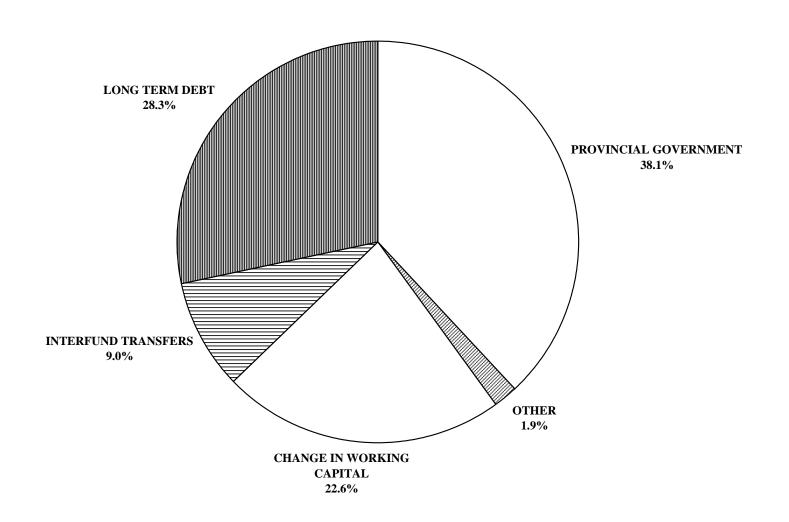
OPERATING FUND - ACCUMULATED SURPLUS/(DEFICIT) FOR THE YEAR ENDED JUNE 30, 2003

| | ACCUMULATED SURDY US/ | % OF 2002/2003 |
|---------------------------------------|---|-------------------------------|
| DIVISION / DISTRICT | ACCUMULATED SURPLUS/ (DEFICIT) AT YEAR END (1) | OPERATING EXPENDITURES (2) |
| BEAUTIFUL PLAINS | 711,273 | 6.4% |
| BORDER LAND | 290.264 | 1.6% |
| BRANDON | 2,505,529 | 5.4% |
| D.S.F.M. | 1,846,903 | 4.7% |
| EVERGREEN | 865,818 | 6.9% |
| FLIN FLON | 367,213 | 3.4% |
| FORT LA BOSSE | 824,937 | 6.7% |
| FRONTIER | 3,096,052 | 4.1% |
| GARDEN VALLEY | 630,343 | 3.5% |
| HANOVER | 2,781,712 | 8.3% |
| INTERLAKE | 923,472 | 3.9% |
| KELSEY | 488,968 | 3.8% |
| LAKESHORE | 645,103 | 6.0% |
| LORD SELKIRK | 1,787,201 | 5.3% |
| LOUIS RIEL | 5,477,862 | 5.2% |
| MOUNTAIN VIEW | 1,205,666 | 4.7% |
| MYSTERY LAKE | 136,407 | 0.5% |
| PARK WEST | 2,012,969 | 12.5% |
| PEMBINA TRAILS | 1,576,985 | 1.6% |
| PINE CREEK | 934,955 | 9.7% |
| PORTAGE LA PRAIRIE | 1,062,850 | 4.3% |
| PRAIRIE ROSE | 1,868,496 | 10.2% |
| PRAIRIE SPIRIT | 2,340,438 | 10.7% |
| RED RIVER VALLEY RIVER EAST TRANSCONA | 316,780 2,987,911 | 1.9% 2.4% |
| ROLLING RIVER | 2,987,911 882.278 | 2.4% 5.5% |
| SEINE RIVER | 2.858,306 | 3.3% 11.9% |
| SEVEN OAKS | 2,685,612 | 4.2% |
| SOUTHWEST HORIZON | 1.504,759 | 10.2% |
| ST. JAMES-ASSINIBOIA | 1,384,671 | 2.2% |
| SUNRISE | 795.058 | 2.1% |
| SWAN VALLEY | 1,634,519 | 11.1% |
| TURTLE MOUNTAIN | 565,009 | 6.2% |
| TURTLE RIVER | 555,720 | 8.4% |
| WESTERN | 693,878 | 7.0% |
| WINNIPEG | 18,393,402 | 7.3% |
| WPG. TECHNICAL COLLEGE | N/A | N/A |
| PROVINCE | 69,639,319 | 5.1% |
| PINE FALLS | 119,793 | 8.9% |
| WHITESHELL | 392,676 | 16.5% |

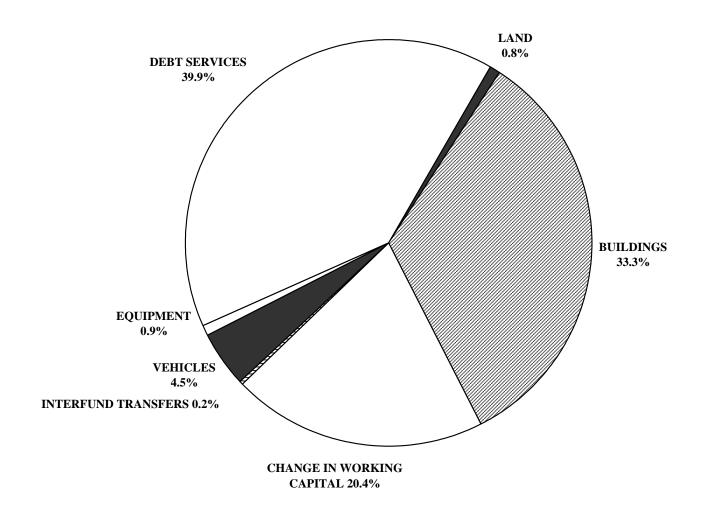
⁽¹⁾ School divisions/districts may have set aside some or all of their surpluses for specific purposes. For further information, please refer to the school divisions' financial statements.

⁽²⁾ Operating expenditures include transfers to other school divisions, organizations and individuals but not net transfers to capital. These are the amounts reported as Total Expenses on page 3.

2002/03 CAPITAL FUND FINANCES ACQUIRED



2002/03 CAPITAL FUND FINANCES APPLIED



FINANCES ACQUIRED AND APPLIED CAPITAL FUND 2002/2003 ACTUAL

| | FINANCES ACQU | IRED | | | | |
|--------------------------|--------------------------|----------------------------|-------------------|-----------|---------------------------------|-------------|
| DIVISION / DISTRICT | PROVINCIAL GOVERNMENT | INTERFUND TRANSFERS (1) | LONG TERM DEBT | OTHER | CHANGE IN WORKING CAPITAL | TOTAL |
| BEAUTIFUL PLAINS | 976,056 | 177,000 | 1,174,700 | 5,299 | 225,606 | 2,558,661 |
| BORDER LAND | 700,292 | 224,900 | 2,209,102 | 358,672 | 297,919 | 3,790,885 |
| BRANDON | 2,497,208 | 392,736 | 1,734,700 | 24,052 | 2,299,978 | 6,948,674 |
| D.S.F.M. | 2,976,286 | 332,004 | 955,500 | 299,625 | 1,847,032 | 6,410,447 |
| EVERGREEN | 671,026 | 345,097 | 4,417,400 | Ź | | 5,433,523 |
| FLIN FLON | 203,933 | 14,936 | | 1,879 | 57,429 | 278,177 |
| FORT LA BOSSE | 1,160,211 | 254,713 | 89,000 | 1,623 | 364,575 | 1,870,122 |
| FRONTIER | 1,464,082 | | 1,828,864 | 388,786 | 4,048,546 | 7,730,278 |
| GARDEN VALLEY | 1,615,518 | 128,816 | 993,900 | 3,000 | 228,908 | 2,970,142 |
| HANOVER | 2,833,511 | 616,808 | 3,338,400 | 1,000 | 731,203 | 7,520,922 |
| INTERLAKE | 840,171 | 1,157,666 | 501,000 | 109,830 | 738,151 | 3,346,818 |
| KELSEY | 344,838 | 36,811 | 76,900 | | 216,926 | 675,475 |
| LAKESHORE | 409,781 | 210,994 | Ź | 5,605 | 147,444 | 773,824 |
| LORD SELKIRK | 1,217,058 | 573,913 | 1,417,700 | 5,839 | 600,830 | 3,815,340 |
| LOUIS RIEL | 4,587,374 | 283,852 | 1,487,116 | 34,600 | 2,943,744 | 9,336,686 |
| MOUNTAIN VIEW | 1,172,097 | 424,589 | 833,981 | (34,940) | 1,122,721 | 3,518,448 |
| MYSTERY LAKE | 1,042,875 | 78,233 | ĺ | | 983,879 | 2,104,987 |
| PARK WEST | 1,184,531 | 209,643 | 377,000 | | 864,048 | 2,635,222 |
| PEMBINA TRAILS | 3,876,304 | 1,279,708 | 1,754,100 | | 179,196 | 7,089,308 |
| PINE CREEK | 374,817 | 399,307 | 372,000 | 7,183 | 502,500 | 1,655,807 |
| PORTAGE LA PRAIRIE | 978,304 | 223,089 | 83,100 | 9,188 | 165,765 | 1,459,446 |
| PRAIRIE ROSE | 1,067,840 | 392,190 | 86,000 | | 48,799 | 1,594,829 |
| PRAIRIE SPIRIT | 1,356,626 | 365,629 | 400,900 | | 114,589 | 2,237,744 |
| RED RIVER VALLEY | 1,263,999 | 118,359 | 411,400 | 276,973 | 392,649 | 2,463,380 |
| RIVER EAST TRANSCONA | 4,586,135 | 1,566,133 | 2,914,100 | 41,748 | 3,922,571 | 13,030,687 |
| ROLLING RIVER | 1,012,138 | 253,578 | 946,700 | | 363,167 | 2,575,583 |
| SEINE RIVER | 1,964,389 | 571,443 | 304,400 | 48,008 | 197,435 | 3,085,675 |
| SEVEN OAKS | 2,766,669 | 767,594 | 1,603,900 | 254,509 | 2,379,355 | 7,772,027 |
| SOUTHWEST HORIZON | 662,288 | 162,258 | 1,153,300 | 2,683 | 456,818 | 2,437,347 |
| ST. JAMES-ASSINIBOIA | 1,267,828 | 287,791 | 751,700 | 603,348 | 1,351,614 | 4,262,281 |
| SUNRISE | 1,656,885 | 720,017 | 5,825,885 | 38,108 | 3,258,990 | 11,499,885 |
| SWAN VALLEY | 331,616 | 499,880 | 147,700 | 3,594 | 270,821 | 1,253,611 |
| TURTLE MOUNTAIN | 471,912 | | 25,000 | | 169,688 | 933,870 |
| TURTLE RIVER | 368,350 | 316,921 | | 2,457 | 159,334 | 847,062 |
| WESTERN | 751,565 | 151,701 | 25,000 | 10,712 | 80,778 | 1,019,756 |
| WINNIPEG | 11,596,589 | 973,718 | 8,528,700 | 635,427 | 5,658,852 | 27,393,286 |
| WPG. TECHNICAL COLLEGE | 729,361 | | | ,, | - ,, = | 791,930 |
| PROVINCE | 62,980,463 | 14,839,303 | 46,769,148 | 3,141,371 | 37,391,860 | 165,122,145 |
| PINE FALLS WHITESHELL | | 70,000 | | 3,733 | 309,913 | 383,646 |

⁽¹⁾ Includes transfers to bus reserves.

FINANCES ACQUIRED AND APPLIED CAPITAL FUND 2002/2003 ACTUAL

| DIVISION / DISTRICT BEAUTIFUL PLAINS BORDER LAND BRANDON D.S.F.M. EVERGREEN FLIN FLON | LAND | CAPITAL EX BUILDINGS | PENDITURES | | DEBT |
|---|-----------|----------------------|------------|-----------|------------|
| BEAUTIFUL PLAINS BORDER LAND BRANDON D.S.F.M. EVERGREEN FLIN FLON | LAND | BUILDINGS | | | DERT |
| BEAUTIFUL PLAINS BORDER LAND BRANDON D.S.F.M. EVERGREEN FLIN FLON | LAND | BUILDINGS | norms | | ULUI |
| BORDER LAND BRANDON D.S.F.M. EVERGREEN FLIN FLON | | | EQUIPMENT | VEHICLES | SERVICES |
| BRANDON D.S.F.M. EVERGREEN FLIN FLON | | 1,338,800 | | 171,811 | 976,039 |
| D.S.F.M. EVERGREEN FLIN FLON | | 1,725,022 | 32,501 | 429,365 | 715,054 |
| EVERGREEN FLIN FLON | | 1,840,010 | , | 292,942 | 2,550,627 |
| FLIN FLON | 28,622 | 1,139,174 | 140,091 | | 3,163,341 |
| | | 3,358,554 | 62,112 | 74,714 | 887,550 |
| *************************************** | | 6,262 | | | 203,933 |
| FORT LA BOSSE | | 97,095 | | 249,019 | 1,160,120 |
| FRONTIER | | 2,209,827 | | 370,516 | 1,464,082 |
| GARDEN VALLEY | | 904,252 | 28,816 | 85,601 | 1,615,518 |
| HANOVER | 112,245 | 3,340,489 | 62,668 | 471,954 | 2,828,905 |
| INTERLAKE | 12,750 | 1,429,180 | | 340,285 | 840,171 |
| KELSEY | | 152,435 | | 36,731 | 344,671 |
| LAKESHORE | | 85,456 | | 247,228 | 405,804 |
| LORD SELKIRK | | 1,869,812 | | 522,212 | 1,215,332 |
| LOUIS RIEL | | 1,838,592 | 185,236 | 1,330 | 4,624,136 |
| MOUNTAIN VIEW | | 1,876,251 | 8,514 | 289,219 | 1,181,281 |
| MYSTERY LAKE | | 725,249 | | | 1,119,153 |
| PARK WEST | | 749,726 | | | 1,212,700 |
| PEMBINA TRAILS | | 2,192,142 | 31,164 | 168,209 | 3,876,246 |
| PINE CREEK | | 555,840 | | 159,048 | 545,142 |
| PORTAGE LA PRAIRIE | | 102,370 | | 222,793 | 978,106 |
| PRAIRIE ROSE | | 53,823 | | 278,688 | 1,102,609 |
| PRAIRIE SPIRIT | | 316,050 | | 328,143 | 1,358,529 |
| RED RIVER VALLEY | | 286,226 | | | 1,561,967 |
| RIVER EAST TRANSCONA | 145,157 | 4,269,464 | 121,311 | 427,561 | 5,612,941 |
| ROLLING RIVER | | 988,292 | | 87,383 | 1,011,953 |
| SEINE RIVER | | 447,625 | 4,269 | 325,980 | 2,169,743 |
| SEVEN OAKS | 401,319 | 2,030,983 | 50,227 | 273,671 | 2,950,678 |
| SOUTHWEST HORIZON | | 1,255,069 | 153,850 | 238,579 | 661,299 |
| ST. JAMES-ASSINIBOIA | | 1,231,917 | 196,201 | 91,590 | 1,087,662 |
| SUNRISE | | 5,978,505 | 109,061 | 578,361 | 2,056,285 |
| SWAN VALLEY | | 241,086 | 211,450 | 263,936 | 305,829 |
| TURTLE MOUNTAIN | | 147,830 | | 153,405 | 457,284 |
| TURTLE RIVER | | 9,060 | | 181,378 | 368,350 |
| WESTERN | | 80,778 | 65,701 | | 837,057 |
| WINNIPEG | 583,673 | 10,155,557 | | 51,785 | 11,594,460 |
| WPG. TECHNICAL COLLEGE | | | | | 791,930 |
| PROVINCE | 1,283,766 | 55,028,803 | 1,463,172 | 7,413,437 | 65,836,487 |
| PINE FALLS | | | | | |
| WHITESHELL | | 243,837 | | | 69,960 |

FINANCES ACQUIRED AND APPLIED CAPITAL FUND 2002/2003 ACTUAL

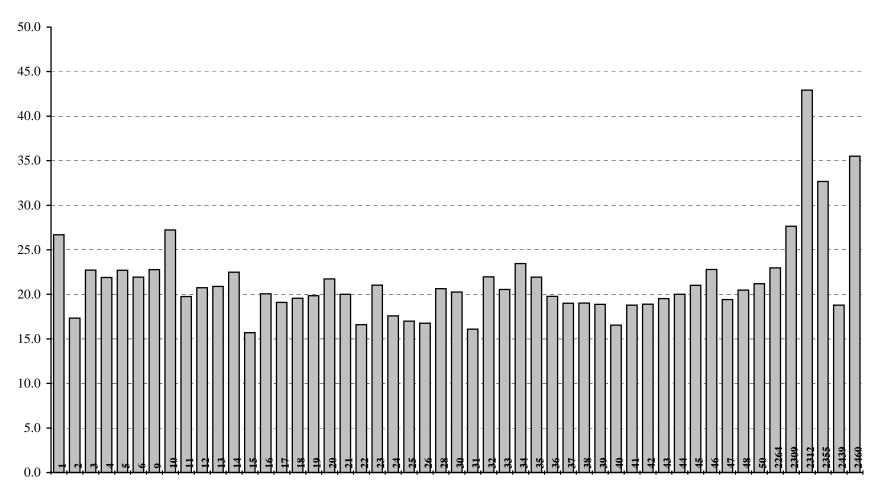
| | FINANCES APPLIE | CD (CONT'D) | |
|------------------------------------|------------------------|---------------------------------|------------------------|
| DIVISION / DISTRICT | INTERFUND TRANSFERS | CHANGE IN WORKING CAPITAL | TOTAL |
| BEAUTIFUL PLAINS | | 72,011 | 2,558,661 |
| BORDER LAND | 13,439 | 875,504 | 3,790,885 |
| BRANDON | 13,137 | 2,265,095 | 6,948,674 |
| D.S.F.M. | | 1,939,219 | 6,410,447 |
| EVERGREEN | | 1,050,593 | 5,433,523 |
| FLIN FLON | 1,879 | 66,103 | 278,177 |
| FORT LA BOSSE | 7,100 | 356,788 | 1,870,122 |
| FRONTIER | | 3,685,853 | 7,730,278 |
| GARDEN VALLEY | | 335,955 | 2,970,142 |
| HANOVER | 1,000 | 703,661 | 7,520,922 |
| INTERLAKE | 108,000 | 616,432 | 3,346,818 |
| KELSEY | 867 | 140,771 | 675,475 |
| LAKESHORE | | 35,336 | 773,824 |
| LORD SELKIRK | | 207,984 | 3,815,340 |
| LOUIS RIEL | 34,600 | 2,652,792 | 9,336,686 |
| MOUNTAIN VIEW | 92,518 | 70,665 | 3,518,448 |
| MYSTERY LAKE | | 260,585 | 2,104,987 |
| PARK WEST | 14,333 | 658,463 | 2,635,222 |
| PEMBINA TRAILS | | 821,547 | 7,089,308 |
| PINE CREEK | | 395,777 | 1,655,807 |
| PORTAGE LA PRAIRIE PRAIRIE ROSE | 27 | 156,177 | 1,459,446 |
| PRAIRIE SPIRIT | 37 1,170 | 159,672 | 1,594,829 |
| RED RIVER VALLEY | 20,177 | 233,852 595,010 | 2,237,744 2,463,380 |
| RIVER EAST TRANSCONA | 22,143 | 2,432,110 | 13,030,687 |
| ROLLING RIVER | 22,173 | 487,955 | 2,575,583 |
| SEINE RIVER | | 138,058 | 3,085,675 |
| SEVEN OAKS | | 2,065,149 | 7,772,027 |
| SOUTHWEST HORIZON | | 128,550 | 2,437,347 |
| ST. JAMES-ASSINIBOIA | 58,221 | 1,596,690 | 4,262,281 |
| SUNRISE | 11,071 | 2,766,602 | 11,499,885 |
| SWAN VALLEY | | 231,310 | 1,253,611 |
| TURTLE MOUNTAIN | | 175,351 | 933,870 |
| TURTLE RIVER | | 288,274 | 847,062 |
| WESTERN | 10,712 | 25,508 | 1,019,756 |
| WINNIPEG | | 5,007,811 | 27,393,286 |
| WPG. TECHNICAL COLLEGE | | | 791,930 |
| PROVINCE | 397,267 | 33,699,213 | 165,122,145 |
| PINE FALLS | | | |
| WHITESHELL | | 69,849 | 383,646 |

PORTIONED ASSESSMENT AND EDUCATION SUPPORT LEVY FOR THE 2002 TAXATION YEAR (1)

| | | | PORTIONED ASSESSMENT | | EDUCATI | ION SUPPORT | LEVY (2) |
|---|---|------------------------------|----------------------------|--------------------------------|------------------------|-------------------------|-------------------------|
| | | URBAN AND FARM | | | URBAN AND FARM | | |
| NO. | DIVISION / DISTRICT | RESIDENTIAL | OTHER | TOTAL | RESIDENTIAL | OTHER | TOTAL |
| | WINNIPEG | | 2,065,233,120 | 4,036,997,840 | 13,092,518 | 34,076,346 | 47,168,864 |
| 101010101010101010101010101010 | ST. JAMES - ASSINIBOIA ASSINIBOINE SOUTH | 901,225,270 879,268,290 | 662,160,960 128,544,520 | 1,563,386,230 1,007,812,810 | 5,984,136 5,838,341 | 10,925,656 2,120,985 | 16,909,792 7,959,326 |
| 1000000000000 | ST. BONIFACE | 669,344,160 | 298,639,880 | 967,984,040 | 4,444,445 | 4,927,558 | 9,372,003 |
| | FORT GARRY | 733,391,850 | 436,452,210 | 1,169,844,060 | 4,869,722 | 7,201,461 | 12,071,183 |
| | ST. VITAL RIVER EAST | 894,336,340 | 200,258,230 | 1,094,594,570 1,340,555,350 | 5,938,393 | 3,304,261 | 9,242,654 |
| 100000000000000 | SEVEN OAKS | 1,164,351,900 741,087,540 | 176,203,450 152,082,300 | 893,169,840 | 7,731,297 4,920,821 | 2,907,357 2,509,358 | 10,638,654 7,430,179 |
| | LORD SELKIRK | 514,126,430 | 103,271,850 | 617,398,280 | 3,413,799 | 1,703,986 | 5,117,785 |
| | TRANSCONA - SPRINGFIELD | 580,278,920 | 336,450,600 | 916,729,520 | 3,853,052 | 5,551,435 | 9,404,487 |
| | AGASSIZ SEINE RIVER | 265,817,260 327,555,510 | 80,231,020 76,066,160 | 346,048,280 403,621,670 | 1,765,027 2,174,969 | 1,323,812 1,255,092 | 3,088,838 3,430,060 |
| 4040404040404040404040 | HANOVER | 327,999,190 | 137,350,680 | 465,349,870 | 2,177,915 | 2,266,286 | 4,444,201 |
| | BOUNDARY | 37,756,880 | 24,928,860 | 62,685,740 | 250,706 | 411,326 | 662,032 |
| 100000000000000000000000000000000000000 | RED RIVER RHINELAND | 52,877,550 | 33,388,240 | 86,265,790 114,064,920 | 351,107 | 550,906 | 902,013 |
| | MORRIS-MACDONALD | 75,422,670 96,792,940 | 38,642,250 72,007,970 | 168,800,910 | 500,807 642,705 | 637,597 1,188,132 | 1,138,404 1,830,837 |
| | WHITE HORSE PLAIN | 74,939,990 | 32,793,730 | 107,733,720 | 497,602 | 541,097 | 1,038,698 |
| | INTERLAKE | 239,393,700 | 89,272,380 | 328,666,080 | 1,589,574 | 1,472,994 | 3,062,568 |
| | EVERGREEN LAKESHORE | 234,522,720 62,667,940 | 64,705,750 17,851,030 | 299,228,470 80,518,970 | 1,557,231 416,115 | 1,067,645 294,542 | 2,624,876 710,657 |
| | PORTAGE LA PRAIRIE | 215,708,640 | 152,193,000 | 367,901,640 | 1,432,305 | 2,511,185 | 3,943,490 |
| 25 | MIDLAND | 85,432,170 | 26,547,330 | 111,979,500 | 567,270 | 438,031 | 1,005,301 |
| | GARDEN VALLEY | 156,169,920 | 76,551,330 | 232,721,250 | 1,036,968 | 1,263,097 | 2,300,065 |
| | MOUNTAIN PINE CREEK | 33,969,030 49,096,630 | 23,519,470 45,867,060 | 57,488,500 94,963,690 | 225,554 326,002 | 388,071 756,806 | 613,626 1,082,808 |
| 1414141414141414141414 | BEAUTIFUL PLAINS | 90,171,650 | 74,969,370 | 165,141,020 | 598,740 | 1,236,995 | 1,835,734 |
| 4040404040404040404040 | TURTLE RIVER | 38,924,000 | 10,221,860 | 49,145,860 | 258,455 | 168,661 | 427,116 |
| | DAUPHIN - OCHRE DUCK MOUNTAIN | 124,399,310 20,834,040 | 46,495,100 2,715,510 | 170,894,410 23,549,550 | 826,011 138,338 | 767,169 44,806 | 1,593,181 183,144 |
| | SWAN VALLEY | 96,259,880 | 47,350,020 | 143,609,900 | 639,166 | 781,275 | 1,420,441 |
| 36 | INTERMOUNTAIN | 60,147,080 | 21,507,200 | 81,654,280 | 399,377 | 354,869 | 754,245 |
| | PELLY TRAIL | 46,342,980 | 25,365,690 | 71,708,670 | 307,717 | 418,534 | 726,251 |
| | BIRDTAIL RIVER ROLLING RIVER | 45,534,030 131,054,740 | 72,303,690 83,714,950 | 117,837,720 214,769,690 | 302,346 870,203 | 1,193,011 1,381,297 | 1,495,357 2,251,500 |
| 10000000000000 | BRANDON | 615,893,450 | 389,542,510 | 1,005,435,960 | 4,089,533 | 6,427,451 | 10,516,984 |
| | FORT LA BOSSE | 69,782,290 | 106,258,760 | 176,041,050 | 463,354 | 1,753,270 | 2,216,624 |
| | SOURIS VALLEY | 49,590,100 | | 97,286,870 | 329,278 | 786,997 | 1,116,275 |
| | ANTLER RIVER TURTLE MOUNTAIN | 37,744,870 68,492,010 | 28,660,840 32,709,330 | 66,405,710 101,201,340 | 250,626 454,787 | 472,904 539,704 | 723,530 994,491 |
| 45 | KELSEY | 76,525,420 | 58,621,770 | 135,147,190 | 508,129 | 967,259 | 1,475,388 |
| + 0 + 0 + 0 + 0 + 0 + 0 + 0 + 0 + 0 + 0 | FLIN FLON | 50,788,040 | 19,925,820 | 70,713,860 | 337,233 | 328,776 | 666,009 |
| ********** | WESTERN FRONTIER | 103,030,210 34,621,120 | 41,986,850 23,474,660 | 145,017,060 58,095,780 | 684,121 229,884 | 692,783 387,332 | 1,376,904 617,216 |
| | D.S.F.M. | J7,021,12U | <i>23,</i> 77₹,000 | 50,075,760 | 229,004 | 201,232 | 017,210 |
| 101010101010101010101010101010 | PRAIRIE SPIRIT | 72,625,850 | 44,710,220 | 117,336,070 | 482,236 | 737,719 | 1,219,954 |
| 10000000000000 | CHURCHILL SNOW LAKE | 7,006,420 9,087,990 | 13,843,400 2,406,260 | 20,849,820 11,494,250 | 46,523 60,344 | 228,416 39,703 | 274,939 100,048 |
| | LYNN LAKE | 1,211,300 | 1,118,320 | 2,329,620 | 8,043 | 18,452 | 26,495 |
| 2355 | MYSTERY LAKE | 129,750,670 | 55,124,760 | 184,875,430 | 861,544 | 909,559 | 1,771,103 |
| 14444444444 | SPRAGUE CONSOLIDATED | 6,314,660 | 4,389,610 | 10,704,270 | 41,929 | 72,429 | 114,358 |
| | LEAF RAPIDS WPG. TECHNICAL COLLEGE | 6,861,660 | 6,917,680 | 13,779,340 | 45,561 | 114,142 | 159,703 |
| | PROVINCE | 13,378,291,930 | 6,813,244,330 | 20,191,536,260 | 88,831,858 | 112,418,531 | 201,250,390 |
| | L.G.D. OF PINAWA | 17,332,120 | 1,348,600 | 18,680,720 | 00,001,000 | 112,710,031 | 201,230,370 |
| | NOT IN ANY DIVISION | 6,872,640 | 26,403,690 | 33,276,330 | 45,634 | 435,661 | 481,295 |
| | PROVINCE - TOTAL | 13,402,496,690 | 6,840,996,620 | 20,243,493,310 | 88,877,493 | 112,854,192 | 201,731,685 |

- (1) School division amalgamations took effect in July, 2002. For the 2002 taxation year, levies were set by the former divisions prior to amalgamation, so both the assessments and levies are presented on that basis for this report. For more information, including the former divisions that make up the new divisions, see note 8, page viii.
- (2) Education Support Levy mill rates are 6.64 mills for urban and farm residential property and 16.50 mills for other property.

2002 SPECIAL LEVY MILL RATES



SCHOOL DIVISIONS

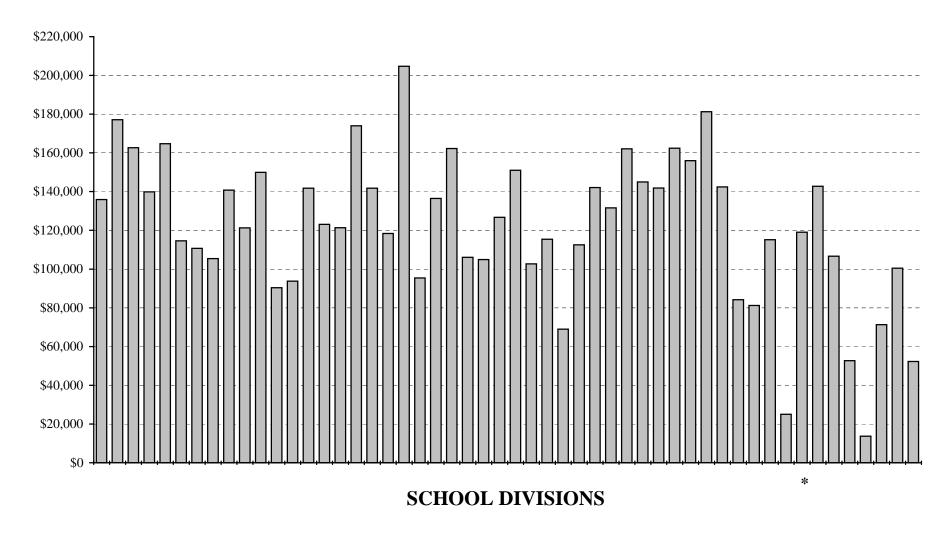
TOTAL PORTIONED ASSESSMENT, SPECIAL LEVY AND MILL RATES FOR THE 2002 TAXATION YEAR $^{(1)}$

| | | URBAN AND FARM | FARM LAND AND | | | SPECIAL | SPECIAL LEVY |
|---|---|----------------------------|---------------------------|----------------------------|------------------------------|--------------------------|-----------------|
| NO. | DIVISION / DISTRICT | RESIDENTIAL | BUILDINGS | OTHER | TOTAL | LEVY | MILL RATE (2) |
| | WINNIPEG | 1,971,764,720 | 1,050,100 | 2.065.233.120 | 4,038,047,940 | 107,748,572 | 26.7 |
| | ST. JAMES - ASSINIBOIA | 901,225,270 | 5,652,690 | 662,160,960 | 1,569,038,920 | 27,188,910 | 17.3 |
| | ASSINIBOINE SOUTH | 879,268,290 | 4,092,240 | 128,544,520 | 1,011,905,050 | 22,983,747 | 22.7 |
| | ST. BONIFACE FORT GARRY | 669,344,160 733,391,850 | 1,194,100 2,003,530 | 298,639,880 436,452,210 | 969,178,140 1,171,847,590 | 21,210,404 26,600,023 | 21.9 22.7 |
| | ST. VITAL | 894,336,340 | 5,025,270 | 200,258,230 | 1,099,619,840 | 24,105,260 | 21.9 |
| 9 | RIVER EAST | 1,164,351,900 | 5,090,650 | 176,203,450 | 1,345,646,000 | 30,650,482 | 22.8 |
| | SEVEN OAKS | 741,087,540 | 5,050,840 | 152,082,300 | 898,220,680 | 24,460,476 | 27.2 |
| | LORD SELKIRK TRANSCONA - SPRINGFIELD | 514,126,430 580,278,920 | 30,861,180 38,102,430 | 103,271,850 336,450,600 | 648,259,460 954,831,950 | 12,810,734 19,803,752 | 19.8 20.7 |
| | AGASSIZ | 265,817,260 | 52,642,710 | 80,231,020 | 398,690,990 | 8,328,918 | 20.9 |
| | SEINE RIVER | 327,555,510 | 51,172,560 | 76,066,160 | 454,794,230 | 10,225,809 | 22.5 |
| | HANOVER BOUNDARY | 327,999,190 37,756,880 | 87,737,940 50,289,390 | 137,350,680 24,928,860 | 553,087,810 112,975,130 | 8,683,479 2,266,302 | 15.7 20.1 |
| | RED RIVER | 52,877,550 | 54,122,090 | 33,388,240 | 140,387,880 | 2,200,302 | 20.1 19.1 |
| | RHINELAND | 75,422,670 | 48,505,820 | 38,642,250 | 162,570,740 | 3,181,040 | 19.6 |
| 0.0000000000000000000000000000000000000 | MORRIS-MACDONALD | 96,792,940 | 96,819,450 | 72,007,970 | 265,620,360 | 5,270,258 | 19.8 |
| 000000000000000000000000000000000000000 | WHITE HORSE PLAIN INTERLAKE | 74,939,990 239,393,700 | 53,989,680 83,543,480 | 32,793,730 89,272,380 | 161,723,400 412,209,560 | 3,515,221 8,245,000 | 21.7 20.0 |
| | EVERGREEN | 234,522,720 | 37,155,310 | 64,705,750 | 336,383,780 | 5,579,948 | 20.0 16.6 |
| | LAKESHORE | 62,667,940 | 46,534,320 | 17,851,030 | 127,053,290 | 2,670,917 | 21.0 |
| | PORTAGE LA PRAIRIE | 215,708,640 | 99,389,440 | 152,193,000 | 467,291,080 | 8,213,199 | 17.6 |
| | MIDLAND GARDEN VALLEY | 85,432,170 156,169,920 | 119,623,930 64,243,260 | 26,547,330 76,551,330 | 231,603,430 296,964,510 | 3,934,622 4,974,000 | 17.0 16.7 |
| | MOUNTAIN | 33,969,030 | 62,208,460 | 23,519,470 | 119,696,960 | 2,469,829 | 20.6 |
| 30 | PINE CREEK | 49,096,630 | 68,936,420 | 45,867,060 | 163,900,110 | 3,318,978 | 20.3 |
| | BEAUTIFUL PLAINS | 90,171,650 | 77,392,850 | 74,969,370 | 242,533,870 | 3,904,820 | 16.1 |
| | TURTLE RIVER DAUPHIN - OCHRE | 38,924,000 124,399,310 | 41,855,460 36,026,650 | 10,221,860 46,495,100 | 91,001,320 206,921,060 | 1,998,517 4,250,977 | 22.0 20.5 |
| | DUCK MOUNTAIN | 20,834,040 | 22,213,720 | 2,715,510 | 45,763,270 | 1,073,528 | 23.5 |
| 35 | SWAN VALLEY | 96,259,880 | 57,608,780 | 47,350,020 | 201,218,680 | 4,413,369 | 21.9 |
| | INTERMOUNTAIN | 60,147,080 | 62,776,450 | 21,507,200 | 144,430,730 | 2,856,840 | 19.8 |
| | PELLY TRAIL BIRDTAIL RIVER | 46,342,980 45,534,030 | 50,441,350 78,143,500 | 25,365,690 72,303,690 | 122,150,020 195,981,220 | 2,321,229 3,727,332 | 19.0 19.0 |
| | ROLLING RIVER | 131,054,740 | 78,295,420 | 83,714,950 | 293,065,110 | 5,532,584 | 18.9 |
| | BRANDON | 615,893,450 | 27,396,400 | 389,542,510 | 1,032,832,360 | 17,086,400 | 16.5 |
| | FORT LA BOSSE | 69,782,290 | 74,644,730 | 106,258,760 | 250,685,780 | 4,707,544 | 18.8 |
| | SOURIS VALLEY ANTLER RIVER | 49,590,100 37,744,870 | 71,366,500 78.135,660 | 47,696,770 28,660,840 | 168,653,370 144,541,370 | 3,185,643 2,820,833 | 18.9 19.5 |
| | TURTLE MOUNTAIN | 68,492,010 | 74,559,990 | 32,709,330 | 175,761,330 | 3,515,514 | 20.0 |
| 45 | KELSEY | 76,525,420 | 6,437,720 | 58,621,770 | 141,584,910 | 2,975,475 | 21.0 |
| | FLIN FLON | 50,788,040 | 22.004.450 | 19,925,820 | 70,713,860 | 2,983,511 | 22.8 |
| | WESTERN FRONTIER | 103,030,210 34,621,120 | 22,994,450 5,782,690 | 41,986,850 23,474,660 | 168,011,510 63,878,470 | 3,262,852 1,307,573 | 19.4 20.5 |
| 0.000.000.000.000.000.000 | D.S.F.M. | 5.,021,120 | 2,702,070 | 25,17.,500 | 55,575,170 | 1,507,575 | 20.0 |
| 50 | PRAIRIE SPIRIT | 72,625,850 | 140,457,350 | 44,710,220 | 257,793,420 | 5,465,309 | 21.2 |
| 000000000000000000000000000000000000000 | CHURCHILL | 7,006,420 | 2,150 | 13,843,400 | 20,851,970 | 479,014 579,010 | 23.0 |
| 0.000.000.000.000 | SNOW LAKE LYNN LAKE | 9,087,990 1,211,300 | 1,170 | 2,406,260 1,118,320 | 11,495,420 2,329,620 | 578,010 100,000 | 27.6 42.9 |
| | MYSTERY LAKE | 129,750,670 | | 55,124,760 | 184,875,430 | 6,038,530 | 42.9 32.7 |
| 2439 | SPRAGUE CONSOLIDATED | 6,314,660 | 2,502,210 | 4,389,610 | 13,206,480 | 248,025 | 18.8 |
| | LEAF RAPIDS | 6,861,660 | 2,860 | 6,917,680 | 13,782,200 | 489,470 | 35.5 |
| | WPG. TECHNICAL COLLEGE | | | | | | |
| 0000000000000 | PROVINCE | 13,378,291,930 | 2,184,075,350 | 6,813,244,330 | 22,375,611,610 | 486,442,508 | 21.7 |
| | L.G.D. OF PINAWA | 17,332,120 | 191,910 | | 18,872,630 | | |
| | NOT IN ANY DIVISION | 6,872,640 | 10,854,590 | 26,403,690 | 44,130,920 | | |
| | PROVINCE - TOTAL School division amalgamation | 13,402,496,690 | 2,195,121,850 | 6,840,996,620 | 22,438,615,160 | | |

⁽¹⁾ School division amalgamations took effect in July, 2002. For the 2002 taxation year, levies were set by the former divisions prior to amalgamation, so both the assessments and levies are presented on that basis for this report. For more information, including the former divisions that make up the new divisions, see note 8, page viii.

⁽²⁾ Mill rates for Flin Flon #46, Snow Lake #2309 and Mystery Lake #2355 are adjusted for mining revenue.

2002 ASSESSMENT PER RESIDENT PUPIL



* D.S.F.M. #49 assessment per resident pupil is derived on a pro rata basis according to enrolment within D.S.F.M. boundaries.

LOCAL TAXATION AND ASSESSMENT PER RESIDENT PUPIL FOR THE 2002 TAXATION YEAR $^{(1)}$

| | | EDUCATION SUPPORT | | | ASSESSMENT PER |
|---|-------------------------------|-------------------------|--------------------------|--------------------------|--------------------|
| NO. | DIVISION / DISTRICT | LEVY | SPECIAL LEVY | TOTAL | RESIDENT PUPIL (2) |
| 1 | WINNIPEG | 47,168,864 | 107,748,572 | 154,917,436 | 135,900 |
| 2 | ST. JAMES - ASSINIBOIA | 16,909,792 | 27,188,910 | 44,098,702 | 177,116 |
| 3 | ASSINIBOINE SOUTH | 7,959,326 | 22,983,747 | 30,943,073 | 162,696 |
| 4 | ST. BONIFACE | 9,372,003 | 21,210,404 | 30,582,407 | 139,853 |
| 000000000000000000000000000000000000000 | FORT GARRY | 12,071,183 | 26,600,023 | 38,671,206 | 164,768 |
| 0000000000000000 | ST. VITAL | 9,242,654 | 24,105,260 | 33,347,914 | 114,613 |
| 000000000000000000000000000000000000000 | RIVER EAST SEVEN OAKS | 10,638,654 7,430,179 | 30,650,482 24,460,476 | 41,289,136 31,890,655 | 110,724 105,383 |
| | LORD SELKIRK | 5,117,785 | 12,810,734 | 17,928,519 | 140,764 |
| 000000000000000000000000000000000000000 | TRANSCONA - SPRINGFIELD | 9,404,487 | 19,803,752 | 29,208,239 | 121,313 |
| | AGASSIZ | 3,088,838 | 8,328,918 | 11,417,756 | 149,980 |
| 000000000000000000000000000000000000000 | SEINE RIVER | 3,430,060 | 10,225,809 | 13,655,869 | 90,418 |
| 15 | HANOVER | 4,444,201 | 8,683,479 | 13,127,680 | 93,790 |
| 16 | BOUNDARY | 662,032 | 2,266,302 | 2,928,334 | 141,733 |
| 17 | RED RIVER | 902,013 | 2,679,729 | 3,581,742 | 123,061 |
| 000000000000000000000000000000000000000 | RHINELAND | 1,138,404 | 3,181,040 | 4,319,444 | 121,394 |
| 8666666666666 | MORRIS-MACDONALD | 1,830,837 | 5,270,258 | 7,101,095 | 173,949 |
| | WHITE HORSE PLAIN | 1,038,698 | 3,515,221 | 4,553,919 | 141,788 |
| 000000000000000000000000000000000000000 | INTERLAKE | 3,062,568 | 8,245,000 | 11,307,568 | 118,363 |
| | EVERGREEN LAKESHORE | 2,624,876 | 5,579,948 | 8,204,824 | 204,750 |
| | PORTAGE LA PRAIRIE | 710,657 3,943,490 | 2,670,917 8,213,199 | 3,381,574 12,156,689 | 95,385 136,511 |
| | MIDLAND | 1,005,301 | 3,934,622 | 4,939,923 | 162,233 |
| 000000000000000000000000000000000000000 | GARDEN VALLEY | 2,300,065 | 4,974,000 | 7,274,065 | 106,097 |
| 000000000000000000000000000000000000000 | MOUNTAIN | 613,626 | 2,469,829 | 3,083,455 | 104,924 |
| 800000000000000000000000000000000000000 | PINE CREEK | 1,082,808 | 3,318,978 | 4,401,786 | 126,740 |
| 31 | BEAUTIFUL PLAINS | 1,835,734 | 3,904,820 | 5,740,554 | 151,008 |
| 32 | TURTLE RIVER | 427,116 | 1,998,517 | 2,425,633 | 102,652 |
| | DAUPHIN - OCHRE | 1,593,181 | 4,250,977 | 5,844,158 | 115,431 |
| | DUCK MOUNTAIN | 183,144 | 1,073,528 | 1,256,672 | 68,973 |
| | SWAN VALLEY | 1,420,441 | 4,413,369 | 5,833,810 | 112,494 |
| 000000000000000000000000000000000000000 | INTERMOUNTAIN | 754,245 | 2,856,840 | 3,611,085 | 142,100 |
| 000000000000000000000000000000000000000 | PELLY TRAIL BIRDTAIL RIVER | 726,251 | 2,321,229 | 3,047,480 | 131,570 |
| | ROLLING RIVER | 1,495,357 2,251,500 | 3,727,332 5,532,584 | 5,222,689 7,784,084 | 162,129 144,967 |
| 40 | | 10,516,984 | 17,086,400 | 27,603,384 | 141,880 |
| | FORT LA BOSSE | 2,216,624 | 4,707,544 | 6,924,168 | 162,445 |
| | SOURIS VALLEY | 1,116,275 | 3,185,643 | 4,301,918 | 155,944 |
| | ANTLER RIVER | 723,530 | 2,820,833 | 3,544,363 | 181,220 |
| | TURTLE MOUNTAIN | 994,491 | 3,515,514 | 4,510,005 | 142,467 |
| 000000000000000 | KELSEY | 1,475,388 | 2,975,475 | 4,450,863 | 84,177 |
| | FLIN FLON | 666,009 | 2,983,511 | 3,649,520 | 81,217 |
| 000000000000000000000000000000000000000 | WESTERN | 1,376,904 | 3,262,852 | 4,639,756 | 115,155 |
| 0.000.000.000.000 | FRONTIER | 617,216 | 1,307,573 | 1,924,789 | 25,058 |
| *********** | D.S.F.M. | 1.010.051 | 5 465 200 | 6 505 050 | 119,015 |
| | PRAIRIE SPIRIT CHURCHILL | 1,219,954 | 5,465,309 | 6,685,263 | 142,774 |
| 000000000000000000000000000000000000000 | SNOW LAKE | 274,939 100,048 | 479,014 578,010 | 753,953 678,058 | 106,660 52,694 |
| | LYNN LAKE | 26,495 | 100,000 | 126,495 | 13,688 |
| 000000000000000000000000000000000000000 | MYSTERY LAKE | 1,771,103 | 6,038,530 | 7,809,633 | 71,316 |
| | SPRAGUE CONSOLIDATED | 114,358 | 248,025 | 362,383 | 100,430 |
| 000000000000000000000000000000000000000 | LEAF RAPIDS | 159,703 | 489,470 | 649,173 | 52,324 |
| 3000 | WPG. TECHNICAL COLLEGE | | | i | |
| | PROVINCE | 201,250,390 | 486,442,508 | 687,692,898 | 128,325 |

- (1) School division amalgamations took effect in July, 2002. For the 2002 taxation year, levies were set by the former divisions prior to amalgamation, so both the assessments and levies are presented on that basis for this report. For more information, including the former divisions that make up the new divisions, see note 8, page viii.
- (2) Assessment per resident pupil is based on total portioned assessment adjusted for allocations to the D.S.F.M. and corresponds to data provided in the calculation of support to school divisions. Assessment per resident pupil for Flin Flon #46, Snow Lake #2309 and Mystery Lake #2355 reflects non-assessed mining properties. D.F.S.M. #49 assessment per resident pupil is derived on a pro rata basis according to enrolment within D.F.S.M. boundaries.

| | EDUCATION, CITIZENSHIP AND YOUTH FUNDING OF SCHOOLS PROGRAM BASE SUPPORT | | | | | |
|------------------------|--|------------------------------------|-------------------------|---------------------------|---------------------|--|
| | | | | | | |
| DIVISION / DISTRICT | INSTRUCTIONAL SUPPORT (1) | SPARSITY SUPPORT ⁽²⁾ | CURRICULAR MATERIALS | INFORMATION TECHNOLOGY | LIBRARY SERVICES | |
| BEAUTIFUL PLAINS | 2,874,190 | 180,688 | 82,355 | 65,884 | 148,239 | |
| BORDER LAND | 4,057,998 | 447,847 | 116,275 | 93,020 | 209,295 | |
| BRANDON | 12,746,353 | 103,506 | 365,225 | 292,180 | 657,405 | |
| D.S.F.M. | 7,427,942 | 759,968 | 212,835 | 170,268 | 383,103 | |
| EVERGREEN | 2,852,028 | 215,701 | 81,720 | 65,376 | 147,096 | |
| FLIN FLON | 2,235,520 | | 64,055 | 51,244 | 115,299 | |
| FORT LA BOSSE | 2,720,281 | 318,179 | 77,945 | 62,356 | 140,301 | |
| FRONTIER | 5,883,095 | 1,352,219 | 168,570 | 134,856 | 303,426 | |
| GARDEN VALLEY | 4,946,901 | 276,836 | 141,745 | 113,396 | 255,141 | |
| HANOVER | 10,506,409 | 248,487 | 298,985 | 239,188 | 491,165 | |
| INTERLAKE | 5,962,840 | 459,040 | 170,719 | 136,684 | 307,539 | |
| KELSEY | 2,957,950 | | 84,755 | 67,804 | 152,559 | |
| LAKESHORE | 2,410,718 | 450,260 | 69,075 | 55,260 | 124,335 | |
| LORD SELKIRK | 8,140,251 | 385,230 | 233,245 | 186,596 | 419,841 | |
| LOUIS RIEL | 25,909,761 | | 666,771 | 593,920 | 1,336,320 | |
| MOUNTAIN VIEW | 5,730,581 | 588,923 | 164,200 | 131,360 | 295,560 | |
| MYSTERY LAKE | 5,688,002 | | 162,980 | 130,384 | 293,364 | |
| PARK WEST | 3,489,128 | 603,847 | 99,975 | 79,980 | 179,955 | |
| PEMBINA TRAILS | 23,701,812 | | 679,135 | 543,309 | 1,222,443 | |
| PINE CREEK | 2,268,849 | 331,114 | 63,618 | 52,008 | 117,018 | |
| PORTAGE LA PRAIRIE | 5,946,262 | 229,690 | 137,956 | 136,303 | 306,681 | |
| PRAIRIE ROSE | 4,202,833 | 692,729 | 120,425 | 96,340 | 216,765 | |
| PRAIRIE SPIRIT | 4,543,283 | 970,161 | 130,180 | 104,144 | 234,324 | |
| RED RIVER VALLEY | 3,886,397 | 598,126 | 111,355 | 89,084 | 200,226 | |
| RIVER EAST TRANSCONA | 31,111,257 | | 885,417 | 713,152 | 1,604,592 | |
| ROLLING RIVER | 3,552,122 | 431,645 | 100,739 | 81,424 | 183,204 | |
| SEINE RIVER | 6,094,762 | 530,503 | 174,635 | 139,708 | 314,343 | |
| SEVEN OAKS | 14,844,541 | | 425,345 | 340,276 | 765,621 | |
| SOUTHWEST HORIZON | 3,199,632 | 547,255 | 91,680 | 73,344 | 165,024 | |
| ST. JAMES-ASSINIBOIA | 15,850,184 | | 454,160 | 363,328 | 817,488 | |
| SUNRISE | 8,594,300 | 460,237 | 246,255 | 197,004 | 443,259 | |
| SWAN VALLEY | 3,214,639 | 353,755 | 92,110 | 73,688 | 165,798 | |
| TURTLE MOUNTAIN | 2,165,022 | 168,293 | 62,035 | 49,628 | 111,663 | |
| TURTLE RIVER | 1,437,008 | 325,281 | 41,175 | 32,940 | 74,115 | |
| WESTERN | 2,518,908 | 36,498 | 72,175 | 57,740 | 129,915 | |
| WINNIPEG | 53,076,095 | | 1,481,352 | 1,216,644 | 2,737,449 | |
| WPG. TECHNICAL COLLEGE | | | | | | |
| PROVINCE | 306,747,854 | 12,066,018 | 8,631,177 | 7,029,820 | 15,769,871 | |
| PINE FALLS | 60,417 | | 3,325 | 2,660 | 5,985 | |
| WHITESHELL | 165,853 | | 11,905 | 9,524 | 21,145 | |

⁽¹⁾ Based on a grant per eligible pupil at September 30, 2001.

⁽²⁾ Provided in recognition of the higher costs associated with sparsely populated rural and northern divisions.

PAGE 2 OF 5

| | EDUCATION, CITIZENSHIP AND YOUTH FUNDING OF SCHOOLS PROGRAM (CONT'D) | | | | |
|------------------------|--|-----------------------------|-----------------------------|------------|--------------------------|
| | BASE SUPPORT | | | | |
| DIVISION / DISTRICT | LEVEL I SPECIAL NEEDS ⁽¹⁾ | COUNSELLING AND GUIDANCE | PROFESSIONAL DEVELOPMENT | OCCUPANCY | TOTAL BASE SUPPORT |
| BEAUTIFUL PLAINS | 428,246 | 89,798 | 56,001 | 800,442 | 4,725,843 |
| BORDER LAND | 604,630 | 120,236 | 79,067 | 1,107,242 | 6,835,610 |
| BRANDON | 1,899,170 | 394,174 | 248,353 | 2,805,000 | 19,511,366 |
| D.S.F.M. | 1,106,742 | 221,129 | 144,728 | 2,145,000 | 12,571,715 |
| EVERGREEN | 424,944 | 89,782 | 55,570 | 825,000 | 4,757,217 |
| FLIN FLON | 333,086 | 70,405 | 43,557 | 660,000 | 3,573,166 |
| FORT LA BOSSE | 405,314 | 85,846 | 53,003 | 990,000 | 4,853,225 |
| FRONTIER | 876,564 | 158,578 | 114,628 | 3,818,400 | 12,810,336 |
| GARDEN VALLEY | 737,074 | 145,501 | 96,387 | 907,500 | 7,620,481 |
| HANOVER | 1,509,091 | 307,065 | 136,414 | 1,980,000 | 15,716,804 |
| INTERLAKE | | | | | |
| KELSEY | 888,446 | 187,911 | 116,181 | 1,608,445 | 9,837,805 |
| LAKESHORE | 440,726 | 86,338 | 57,633 | 825,000 | 4,672,765 |
| | 359,190 | 74,579 | 46,971 | 662,563 | 4,252,951 |
| LORD SELKIRK | 1,212,874 | 251,527 | 158,607 | 1,650,000 | 12,638,171 |
| LOUIS RIEL | 3,860,480 | 792,882 | 504,832 | 6,105,000 | 39,769,966 |
| MOUNTAIN VIEW | 853,840 | 184,910 | 111,656 | 1,858,462 | 9,919,492 |
| MYSTERY LAKE | 847,496 | 168,231 | 110,826 | 1,072,500 | 8,473,783 |
| PARK WEST | 519,870 | 109,347 | 67,938 | 1,137,412 | 6,287,452 |
| PEMBINA TRAILS | 3,531,502 | 749,209 | 461,812 | 4,702,500 | 35,591,722 |
| PINE CREEK | 338,052 | 69,798 | 44,207 | 668,194 | 3,952,858 |
| PORTAGE LA PRAIRIE | 885,972 | 181,799 | 105,673 | 1,837,471 | 9,767,807 |
| PRAIRIE ROSE | 626,210 | 128,043 | 81,889 | 1,140,970 | 7,306,204 |
| PRAIRIE SPIRIT | 676,936 | 144,041 | 88,522 | 1,609,210 | 8,500,801 |
| RED RIVER VALLEY | 579,046 | 120,975 | 75,721 | 1,278,268 | 6,939,198 |
| RIVER EAST TRANSCONA | 4,635,488 | 975,456 | 606,179 | 6,898,968 | 47,430,509 |
| ROLLING RIVER | 529,256 | 111,159 | 69,210 | 1,051,000 | 6,109,759 |
| SEINE RIVER | 908,102 | 185,304 | 118,752 | 1,485,000 | 9,951,109 |
| SEVEN OAKS | 2,211,794 | 460,135 | 289,235 | 3,052,500 | 22,389,447 |
| SOUTHWEST HORIZON | 476,736 | 100,745 | 62,342 | 1,011,134 | 5,727,892 |
| ST. JAMES-ASSINIBOIA | 2,361,632 | 477,133 | 308,829 | 3,795,000 | 24,427,754 |
| SUNRISE | 1,280,526 | 259,456 | 167,453 | 1,928,532 | 13,577,022 |
| SWAN VALLEY | 478,972 | 99,851 | 62,635 | 990,000 | 5,531,448 |
| TURTLE MOUNTAIN | 322,582 | 69,224 | 42,184 | 577,500 | 3,568,131 |
| TURTLE RIVER | 214,110 | 41,943 | 42,184 27,999 | 460,977 | 2,655,548 |
| WESTERN | 375,310 | 77,736 | 49,079 | 577,500 | |
| WESTERN WINNIPEG | | | | | 3,894,861 |
| WPG. TECHNICAL COLLEGE | 7,908,186 | 1,575,950 | 1,034,147 | 14,107,500 | 83,137,323 |
| PROVINCE | 45,648,195 | 9,366,196 | 5,898,220 | 78,130,190 | 489,287,541 |
| PINE FALLS | 17,290 | 3,854 | 2,261 | | 95,792 |
| WHITESHELL | 61,906 | 14,112 | 7,200 | | 291,645 |

⁽¹⁾ Support for Function 200 Exceptional expenditures less categorical support for special needs.

| | EDUCATION, CITIZENSHIP AND YOUTH FUNDING OF SCHOOLS PROGRAM (CONT'D) | | | | | |
|------------------------|--|------------|-------------|----------------------------|------------------------|--|
| | CATEGORICAL SUPPORT | | | | | |
| | TRANSPORTATION | SPECIAL | STUDENTS | TECHNOLOGY (VOCATIONAL) | ABORIGINAL ACADEMIC | |
| DIVISION / DISTRICT | (1) | NEEDS (2) | AT RISK (3) | EDUCATION | ACHIEVEMENT | |
| BEAUTIFUL PLAINS | 703,119 | 521,966 | 32,942 | 34,900 | 12,210 | |
| BORDER LAND | 1,294,684 | 926,531 | 74,208 | 157,425 | 23,621 | |
| BRANDON | 758,760 | 2,564,810 | 439,789 | 404,300 | 274,467 | |
| D.S.F.M. | 2,114,146 | 969,079 | 151,279 | 29,425 | 74,880 | |
| EVERGREEN | 836,240 | 604,104 | 36,901 | 50,800 | 48,078 | |
| FLIN FLON | 28,084 | 359,973 | 32,259 | 42,800 | 44,399 | |
| FORT LA BOSSE | 907,779 | 433,068 | 32,203 | 87,750 | 7,560 | |
| FRONTIER | 1,454,364 | 1,421,843 | 586,747 | 64,550 | 465,544 | |
| GARDEN VALLEY | 762,801 | 946,541 | 82,856 | 175,550 | | |
| HANOVER | 1,880,623 | 1,466,426 | 126,304 | 374,200 | 57,963 | |
| INTERLAKE | 1,307,781 | 1,114,147 | 68,342 | 109,675 | 46,074 | |
| KELSEY | 297,104 | 873,011 | 123,125 | 44,450 | 126,600 | |
| LAKESHORE | 1,012,510 | 717,600 | 84,920 | 58,000 | 99,720 | |
| LORD SELKIRK | 1,696,251 | 2,123,130 | 115,528 | 347,400 | 251,784 | |
| LOUIS RIEL | 842,505 | 5,396,067 | 594,903 | 477,575 | 299,329 | |
| MOUNTAIN VIEW | 1,555,681 | 1,004,574 | 127,143 | 236,025 | 139,882 | |
| MYSTERY LAKE | 40,373 | 1,053,397 | 144,656 | 233,800 | 255,514 | |
| PARK WEST | 1,386,550 | 526,548 | 40,500 | 71,375 | 75,652 | |
| PEMBINA TRAILS | 581,721 | 4,241,834 | 315,576 | 208,700 | 97,236 | |
| PINE CREEK | 806,403 | 550,653 | 27,754 | 31,550 | 43,560 | |
| PORTAGE LA PRAIRIE | 723,502 | 1,135,284 | 307,240 | 127,800 | 208,120 | |
| PRAIRIE ROSE | 1,212,352 | 778,001 | 58,048 | 94,000 | 83,874 | |
| PRAIRIE SPIRIT | 1,571,277 | 901,802 | 58,649 | 55,075 | 14,472 | |
| RED RIVER VALLEY | 1,221,354 | 742,372 | 49,652 | 82,075 | 85,037 | |
| RIVER EAST TRANSCONA | 1,530,142 | 5,923,317 | 672,872 | 741,725 | 264,736 | |
| ROLLING RIVER | 1,077,510 | 563,664 | 65,730 | 48,825 | 33,567 | |
| SEINE RIVER | 1,234,847 | 1,694,110 | 69,854 | 115,500 | 156,918 | |
| SEVEN OAKS | 788,342 | 3,219,729 | 362,972 | 277,000 | 206,976 | |
| SOUTHWEST HORIZON | 1,117,485 | 473,457 | 37,988 | 22,500 | 10,548 | |
| ST. JAMES-ASSINIBOIA | 549,919 | 3,400,904 | 301,160 | 466,550 | 152,544 | |
| SUNRISE | 2,623,409 | 1,772,248 | 98,502 | 115,575 | 88,385 | |
| SWAN VALLEY | 1,043,652 | 710,299 | 64,555 | 171,400 | 118,872 | |
| TURTLE MOUNTAIN | 660,545 | 365,452 | 24,814 | 36,750 | 9,672 | |
| TURTLE RIVER | 753,760 | 384,709 | 59,809 | 25,725 | 64,283 | |
| WESTERN | 362,012 | 452,744 | 51,426 | 68,675 | 14,190 | |
| WINNIPEG | 1,170,093 | 10,952,852 | 6,556,442 | 1,249,975 | 1,691,629 | |
| WPG. TECHNICAL COLLEGE | | | | 555,900 | | |
| PROVINCE | 37,907,680 | 61,286,246 | 12,077,648 | 7,495,300 | 5,647,896 | |
| PINE FALLS | 33,510 | 35,059 | 15,000 | | 3,605 | |
| WHITESHELL | 1,191 | 104,099 | 15,000 | 9,650 | 3,120 | |

⁽¹⁾ Includes vehicle support for school buses.

⁽²⁾ Includes support for coordinators, clinicians and level II and III pupils. Note: total special needs support is \$106,934,441.

⁽³⁾ Support for expenditures related to At Risk students which may be recorded under Functions 100, 200 and 600.

| | EDUCATION, CITIZENSHIP AND YOUTH FUNDING OF SCHOOLS PROGRAM (CONT'D) | | | | |
|---------------------------------|--|------------------|------------------|------------------|------------------------|
| | CATEGORICAL SUPPORT | | | | |
| | FRENCH EARLY EARLY TO | | | | |
| | LANGUAGE | BEHAVIOUR | LITERACY | OTHER | CATEGORICAL |
| DIVISION / DISTRICT | PROGRAMS | INTERVENTION | INTERVENTION | CATEGORICAL (1) | SUPPORT |
| BEAUTIFUL PLAINS | 3,997 | 17,534 | 38,880 | 74,227 | 1,439,775 |
| BORDER LAND | 14,338 | 27,438 | 76,140 | 196,821 | 2,791,206 |
| BRANDON | 133,342 | 79,640 | 290,865 | 61,572 | 5,007,545 |
| D.S.F.M. | 1,199,319 | 50,424 | 136,890 | 582,361 | 5,307,803 |
| EVERGREEN | 6,303 | 17,875 | 36,045 | 77,598 | 1,713,944 |
| FLIN FLON | 26,551 | 13,453 | 36,045 | 731,560 | 1,315,124 |
| FORT LA BOSSE | 1,889 | 16,280 | 39,285 | 56,624 | 1,582,438 |
| FRONTIER | 945 | 45,089 | 235,100 | 2,936,062 | 7,210,244 |
| GARDEN VALLEY | 3,005 | 33,165 | 87,885 | 474,192 | 2,565,995 |
| HANOVER | 26,538 | 71,500 | 196,020 | 616,288 | 4,815,862 |
| INTERLAKE | 20,326 | 37,235 | 95,175 | 123,456 | 2,922,211 |
| KELSEY | 40,909 | 20,090 | 75,485 | 960,655 | 2,561,429 |
| LAKESHORE | 7,184 | 15,202 | 34,830 | 73,659 | 2,103,625 |
| LORD SELKIRK | 89,590 | 52,107 | 225,395 | 56,884 | 4,958,069 |
| LOUIS RIEL | 974,805 | 167,543 | 516,170 | 464,243 | 9,733,140 |
| MOUNTAIN VIEW | 38,442 | 33,550 | 93,960 | 142,414 | 3,371,671 |
| MYSTERY LAKE | 60,449 | 38,786 | 111,655 | 1,833,191 | 3,771,821 |
| PARK WEST | 6,779 | 21,890 | 49,410 | 136,356 | 2,315,060 |
| PEMBINA TRAILS | 501,659 | 144,892 | 377,865 | 631,079 | 7,100,562 |
| PINE CREEK | 4,622 | 14,784 | 43,740 | 89,157 | 1,612,223 |
| PORTAGE LA PRAIRIE | 58,686 | 39,152 | 99,230 | 110,703 | 2,809,717 |
| PRAIRIE ROSE | 50,251 | 27,216 | 58,725 | 207,192 | 2,569,659 |
| PRAIRIE SPIRIT | 45,221 | 28,380 | 61,560 | 281,594 | 3,018,030 |
| RED RIVER VALLEY | 76,261 | 25,098 | 191,921 | 162,115 | 2,635,885 |
| RIVER EAST TRANSCONA | 591,972 | 194,348 | 614,329 | 328,854 | 10,862,295 |
| ROLLING RIVER | 8,389 | 22,528 | 52,650 | 112,653 | 1,985,516 |
| SEINE RIVER | 258,417 | 40,770 | 94,770 | 43,822 | 3,709,008 |
| SEVEN OAKS | 247,727 | 94,435 | 249,075 | 182,426 | 5,628,682 |
| SOUTHWEST HORIZON | 10,402 | 19,844 | 47,790 | 126,034 | 1,866,048 |
| ST. JAMES-ASSINIBOIA SUNRISE | 304,793 | 102,377 | 379,885 | 155,083 | 5,813,215 |
| SWAN VALLEY | 123,908 | 56,628 | 169,946 | 144,558 | 5,193,159 2,245,143 |
| TURTLE MOUNTAIN | 28,385 3,584 | 20,273 13,431 | 42,525 34,425 | 45,182 55,824 | 2,245,143 1,204,497 |
| TURTLE MOUNTAIN TURTLE RIVER | 3,384 16,681 | 9,680 | 27,540 | 76,528 | 1,418,715 |
| WESTERN | 29,633 | 16,511 | 27,540 38,475 | 76,328 37,426 | 1,418,713 |
| WINNIPEG | 29,633 657,984 | 346,790 | 680,800 | 1,162,285 | 24,468,850 |
| WPG. TECHNICAL COLLEGE | 057,704 | 340,790 | 000,000 | 1,102,203 | 555,900 |
| | F (77) 39(| 1 075 020 | 5 (AO AO) | 12 550 750 | |
| PROVINCE | 5,673,286 | 1,975,938 | 5,640,486 | 13,550,678 | 151,255,158 |
| PINE FALLS WHITESHELL | 270 1,109 | | 1,215 3,240 | 14,805 23,183 | 104,091 162,858 |

⁽¹⁾ All other categorical support not shown elsewhere (eg. Heritage Language, English as a Second Language, Northern Allowance, etc.)

| | EDUCATION, CITIZENSHIP AND YOUTH FUNDING OF SCHOOLS PROGRAM (CONT'D) | | | |
|------------------------------|---|-----------------------------------|-------------------------|--|
| | | OTHER | TOTAL FUNDING | |
| DIVISION / DISTRICT | EQUALIZATION SUPPORT (1) | PROGRAM SUPPORT ⁽²⁾ | OF SCHOOLS PROGRAM | |
| | • | | | |
| BEAUTIFUL PLAINS BORDER LAND | 479,690 1,206,921 | 70,980 107,561 | 6,716,288 10,941,298 | |
| BRANDON | 2,556,898 | 229,884 | 27,305,693 | |
| D.S.F.M. | 3,266,751 | 161,472 | 21,307,741 | |
| EVERGREEN | 5,255,751 | 75,162 | 6,546,323 | |
| FLIN FLON | 1,223,563 | 56,725 | 6,168,578 | |
| FORT LA BOSSE | 358,887 | 87,294 | 6,881,844 | |
| FRONTIER | 6,924,881 | 338,454 | 27,283,915 | |
| GARDEN VALLEY | 1,577,753 | 67,583 | 11,831,812 | |
| HANOVER | 2,952,194 | 191,934 | 23,676,794 | |
| INTERLAKE | 1,904,090 | 135,114 | 14,799,220 | |
| KELSEY | 1,165,981 | 63,438 | 8,463,613 | |
| LAKESHORE | 841,644 | 76,723 | 7,274,943 | |
| LORD SELKIRK | 1,814,277 | 222,592 | 19,633,109 | |
| LOUIS RIEL | 9,630,615 | 496,162 | 59,629,883 | |
| MOUNTAIN VIEW | 2,180,879 | 265,457 | 15,737,499 | |
| MYSTERY LAKE PARK WEST | 4,676,787 | 99,436 | 17,021,827 | |
| PEMBINA TRAILS | 696,981 3,789,311 | 114,401 346,814 | 9,413,894 46,828,409 | |
| PINE CREEK | 658,402 | 77,467 | 6,300,950 | |
| PORTAGE LA PRAIRIE | 1,386,374 | 114,286 | 14,078,184 | |
| PRAIRIE ROSE | 804,698 | 108,054 | 10,788,615 | |
| PRAIRIE SPIRIT | 1,662,327 | 169,833 | 13,350,991 | |
| RED RIVER VALLEY | 535,859 | 102,193 | 10,213,135 | |
| RIVER EAST TRANSCONA | 12,940,152 | 566,688 | 71,799,644 | |
| ROLLING RIVER | 824,440 | 157,486 | 9,077,201 | |
| SEINE RIVER | 2,645,755 | 124,112 | 16,429,984 | |
| SEVEN OAKS | 8,107,997 | 260,309 | 36,386,435 | |
| SOUTHWEST HORIZON | 398,547 | 110,412 | 8,102,899 | |
| ST. JAMES-ASSINIBOIA | 1,009,514 | 401,258 | 31,651,741 | |
| SUNRISE | 2,508,167 | 189,199 | 21,467,547 | |
| SWAN VALLEY | 1,257,301 | 106,135 | 9,140,027 | |
| TURTLE MOUNTAIN | 517,088 | 46,091 | 5,335,807 | |
| TURTLE RIVER | 558,665 | 62,993 | 4,695,921 | |
| WESTERN WINNIPEG | 837,176 | 40,355 | 5,843,484 | |
| WPG. TECHNICAL COLLEGE | 18,511,335 | 1,065,202 169,584 | 127,182,710 725,484 | |
| PROVINCE | 102,411,900 | 7,078,843 | 750,033,442 | |
| PINE FALLS | 102,711,700 | | 1 | |
| WHITESHELL | | (1,523) 728 | 198,360 455,231 | |

⁽¹⁾ Equalization is provided to recognize the varying ability of school divisions to meet the cost of unsupported program requirements through the property tax base of the school division.

(3) Includes School Buildings "D" Support, Environmental Assistance Program, Vocational Equipment and Air Quality Program.

STATISTICAL SUMMARY (1) 2002/2003 ACTUAL

| DIVISION / DISTRICT | OPERATING EXPENDITURE PER PUPIL (2) | PUPIL / EDUCATOR RATIO ⁽³⁾ |
|----------------------|-------------------------------------|---------------------------------------|
| BEAUTIFUL PLAINS | 6,882 | 15.2 |
| BORDER LAND | 7,610 | 13.5 |
| BRANDON | 6,372 | 15.2 |
| D.S.F.M. | 9,191 | 12.4 |
| EVERGREEN | 7,289 | 16.1 |
| FLIN FLON | 7,649 | 14.6 |
| FORT LA BOSSE | 7,803 | 13.5 |
| FRONTIER | 11,878 | 12.8 |
| GARDEN VALLEY | 6,040 | 15.8 |
| HANOVER | 5,444 | 17.9 |
| INTERLAKE | 7,004 | 15.0 |
| KELSEY | 7,309 | 14.8 |
| LAKESHORE | 7,665 | 14.5 |
| LORD SELKIRK | 7,106 | 14.9 |
| LOUIS RIEL | 6,917 | 15.2 |
| MOUNTAIN VIEW | 7,671 | 14.1 |
| MYSTERY LAKE | 7,740 | 14.2 |
| PARK WEST | 7,505 | 14.4 |
| PEMBINA TRAILS | 7,453 | 14.8 |
| PINE CREEK | 7,508 | 14.2 |
| PORTAGE LA PRAIRIE | 7,185 | 14.6 |
| PRAIRIE ROSE | 7,616 | 14.4 |
| PRAIRIE SPIRIT | 8,690 | 13.2 |
| RED RIVER VALLEY | 7,339 | 15.9 |
| RIVER EAST TRANSCONA | 6,795 | 15.1 |
| ROLLING RIVER | 7,432 | 14.3 |
| SEINE RIVER | 6,837 | 15.9 |
| SEVEN OAKS | 7,146 | 15.4 |
| SOUTHWEST HORIZON | 8,088 | 14.5 |
| ST. JAMES-ASSINIBOIA | 6,753 | 15.0 |
| SUNRISE | 7,392 | 14.3 |
| SWAN VALLEY | 7,691 | 15.3 |
| TURTLE MOUNTAIN | 7,310 | 13.7 |
| TURTLE RIVER | 7,988 | 13.4 |
| WESTERN | 6,599 | 16.7 |
| WINNIPEG | 7,961 | 14.6 |
| PROVINCE | 7,432 | 14.8 |
| PINE FALLS | 8,254 | 13.6 |
| WHITESHELL | 8,731 | 11.4 |

⁽¹⁾ Assessment per resident pupil and special levy mill rates are not available on an amalgamated division basis for the 2002 taxation year and so are excluded from this statistical summary. These statistics are presented on the former division basis on pages 53 and 55.

⁽²⁾ From page 4 (for more information, see page 4).

⁽³⁾ From page 9 (for more information, see page 9).