Grades 5 to 8 Specific Learning Outcomes

Specific Learning Outcomes

Organization into Clusters

This Science Framework presents specific learning outcomes (SLOs) for Grades 5 to 8 science. Within each grade, SLOs are arranged into groupings, referred to as clusters. Clusters 1 to 4 are thematic and generally relate to the three science disciplines discussed earlier in the Science Framework. Cluster 0 comprises Overall Skills and Attitudes. Cluster titles for Grades 5 to 8 science are presented in Figure 5. Cluster titles for Kindergarten to Grade 4 science, and for Senior 1 science are presented in Appendix 2.

Whereas the SLOs themselves are mandatory, the order in which they are addressed is not. Teachers are encouraged to plan their instruction based on student needs, individual contexts, learning resources, and other pertinent considerations. This may involve organizing the SLOs from a particular grade into new groupings and a new order. *Grades 5 to 8 Science: A Foundation for Implementation* provides planning tools, as well as suggestions for instruction and assessment.


The Overall Skills and Attitudes SLOs for each grade are also presented as part of a Grades 5 to 8 chart (separate attachment). The purpose of this chart is to assist teachers in tracking the development of skills and attitudes across several grades.

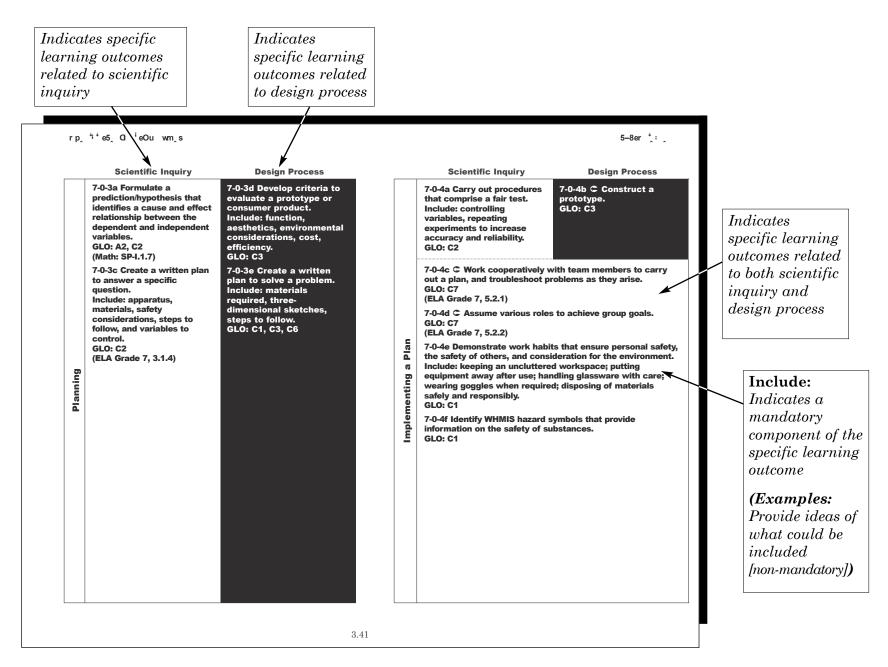
Additional copies of these posters are available from the Manitoba Text Book Bureau (MTBB stock # 80366). *Senior 1 Science at a Glance — Thematic Chart* is also available (MTBB stock # 80367).

	Grades Clusters	Grade 5	Grade 6	Grade 7	Grade 8
	Cluster 0	Overall Skills and A	Attitudes (to be integra	ited into Clusters 1 to 4	1)
	Cluster 1	Maintaining a Healthy Body	Diversity of Living Things	Interactions within Ecosystems	Cells and Systems
Life Physical Science Science	Cluster 2	Properties of and Changes in Substances	Flight	Particle Theory of Matter	Optics
Earth and Space	Cluster 3	Forces and Simple Machines	Electricity	Forces and Structures	Fluids
Science	Cluster 4	Weather	Exploring the Solar System	E arth's Crust	Water Systems

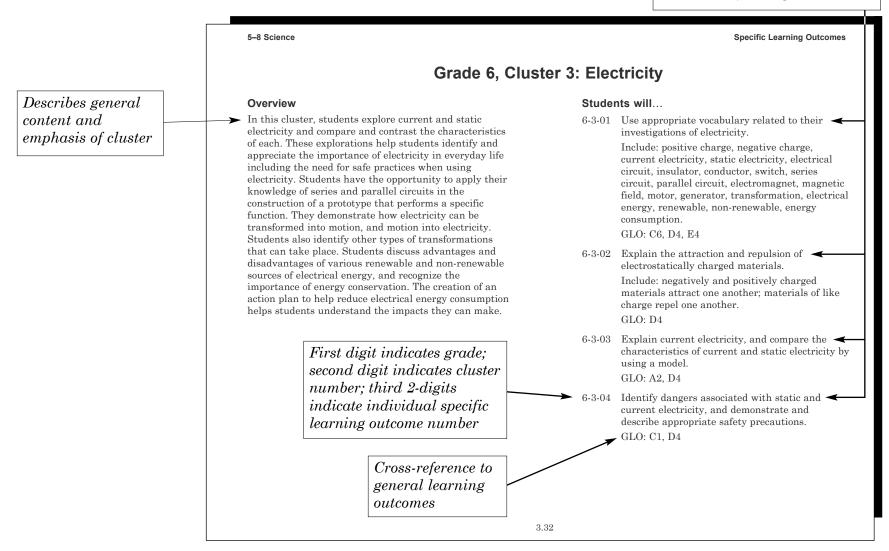
Figure 5: Cluster Titles

Guide to Reading Science Specific Learning Outcomes





Specific learning outcome statements define what students are expected to achieve at the end of each grade



6-3-05	List electrical devices used at home, at school, and in the community, and identify the human needs that they fulfill.	6-3-11	Use the design process to construct an electrical circuit that performs a useful function. <i>Examples: doorbell, alarm, motorized toy,</i>	Examples: Provide ideas of
	Examples: heat, light, communication, movement GLO: B1, B2, D4		<i>game</i> GLO: C3, D4	what could be included
6-3-06	Develop a definition of an electrical circuit, based on classroom explorations.	6-3-12	Demonstrate, using a simple electromagnet constructed in class, that an electric current can create a magnetic field.	(non-mandatory)
	Include: an electrical circuit is a continuous path		GLO: C2, D4	
	for charges and must contain a power source and a conductor. GLO: C2, D4	6-3-13	Explore motors and generators to determine that electromagnets transform electricity into motion, and motion into electricity.	
6-3-07	Experiment to classify a variety of materials as insulators or conductors.		GLO: A5, D4, E2, E4	
	GLO: C2, D3, D4, E1	6-3-14	Identify forms of energy that may result from the transformation of electrical energy, and	
6-3-08	Demonstrate and describe the function of switches in electrical circuits.		recognize that energy can only be changed from one form into another, not created or destroyed.	
	GLO: D4		Include: light, heat, sound, motion. GLO: D4, E4	
6-3-09	Construct and diagram simple series circuits and simple parallel circuits.	6-3-15	Identify the two major sources of electrical	T 1 1
	GLO: C2, C6, D4, E1		energy, and provide examples of each.	Include: Indicates a
6-3-10	Explore to determine factors that affect bulb brightness in simple series and parallel circuits.		Include: chemical sources such as batteries; electromagnetic sources such as turbine motion caused by wind, falling water, and steam.	mandatory
	Include: number of bulbs, number of batteries, placement of bulbs and batteries.		GLO: B1, D4, E4	component of the specific learning
	GLO: C2, D4			outcome

3.33

Grade 5, Cluster 0: Overall Skills and Attitudes

Overview

Cluster 0* comprises nine categories of specific student learning outcomes (SLOs) that describe the skills and attitudes involved in scientific inquiry, the design process, or both.

In scientific inquiry at Grades 5 and 6, students begin to develop the concept of a fair test. This includes developing a prediction/hypothesis that identifies a cause and effect relationship; controlling variables; repeating measurements to increase accuracy and reliability; and drawing conclusions that support or reject their initial predictions/hypotheses. In the design process, students continue to identify and address practical problems through the construction of a prototype. Increasingly sophisticated criteria are used to analyze a prototype, including use of recycled materials, cost, and reliability. Students begin to apply their problem-solving skills in the evaluation of consumer products based on identified criteria in order to determine the best product for a specific purpose. For example, in choosing between pre-packaged pizzas, the various factors of cost, nutritional value, and packaging may influence students' evaluation of the product.

Although the thematic clusters (Clusters 1 to 4) include certain skills and attitudes, Cluster 0 fully defines scientific inquiry and design process skills and attitudes at each grade level. Teachers should select appropriate contexts to introduce and reinforce Cluster 0 SLOs over the course of the school year. To assist in planning and to facilitate curricular integration, many SLOs within Cluster 0 are accompanied by links to SLOs in other subject areas, specifically English language arts (ELA) and mathematics (Math). There are also links to *Technology As a Foundation Skill Area* (TFS).

Students will...

Initiating

Researching

Scientific Inquirv Design Process 5-0-1c Identify practical 5-0-1a Formulate, with problems to solve. guidance, specific questions Examples: How can I that lead to investigations. determine the mass of air? Include: rephrase questions Which prepared pizza to a testable form, focus should I buy?... research questions. GLO: C3 GLO: A1, C2 (ELA Grade 5, 3.1.1; Math: SP-I.1.5) 5-0-1b Identify various 5-0-1d Identify various methods for finding the methods to solve a answer to a specific practical problem, and question and, with select and justify one to guidance, select one to implement. implement. Examples: constructing **Examples:** generating and testing a prototype; experimental data; evaluating consumer products; accessing accessing information from a variety of information from a variety sources... of sources... GLO: C2 (ELA Grade 5, 3.2.2; GLO: C3 Math: SP-II.1.5) (Math: SP-II.1.5) 5-0-2a Access information using a variety of sources.

5-0-2a Access information using a variety of sources. Examples: libraries, magazines, community resource people, outdoor experiences, videos, CD-ROMs, Internet... GLO: C6 (ELA Grade 5, 3.2.3; Math: SP-II.3.1) 5-0-2b Review information to determine its usefulness, using predetermined criteria. GLO: C6, C8 5-0-2c Record information in own words and reference sources appropriately. GLO: C6 (ELA Grade 5, 3.3.2)

^{*} Cluster 0: Overall Skills and Attitudes are also presented as part of a Grades 5 to 8 chart (separate attachment).

	Scientific Inquiry	Design Process		Scientific Inquiry	Design Process
	5-0-3a Formulate, with guidance, a prediction/hypothesis that identifies a cause and effect relationship. GLO: A2, C2 (Math: SP-I.1.5)	5-0-3d Develop criteria to evaluate a prototype or consumer product. Include: function, aesthetics, use of recycled materials, cost, reliability.	rding	5-0-5a Make observations that are relevant to a specific question. GLO: A1, A2, C2	5-0-5b Test a prototype or consumer product, using predetermined criteria. GLO: C3, C5
Planning	5-0-3b Identify variables that might have an impact on their experiments and, with guidance, variables to hold constant to ensure a fair test. GLO: A2, C2		 5-0-5c Select and use tools and instruments to observe, measure, and construct. Include: balance, thermometer, spring scale, weather instruments. GLO: C2, C3, C5 5-0-5d Evaluate the appropriateness of units and measuring tools in practical contexts. 		
	5-0-3c Create a written plan to answer a specific question. Include: apparatus, materials, safety considerations, steps to follow. GLO: C2 (ELA Grade 5, 3.1.4)	5-0-3e Create a written plan to solve a problem. Include: materials, safety considerations, labelled diagrams of top and side views, steps to follow. GLO: C1, C3, C6	ty dia state	 GLO: C2, C5 (Math: SS-I.1.5) 5-0-5e Estimate and measure mass/weight, length, volume, and temperature using SI and other standard units. GLO: C2, C5 (Math: SS-IV.1.5, SS-III.1.5, SS-I.1.5, SS-VIII.4.3) 5-0-5f Record and organize observations in a variety of ways. Examples: point-form notes, sentences, labelled diagrams, charts, ordered lists of data, frequency 	
a Plan	5-0-4a Carry out, with guidance, procedures that comprise a fair test. Include: controlling variables, repeating measurements to increase accuracy and reliability. GLO: C2	5-0-4b Construct a prototype. GLO: C3	preting	display data, and interpret and evaluate these and other graphs. <i>Examples: bar graphs,</i> <i>frequency tallies, line</i> <i>plots, broken line graphs</i>	5-0-6d Identify and make improvements to a prototype, and explain the rationale for the changes. GLO: C3, C4
Implementing	5-0-4c Work cooperatively with group members to carry out a plan, and troubleshoot problems as they arise. GLO: C7 (ELA Grade 5, 5.2.2) 5-0-4d Assume various roles and share responsibilities as group members. GLO: C7 (ELA Grade 5, 5.2.2) 5-0-4e Use tools and materials in a manner that ensures personal safety and the safety of others. Include: keeping an uncluttered workspace; putting equipment away after its use; handling glassware with care. GLO: C1		and Inter	GLO: C2, C6 (ELA Grade 5, 3.3.1; Math: SP-II.1.5, SP-III.2.5, SP-IV.1.5; TFS: 4.2.2–4.2.6)	
mplem			Analyzing a	5-0-6c Identify and suggest explanations for patterns and discrepancies in data.	5-0-6e Evaluate the strengths and weaknesses of a consumer product,
			Analy	GLO: A1, A2, C2, C5	based on predetermined criteria. GLO: C3, C4
				5-0-6f Evaluate the methods u solve a problem. GLO: C2, C3	•

Stu	dents will Scientific Inquiry	Design Process		Scientific Inquiry	Design Process
	5-0-7a Draw, with guidance, a conclusion that explains investigation results. Include: explaining patterns in data; supporting or rejecting a prediction/hypothesis.	5-0-7d Propose and justify a solution to the initial problem. GLO: C3		5-0-8a Recognize that science is a way of answering questions about the world and that there are questions that science cannot answer. GLO: A1, A3	5-0-8c Recognize that technology is a way of solving problems in response to human needs. GLO: A3, B2
	GLO: A1, A2, C2 (ELA Grade 5, 3.3.4)			5-0-8b Identify examples of scientific knowledge that	5-0-8d Provide examples of technologies from the past
	5-0-7b Base conclusions on evidence rather than pre- conceived ideas or hunches. GLO: C2, C4		Technology	have developed as a result of the gradual accumulation of evidence. GLO: A2	and describe how they have evolved over time. GLO: B1
and Applying	5-0-7c Identify, with guidance, a new prediction/hypothesis, based on investigation results. GLO: A1, C2 (ELA Grade 5, 3.3.4)	5-0-7e Identify new practical problems to solve. GLO: C3	and	5-0-8e Describe hobbies and careers related to science and technology. GLO: B4 5-0-8f Recognize that science is organized into specialized disciplines. GLO: A1, B4	
Concluding a	5-0-7f Use prior knowledge and experiences selectively to make sense of new information in a variety of contexts. GLO: A2, C4 (ELA Grade 5, 1.2.1)		ig on Science	5-0-8g Describe positive and n and technological endeavours	
U	5-0-7g Communicate methods, knowledge in a variety of way <i>Examples: oral, written, mul</i> GLO: C6 (ELA Grade 5, 4.4.1; TFS: 3.2.2	timedia presentations	Reflecting		
	5-0-7h Identify, with guidance, investigation results. GLO: C4	potential applications of			

	Scientific Inquiry Design Process
es	5-0-9a Appreciate that women and men of diverse cultural backgrounds can contribute equally to science. GLO: A4
	5-0-9b Show interest in the activities of individuals working in scientific and technological fields. GLO: B4
Attitud	5-0-9c Demonstrate confidence in their ability to carry out investigations. GLO: C5
Technological Attitudes	5-0-9d Appreciate the importance of creativity, accuracy, honesty, and perseverance as scientific and technological habits of mind. GLO: C5
Scientific and	5-0-9e Be sensitive to and develop a sense of responsibility for the welfare of other humans, other living things, and the environment. GLO: B5
	5-0-9f Frequently and thoughtfully evaluate the potential consequences of their actions. GLO: B5, C4
Demonstrating	
Ē	

Grade 5, Cluster 1: Maintaining a Healthy Body

Overview

The study of the human body at Grade 5 focusses on the maintenance of good health. Students learn about the role that nutrients play, and how to plan balanced and nutritious meals using Canada's Food Guide to Healthy *Eating.* Students gain experience in interpreting nutritional information on food labels, and in evaluating images presented by the media. A study of the major body systems and their role in the healthy functioning of the human body helps students to appreciate the nature and function of each, and the interrelationships that exist between systems. Students explore how lifestyle choices and environmental factors can affect personal health.

Students will...

5-1-01 Use appropriate vocabulary related to their investigations of human health.

> Include: nutrients; carbohydrates; proteins; fats; vitamins; minerals; Canada's Food Guide to *Healthy Eating*; food group; serving size; terms related to the digestive, skeletal, muscular, nervous, integumentary, respiratory, and circulatory systems.

GLO: B3, C6, D1

5 - 1 - 02Interpret nutritional information found on food labels.

> Examples: ingredient proportions, identification of potential allergens, information related to energy content and nutrients... GLO: B3, C4, C5, C8

5-1-03 Describe the types of nutrients in foods and their function in maintaining a healthy body. Include: carbohydrates, proteins, fats, vitamins, minerals.

GLO: B3, D1

5-1-04 Evaluate a daily menu plan and suggest changes to make it align more closely with Canada's Food Guide to Healthy Eating. Include: serving size recommendations according

to age for each food group.

GLO: B3, C3, C4, C8

5-1-05 Evaluate prepared food products using the design process.*Examples: frozen pizza, snack foods, beverages...*

GLO: B3, C3, C4, C8

- 5-1-06 Identify the major components of the digestive system, and describe its role in the human body. Include: teeth, mouth, esophagus, stomach, and intestines break down food. GLO: D1, E2,
- 5-1-07 Identify the major components of the skeletal, muscular, and nervous systems, and describe the role of each system in the human body.

Include: the skeleton provides protection and support; muscles, tendons, and ligaments enable movement; brain, spinal cord, and nerves receive sensory input, process information, and send out signals.

GLO: D1, E2

- 5-1-08 Identify skin as the major component of the integumentary system, and describe its role in protecting and supporting the human body. GLO: D1, E2
- 5-1-09 Identify components of the human body's defenses against infections, and describe their role in defending the body against infection.
 Include: tears, saliva, skin, white blood cells.
 GLO: D1, E2

5-1-10 Identify the major components of the respiratory and circulatory systems, and describe the role of each system in the human body.

> Include: the nose, trachea, and lungs take in oxygen and expel carbon dioxide; the heart, blood vessels, and blood transport oxygen, nutrients, and waste products such as carbon dioxide.

GLO: D1, E2

5-1-11 Describe how the human body gets rid of waste. Include: kidneys filter blood and dispose of waste as urine; lungs give off waste carbon dioxide; the rectum collects and expels undigested food matter.

GLO: D1, E2

5-1-12 Give examples of how systems of the human body work together.

Examples: the circulatory system transports nutrients from the digestive system and oxygen from the respiratory system to the muscular system...

GLO: D1, E2

5-1-13 Identify and describe factors necessary to maintain a healthy body.

Include: daily physical activity, a balanced diet, fluid replacement, adequate sleep, appropriate hygiene practices, regular check-ups. GLO: B3, C4, D1

Grade 5, Cluster 1: Maintaining a Healthy Body (continued)

5-1-14 Evaluate information related to body image and health from media sources for science content and bias.

> Examples: glamorization of smoking in movies, promotion of unrealistic role models in magazines, trivialization of scientific information on television...

GLO: B3, C4, C5, C8

5-1-15 Explain how human health may be affected by lifestyle choices and natural- and human-caused environmental factors.

Include: smoking and poor air quality may cause respiratory disorders; unhealthy eating and physical inactivity may lead to diabetes or heart disease; prolonged exposure to the Sun can cause skin cancer.

GLO: B3, B5, C4, D1

Notes

Grade 5, Cluster 2: Properties of and Changes in Substances

Overview

In this cluster, students deepen their understanding of the characteristics and properties of substances, and the changes that occur in substances in different situations. Through their explorations, students identify the three states of matter — solids, liquids, and gases — and describe the properties of each. Students observe examples of reversible and non-reversible changes including changes of state. Students also investigate how the characteristics and properties of substances are altered during physical and chemical changes. Students identify examples of these changes in the world around them. Safety practices related to chemical products in the home are addressed. Students evaluate household products by using criteria such as efficiency, cost, and environmental impact.

Students will...

5-2-01 Use appropriate vocabulary related to their investigations of properties of, and changes in, substances.

Include: characteristic, property, substance, matter, volume, state, solid, liquid, gas, reversible and non-reversible changes, physical change, chemical change, chemical product, raw material.

GLO: C6, D3

- 5-2-02 Identify characteristics and properties that allow substances to be distinguished from one another. *Examples: texture, hardness, flexibility, strength, buoyancy, solubility, colour, mass/weight for the same volume...*GLO: D3, E1
- 5-2-03 Investigate to determine how characteristics and properties of substances may change when they interact with one other.

Examples: baking soda in vinegar produces a gas; adding flour to water produces a sticky paste...

GLO: C2, D3, E3

5-2-04 Recognize that matter is anything that has mass/weight and takes up space. GLO: D3

5–8 Science

5-2-05 Identify properties of the three states of matter. Include: solids have definite volume and hold their shape; liquids have definite volume but take the shape of their container; gases have no definite volume and take the volume and shape of their container.

GLO: D3

5-2-06 Experiment to compare the mass/weight of a substance in its liquid and solid states.

Examples: compare the mass of ice cubes with the mass of the liquid that results when they melt... GLO: C2, D3, E3

5-2-07 Demonstrate that the mass/weight of a whole object is equal to the sum of the mass/weight of its parts.

Examples: compare the mass/weight of a pencil case and its contents with that of the individual components weighed separately and added together...

GLO: C2, D3, E3

- 5-2-08 Demonstrate that changes of state are reversible through the addition or removal of heat. Include: melting, freezing/solidification, condensation, evaporation. GLO: D3, E3, E4
- 5-2-09 Explore to identify reversible and non-reversible changes that can be made to substances.

Examples: reversible — folding paper, mixing baking soda and marbles; non-reversible cutting paper, mixing baking soda and vinegar... GLO: C2, D3, E3

- 5-2-10 Recognize that a physical change alters the characteristics of a substance without producing a new substance, and that a chemical change produces a new substance with distinct characteristics and properties. GLO: D3, E3
- 5-2-11 Observe examples of changes in substances, classify them as physical or chemical changes, and justify the designation.

Examples: physical — bending a nail, chopping wood, chewing food; chemical — rusting of a nail, burning wood, cooking food... GLO: C2. D3. E3

5-2-12 Identify potentially harmful chemical products used at home, and describe practices to ensure personal safety.

Include: use of products with parental supervision, recognition of safety symbols, procedures to follow in case of an emergency, proper storage of chemical products. GLO: B1, C1, D3

5-2-13 Evaluate household chemical products using the design process. *Examples: glass-cleaner, laundry soap, toothpaste...*

GLO: B5, C3, C4, C8

5-2-14 Research and describe how raw materials are transformed into useful products. *Examples: food processing, oil refining, paper milling, plastic moulding, gold smelting...*GLO: B1, B4, C2, E3

Grade 5, Cluster 3: Forces and Simple Machines

Overview

In this cluster, students increase their understanding of forces through the study of simple machines. Emphasis is placed on investigating a variety of simple machines and recognizing their usefulness for moving and lifting loads. Students explore how simple machines are used in daily life, and they identify advantages and disadvantages of using simple machines for a given task. Students apply their knowledge of simple machines by designing, constructing, and evaluating a prototype.

Students will...

- 5-3-01 Use appropriate vocabulary related to their investigations of forces and simple machines.
 Include: applied force, balanced and unbalanced forces, fulcrum, load, friction, terms related to types of simple machines.
 GLO: C6, D4
- 5-3-02 Describe, using diagrams, the forces acting on an object and the effects of increasing or decreasing them.

Include: force arrows representing direction and relative strength of forces acting in the same plane, balanced and unbalanced forces.

GLO: C6, D4

5-3-03 Investigate a variety of levers used to accomplish particular tasks in order to compare them qualitatively with respect to fulcrum position, applied force, and load.

Include: first-class, second-class, and third-class levers.

GLO: C2, D4, E1

5-3-04 Identify objects in the school and at home that use wheels and axles, and describe the forces involved.

Examples: doorknob, manual pencil sharpener, hinge, bicycle... GLO: B1, D4, E1

- 5-3-05 Recognize that a gear is a wheel and axle used to turn another wheel and axle. GLO: D4, E2
- 5-3-06 Identify common devices and systems that incorporate pulleys and/or gears. GLO: A5, B1, D4, E1
- 5-3-07 Explore to determine how the direction and amount of the applied force and the speed of rotation vary within a two-gear system. GLO: C2, D4, E2
- 5-3-08 Compare, quantitatively, the force required to lift a load using a pulley system versus a single fixed pulley, and recognize the relationship between the force required and the distance over which the force is applied.

Include: a system of pulleys reduces the force required while increasing the distance over which the force is applied; a single fixed pulley requires a greater force but applies it over a shorter distance.

GLO: C2, D4, E2

5-3-09 Identify and make modifications to their own pulley and/or gear systems to improve how they move loads.

Include: reducing friction.

GLO: C3, D4, E2

5-3-10 Identify and describe types of simple machines. Include: levers, wheel and axle, pulley, gear, inclined plane, screw, wedge. GLO: D4

- 5-3-11 Describe the advantage of using simple machines to move or lift a given load.
 Include: to decrease the force required; to increase the resulting force; to change the direction of the applied force.
 GLO: D4
- 5-3-12 Investigate to identify advantages and disadvantages of using different simple machines to accomplish the same task. *Examples: using a pulley, inclined plane, or lever to move a piano to the second floor...*GLO: B1, C2, C4, D4
- 5-3-13 Compare devices that use variations of simple machines to accomplish similar tasks. *Examples: a short- or long-handled pump, a racing or mountain bicycle...*GLO: B1, C3, C4, D4
- 5-3-14 Use the design process to construct a prototype containing a system of two or more different simple machines that move in a controlled way to perform a specific function. GLO: C3, D4, E2

Grade 5, Cluster 4: Weather

Overview

In this cluster, students learn that daily weather conditions are not the result of random occurrences, but of global systems that can be predicted on a short-term and a seasonal basis. Through observations and measurements, students investigate the properties of air and other aspects of daily weather. Students learn to interpret public weather reports and investigate the usefulness of various ways of predicting the weather. Understanding the meaning of severe weather forecasts and the preparations to ensure personal safety are emphasized. Students recognize the role of technology in increasing scientific understanding of weather while appreciating the limitations in accurately predicting long-term weather trends. They also investigate factors that influence climate in Manitoba and across Canada.

Students will...

5-4-01 Use appropriate vocabulary related to their investigations of weather.

Include: weather; properties; volume; pressure; air masses; fronts; weather instrument; severe weather; forecast; accuracy; water cycle; climate; terms related to public weather reports, and cloud formations.

GLO: C6, D5

5-4-02 Describe how weather conditions may affect the activities of humans and other animals.

Examples: heavy rainfall may cause roads to wash out; stormy conditions may prevent a space shuttle launching; in excessive heat cattle may produce less milk...

GLO: D5

5-4-03 Describe properties of air.

Include: has mass/weight and volume; expands to fill a space; expands and rises when heated; contracts and sinks when cooled; exerts pressure; moves from areas of high pressure to areas of low pressure. GLO: D3 5-4-04 Recognize that warm and cold air masses are important components of weather, and describe what happens when these air masses meet along a front.

> Include: in a cold front the cold air mass slides under a warm air mass, pushing the warm air upwards; in a warm front the warm moist air slides up over a cold air mass.

GLO: D5, E2

5-4-05 Use the design process to construct a weather instrument.

Examples: an instrument that measures wind direction, wind speed, rainfall...

GLO: C3, D5

5-4-06 Observe and measure local weather conditions over a period of time, using student-constructed or standard instruments, and record and analyze these data.

GLO: A2, C2, C5, D5

- 5-4-07 Identify and describe components of public weather reports from a variety of sources. Include: temperature; relative humidity; wind speed and direction; wind chill; barometric pressure; humidex; cloud cover; ultraviolet index; warm and cold fronts; amount, types, and probability of precipitation. GLO: C6, D5
- 5-4-08 Describe the key features of a variety of weather phenomena.

Examples: wind speed and precipitation of blizzards...

GLO: D5, E1, E2

5-4-09 Provide examples of severe weather forecasts, and describe preparations for ensuring personal safety during severe weather and related natural disasters.

> Examples: tornado, thunderstorm, blizzard, extreme wind chill, flood, forest fire... GLO: B3, C1, D5

5-4-10 Investigate various ways of predicting weather, and evaluate their usefulness. Examples: weather-related sayings, traditional knowledge, folk knowledge, observations of the

> natural environment... GLO: A2, A4, B2, C8

5-4-11 Contrast the accuracy of short- and long-term weather forecasts, and discuss possible reasons for the discrepancies.

Include: long-term forecasts may not be accurate as weather is a complex natural phenomenon that science is not yet able to predict accurately. GLO: A1, C2

5-4-12 Describe examples of technological advances that have enabled humans to deepen their scientific understanding of weather and improve the accuracy of weather predictions.

> Examples: satellites collect data that scientists analyze to increase understanding of global weather patterns; computerized models predict weather...

GLO: A2, A5, B1, D5

Grade 5, Cluster 4: Weather (continued)

5-4-13 Explain how the transfer of energy from the Sun affects weather conditions.

Include: the Sun's energy evaporates water and warms the Earth's land, water, and air on a daily basis. GLO: D4, D5, E4

- 5-4-14 Explain how clouds form, and relate cloud formation and precipitation to the water cycle. GLO: D5, E2
- 5-4-15 Identify and describe common cloud formations. Include: cumulus, cirrus, stratus. GLO: D5, E1
- 5-4-16 Differentiate between weather and climate.
 Include: weather includes the atmospheric conditions existing at a particular time and place; climate describes the long-term weather trend of a particular region.
 GLO: D5, E1
- 5-4-17 Identify factors that influence weather and climate in Manitoba and across Canada, and describe their impacts.

Examples: jet stream, proximity to water, elevation, chinook...

GLO: D5, E2

5-4-18 Recognize that climates around the world are ever changing, and identify possible explanations.

Examples: volcanic eruptions, ozone depletion, greenhouse effect, El Niño, deforestation... GLO: B5, D5, E2, E3 Notes

Grade 6, Cluster 0: Overall Skills and Attitudes

Overview

Cluster 0* comprises nine categories of specific student learning outcomes (SLOs) that describe the skills and attitudes involved in scientific inquiry, the design process, or both.

In scientific inquiry at Grades 5 and 6, students begin to develop the concept of a fair test. This includes developing a prediction/hypothesis that identifies a cause and effect relationship; controlling variables; repeating measurements to increase accuracy and reliability; and drawing conclusions that support or reject their initial predictions/hypotheses. In the design process, students continue to identify and address practical problems through the construction of a prototype. Increasingly sophisticated criteria are used to analyze a prototype, including use of recycled materials, cost, and reliability. Students begin to apply their problem-solving skills in the evaluation of consumer products based on identified criteria in order to determine the best product for a specific purpose. For example, in choosing between pre-packaged pizzas, the various factors of cost, nutritional value, and packaging may influence students' evaluation of the product.

Although the thematic clusters (Clusters 1 to 4) include certain skills and attitudes, Cluster 0 fully defines scientific inquiry and design process skills and attitudes at each grade. Teachers should select appropriate contexts to introduce and reinforce Cluster 0 SLOs over the course of the school year. To assist in planning and to facilitate curricular integration, many SLOs within Cluster 0 are accompanied by links to SLOs in other subject areas, specifically English language arts (ELA) and mathematics (Math). There are also links to *Technology As a Foundation Skill Area* (TFS).

Students will.

	dents will Scientific Inquiry	Design Process		
	6-0-1a Formulate specific questions that lead to investigations. Include: rephrase questions to a testable form; focus research questions. GLO: A1, C2 (ELA Grade 6, 3.1.2; Math: SP-I.1.6)	6-0-1c Identify practical problems to solve. Examples: How can I make a hot-air balloon? Which type of light bulb should I buy? GLO: C3		
Initiating	6-0-1b Identify various methods for finding the answer to a specific question and select one to implement. <i>Examples: generating</i> <i>experimental data;</i> <i>accessing information</i> <i>from a variety of sources</i> GLO: C2 (ELA Grade 6, 3.2.2; Math: SP-I.2.6, SP-II.1.6)	6-0-1d C Identify various methods to solve a practical problem, and select and justify one to implement. Examples: constructing and testing a prototype; evaluating consumer products; accessing information from a variety of sources GLO: C3 (Math: SP-I.2.6, SP-II.1.6)		
Researching	 6-0-2a C Access information using a variety of sources. Examples: libraries, magazines, community resource people, outdoor experiences, videos, CD-ROMs, Internet GLO: C6 (ELA Grade 6, 3.2.2; Math: SP-II.1.6; TFS 2.2.1) 6-0-2b C Review information to determine its usefulness, using predetermined criteria. GLO: C6, C8 (ELA Grade 6, 3.2.3) 6-0-2c Make notes on a topic, combining information from more than one source and referencing sources appropriately GLO: C6 (ELA Grade 6, 3.3.2) 			

^{*} Cluster 0: Overall Skills and Attitudes are also presented as part of a Grades 5 to 8 chart (separate attachment).

	Scientific Inquiry	Design Process	_	Scientific Inquiry	Design Process
	6-0-3a Formulate a prediction/hypothesis that identifies a cause and effect relationship. GLO: A2, C2			6-0-5a C Make observations that are relevant to a specific question. GLO: A1, A2, C2	6-0-5b C Test a prototype or consumer product, using predetermined criteria. GLO: C3, C5
	(Math: SP-I.1.6) 6-0-3b Identify variables that might have an impact on	6-0-3d C Develop criteria to evaluate a prototype or consumer product.	6-0-5c Select and use tools and instruments to ol measure, and construct. <i>Examples: hand lens, telescope, binoculars</i> GLO: C2, C3, C5		
Planning	their experiments, and variables to hold constant to ensure a fair test. GLO: A2, C22	Include: function, aesthetics, use of recycled materials, cost, reliability. GLO: C3	5 u	6-0-5d C Evaluate the approp measuring tools in practical c GLO: C2, C5 (Math: SS-I.1.6)	
	6-0-3c C Create a written plan to answer a specific question. Include: apparatus, materials, safety considerations, steps to follow. GLO: C1, C2 (ELA Grade 6, 3.1.4)	6-0-3e C Create a written plan to solve a problem. Include: materials, safety considerations, labelled diagrams of top and side views, steps to follow. GLO: C1, C3, C6	Measuring, Recording	 6-0-5e Estimate and measure accurately using SI and other standard units. GLO: C2, C5 (Math: SS-IV.1.6, SS-III.1.5, SS-I.1.5) 6-0-5f C Record and organize observations in a variety of ways. Examples: point-form notes, sentences, labelled diagrams, charts, ordered lists of data, frequency diagrams, spread sheets 	
g a Plan	6-0-4a Carry out procedures that comprise a fair test. Include: controlling variables; repeating measurements to increase accuracy and reliability. GLO: C2	6-0-4b ℃ Construct a prototype. GLO: C3	Observing, I	GLO: C2, C6 (ELA Grade 6, 3.3.1; Math: SP	·III.2.6)
Implementing	6-0-4c C Work cooperatively with group members to carry out a plan, and troubleshoot problems as they arise. GLO: C7 (ELA Grade 6, 5.2.2)				
mple	6-0-4d Assume various roles to achieve group goals. GLO: C7 (ELA Grade 6, 5.2.2)				
	6-0-4e C Use tools and materi personal safety and the safety Include: keeping an uncluttere equipment away after its use; GLO: C1	of others.			

Students will...

	nts will Scientific Inquiry	Design Process		Scientific Inquiry	Design Process
	6-0-6a Construct graphs to display data, and interpret and evaluate these and other graphs. <i>Examples: frequency</i> <i>tallies, histograms,</i> <i>double-bar graphs, stem-</i> <i>and-leaf plots</i> GLO: C2, C6	6-0-6d ⊂ Identify and make improvements to a prototype, and explain the rationale for the changes. GLO: C3, C4	provements to a ototype, and explain the ionale for the changes. 0: C3, C4	6-0-7a Draw a conclusion that explains investigation results. Include: explaining patterns in data; supporting or rejecting a prediction/hypothesis. GLO: A1, A2, C2 (ELA Grade 6, 3.3.4)	6-0-7d C Propose and justify a solution to the initial problem. GLO: C3
D	(ELA Grade 6, 3.3.1; Math: SP-II.2.5, SP-III.2.6, SP-IV.1.6; TFS: 4.2.2—4.2.6) 6-0-6c C Identify and	6-0-6e C Evaluate the		6-0-7b C Base conclusions on evidence rather than pre- conceived ideas or hunches. GLO: C2, C4	
l Interpreting	suggest explanations for patterns and discrepancies in data.strengths and weaknesses of a consumer product, based on predetermined criteria.GLO: A1, A2, C2, C5GLO: C3, C4	Concluding and Applying	6-0-7c Identify a new prediction/hypothesis based on investigation results. GLO: A1, C2 (ELA Grade 6, 3.3.4)	6-0-7e C Identify new practical problems to solve. GLO: C3	
Analyzing and I	6-0-6f C Evaluate the methods used to answer a question or solve a problem. GLO: C2, C3 (ELA Grade 6, 3.3.4)				
An			C	6-0-7g C Communicate metho new knowledge in a variety of <i>Examples: oral, written, mu</i> GLO: C6 (ELA Grade 6, 4.4.1; TFS: 3.2.2	ways. Itimedia presentations
				6-0-7h Identify potential applic GLO: C4	ations of investigation results.

	-0-9a C Appreciate that women and	
answering questions about the world, and that there are questions that science cannot answer. GLO: A1, A3 solving problems in response to human needs. GLO: A3, B2 GI 6-0-8b C Identify examples of scientific knowledge that have developed as a result of the gradual accumulation of evidence. GLO: A2 6-0-8d C Provide examples of technologies from the past and describe how they have evolved over time. GLO: B1 6-0-8d C Provide examples of technologies from the past and describe how they have evolved over time. GLO: B1 6-0-8d C Provide examples of technologies from the past and describe how they have evolved over time. GLO: B1 90 6-0-8e C Describe hobbies and careers related to science and technology. GLO: B4 Tep fee fee foe they have evolved over time. GLO: B4 10 6-0-8f C Recognize that science is organized into specialized disciplines. GLO: A1, B4 10 10	ackgrounds can contribute equally to SLO: A4 S-0-9b C Show interest in the activitie vorking in scientific and technological SLO: B4 S-0-9c C Demonstrate confidence in to nvestigations. SLO: C5 S-0-9d C Appreciate the importance of ionesty, and perseverance as scientific abits of mind. SLO: C5 S-0-9e C Be sensitive to and develop esponsibility for the welfare of other hings, and the environment. SLO: B5 S-0-9f C Frequently and thoughtfully consequences of their actions. SLO: B5, C4	o science. es of individuals al fields. their ability to carry out of creativity, accuracy, fic and technological a sense of humans, other living

Grade 6, Cluster 1: Diversity of Living Things

Overview

In this cluster, students develop an appreciation of the diversity of living things. Students study a variety of classification systems, and construct and use their own as well as those developed by others. In doing so, they recognize the advantages and disadvantages of classification systems in organizing information. The animal kingdom provides a specific focus with students investigating different types of animals to understand where they fit in the classification of living things. Students compare and contrast the adaptations of closely related vertebrates living in different habitats, and the adaptations of vertebrates living today with those that lived in the past. Students learn about the contributions of individual scientists who have increased our understanding of the diversity of living things.

Students will...

6-1-01 Use appropriate vocabulary related to their investigations of the diversity of living things.
Include: classification system, classification key, paleontologist, terms related to names of kingdoms and types of vertebrates and invertebrates.

GLO: C6, D1

6-1-02 Describe various kinds of classification systems used in everyday life, and identify related advantages and disadvantages.

Examples: organization of phone numbers in a phone book, books in a library, groceries in a supermarket...

GLO: B1, B2, E1, E2

6-1-03 Develop a system to classify common objects or living things into groups and subgroups, and explain the reasoning used in the system's development.

GLO: A1, C2, E1, E2

- 6-1-04 Identify living things using an existing classification key, and explain the rationale used. *Examples: identification of birds, butterflies, animal tracks, winter twigs...*GLO: A1, C2, D1, E2
- 6-1-05 Identify advantages and disadvantages of having a common classification system for living things, and recognize that the system changes as new evidence comes to light.

GLO: A1, A2, D1, E2

6-1-06 Identify the five kingdoms commonly used for the classification of living things, and provide examples of organisms from each to illustrate the diversity of living things.Include: monerans, protists, fungi, plants,

animals.

GLO: A1, D1, E1, E2

6-1-07 Recognize that many living things are difficult to see with the unaided eye, and observe and describe some examples.GLO: C2, D1, E1

6-1-08 Observe and describe the diversity of living things within the local environment.Include: fungi, plants, animals.GLO: A1, C2, D1, E1

6-1-09 Recognize that the animal kingdom is divided into two groups, vertebrates and invertebrates, and differentiate between the two.

Include: vertebrates have backbones, invertebrates do not. GLO: D1, E1

6-1-10 Provide examples of a variety of invertebrates to illustrate their diversity.

Include: sponges, worms, molluscs, arthropods. GLO: D1, E1

6-1-11 Compare and contrast adaptations of common arthropods, and describe how these adaptations enable them to live in particular habitats. GLO: D1, D2, E1

- 6-1-12 Classify vertebrates as fishes, amphibians, reptiles, birds, and mammals, and provide examples to illustrate the diversity within each group.
 GLO: D1, E1
- 6-1-13 Compare and contrast the adaptations of closely related vertebrates living in different habitats, and suggest reasons that explain these adaptations.GLO: D1, D2, E1

6-1-14 Identify, based on evidence gathered by paleontologists, similarities and differences in animals living today and those that lived in the past.

Examples: archaeopteryx and modern birds... GLO: A1, A2, E1, E3

6-1-15 Identify and describe contributions of scientists and naturalists who have increased our understanding of the diversity of living things. GLO: A2, A4, B4, D1

Grade 6, Cluster 2: Flight

Overview

In this cluster, a study of the properties of fluids helps students to understand how flight can be achieved. Through the testing of models, students explore how the forces of thrust, drag, lift, and gravity act on living things or devices that fly through the air. They learn how specific adaptations or modifications can alter lift or drag. Different means of propulsion are compared and the use of unbalanced forces to steer aircraft and spacecraft are described. Students apply their understanding of forces and flight through the construction of a prototype that flies and meets specific performance criteria. Students also examine the history of the development of air travel and identify its impact on the way people work and live.

Students will...

- 6-2-01 Use appropriate vocabulary related to their investigations of flight.
 Include: fluid, pressure, lift, gravity, thrust, drag, Bernoulli's Principle, propulsion, unbalanced forces.
 GLO: C6, D4
- 6-2-02 Describe properties of fluids using air and water as examples, and identify manifestations of these properties in daily life.

Include: air and water flow and exert pressure; objects can flow through air and water; warm air and water rise.

GLO: B1, D3, E1

6-2-03 Identify adaptations that enable living things to propel themselves through air, water, or to be transported by the wind.

> Examples: the streamlined shape of dolphins and barn swallows, the helicopter-like motion of the winged fruit of maple trees, the parachuteshaped fruit of dandelions...

GLO: D1, D4, E1

6-2-04 Recognize that in order for devices or living things to fly they must have sufficient lift to overcome the downward force of gravity, and that the force of gravity increases as mass increases. GLO: D4

GLU: I

6-2-05 Describe how "lighter-than-air flying devices" are able to achieve lift. Include: hot-air balloons, helium balloons.GLO: D4

6-2-06 Test models of aircraft to observe Bernoulli's Principle.Include: the shape of a wing affects the speed of airflow, creating lift in a "heavier-than-air flying device."

GLO: C2, C3, D3, D4

- 6-2-07 Explain how Bernoulli's Principle is applied in a device other than an aircraft. *Examples: paint sprayer, perfume mister...*GLO: A5, B1, D4
- 6-2-08 Provide examples of design features or adaptations that enhance or reduce lift, and explain how they work. *Examples: race car spoilers reduce lift; bird wing*

shapes enhance lift...

GLO: A5, B1, D1, D4

6-2-09 Provide examples of design features or adaptations that enhance or reduce drag, and explain how they work.

> Examples: pilots use flaps to increase drag when landing aircraft; birds tuck their wings to decrease drag when diving...

GLO: A5, B1, D1, D4

6-2-10 Identify and diagram the four forces that act on living things or devices that fly through the air. Include: lift, gravity, thrust, drag. GLO: C6, D4

6-2-11 Compare a variety of propulsion methods that are used to produce thrust in animals and flying devices.

Examples: rockets for spacecraft, propellers, or jet engines for aircraft, wings for flying animals... GLO: B1, D1, D4, E4

- 6-2-12 Describe how unbalanced forces are used to steer aircraft and spacecraft.GLO: A5, D4, D6
- 6-2-13 Explain why the design of aircraft and spacecraft differs.GLO: B1, C3, D4, D6
- 6-2-14 Identify milestones in the history of air travel and describe their impacts on daily life.GLO: A4, B1, B2, D4
- 6-2-15 Use the design process to construct a prototype that can fly and meet specific performance criteria.

Examples: a glider that can loop; a hot-air balloon that can stay aloft for a given time... GLO: C3, D4

Grade 6, Cluster 3: Electricity

Overview

In this cluster, students explore current and static electricity and compare and contrast the characteristics of each. These explorations help students identify and appreciate the importance of electricity in everyday life including the need for safe practices when using electricity. Students have the opportunity to apply their knowledge of series and parallel circuits in the construction of a prototype that performs a specific function. They demonstrate how electricity can be transformed into motion, and motion into electricity. Students also identify other types of transformations that can take place. Students discuss advantages and disadvantages of various renewable and non-renewable sources of electrical energy, and recognize the importance of energy conservation. The creation of an action plan to help reduce electrical energy consumption helps students understand the impacts they can make.

Students will...

6-3-01 Use appropriate vocabulary related to their investigations of electricity.

Include: positive charge, negative charge, current electricity, static electricity, electrical circuit, insulator, conductor, switch, series circuit, parallel circuit, electromagnet, magnetic field, motor, generator, transformation, electrical energy, renewable, non-renewable, energy consumption.

GLO: C6, D4, E4

- 6-3-02 Explain the attraction and repulsion of electrostatically charged materials.
 Include: negatively and positively charged materials attract one another; materials of like charge repel one another.
 GLO: D4
- 6-3-03 Explain current electricity, and compare the characteristics of current and static electricity by using a model. GLO: A2, D4
- 6-3-04 Identify dangers associated with static and current electricity, and demonstrate and describe appropriate safety precautions. GLO: C1, D4

6-3-05 List electrical devices used at home, at school, and in the community, and identify the human needs that they fulfill.

Examples: heat, light, communication, movement...

GLO: B1, B2, D4

6-3-06 Develop a definition of an electrical circuit, based on classroom explorations.

Include: an electrical circuit is a continuous path for charges and must contain a power source and a conductor.

GLO: C2, D4

- 6-3-07 Experiment to classify a variety of materials as insulators or conductors.GLO: C2, D3, D4, E1
- 6-3-08 Demonstrate and describe the function of switches in electrical circuits.

GLO: D4

- 6-3-09 Construct and diagram simple series circuits and simple parallel circuits.GLO: C2, C6, D4, E1
- 6-3-10 Explore to determine factors that affect bulb brightness in simple series and parallel circuits. Include: number of bulbs, number of batteries, placement of bulbs and batteries.

GLO: C2, D4

- 6-3-11 Use the design process to construct an electrical circuit that performs a useful function. *Examples: doorbell, alarm, motorized toy, game...*GLO: C3, D4
- 6-3-12 Demonstrate, using a simple electromagnet constructed in class, that an electric current can create a magnetic field.GLO: C2, D4
- 6-3-13 Explore motors and generators to determine that electromagnets transform electricity into motion, and motion into electricity.GLO: A5, D4, E2, E4
- 6-3-14 Identify forms of energy that may result from the transformation of electrical energy, and recognize that energy can only be changed from one form into another, not created or destroyed. Include: light, heat, sound, motion. GLO: D4, E4
- 6-3-15 Identify the two major sources of electrical energy, and provide examples of each.
 Include: chemical sources such as batteries; electromagnetic sources such as turbine motion caused by wind, falling water, and steam.
 GLO: B1, D4, E4

(continued)

Grade 6, Cluster 3: Electricity (continued)

6-3-16 Identify renewable and non-renewable sources of electrical energy, and discuss advantages and disadvantages of each.

Examples: renewable sources such as hydroelectric, wind, geothermal, solar; nonrenewable sources such as fossil fuels, nuclear fission...

GLO: B5, E4

6-3-17 Evaluate an electrical device using the design process.

Examples: light bulbs, kitchen appliances... GLO: B5, C4

6-3-18 Describe factors that affect the consumption of electrical energy, and outline an action plan to reduce electrical energy consumption at home, at school, or in the community.GLO: B5, C4, E4

6-3-19 Describe the ways in which electricity has had

an impact on daily life. GLO: B1, B2, B5 Notes

Grade 6, Cluster 4: Exploring the Solar System

Overview

In this cluster, students develop an understanding of the Earth in space, the solar system, and the role of space research programs in increasing scientific knowledge. Positive and negative impacts arising from space research programs are addressed, and the contributions of Canadians to these programs are highlighted. Students develop an appreciation for the nature of science by examining the changing conceptions of the Earth's position in space and by differentiating between astronomy and astrology. Students investigate the causes of phenomena such as the cycle of day and night, the yearly cycle of the seasons, moon phases, eclipses, and the reasons why the apparent movements of celestial bodies in the night sky are regular and predictable. An important distinction is made between weight and mass.

Students will...

6-4-01 Use appropriate vocabulary related to their investigations of Earth and space.

Include: astronauts, communication and remote sensing satellites, solar system, inner and outer planets, asteroid belt, mass, weight, points of reference, apparent movement, celestial objects, astrology, astronomy, rotation, revolution, axis, moon phases, eclipses.

GLO: C6, D6

- 6-4-02 Identify technological developments that enable astronauts to meet their basic needs in space. *Examples: dehydrated foods, backpacks with an oxygen supply, hermetically sealed cabins with temperature and air controls...*GLO: B1, B2, D1, D6
- 6-4-03 Identify Canadians who have contributed to space science or space technology, and describe their achievements.

GLO: A4, A5, B1, B4

6-4-04 Investigate past and present space research programs involving astronauts, and explain the contributions to scientific knowledge.

Examples: Apollo, Mir, International Space Station...

GLO: A1, A2, A5, D6

6-4-05 Describe positive and negative impacts arising from space research programs.

Examples: advantages — increased knowledge about space and medicine, the development of technologies such as orange drink crystals and pocket calculators; disadvantages — space pollution and the high cost of research projects... GLO: A1, B1, B5, D6

6-4-06 Identify technological devices placed in space that help humans learn more about the Earth and communicate more efficiently.

Include: communication and remote sensing satellites.

GLO: B1, B2, D6

6-4-07 Describe how the conception of the Earth and its position in space have been continuously questioned and how our understanding has evolved over time.

Include: from a flat Earth, to an Earth-centred system, to a Sun-centred system.

GLO: A1, A2, B2, C5

6-4-08 Recognize that the Sun is the centre of the solar system and it is the source of energy for all life on Earth.

GLO: D6, E2, E4

6-4-09 Identify the planets in the solar system and describe their size relative to the Earth and their position relative to the Sun.

GLO: D6, E1, E2

- 6-4-10 Classify planets as inner or outer planets, based on their position relative to the asteroid belt, and describe characteristics of each type.
 Include: inner planets are small and rocky; outer planets (except Pluto) are giant balls of gas.
 GLO: D6, E1
- 6-4-11 Recognize that mass is the amount of matter in an object, that weight is the force of gravity on the mass of an object, and that the force of gravity varies from planet to planet. GLO: D3
- 6-4-12 Explain, using models and simulations, how the Earth's rotation causes the cycle of day and night, and how the Earth's tilt of axis and revolution cause the yearly cycle of seasons. GLO: A2, D6, E2, E4
- 6-4-13 Use the design process to construct a prototype that tells the time of day or measures a time span.GLO: C3, D6
- 6-4-14 Explain how the relative positions of the Earth, moon, and Sun are responsible for moon phases and eclipses.GLO: D6, E2

6-4-15 Identify points of reference in the night sky and recognize that the apparent movement of celestial objects is regular, predictable, and related to the Earth's rotation and revolution. *Examples: planets, constellations...*GLO: D6, E2, E3 (continued)

Grade 6, Cluster 4: Exploring the Solar System (continued)

- 6-4-16 Identify and describe how people from various cultures, past and present, apply astronomy in daily life. *Examples: using celestial bodies to navigate; knowing when to plant crops...*GLO: A4, A5, B1, B2
 6-4-17 Differentiate between astrology and astronomy,
- 6-4-17 Differentiate between astrology and astronomy, and explain why astrology is considered unscientific.

GLO: A1, A2, C5, C8

Grade 7, Cluster 0: Overall Skills and Attitudes

Overview

Cluster 0* comprises nine categories of specific student learning outcomes (SLOs) that describe the skills and attitudes involved in scientific inquiry, the design process, or both.

In scientific inquiry at Grades 7 and 8, students build on the concept of a fair test developed in Grades 5 and 6. This includes developing a prediction/hypothesis that identifies a cause and effect relationship between dependent and independent variables; repeating experiments to increase accuracy and reliability; looking for alternative explanations for observations; recognizing strengths and weaknesses of different methods of collecting and displaying data; and determining potential sources of error. In the design process, students construct prototypes to solve practical problems and analyze them according to criteria such as cost, efficiency, and environmental considerations. Students continue to apply their problemsolving skills in the evaluation of consumer products in order to determine the best product for a particular purpose. This involves identifying priorities. For example, in choosing a brand of sunscreen, to what extent do cost, effectiveness, and the environmental track record of the company affect the decision?

Although the thematic clusters (Clusters 1 to 4) include certain skills and attitudes. Cluster 0 fully defines scientific inquiry and design process skills and attitudes at each grade. Teachers should select appropriate contexts to introduce and reinforce Cluster 0 SLOs over the course of the school year. To assist in planning and to facilitate curricular integration, many SLOs within Cluster 0 are accompanied by links to SLOs in other subject areas, specifically English language arts (ELA) and mathematics (Math). There are also links to Technology As a Foundation Skill Area (TFS).

Students will...

Scientific Inquiry Design Process 7-0-1a C Formulate specific 7-0-1c Identify practical problems to solve. questions that lead to investigations. Examples: How can I keep my soup hot? Which type Include: rephrase questions of sunscreen should I to a testable form: focus buy?... research questions. nitiating GLO: C3 GLO: A1. C2 (ELA Grade 7, 3.1.2; Math: SP-I.1.7) 7-0-1b Select and justify a 7-0-1d Select and justify a method to be used in finding method to be used in the answer to a specific finding a solution to a question. practical problem. GLO: C2 GLO: C3 (ELA Grade 7. 3.2.3: (Math: SP-II.1.7) Math: SP-II.1.7)

7-0-2a C Access information using a variety of sources. Examples: libraries, magazines, community resource people, outdoor experiences, videos, CD-ROMs, Internet... GLO: C6 (ELA Grade 7, 3.2.2; TFS 2.2.1)

7-0-2b Evaluate the usefulness, currency, and reliability of information, using predetermined criteria.

Researching GLO: C6. C8

(ELA Grade 7, 3.2.3; TFS 2.2.2)

7-0-2c Make notes using headings and subheadings or graphic organizers appropriate to a topic and reference sources. GLO: C6

(ELA Grade 7, 3.3.2)

^{*} Cluster 0: Overall Skills and Attitudes are also presented as part of a Grades 5 to 8 chart (separate attachment).

	Scientific Inquiry	Design Process		Scientific Inquiry	Design Process
	7-0-3a Formulate a prediction/hypothesis that identifies a cause and effect relationship between the dependent and independent variables. GLO: A2, C2 (Math: SP-I.1.7)	7-0-3d Develop criteria to evaluate a prototype or consumer product. Include: function, aesthetics, environmental considerations, cost, efficiency. GLO: C3		7-0-4a Carry out procedures that comprise a fair test. Include: controlling variables, repeating experiments to increase accuracy and reliability. GLO: C2	7-0-4b C Construct a prototype. GLO: C3
	7-0-3b Identify with guidance the independent and dependent variables in an exeriment. GLO: A2, C2			7-0-4c C Work cooperatively out a plan, and troubleshoot p GLO: C7 (ELA Grade 7, 5.2.1)	problems as they arise.
	7-0-3c Create a written plan to answer a specific	7-0-3e Create a written plan to solve a problem.		7-0-4d ⊂ Assume various role GLO: C7 (ELA Grade 7, 5.2.2)	s to achieve group goals.
Planning	question. Include: apparatus, materials, safety considerations, steps to follow, and variables to control. GLO: C2 (ELA Grade 7, 3.1.4)	Include: materials required, three- dimensional sketches, steps to follow. GLO: C1, C3, C6	Implementing a Plan	7-0-4e Demonstrate work hab the safety of others, and cons Include: keeping an unclutter	ndling glassware with care; ed; disposing of materials symbols that provide

Students will...

	Scientific Inquiry	Design Process		Scientific Inquiry	Design Process
Observing, Measuring, Recording	Scientific Inquiry7-0-5a C Make observations that are relevant to a specific question. GLO: A1, A2, C27-0-5c Select and use tools to construct. Include: microscopes, a variet cylinders, glassware, balance. GLO: C2, C3, C57-0-5d Make conversions amor GLO: C2, C3 (Math: SS-IV.3.6, SS-I.3.6, SS-II 7-0-5e Estimate and measure a standard units. Include: determining volume b GLO: C2, C5 (Math: SS-IV.1.6, SS-III.1.5, SS- 7-0-5f Record, compile, and dia using an appropriate format. GLO: C2, C6 (ELA Grade 7, 3.3.1; Math: SP-I	7-0-5b C Test a prototype or consumer product, using predetermined criteria. GLO: C3, C5 observe, measure, and y of thermometers, graduated ng commonly used SI units. 1.3.6) accurately using SI and other y displacement of water. III.1.6, SS-I.1.5) splay observations and data,	Analyzing and Interpreting	Scientific Inquiry 7-0-6a Construct graphs to display data, and interpret and evaluate these and other graphs. Examples: frequency tallies, histograms, double- bar graphs, stem-and-leaf plots GLO: C2, C6 (ELA Grade 7, 3.3.1; Math: SP-III.2.6; TFS: 4.2.2– 4.2.6) 7-0-6b Interpret patterns and trends in data, and infer and explain relationships. GLO: A1, A2, C2, C5 7-0-6c Identify strengths and weaknesses of different methods of collecting and displaying data, and potential sources of error. GLO: A1, A2, C2, C5 (ELA Grade 7, 3.3.3) 7-0-6f Identify how the original changes. GLO: C2, C3 (ELA Grade 7, 3.3.4)	7-0-6d C Identify and make improvements to a prototype, and explain the rationale for the changes. GLO: C3, C4 7-0-6e C Evaluate the strengths and weaknesses of a consumer product, based on predetermined criteria. GLO: C3, C4

-	Scientific Inquiry	Design Process		Scientific Inquiry	Design Process
	7-0-7a Draw a conclusion that explains investigation results.	7-0-7d C Propose and justify a solution to the initial problem.	ting on Science and Technology	7-0-8a Distinguish between scie Include: purpose, procedures, p GLO: A3	
	Include: explaining the cause and effect relationship between the dependent and independent variables; identifying alternative explanations for	GLO: C3		7-0-8b Describe examples of ho evolved in light of new evidence in this evolution. GLO: A2, A5, B1	
	observations; supporting or rejecting a prediction/hypothesis. GLO: A1, A2, C2 (ELA Grade 7, 3.3.4)			7-0-8d Describe examples of ho over time in response to changi advances.	
	7-0-7b Critically evaluate conclusions, basing arguments on fact rather than opinion. GLO: C2, C4			GLO: A5, B1, B2 7-0-8e Provide examples of Can individuals who have contribute and describe their contributions GLO: A1, A4, B1, B4	d to science and technology
	7-0-7c C Identify a new prediction/hypothesis based on investigation results. GLO: A1, C2	7-0-7e ⊂ Identify new practical problems to solve. GLO: C3		G GLO: A1, B4	sciplines.
	(ELA Grade 7, 3.3.4)				
	7-0-7f C Reflect on prior know construct new understanding a in other contexts. GLO: A2, C4 (ELA Grade 7, 1.2.1)		Reflecting	Include: local and global impact GLO: A1, B1, B3, B5	
	 7-0-7g C Communicate methods, results, conclusions, and new knowledge in a variety of ways. <i>Examples: oral, written, multimedia presentations</i> GLO: C6 (ELA Grade 7, 4.4.1) 7-0-7h Identify and evaluate potential applications of investigation results. GLO: C4 				

Scientific Inquiry

Design Process

	7-0-9a Appreciate and respect that science has evolved from different views held by women and men from a variety of societies and cultural backgrounds. GLO: A4
I Attitudes	7-0-9b Express interest in a broad scope of science and technology related fields and issues. GLO: B4
	7-0-9c C Demonstrate confidence in their ability to carry out investigations. GLO: C5
ologica	7-0-9d Value skepticism, accuracy, precision, and open- mindedness as scientific and technological habits of mind. GLO: C5
ld Techn	7-0-9e Be sensitive and responsible in maintaining a balance between the needs of humans and a sustainable environment. GLO: B5
Demonstrating Scientific and Technological Attitudes	7-0-9f Consider both immediate and long-term effects of their actions. GLO: B5, C4, E3

Grade 7, Cluster 1: Interactions Within Ecosystems

Overview

In this cluster, students investigate the complex interactions between organisms and their environment. Students identify biotic and abiotic components of ecosystems, and analyze the cycling of matter that takes place within them. This includes an investigation of the transfer of energy that occurs at various consumer levels, the implications of the loss of producers and consumers to the transfer of energy, and the potential for bioaccumulation within an ecosystem. Students explore ecological succession and assess the positive and negative impacts of human interventions on this natural process. Students discuss environmental, social, and economic factors that should be considered in the management and preservation of ecosystems. They propose a course of action that would help protect the habitat of a particular organism. Students observe micro-organisms with microscopes and discuss their beneficial and harmful roles. Students consider how knowledge of microorganisms has improved food production and preservation techniques.

Students will...

7-1-01 Use appropriate vocabulary related to their investigations of interactions within ecosystems. Include: ecosystem, biosphere, abiotic, biotic, organisms, ecological succession, photosynthesis, cellular respiration, ecological pyramid, bioaccumulation, scavengers, decomposers, micro-organisms.
GLO: C6, D2

7-1-02 Define ecosystem, and describe various examples that range from the microscopic to the entire biosphere.

Include: a place on Earth where living things interact with other living things as well as nonliving things.

GLO: D2, E2

7-1-03 Identify abiotic and biotic components of ecosystems that allow particular organisms to survive.
CLO, D1, D2, E2

GLO: D1, D2, E2

7-1-04 Describe ecological succession and identify signs of succession in a variety of ecosystems.
Include: the natural process whereby some species are replaced by other species in a predictable pattern.
GLO: D2, E2, E3

Specific Learning Outcomes

7-1-05 Identify and describe positive and negative examples of human interventions that have an impact on ecological succession or the makeup of ecosystems.

> Examples: positive — protecting habitats, reintroducing species; negative — preventing natural fires, introducing non-indigenous species, draining wetlands for agriculture or housing... GLO: B5, D2, E2, E3

7-1-06 Identify environmental, social, and economic factors that should be considered in the management and preservation of ecosystems.

Examples: habitat preservation, recreation, employment, industrial growth, resource development...

GLO: B1, B5, D2, E2

7-1-07 Propose a course of action to protect the habitat of a particular organism within an ecosystem. *Examples: protect the nesting habitat of a given bird in a local wetland...*GLO: B5, C3, D2, E2

7-1-08 Compare photosynthesis to cellular respiration, and explain how both are part of the cycling of matter and the transfer of energy in ecosystems.
 Include: photosynthesis: water + carbon dioxide +

light energy = sugar + oxygen in the presence of chlorophyll; cellular respiration: sugar + oxygen = water + carbon dioxide + energy.

GLO: A2, C6, D2, E4

7-1-09 Analyze food webs, using ecological pyramids, to show energy gained or lost at various consumer levels.

Include: producers; primary, secondary, and tertiary consumers.

GLO: C2, C8, D2, E4

- 7-1-10 Analyze, using ecological pyramids, the implications of the loss of producers and consumers to the transfer of energy within an ecosystem.GLO: C2, C8, D2, E4
- 7-1-11 Explain, using ecological pyramids, the potential for bioaccumulation within an ecosystem.GLO: D2, E2, E4
- 7-1-12 Provide examples of scavengers and decomposers, and describe their role in cycling matter in an ecosystem.
 Include: micro-organisms.
 GLO: D2, E1, E2, E3
- 7-1-13 Demonstrate proper use and care of the microscope to observe micro-organisms.
 Include: preparing wet mounts beginning with the least powerful lens; focussing; drawing specimens; indicating magnification.
 GLO: C1, C2, C7

(continued)

- 7-1-14 Identify beneficial and harmful roles played by micro-organisms.
 Examples: beneficial aid in digestion, composting, food and vaccine production; harmful cause disease, food spoilage...
 GLO: B3, C2, D2
- 7-1-15 Research and describe human food production or preservation techniques that apply a knowledge of micro-organisms.

Examples: bread and yogourt making, food drying, sterilization, refrigeration... GLO: A5, B2, B3, D1

3.48

Grade 7, Cluster 2: Particle Theory of Matter

Overview

In this cluster, students explore the nature of science by examining the development of scientific theories. One theory, the particle theory of matter, is investigated in detail. Students use the particle theory to describe changes of state, to differentiate between pure substances and mixtures, and to describe characteristics of solutions. An important distinction is made between heat and temperature. Students demonstrate how heat is transmitted by way of conduction, convection, and radiation. They plan and conduct experiments to identify substances that are good insulators and conductors of heat. They apply this knowledge through the design and construction of a prototype that controls the transfer of heat energy. Students also identify different forms of energy that can be transformed into heat energy, and recognize that heat is the most common by-product of other energy transformations. Students classify substances used in daily life as pure substances, mechanical mixtures, and solutions. They demonstrate different methods of separating the components of mixtures. Students experiment to determine factors that affect solubility. They describe the concentration of solutions in qualitative and quantitative terms, and demonstrate the differences between saturated and unsaturated solutions. The potential harmful effects of some substances on the environment are discussed, and methods to ensure safe use and disposal are identified.

Students will...

- 7-2-01 Use appropriate vocabulary related to their investigations of the particle theory of matter. Include: boiling and melting points, pure substance, scientific theory, particle theory of matter, temperature, heat, conduction, convection, radiation, mixture, solution, mechanical mixture, homogeneous, heterogeneous, solutes, solvents, solubility, concentration, dilute, concentrated, saturated, unsaturated, terms related to forms of energy. GLO: C6, D3, E4
- 7-2-02 Evaluate different types of thermometers using the design process. *Examples: materials used, range, sensitivity, durability, scale, cost...*GLO: C1, C3
- 7-2-03 Demonstrate the effects of heating and cooling on the volume of solids, liquids, and gases, and give examples from daily life.GLO: A2, C1, D3, E4
- 7-2-04 Compare the boiling and melting points of a variety of substances and recognize that boiling and melting points are properties of pure substances.

Include: water.

GLO: C2, D3, E3, E4

Specific Learning Outcomes

7-2-05 Explain what scientific theories are, and provide some examples.

Include: a scientific theory helps to explain an observation; when this explanation has been repeatedly tested and shown to be consistent it is generally accepted in the scientific world. GLO: A1, A2

- 7-2-06 Describe the particle theory of matter and use it to explain changes of state.GLO: A2, C6, D3, D4
- 7-2-07 Differentiate between the concept of temperature and the concept of heat.GLO: D3, D4, E4
- 7-2-08 Demonstrate how heat can be transmitted through solids, liquids, and gases.Include: conduction, convection, radiation.GLO: C1, D3, D4, E4
- 7-2-09 Plan an experiment to identify materials that are good heat insulators and good heat conductors, and describe some uses of these materials.

GLO: B1, D3, D4

7-2-10 Use the design process to construct a prototype that controls the transfer of heat energy. Examples: insulated lunch bag, solar oven, home insulation...

GLO: A5, B2, C3, C4

7-2-11 Recognize that heat energy is the most common by-product of energy transformations, and describe some examples.

Examples: thermal pollution, body heat, friction...

GLO: B1, D4, E4

- 7-2-12 Identify different forms of energy that can be transformed into heat energy.Include: mechanical, chemical, nuclear, electrical.GLO: D4, E4
- 7-2-13 Differentiate between pure substances and mixtures by using the particle theory of matter.
 Include: a pure substance is made up of one type of particle; a mixture is made up of two or more types of particles.
 GLO: A2, D3, E1
- 7-2-14 Differentiate between the two types of mixtures, solutions and mechanical mixtures.
 Include: solutions homogeneous; mechanical mixtures heterogeneous mixtures.
 GLO: D3, E1
- 7-2-15 Classify a variety of substances used in daily life as pure substances, solutions, or mechanical mixtures.

Examples: distilled water, paint thinner, mouthwash, peanut butter, liquid soap, medicines, sunscreens... GLO: B1, E1

(continued)

Grade 7, Cluster 2: Particle Theory of Matter (continued)

- 7-2-16 Identify solutes and solvents in common solid, liquid, and gaseous solutions.GLO: D3
- 7-2-17 Describe solutions by using the particle theory of matter.

Include: particles have an attraction for each other; the attraction between the particles of solute and solvent keeps them in solution. GLO: A1, D3, E1

7-2-18 Demonstrate different methods of separating the components of both solutions and mechanical mixtures.

Examples: distillation, chromatography, evaporation, sieving, dissolving, filtration, decanting, magnetism, sedimentation...

GLO: C1, C2

7-2-19 Identify a separation technique used in industry, and explain why it is appropriate.

GLO: B1, C4

7-2-20 Experiment to determine factors that affect solubility.

Include: agitation, surface area, temperature. GLO: C2, D3

7-2-21 Describe the concentration of a solution in qualitative and quantitative terms, and give examples from daily life when the concentration of a solution influences its usefulness.

Include: dilute, concentrated, grams of solute per 100 mL.

GLO: C6, D3

- 7-2-22 Demonstrate the difference between saturated and unsaturated solutions.GLO: C2, C6, D3
- 7-2-23 Discuss the potential harmful effects of some substances on the environment, and identify methods to ensure their safe use and disposal.

Examples: pollution of groundwater from improper disposal of paints and solvents; pollution of the atmosphere by car exhaust...

GLO: B1, B3, B5, C1

Grade 7, Cluster 3: Forces and Structures

Overview

In this cluster, students explore a variety of natural and human-built structures, and the forces that act on them. Students investigate internal and external forces acting on structures and recognize that these forces may affect structural strength and stability. Students identify common shapes used to increase strength and stability in structures, and methods used to enhance the strength of the materials used. The efficiency of a structure is assessed by comparing its mass with the mass of the load it supports. Students apply their understanding of forces and structures by evaluating the appropriateness of a specific structure's design, and by constructing a structure of their own that supports a given load and remains standing when a particular force is applied.

Students will...

- 7-3-01 Use appropriate vocabulary related to their investigations of forces and structures.
 Include: frame, shell, solid, centre of gravity, stability, compression, tension, shear, torsion, internal and external forces, stress, structural fatigue, structural failure, load, magnitude, point and plane of application, efficiency.
 GLO: C6, D4
- 7-3-02 Classify natural and human-built structures found locally and around the world. Include: frame, shell, solid. GLO: E1
- 7-3-03 Identify the centre of gravity in a model structure, and demonstrate that changes in the location of a structure's centre of gravity affect its stability.
 GLO: C1, D4
- 7-3-04 Identify internal forces acting on a structure, and describe them using diagrams.Include: compression, tension, shear, torsion.GLO: D4, E4
- 7-3-05 Identify external forces acting on a structure, and describe them using diagrams.

Examples: snow on a rooftop, wind on a tent, water against a beaver dam...

GLO: C6, D4, E4

Specific Learning Outcomes

- 7-3-06 Recognize that internal and external forces apply stress to structures, and describe examples in which this stress has led to structural fatigue or structural failure.
 GLO: D4, E3
- 7-3-07 Investigate to determine that the effect of a force on a structure depends on its magnitude, direction, and point and plane of application.GLO: D4
- 7-3-08 Describe, using diagrams, how common structural shapes and components can increase the strength and stability of a structure.

Examples: a triangle distributes the downward force of a load evenly between its two vertices... GLO: C6, D3, D4

7-3-09 Describe and demonstrate methods to increase the strength of materials.

Examples: corrugation of surfaces, lamination of adjacent members, alteration of the shape of components... GLO: C2, C3, D3, E3

7-3-10 Determine the efficiency of a structure by comparing its mass with the mass of the load it

supports. GLO: C1. C5

7-3-11 Evaluate a structure to determine the appropriateness of its design, using the design process.

Examples: jacket, foot stool, local building... GLO: C3, C4, C8, D4 7-3-12 Use the design process to construct a structure that will withstand the application of an external force.

Examples: a tower that will remain standing during a simulated earthquake...

GLO: C3, D3, D4

Grade 7, Cluster 4: Earth's Crust

Overview

In this cluster, students investigate Earth's geology, including rock and mineral formation, changes in the landscape over time, and human use of geological resources. Students describe processes involved in the location, extraction, processing, and recycling of geological resources found in Manitoba and Canada. Students recognize that soil is an important natural resource and they discuss the importance of soil conservation. Students identify environmental, social, and economic factors that should be considered in making informed decisions about land use. They examine theories explaining the Earth's geology, and recognize the role of technology in the development of new scientific theories. Specialized careers involving the science and technology of the Earth's crust are also explored.

Students will...

- 7-4-01 Use appropriate vocabulary related to their investigations of the Earth's crust.
 Include: crust, mantle, outer core, inner core, weathering (physical, biological, and chemical), erosion, rock cycle, fossil fuel, geothermal energy, continental drift theory, theory of plate tectonics.
 GLO: C6, D5
- 7-4-02 Describe the Earth's structure.Include: crust, mantle, outer core, inner core.GLO: C6, D5
- 7-4-03 Describe the geological processes involved in rock and mineral formation, and classify rocks and minerals by their method of formation.GLO: D3, D5, E3
- 7-4-04 Investigate and describe the processes of weathering and erosion, and recognize that they cause changes in the landscape over time.
 Include: physical, biological, and chemical weathering.
 GLO: D3, D5, E3
- 7-4-05 Explain how rocks on the Earth constantly undergo a slow process of change through the rock cycle.GLO: D5, E3

- 7-4-06 Identify geological resources that are used by humans as sources of energy, and describe their method of formation.
 Include: fossil fuels, geothermal energy.
 GLO: D4, D5, E3
- 7-4-07 Identify geological resources that are present in Manitoba and Canada, and describe the processes involved in their location, extraction, processing, and recycling. Include: fossil fuels, minerals.

GLO: A5, B5, D3, D5

7-4-08 Identify environmental impacts of geological resource extraction, and describe techniques used to address these.GLO: B1, B5, C1, C3

GLO. DI, DJ, CI, CJ

7-4-09 Recognize that soil is a natural resource, and explain how the characteristics of soil determine its use.

GLO: D5, E1

7-4-10 Describe methods used to control soil erosion, and recognize the importance of soil conservation.

> Examples: economically important to the agrifood industry, important for controlling the flow of water, necessary for plant growth...

GLO: A5, B2, B5, E3

7-4-11 Identify environmental, social, and economic factors that should be considered in making informed decisions about land use.

GLO: B1, B5, D5

- 7-4-12 Describe evidence used to support the continental drift theory, and explain why this theory was not generally accepted by scientists. GLO: A1, A2, A4, D5
- 7-4-13 Describe evidence used to support the theory of plate tectonics, the role technology has played in the development of this theory, and reasons why it is generally accepted by scientists.GLO: A1, A2, A5, D5
- 7-4-14 Explain geological processes and events using the theory of plate tectonics.
 Include: mountain formation, earthquakes, volcanoes.
 GLO: A1, A2, D5, E3
- 7-4-15 Identify specialized careers involving the study of the Earth's crust or the utilization of geological resources, and give examples of technologies used in each.

Examples: geophysicist, seismologist, volcanologist, farmer... GLO: A5, B4

Grade 8, Cluster 0: Overall Skills and Attitudes

Overview

Cluster 0* comprises nine categories of specific student learning outcomes (SLOs) that describe the skills and attitudes involved in scientific inquiry, the design process, or both.

In scientific inquiry at Grades 7 and 8, students build on the concept of a fair test developed in Grades 5 and 6. This includes developing a prediction/hypothesis that identifies a cause and effect relationship between dependent and independent variables; repeating experiments to increase accuracy and reliability: looking for alternative explanations for observations; recognizing strengths and weaknesses of different methods of collecting and displaying data; and determining potential sources of error. In the design process, students construct prototypes to solve practical problems and analyze them according to criteria such as cost, efficiency, and environmental considerations. Students continue to apply their problemsolving skills in the evaluation of consumer products in order to determine the best product for a particular purpose. This involves identifying priorities. For example, in choosing a brand of sunscreen, to what extent do cost, effectiveness, and the environmental track record of the company affect the decision?

Although the thematic clusters (Clusters 1 to 4) include certain skills and attitudes, Cluster 0 fully defines scientific inquiry and design process skills and attitudes at each grade. Teachers should select appropriate contexts to introduce and reinforce Cluster 0 SLOs over the course of the school year. To assist in planning and to facilitate curricular integration, many SLOs within Cluster 0 are accompanied by links to SLOs in other subject areas, specifically English language arts (ELA) and mathematics (Math). There are also links to *Technology As a Foundation Skill Area* (TFS). Students will...

otu	Scientific Inquiry	Design Process			
Initiating	8-0-1a C Formulate specific questions that lead to investigations. Include: rephrase questions to a testable form; focus research questions. GLO: A1, C2 (ELA Grade 8, 3.1.2; Math: SP-I.1.8)	8-0-1c Identify practical problems to solve. Examples: How can I make water flow uphill? Which type of bottled water should I buy? GLO: C3			
lni	8-0-1b C Select and justify a method to be used in finding the answer to a specific question. GLO: C2 (ELA Grade 8, 3.2.3; Math: SP-II.1.8)	8-0-1d C Select and justify a method to be used in finding a solution to a practical problem. GLO: C3 (Math: SP-II.1.8)			
	Examples: libraries, magazin	LO: C6			
Researching	8-0-2b Develop and use criteria for evaluating information sources. Include: distinguish between fact and opinion. GLO: C6, C8 (ELA Grade 8, 3.2.2, 3.2.3; TFS 2.2.2)				
Rese	8-0-2c Make notes in point form, summarizing major ideas and supporting details and referencing sources. GLO: C6 (ELA Grade 8, 3.3.2)				

^{*} Cluster 0: Overall Skills and Attitudes are also presented as part of a Grades 5 to 8 chart (separate attachment).

	Scientific Inquiry	Design Process		Scientific Inquiry	Design Process
	8-0-3a C Formulate a prediction/hypothesis that identifies a cause and effect relationship between the dependent and independent variables. GLO: A2, C2 (Math: SP-I.1.8)	8-0-3d C Develop criteria to evaluate a prototype or consumer product. Include: function, aesthetics, environmental considerations, cost, efficiency. GLO: C3		8-0-4a C Carry out procedures that comprise a fair test. Include: controlling variables, repeating experiments to increase accuracy and reliability. GLO: C2	8-0-4b C Construct a prototype. GLO: C3
	8-0-3b Identify the independent and dependent variables in an experiment. GLO: A2, C2	8-0-3e C Create a written plan to solve a problem. Include: materials, safety considerations, three- dimensional sketches, steps to follow. GLO: C3, C6		8-0-4c C Work cooperatively out a plan, and troubleshoot p GLO: C7 (ELA Grade 8, 5.2.2)	
	8-0-3c C Create a written plan to answer a specific question. Include: apparatus, materials, safety		Plan	8-0-4d Identify and assume va goals. GLO: C7 (ELA Grade 8, 5.2.2)	rious roles to achieve group
Planning	considerations, steps to follow, and variables to control. GLO: C2 (ELA Grade 8, 3.1.4)		Implementing a	8-0-4e C Demonstrate work h safety, the safety of others, a environment. Include: keeping an unclutter equipment away after use; ha wearing goggles when require safely and responsibly. GLO: C1	nd consideration for the ed workspace; putting ndling glassware with care;
				8-0-4f ⊂ Identify WHMIS haza information on the safety of s GLO: C1	

Students will...

	Scientific Inquiry	Design Process		Scientific Inquiry	Design Process
Observing, Measuring, Recording	Scientific Inquiry Scientific Inquiry 8-0-5a C Make observations that are relevant to a specific question. GLO: A1, A2, C2 8-0-5c Select and use tools to construct. Include: microscope, concave lenses, chemical indicators. GLO: C2, C3, C5 8-0-5d C Make conversions an GLO: C2, C5 (Math: SS-IV.3.7, SS-I.3.6, SS-II 8-0-5e C Estimate and measur other standard units. Include: determining volume b GLO: C2, C5 (Math: SS-IV.1.6, SS-III.1.5, Mat 8-0-5f C Record, compile, and data, using an appropriate forr GLO: C2, C6 (ELA Grade 8, 3.3.1; Math: SP-I	8-0-5b C Test a prototype or consumer product, using predetermined criteria. GLO: C3, C5 observe, measure, and and convex mirrors and nong commonly used SI units. I.3.7) re accurately using SI and y displacement of water. th: SS-III.1.6, SS-I.1.5) display observations and nat.	Analyzing and Interpreting	 8-0-6a Construct graphs to display data, and interpret and evaluate these and other graphs. <i>Examples: circle graphs</i> GLO: C2, C6 (ELA Grade 8, 3.3.1; Math: SP-III.2.7; TFS: 4.2.2-4.2.6) 8-0-6b C Interpret patterns and trends in data, and infer and explain relationships. GLO: A1, A2, C2, C5 8-0-6c C Identify strengths and weaknesses of different methods of collecting and displaying data, and potential sources of error. GLO: A1, A2, C2, C5 (ELA Grade 8, 3.3.3) 	Besign Process Seea C I dentify and make improvements to a prototype, and explain the rationale for the changes. GLO: C3, C4 Seea C Evaluate the strengths and weaknesses of a consumer product, based on predetermined criteria. GLO: C3, C4

	Scientific Inquiry	Design Process		Scientific Inquiry	Design Process
Concluding and Applying	8-0-7a C Draw a conclusion that explains investigation results. Include: explaining the cause and effect relationship between the dependent and independent variables; identifying alternative explanations for observations; supporting or rejecting a prediction/hypothesis. GLO: A1, A2, C2 (ELA Grade 8, 3.3.4) 8-0-7b C Critically evaluate conclusions, basing arguments on fact rather than opinion. GLO: C2, C4 8-0-7c C Identify a new prediction/hypothesis based on investigation results. GLO: A1, C2 (ELA Grade 8, 3.3.4) 8-0-7f C Reflect on prior know construct new understanding a	8-0-7d C Propose and justify a solution to the initial problem. GLO: C3 8-0-7e C Identify new practical problems to solve. GLO: C3	Reflecting on Science and Technology	 8-0-8a C Distinguish between sc Include: purpose, procedures, pro GLO: A3 8-0-8b C Describe examples of h has evolved in light of new evide technology in this evolution. GLO: A2, A5, B1 8-0-8d C Describe examples of h evolved over time in response to scientific advances. GLO: A5, B1, B2 8-0-8e C Provide examples of Ca individuals who have contributed and describe their contributions. GLO: A1, A4, B1, B4 8-0-8f C Relate personal activities settings to specific scientific disc GLO: A1, B4 8-0-8g C Discuss societal, environ 	cience and technology. roducts. how scientific knowledge ence, and the role of how technologies have o changing needs and Canadian institutions and ed to science and technology, s. ties in formal and informal sciplines.
	in other contexts. GLO: A2, C4 (ELA Grade 8, 1.2.1)				
	8-0-7g C Communicate method new knowledge in a variety of <i>Examples: oral, written, mult</i> GLO: C6 (ELA Grade 8, 4.4.1) 8-0-7h C Identify and evaluate investigation results. GLO: C4	ways. timedia presentations			

	Scientific Inquiry	Design Process
Habits of Mind	8-0-9a C Appreciate and resp from different views held by v of societies and cultural back GLO: A4	vomen and men from a variety
	8-0-9b C Express interest in a technology-related fields and GLO: B4	a broad scope of science- and issues.
and	8-0-9c C Demonstrate confide investigations. GLO: C5	ence in their ability to carry out
itudes	8-0-9d C Value skepticism, a mindedness as scientific and GLO: C3	ccuracy, precision, and open- technological habits of mind.
gical Att	8-0-9e C Be sensitive and res balance between the needs o environment. GLO: B5	
Demonstrating Scientific and Technological Attitudes	8-0-9f C Consider both imme their actions. GLO: B5, C4, E3	diate and long-term effects of
ic and]		
Scientif		
rating (
emonst		

Grade 8, Cluster 1: Cells and Systems

Overview

In this cluster, students investigate living things through a focus on cells and systems. Cell theory provides the basis for exploring cells and unicellular and multicellular organisms. Students identify major events and technological innovations that have enabled scientists to increase our understanding of cell biology. Microscopes are used to observe and compare the general structure and function of plant and animal cells. Students examine important processes that take place within the cell, including the movement of nutrients and wastes across cell membranes. The need for specialization of cells and tissues in multicellular organisms is discussed as are the structural and functional relationships among cells, tissues, organs, and systems. Investigations of the circulatory and respiratory systems highlight their importance to the body and lead to an understanding of how body systems function interdependently. Students identify components of the body's primary and secondary defense systems. They examine medical advances that enhance the human body's defence mechanisms, and research disorders and diseases that can affect body systems.

Students will...

- 8-1-01 Use appropriate vocabulary related to their investigations of cells and systems.
 Include: cell theory, osmosis, diffusion, selective permeability, unicellular, multicellular, specialized cells and tissues, organs, systems, arteries, veins, capillaries, terms related to cell structure, heart structure, components of blood, and primary and secondary defense systems.
 GLO: C6, D1
- 8-1-02 Identify characteristics of living things, and describe how different living things exhibit these characteristics.

Include: composed of cells; reproduce; grow; repair themselves; require energy; respond to the environment; have a lifespan; produce wastes.

GLO: D1, E1

8-1-03 Describe cell theory.

Include: all living things are composed of one or more cells; cells are the basic unit of structure and function of any organism; all cells come from pre-existing cells; the activity of an organism as a whole depends on the total activity of all its cells.

GLO: A2, D1, E2

Specific Learning Outcomes

8-1-04 Identify major events and technological innovations that have enabled scientists to increase our understanding of cell biology.

Examples: invention of the light and electron microscopes, works of Robert Hooke, Anton van Leeuwenhoek, Matthias Schleiden and Theodor Schwann...

GLO: A2, A4, B1, B2

8-1-05 Identify and compare major structures in plants and animal cells, and explain their function.

Include: cell membrane, cytoplasm, mitochondria, nucleus, vacuoles, cell wall, chloroplasts.

GLO: D1, E1

8-1-06 Demonstrate proper use and care of the microscope to observe the general structure of plant and animal cells.

Include: preparing wet mounts beginning with the least powerful lens; focussing; drawing specimens; indicating magnification.

GLO: C1, C2, D1

8-1-07 Describe the movement of nutrients and wastes across cell membranes and explain its importance.

Include: osmosis, diffusion, selective permeability.

GLO: D1

8-1-08 Differentiate between unicellular and multicellular organisms. GLO: D1, E1

- 8-1-09 Describe why cells and tissues are specialized in multicellular organisms, and observe examples.
 Include: specialization is needed because all cells in a complex organism do not have access to the external environment.
 GLO: C2, D1
- 8-1-10 Describe structural and functional relationships among cells, tissues, organs, and systems. GLO: D1, E2
- 8-1-11 Describe the structure and function of the heart and the path of blood to and from the heart through its four chambers.

Include: atria, ventricles, septum, valves, aorta, pulmonary artery, pulmonary veins, superior vena cava, inferior vena cava.

GLO: D1, E1

- 8-1-12 Compare and contrast the structure and function of arteries, veins, and capillaries. GLO: D1, E1
- 8-1-13 Identify components of blood and describe the function of each.

Include: red blood cells carry oxygen; white blood cells fight infection; platelets clot blood; plasma is the liquid part of blood that transports blood cells, dissolved material, nutrients, and waste products.

GLO: D1

(continued)

Grade 8, Cluster 1: Cells and Systems (continued)

- 8-1-14 Describe, using examples, how individual systems in the human body function interdependently.GLO: D1, E2
- 8-1-15 Compare heart rate and respiratory rate before, during, and after various physical activities; explain the observed variations; and discuss implications for overall health. GLO: B3, C2, D1, E3
- 8-1-16 Identify components of the primary and secondary defence systems of the human body, and describe their roles.

Include: primary defense system — skin, tears, ear wax, saliva, gastric juices, cilia hairs; secondary defense system — white blood cells, antibodies.

GLO: D1, E2

8-1-17 Identify medical advances that enhance the human body's defence mechanisms and describe their effects on society.

Examples: vaccines, antibiotics... GLO: A5, B1, B2, B3

8-1-18 Research and describe disorders/diseases that affect body systems, and identify possible preventative measures.

Examples: liver disease, diabetes, multiple sclerosis, heart attack, stroke, high/low blood pressure, leukemia, anemia, high cholesterol... GLO: B3, C6, D1 8-1-19 Describe functional similarities and differences of comparable structures and systems in different groups of living things.

> Examples: movement, food intake, and digestion of a unicellular organism, an invertebrate, and a vertebrate; gas exchange in plants versus animals...

GLO: D1, E1

Grade 8, Cluster 2: Optics

Overview

In this cluster, students broaden their understanding of how light is produced, transmitted, and detected. Students identify colours as different wavelengths of light, and explore why objects appear to have colour. Various types of electromagnetic radiation are compared. The potential positive and negative impacts of technological devices that use electromagnetic radiation are discussed. Students explore the principles and properties of reflection and refraction, and their application in everyday situations. Students investigate the characteristics of concave and convex mirrors and lenses. They enhance their understanding of how these devices function in a variety of optical tools. Students also demonstrate the formation of images using lenses and compare the function of the human eye to that of a camera lens.

Students will...

8-2-01 Use appropriate vocabulary related to their investigations of optics.

Include: spectrum; additive theory; subtractive theory; frequency; wavelength; refraction; concave and convex mirrors and lenses; terms related to types of light sources, types of electromagnetic radiation, and the law of reflection.

GLO: C6, D3

- 8-2-02 Differentiate between incandescent and luminescent sources of light.
 Include: fluorescent, phosphorescent, chemiluscent, bioluminescent.
 GLO: D3, D4, E1
- 8-2-03 Demonstrate that light is a form of energy, that light travels in a straight line, and can be separated into the visible light spectrum.GLO: A1, C1, C2, D4
- 8-2-04 Explain, using the additive theory, how colours are produced, and identify applications of this theory in daily life.GLO: A1, A2, B1
- 8-2-05 Explain how the human eye detects colour, and how the ability to perceive colour may vary from person to person. GLO: A2, E1

8-2-06 Demonstrate, using the subtractive theory, how colours are produced, and identify applications of this theory in daily life.

GLO: A2, B1

8-2-07 Compare and contrast various types of electromagnetic radiation, with respect to relative energy, frequency, wavelength, and human perception.

> Include: radio waves, microwaves, infrared radiation, visible light, ultra-violet radiation, x-rays, gamma rays.

GLO: D4, E1

8-2-08 Provide examples of technologies that use electromagnetic radiation, and describe potential positive and negative impacts of their uses.

> Examples: satellite dish, x-ray machine, light telescopes, motion sensors, microwave ovens... GLO: A5, B1, D4

8-2-09 Conduct experiments to determine the law of reflection, and provide examples of the use of reflection in daily life.

Include: the angle of reflection is the same as the angle of incidence; the incident beam, the normal and the reflected beam are all on the same plane.

GLO: A2, C1, C2, D4

8-2-10 Conduct experiments to compare the refraction of light through substances of different densities. GLO: C1, C2, D4 8-2-11 Explain how reflection and refraction produce natural phenomena. Examples: sun dogs, rainbows, blue sky...

GLO: D4, D5

8-2-12 Investigate to determine how light interacts with concave and convex mirrors and lenses, and provide examples of their use in various optical instruments and systems. GLO: B1, C2, D3, D4

8-2-13 Demonstrate the formation of images using a double convex lens, and predict the effects of changes in lens position on the size and location of the image.

Examples: magnify or reduce an image by altering the placement of one or more lenses... GLO: C2, C5, D4

8-2-14 Compare the functional operation of the human eye to that of a camera in focussing an image.GLO: A5, C4, D1, D4

Grade 8, Cluster 3: Fluids

Overview

In this cluster, students investigate the properties of fluids, including viscosity, density, and compressibility. Students identify products in which viscosity is an important characteristic, and plan and conduct experiments to determine factors that affect flow. Students illustrate effects of temperature on density, and they compare the effects of fluids with different densities on the buoyant force of an object. They use the particle theory of matter to explain the relationships among pressure, volume, and temperature. Investigations of the relative compressibility of fluids are related to the ability of liquids and gases to transmit forces in hydraulic and pneumatic devices. Students apply their understanding of fluids within a practical context through the design, construction, and testing of a prototype that utilizes a hydraulic or pneumatic system.

Students will...

- 8-3-01 Use appropriate vocabulary related to their investigations of fluids.
 Include: fluid, viscosity, flow, density, particle theory of matter, buoyant force, pressure, compressibility, hydraulic, pneumatic.
 GLO: C6, D3, E1
- 8-3-02 Distinguish between fluids and non-fluids. GLO: D3, E1
- 8-3-03 Explore and compare the viscosity of various liquids.

Examples: time the fall of a steel ball through various liquids; time the flow rate of different liquids on an incline...

GLO: C2, D3, E1

8-3-04 Identify products in which viscosity is an important property, and evaluate different brands of the same product, using the design process.

Examples: sauces, lubricating oil, paint, hand lotion...

GLO: A5, B2, C1

8-3-05 Plan and conduct experiments to determine factors that affect flow within a given system. *Examples: temperature, pressure, tube diameter...*GLO: C1, C2, D3, E2

8-3-06 Measure, calculate, and compare densities of solids, liquids, and gases.Include: different amounts of the same

substance, regularly and irregularly shaped objects.

GLO: C2, C5, D3

- 8-3-07 Illustrate, using the particle theory of matter, the effects of temperature change on the density of solids, liquids, and gases.GLO: A2, C6, D3, E4
- 8-3-08 Compare fluids of different densities to determine how they alter the buoyant force on an object.

GLO: C2, D3

8-3-09 Recognize that pressure is the relationship between force and area, and describe situations in which pressure can be increased or decreased by altering surface area.

Examples: wearing snowshoes instead of boots to decrease pressure, increase surface area, and stay on top of snow...

GLO: B1, B2, D4

- 8-3-10 Explain, using the particle theory of matter, the relationships among pressure, volume, and temperature of liquid and gaseous fluids. GLO: A2, D4
- 8-3-11 Compare the relative compressibility of water and air, and relate this property to their ability to transmit force in hydraulic and pneumatic systems.

GLO: A5, C1, D4, E1

8-3-12 Identify a variety of natural and constructed hydraulic and pneumatic systems and describe how they function.

Examples: heart, lungs, eyedropper, misting bottle, fuel pump, hydraulic lift... GLO: D4, E2

- 8-3-13 Compare hydraulic and pneumatic systems, and identify advantages and disadvantages of each. GLO: B1, D4, E1, E2
- 8-3-14 Use the design process to construct a prototype that uses a pneumatic or hydraulic system to perform a given task. *Examples: a prototype that can lift a load a specified distance...*

GLO: C3, D4

Grade 8, Cluster 4: Water Systems

Overview

In this cluster, students investigate the properties of water, its global manifestations, and its impacts. They compare and contrast fresh and salt water, describe factors that affect ocean currents, and recognize the impact of large bodies of water and ocean currents on regional climates. Features of the North American drainage system are identified, and factors that influence erosion and deposition in streams and large bodies of water examined. Students determine causes of flooding and examine methods and technologies used to contain or prevent damage from erosion and floods. Sources of drinking water are identified, methods for treating water are discussed, and waste-water disposal systems are compared. Students explore water pollution problems and identify environmental, social, and economic factors important to the management of water resources.

Students will...

- 8-4-01 Use appropriate vocabulary related to their investigations of water systems.
 Include: heat capacity, fresh water, salt water, convection, Coriolis effect, global water cycle, drainage system, watershed, continental divide, erosion, deposition, flow rate, tides, terms related to water treatment.
 GLO: C6, D5
- 8-4-02 Demonstrate that water, as compared to other substances, has a high heat capacity and is able to dissolve a wide variety of solutes.GLO: C1, C2, C5, D3
- 8-4-03 Compare and contrast characteristics and properties of fresh water and salt water. *Examples: freezing point, density, dissolved materials, global distribution, relative amounts, biologically diverse components of each...*GLO: D3, D5, E1
- 8-4-04 Identify factors that can work individually or in combination to affect ocean currents.
 Include: convection, Coriolis effect, prevailing winds, position of continents.
 GLO: D5, E2

- 8-4-05 Describe how the heat capacity of large bodies of water and the movement of ocean currents influence regional climates.
 Examples: Gulf Stream effects, El Niño, lake effect...
 GLO: D3, D5, E2
- 8-4-06 Describe the components of the global water cycle and explain how it works.

GLO: D3, D5, E2

8-4-07 Describe features of the North American drainage system.

Include: local and regional watersheds, direction of water flow, continental divide.

GLO: C6, D5

8-4-08 Describe how erosion and deposition are influenced by the flow rate of a stream or river, and contrast the related characteristics of young and mature streams.

> Examples: meanders, oxbows, alluvial deposits, sandbars, flood plains, deltas... GLO: C8, D5, E3

8-4-09 Describe how wave action and ice movement in large bodies of water cause erosion and deposition.

GLO: D5, E3

8-4-10 Explain how tides are caused and describe their effects on shorelines.

GLO: D5, D6

- 8-4-11 Describe examples of human interventions to prevent riverbank or coastal erosion.
 Examples: vegetation, reinforcement (concrete, boulders), piers, breakwaters...
 GLO: B2, B5, D5
- 8-4-12 Identify factors that can cause flooding either individually or in combination.

Examples: heavy snow pack, quick thaw, rain in spring, lack of vegetation to remove water through transpiration, frozen ground preventing absorption, agricultural drainage systems, dams, diversions...

GLO: C8, D5

8-4-13 Provide examples of the way in which technology is used to contain or prevent damage due to flooding, and discuss related positive and negative impacts.

> Examples: floodway, diversion, dike, levee... GLO: A5, B1, D5

8-4-14 Identify sources of drinking water and describe methods for obtaining water in areas where supply is limited.

Examples: desalination, melting of ice, condensation... GLO: B1, B2, B3, D5

8-4-15 Explain how and why water may need to be treated for use by humans.
Include: filtration, settling, chlorination, fluoridation.
GLO: B1, B3, D5 (continued)

Grade 8, Cluster 4: Water Systems (continued)

8-4-16 Compare the waste-water disposal system within their communities to one used elsewhere. Include: process involved, environmental impact, cost.

GLO: B2, B5

8-4-17 Identify substances that may pollute water, related environmental and societal impacts of pollution, and ways to reduce or eliminate effects of pollution.

GLO: B2, B3, B5, D5

8-4-18 Identify environmental, social, and economic factors that should be considered in the management of water resources.

Examples: ecosystem preservation, employment, recreation, industrial growth, water quality... GLO: B5, D5

8-4-19 Use the design process to develop a system to solve a water-related problem.

GLO: B2, B3, C3, D5